An introduction to Lie group integrators – basics, new developments and applications

Elena Celledoni^a, Håkon Marthinsen^a, Brynjulf Owren^a

^aDepartment of Mathematical Sciences, NTNU, N-7491 Trondheim, Norway

Abstract

We give a short and elementary introduction to Lie group methods. A selection of applications of Lie group integrators are discussed. Finally, a family of symplectic integrators on cotangent bundles of Lie groups is presented and the notion of discrete gradient methods is generalised to Lie groups.

Keywords: Lie group integrators, symplectic methods, integral preserving methods

1. Introduction

The significance of the geometry of differential equations was well understood already in the nineteenth century, and in the last few decades such aspects have played an increasing role in numerical methods for differential equations. Nowadays, there is a rich selection of integrators which preserve properties like symplecticity, reversibility, phase volume and first integrals, either exactly or approximately over long times [30]. Differential equations are inherently connected to Lie groups, and in fact one often sees applications in which the phase space is a Lie group or a manifold with a Lie group action. In the early nineties, two important papers appeared which used the Lie group structure directly as a building block in the numerical methods. Crouch and Grossman [22] suggested to advance the numerical solution by computing flows of vector fields in some Lie algebra. Lewis and Simo [45] wrote an influential paper on Lie group based integrators for Hamiltonian problems, considering the preservation of symplecticity, momentum and energy. These ideas were developed in a systematic way throughout the nineties by several authors. In a series of three papers, Munthe-Kaas [54–56] presented what are now known as the Runge–Kutta–Munthe-Kaas methods. By the turn of the millennium, a survey paper [35] summarised most of what was known by then about Lie group integrators [20].

The purpose of the present paper is three-fold. First, in section 2 we give an elementary, geometric introduction to the ideas behind Lie group integrators. Secondly, we present some examples of applications of Lie group integrators in sections 3 and 4. There are many such examples to choose from, and we give here only a few teasers. These first four sections should be read as a survey. But in the last two section, new material is presented. Symplectic Lie group integrators have been known for some time, derived by Marsden and coauthors [49] by means of variational principles. In section 5 we consider a group structure on the cotangent bundle of a Lie group and derive symplectic Lie group integrators using the model for vector fields on manifolds defined by Munthe-Kaas in [56]. In section 6 we extend the notion of discrete gradient methods as proposed by Gonzalez [29] to Lie groups, and thereby we obtain a general method for preserving first integrals in differential equations on Lie groups.

We would also like to briefly mention some of the issues we are *not* pursuing in this article. One is the important family of Lie group integrators for problems of linear type, including methods based on the

Email addresses: elenac@math.ntnu.no (Elena Celledoni), hakonm@math.ntnu.no (Håkon Marthinsen), bryn@math.ntnu.no (Brynjulf Owren)

Magnus and Fer expansions. An excellent review of the history, theory and applications of such integrators can be found in [2]. We will also skip all discussions of order analysis of Lie group integrators. This is a large area by itself which involves technical tools and mathematical theory which we do not wish to include in this relatively elementary exposition. There have been several new developments in this area recently, in particular by Lundervold and Munthe-Kaas, see e.g. [47].

2. Lie group integrators

The simplest consistent method for solving ordinary differential equations is the Euler method. For an initial value problem of the form

$$\dot{y} = F(y), \quad y(0) = y_0,$$

one takes a small time increment h, and approximates y(h) by the simple formula

$$y_1 = y_0 + hF(y_0),$$

advancing along the straight line coinciding with the tangent at y_0 . Another way of thinking about the Euler method is to consider the constant vector field $F_{y_0}(y) \coloneqq F(y_0)$ obtained by parallel translating the vector $F(y_0)$ to all points of phase space. A step of the Euler method is nothing else than computing the exact h-flow of this simple vector field starting at y_0 . In Lie group integrators, the same principle is used, but allowing for more advanced vector fields than the constant ones. A Lie group generalisation of the Euler method is called the Lie–Euler method, and we shall illustrate its use through an example [22].

Example, the Duffing equation. Consider the system in \mathbb{R}^2

$$\begin{aligned} \dot{x} &= y, \\ \dot{y} &= -ax - bx^3, \end{aligned} \qquad a \ge 0, b \ge 0, \end{aligned} \tag{1}$$

a model used to describe the buckling of an elastic beam. Locally, near a point (x_0, y_0) we could use the approximate system

$$\dot{x} = y,$$
 $x(0) = x_0,$
 $\dot{y} = -(a + bx_0^2)x,$ $y(0) = y_0,$
(2)

which has the exact solution

$$\bar{x}(t) = x_0 \cos \omega t + \frac{y_0}{\omega} \sin \omega t, \quad \bar{y}(t) = y_0 \cos \omega t - \omega x_0 \sin \omega t, \quad \omega = \sqrt{a + bx_0^2}.$$
(3)

Alternatively, we may consider the local problem

$$\begin{split} \dot{x} &= y, \\ \dot{y} &= -ax - bx_0^3, \end{split}$$

having exact solution

$$\bar{x}(t) = x_0 \cos \alpha t + \frac{y_0}{\alpha} \sin \alpha t + b x_0^3 \frac{\cos \alpha t - 1}{\alpha^2}, \qquad \alpha = \sqrt{a}.$$
$$\bar{y}(t) = y_0 \cos \alpha t - \alpha x_0 \sin \alpha t - b x_0^3 \frac{\sin \alpha t}{\alpha},$$

In each of the two cases, one may take $x_1 = \bar{x}(h)$, $y_1 = \bar{y}(h)$ as the numerical approximation at time t = h. The same procedure is repeated in subsequent steps. A common framework for discussing these two cases is provided by the use of frames, i.e. a set of of vector fields which at each point is spanning the tangent space. In the first case, the numerical method applies the frame

$$X = \begin{bmatrix} y \\ 0 \end{bmatrix} =: y \,\partial x, \quad Y = \begin{bmatrix} 0 \\ x \end{bmatrix} =: x \,\partial y. \tag{4}$$

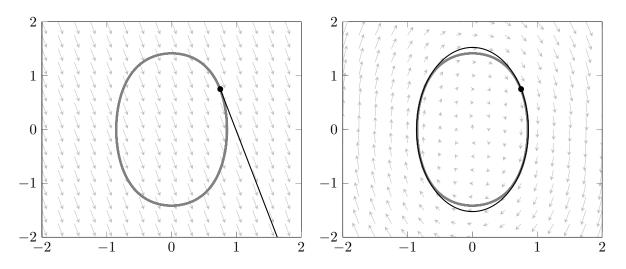


Figure 1: (\mathbf{R}^d , +)-frozen vector field (left) and $\mathfrak{sl}(2)$ -frozen vector field (right) for the Duffing equation. Both are frozen at (x_0, y_0) = (0.75, 0.75). The thin black curve in each plot shows the flows of the frozen vector fields $0 \le t \le 20$. The thicker curve in each plot is the exact flow of the Duffing equation.

Taking the negative Jacobi–Lie bracket (also called the commutator) between X and Y yields the third element of the standard basis for the Lie algebra $\mathfrak{sl}(2)$, i.e.

$$H = -[X, Y] = x \,\partial x - y \,\partial y,\tag{5}$$

so that the frame may be augmented to consist of $\{X, Y, H\}$. In the second case, the vector fields $E_1 = y \partial x - ax \partial y$ and $E_2 = \partial y$ can be used as a frame, but again we choose to augment these two fields with the commutator $E_3 = -[E_1, E_2] = \partial x$ to obtain the Lie algebra of the special Euclidean group SE(2) consisting of translations and rotations in the plane. The situation is illustrated in Figure 1. In the left part, we have considered the constant vector field corresponding to the Duffing vector field evaluated at $(x_0, y_0) = (0.75, 0.75)$, and the exact flow of this constant field is just the usual Euler method, a straight line. In the right part, we have plotted the vector field defined in (2) with the same (x_0, y_0) along with its flow (3). The exact flow of (1) is shown in both plots (thick curve).

In general, a way to think about Lie group integrators is that we have a manifold M where there is such a frame available; $\{E_1, \ldots, E_d\}$ such that at any point $p \in M$ one has

$$\operatorname{span}\{E_1(p),\ldots,E_d(p)\}=T_pM.$$

Frames with this property are said to be locally transitive. The frame may be a linear space or in many cases even a Lie algebra \mathfrak{g} of vector fields. In the example with Duffing's equation, the set $\{X, Y, H\}$ is locally transitive on $\mathbf{R}^2 \setminus \{0\}$ and $\{E_1, E_2, E_3\}$ is locally transitive on \mathbf{R}^2 .

Given an arbitrary vector field F on M, then at any point $p \in M$ there exists a vector field F_p in the span of the frame vector fields such that $F_p(p) = F(p)$. An explicit way of writing this is by using a set of basis vector fields E_1, \ldots, E_d for \mathfrak{g} , such that any smooth vector field F has a representation

$$F(y) = \sum_{k=1}^{d} f_k(y) E_k(y),$$
(6)

for some functions $f_k: M \to \mathbf{R}$. The vector fields $F_p \in \mathfrak{g}$, called vector fields with frozen coefficients by Crouch and Grossman [22], are then obtained as

$$F_p(y) = \sum_{k=1}^d f_k(p) E_k(y).$$

In the example with the Duffing equation we took $E_1 = X$, $E_2 = Y$, $f_1(x, y) = 1$ and $f_2(x, y) = -(a + bx^2)$. The Lie-Euler method reads in general

$$y_{n+1} = \exp(hF_{y_n})y_n,\tag{7}$$

where exp denotes the flow of a vector field.

A more interesting example, also found in [22] is obtained by choosing $M = S^2$, the 2-sphere. A suitable way to induce movements of the sphere is that of rotations, that is, by introducing the Lie group SO(3) consisting of orthogonal matrices with unit determinant. The corresponding Lie algebra $\mathfrak{so}(3)$ of vector fields are spanned by

$$E_1(x, y, z) = -z \,\partial y + y \,\partial z, \quad E_2(x, y, z) = z \,\partial x - x \,\partial z, \quad E_3(x, y, z) = -y \,\partial x + x \,\partial y.$$

We note that $xE_1(x, y, z) + yE_2(x, y, z) + zE_3(x, y, z) = 0$, showing that the functions f_k in (6) are not unique. A famous example of a system whose solution evolves on S^2 is the free rigid body Euler equations

$$\dot{x} = \left(\frac{1}{I_3} - \frac{1}{I_2}\right) yz, \quad \dot{y} = \left(\frac{1}{I_1} - \frac{1}{I_3}\right) xz, \quad \dot{z} = \left(\frac{1}{I_2} - \frac{1}{I_1}\right) xy,$$
(8)

where x, y, z are the coordinates of the angular momentum relative to the body, and I_1, I_2, I_3 are the principal moments of inertia. A choice of representation (6) is obtained with

$$f_1(x, y, z) = -\frac{x}{I_1}, \quad f_2(x, y, z) = -\frac{y}{I_2}, \quad f_3(x, y, z) = -\frac{z}{I_3},$$

so that the ODE vector field can be expressed in the form

$$F(x,y,z) = -\frac{x}{I_1} \begin{bmatrix} 0\\-z\\y \end{bmatrix} - \frac{y}{I_2} \begin{bmatrix} z\\0\\-x \end{bmatrix} - \frac{z}{I_3} \begin{bmatrix} -y\\x\\0 \end{bmatrix}.$$

We compute the vector field with coefficients frozen at $p_0 = (x_0, y_0, z_0)$,

$$F_{p_0}(x,y,z) = \mathbf{F}_{p_0} \begin{bmatrix} x \\ y \\ z \end{bmatrix} \coloneqq \begin{bmatrix} 0 & \frac{z_0}{I_3} & -\frac{y_0}{I_2} \\ -\frac{z_0}{I_3} & 0 & \frac{x_0}{I_1} \\ \frac{y_0}{I_2} & -\frac{x_0}{I_1} & 0 \end{bmatrix} \begin{bmatrix} x \\ y \\ z \end{bmatrix}.$$

The *h*-flow of this vector field is the solution of a linear system of ODEs and can be expressed in terms of the matrix exponential $expm(h\mathbf{F}_{p_0})$. The Lie-Euler method can be expressed as follows:

$$p_0 \leftarrow (x_0, y_0, z_0)$$

for $n \leftarrow 0, 1, \dots$ do
 $p_{n+1} \leftarrow \operatorname{expm}(h\mathbf{F}_{p_n})p_n$
end for

Notice that the matrix to be exponentiated belongs to the matrix group $\mathfrak{so}(3)$ of real skew-symmetric matrices. The celebrated Rodrigues' formula

$$\operatorname{expm}(A) = I + \frac{\sin \alpha}{\alpha} A + \frac{1 - \cos \alpha}{\alpha^2} A^2, \qquad \alpha^2 = \|A\|_2^2 = \frac{1}{2} \|A\|_F^2, \quad A \in \mathfrak{so}(3),$$

provides an inexpensive way to compute this.

Whereas the notion of frames was used by Crouch and Grossman in their pioneering work [22], a different type of notation was used in a series of papers by Munthe-Kaas [54–56], see also [47] for a more modern treatment. Let G be a finite dimensional Lie group acting transitively on a manifold M. A Lie group action is generally a map from $G \times M$ into M, having the properties that

$$e \cdot m = m, \ \forall m \in M, \qquad g \cdot (h \cdot m) = (g \cdot h) \cdot m, \ \forall g, h \in G, \ m \in M,$$

where e is the group identity element, and the first \cdot in the right hand side of the second identity is the group product. Transitivity means that for any two points $m_1, m_2 \in M$ there exists a group element $g \in G$ such that $m_2 = g \cdot m_1$. We denote the Lie algebra of G by \mathfrak{g} . For any element $\xi \in \mathfrak{g}$ there exists a vector field on M

$$X_{\xi}(m) = \left. \frac{\mathrm{d}}{\mathrm{d}t} \right|_{t=0} \exp(t\xi) \cdot m \eqqcolon \lambda_{*}(\xi)(m).$$
(9)

Munthe-Kaas introduced a generic representation of a vector field $F \in \mathcal{X}(M)$ by a map $f: M \to \mathfrak{g}$ such that

$$F(m) = \lambda_*(f(m))(m). \tag{10}$$

The corresponding frame is obtained as $E_i = \lambda_*(e_i)$ where $\{e_1, \ldots, e_d\}$ is some basis for \mathfrak{g} and one chooses the functions $f_i \colon M \to \mathbf{R}$ such that $f(m) = \sum_{i=1}^d f_i(m)e_i$. The map λ_* is an anti-homomorphism of the Lie algebra \mathfrak{g} into the Lie algebra of vector fields $\mathcal{X}(M)$ under the Jacobi–Lie bracket, meaning that

$$\lambda_*([X_m, Y_m]_{\mathfrak{g}}) = -[\lambda_*(X_m), \lambda_*(Y_m)]_{\mathrm{JL}}.$$

This separation of the Lie algebra \mathfrak{g} from the manifold M allows for more flexibility in the way we represent the frame vector fields. For instance, in the example with Duffing's equation and the use of $\mathfrak{sl}(2)$, we could have used the matrix Lie algebra with basis elements

$$X_m = \begin{bmatrix} 0 & 1 \\ 0 & 0 \end{bmatrix}, \quad Y_m = \begin{bmatrix} 0 & 0 \\ 1 & 0 \end{bmatrix}, \quad H_m = \begin{bmatrix} 1 & 0 \\ 0 & -1 \end{bmatrix}$$

rather than the basis of vector fields (4), (5). The group action by $g \in SL(2)$ on a point $m \in \mathbb{R}^2$ would then be simply $g \cdot m$, matrix-vector multiplication, and the exp in (9) would be the matrix exponential. The map f(x, y) would in this case be

$$f\colon (x,y)\mapsto \begin{bmatrix} 0 & y\\ -(a+bx^2) & 0 \end{bmatrix}$$

but note that since the dimension of the manifold is just two whereas the dimension of $\mathfrak{sl}(2)$ is three, there is freedom in the choice of f. In the example we chose not to use the third basis element H.

2.1. Generalising Runge–Kutta methods

In order to construct general schemes, as for instance a Lie group version of the Runge–Kutta methods, one needs to introduce intermediate stage values. This can be achieved in a number of different ways. They all have in common that when the methods are applied in Euclidean space where the Lie group is $(\mathbf{R}^m, +)$, they reduce to conventional Runge–Kutta schemes. Let us begin by studying the simple second order Heun method, sometimes called the improved Euler method.

$$k_1 = F(y_n), \quad k_2 = F(y_n + hk_1), \qquad y_{n+1} = y_n + \frac{1}{2}h(k_1 + k_2).$$

Geometrically, we may think of k_1 and k_2 as constant vector fields, coinciding with the exact ODE F(y) at the points y_n and $y_n + hk_1$ respectively. The update y_{n+1} can be interpreted in at least three different ways,

$$\exp\left(\frac{h}{2}(k_1+k_2)\right) \cdot y_n, \quad \exp\left(\frac{h}{2}k_1\right) \cdot \exp\left(\frac{h}{2}k_2\right) \cdot y_n, \quad \exp\left(\frac{h}{2}k_2\right) \cdot \exp\left(\frac{h}{2}k_1\right) \cdot y_n. \tag{11}$$

The first is an example of a Runge–Kutta–Munthe-Kaas method and the second is an example of a Crouch–Grossman method. All three fit into the framework of *commutator-free* Lie group methods. All three suggestions above are generalisations that will reduce to Heun's method in $(\mathbf{R}^m, +)$. In principle we could extend the idea to Runge–Kutta methods with several stages

$$y_{n+1} = y_n + h \sum_{i=1}^s b_i F(Y_i), \quad Y_i = y_n + h \sum_{j=1}^s a_{ij} F(Y_j), \ i = 1, \dots, s,$$

by for instance interpreting the summed expressions as vector fields with frozen coefficients whose flows we apply to the point $y_n \in M$. But it is unfortunately not true that one in this way will retain the order of the Runge-Kutta method when applied to cases where the acting group is non-abelian.

Let us first describe methods as proposed by Munthe-Kaas [56], where one may think of the method simply as a change of variable. As before, we assume that the action of G on M is locally transitive. Since the exponential mapping is a local diffeomorphism in some open set containing $0 \in \mathfrak{g}$, it is possible to represent any smooth curve y(t) on M in some neighbourhood of a point $p \in M$ by means of a curve $\sigma(t)$ through the origin of \mathfrak{g} as follows

$$y(t) = \exp(\sigma(t)) \cdot p, \qquad \sigma(0) = 0, \tag{12}$$

though $\sigma(t)$ is not necessarily unique. We may differentiate this curve with respect to t to obtain

$$\dot{y}(t) = \lambda_* \big(\operatorname{dexp}_{\sigma(t)} \dot{\sigma}(t) \big) (y(t)) = F(y(t)) = \lambda_* \big(f(\operatorname{exp}(\sigma(t)) \cdot p) \big) (y(t)).$$
(13)

The details are given in [56] and the map $\operatorname{dexp}_{\sigma} \colon \mathfrak{g} \to \mathfrak{g}$ was derived by Hausdorff in [32] as an infinite series of commutators

$$\operatorname{dexp}_{\sigma}(v) = v + \frac{1}{2}[\sigma, v] + \frac{1}{6}[\sigma, [\sigma, v]] + \dots = \sum_{k=0}^{\infty} \frac{1}{(k+1)!} \operatorname{ad}_{\sigma}^{k} v = \left. \frac{\operatorname{exp}(z) - 1}{z} \right|_{z = \operatorname{ad}_{\sigma}} v, \tag{14}$$

with the usual definition of $\operatorname{ad}_u(v)$ as the commutator [u, v]. The map λ_* does not have to be injective, but a sufficient condition for (13) to hold is that

$$\dot{\sigma} = \operatorname{dexp}_{\sigma}^{-1}(f(\operatorname{exp}(\sigma) \cdot p)).$$

This is a differential equation for $\sigma(t)$ on a linear space, and one may choose any conventional integrator for solving it. The map $\operatorname{dexp}_{\sigma}^{-1}: \mathfrak{g} \to \mathfrak{g}$ is the inverse of $\operatorname{dexp}_{\sigma}$ and can also be obtained by differentiating the logarithm, i.e. the inverse of the exponential map. From (14) we find that one can write $\operatorname{dexp}_{\sigma}^{-1}(v)$ as

$$\operatorname{dexp}_{\sigma}^{-1}(v) = \left. \frac{z}{\exp(z) - 1} \right|_{z = \operatorname{ad}_{\sigma}} v = v - \frac{1}{2}[\sigma, v] + \frac{1}{12}[\sigma, [\sigma, v]] + \cdots$$
(15)

The coefficients appearing in this expansion are scaled Bernoulli numbers $\frac{B_k}{k!}$, and $B_{2k+1} = 0$ for all $k \ge 1$. One step of the resulting Runge–Kutta–Munthe-Kaas method is then expressed in terms of evaluations of the map f as follows

$$y_1 = \exp\left(h\sum_{i=1}^s b_i k_i\right) \cdot y_0,$$

$$k_i = \operatorname{dexp}_{h\sum_j a_{ij}k_j}^{-1} f\left(\exp\left(h\sum_j a_{ij}k_j\right) \cdot y_0\right), \quad i = 1, \dots, s.$$

This is not so surprising seen from the perspective of the first alternative in (11), the main difference is that the stages k_i corresponding to the frozen vector fields $\lambda_*(k_i)$ need to be "corrected" by the dexp⁻¹ map. Including this map in computational algorithms may seem awkward, however, fortunately truncated versions of (15) may frequently be used. In fact, by applying some clever tricks involving graded free Lie algebras, one can in many cases replace dexp⁻¹ with a low order Lie polynomial while retaining the convergence order of the original Runge–Kutta method. Details of this can be found in [9, 57]. There are also some important cases of Lie algebras for which dexp⁻¹ can be computed exactly in

There are also some important cases of Lie algebras for which $\operatorname{dexp}_{\sigma}^{-1}$ can be computed exactly in terms of elementary functions, among those is $\mathfrak{so}(3)$ reported in [16]. Notice that the representation (12) does not depend on the use of the exponential map from \mathfrak{g} to G. In principle, one can replace this map with any local diffeomorphism φ , where one usually scales φ such that $\varphi(0) = e$ and $T_0\varphi = \operatorname{Id}_{\mathfrak{g}}$. An example of such map is the Cayley transformation [25] which can be used for matrix Lie groups of the type $G_P = \{X \in \mathbf{R}^{n \times n} \mid X^T P X = P\}$ for a nonsingular $n \times n$ -matrix P. These include the orthogonal group $O(n) = G_I$ and the linear symplectic group $Sp(n) = G_J$ where J the skew-symmetric matrix of the standard symplectic form. Another possibility is to replace the exponential map by canonical coordinates of the second kind [62].

We present here the well-known Runge–Kutta–Munthe-Kaas method based on the popular fourth order method of Kutta [38], having Butcher tableau

In the Lie group method, the $dexp^{-1}$ map has been replaced by the optimal Lie polynomials.

$$k_{1} = hf(y_{0}),$$

$$k_{2} = hf(\exp(\frac{1}{2}k_{1}) \cdot y_{0}),$$

$$k_{3} = hf(\exp(\frac{1}{2}k_{2} - \frac{1}{8}[k_{1}, k_{2}]) \cdot y_{0}),$$

$$k_{4} = hf(\exp(k_{3}) \cdot y_{0}),$$

$$y_{1} = \exp(\frac{1}{6}(k_{1} + 2k_{2} + 2k_{3} + k_{4} - \frac{1}{2}[k_{1}, k_{4}])) \cdot y_{0}$$

An important advantage of the Runge-Kutta-Munthe-Kaas schemes is that it is easy to preserve the convergence order when extending them to Lie group integrators. This is not the case with for instance the schemes of Crouch and Grossman [22, 61], where it is necessary to develop order conditions for the non-abelian case. This is also true for the commutator-free methods developed by Celledoni et al. [14]. In fact, these methods include those of Crouch and Grossman. The idea here is to allow compositions of exponentials or flows instead of commutator corrections. With stages k_1, \ldots, k_s in the Lie algebra, one includes expressions of the form

$$\exp\left(\sum_{i}\beta_{J}^{i}k_{i}\right)\cdots\exp\left(\sum_{i}\beta_{2}^{i}k_{i}\right)\cdot\exp\left(\sum_{i}\beta_{1}^{i}k_{i}\right)\cdot y_{0}$$

both in the definition of the stages and the update itself. In some cases it is also possible to reuse flow calculations from one stage to another, and thereby lower the computational cost of the scheme. An extension of (16) can be obtained as follows, setting $k_i = hf(Y_i)$ for all i,

$$Y_{1} = y_{0},$$

$$Y_{2} = \exp(\frac{1}{2}k_{1}) \cdot y_{0},$$

$$Y_{3} = \exp(\frac{1}{2}k_{2}) \cdot y_{0},$$

$$Y_{4} = \exp(k_{3} - \frac{1}{2}k_{1}) \cdot Y_{2},$$

$$y_{\frac{1}{2}} = \exp(\frac{1}{12}(3k_{1} + 2k_{2} + 2k_{3} - k_{4})) \cdot y_{0},$$

$$y_{1} = \exp(\frac{1}{12}(-k_{1} + 2k_{2} + 2k_{3} + 3k_{4})) \cdot y_{\frac{1}{2}}.$$

Note in particular in this example how the expression for Y_4 involves Y_2 and thereby one exponential calculation has been saved.

2.2. A plenitude of group actions

We saw in the first examples with Duffing's equation that the manifold M, the group G and even the way G acts on M can be chosen in different ways. It is not obvious which action is the best or suits the purpose in the problem at hand. Most examples we know from the literature are using matrix Lie groups $G \subseteq GL(n)$, but the choice of group action depends on the problem and the objectives of the simulation. We give here several examples of situations where Lie group integrators can be used.

G acting on G. In the case M = G, it is natural to use either left or right multiplication as the action

$$L_g(m) = g \cdot m$$
 or $R_g(m) = m \cdot g, \quad g, m \in G.$

The correspondence between the vector field $F \in \mathcal{X}(M)$ and the map (10) is then just the tangent map of left or right multiplication

$$F(g) = T_e L_g(f(g))$$
 or $F(g) = T_e R_g(\widehat{f}(g)), g \in G.$

When working with matrices, this simply amounts to setting $F(g) = g \cdot f(g)$ or $F(g) = \tilde{f}(g) \cdot g$. Note that $\tilde{f}(g)$ is related to f(g) through the adjoint representation of G, $Ad: G \to Aut(\mathfrak{g})$,

$$\tilde{f}(g) = \operatorname{Ad}_g f(g), \qquad \operatorname{Ad}_g = T_e L_g \circ T_e R_g^{-1}.$$

The affine group and its use in semilinear PDE methods. Lie group integrators can also be used for approximating the solution to partial differential equations, the most obvious choice of PDE model being the semilinear problem

$$u_t = Lu + N(u), \tag{17}$$

where L is a linear differential operator and N(u) is some nonlinear map, typically containing derivatives of lower order than L. After discretising in space, (17) is turned into a system of n_d ODEs, for some large n_d , L becomes an $n_d \times n_d$ -matrix, and $N: \mathbf{R}^{n_d} \to \mathbf{R}^{n_d}$ a nonlinear function. We may now as in [56] introduce the action on \mathbf{R}^{n_d} by some subgroup of the affine group represented as the semidirect product $G = \operatorname{GL}(n_d) \ltimes \mathbf{R}^{n_d}$. The group product, identity, and inverse are given as

$$(A_1, b_1) \cdot (A_2, b_2) = (A_1A_2, A_1b_2 + b_1), \quad e = (I, 0), \quad (A, b)^{-1} = (A^{-1}, -A^{-1}b).$$

The action on \mathbf{R}^{n_d} is

$$(A,b)\cdot x = Ax + b, \qquad (A,b)\in G, \ x\in \mathbf{R}^{n_d},$$

and the Lie algebra and commutator are given as

$$\mathfrak{g} = (\xi, c), \ \xi \in \mathfrak{gl}(n_d), \ c \in \mathbf{R}^{n_d}, \quad [(\xi_1, c_1), (\xi_2, c_2)] = ([\xi_1, \xi_2], \xi_1 c_2 - \xi_2 c_1 + c_1).$$

In many interesting PDEs, the operator L is constant, so it makes sense to consider the $n_d + 1$ -dimensional subalgebra \mathfrak{g}_L of \mathfrak{g} consisting of elements $(\alpha L, c)$ where $\alpha \in \mathbf{R}, c \in \mathbf{R}^d$, so that the map $f: \mathbf{R}^{n_d} \to \mathfrak{g}_L$ is given as

$$f(u) = (L, N(u)).$$

One parameter subgroups are obtained through the exponential map as follows

$$\exp(t(L,b)) = (\exp(tL), \phi(tL)tb).$$

Here the entire function $\phi(z) = (\exp(z) - 1)/z$ familiar from the theory of exponential integrators appears. As an example, one could now consider the Lie–Euler method (7) in this setting, which coincides with the exponential Euler method

$$u_1 = \exp(h(L, N(u_0)) \cdot u_0) = \exp(hL)u_0 + h\phi(hL)N(u_0).$$

There is a large body of literature on exponential integrators, going almost half a century back in time, see [34] and the references therein for an extensive account.

The coadjoint action and Lie-Poisson systems. Lie group integrators for this interesting case were studied by Engø and Faltinsen [27]. Suppose G is a Lie group and the manifold under consideration is the dual space \mathfrak{g}^* of its Lie algebra \mathfrak{g} . The coadjoint action by G on \mathfrak{g}^* is denoted Ad_q^* defined for any $g \in G$ as

$$\langle \operatorname{Ad}_{g}^{*} \mu, \xi \rangle = \langle \mu, \operatorname{Ad}_{g} \xi \rangle, \quad \forall \xi \in \mathfrak{g},$$
(18)

for a duality pairing $\langle \cdot, \cdot \rangle$ between \mathfrak{g}^* and \mathfrak{g} . It is well known (see e.g. section 13.4 in [48]) that mechanical systems formulated on the cotangent bundle T^*G with a left or right invariant Hamiltonian can be reduced to a system on \mathfrak{g}^* given as

$$\dot{\mu} = \pm \operatorname{ad}_{\frac{\partial H}{\partial \mu}}^* \mu,$$

where the negative sign is used in case of right invariance. The solution to this system preserves coadjoint orbits, which makes it natural to suggest the group action

$$g \cdot \mu = \operatorname{Ad}_{q^{-1}}^* \mu,$$

so that the resulting Lie group integrator also respects this invariant. For Euler's equations for the free rigid body, the Hamiltonian is left invariant and the coadjoint orbits are spheres in $\mathfrak{g}^* \cong \mathbb{R}^3$.

Homogeneous spaces and the Stiefel and Grassmann manifolds. The situation when G acts on itself by left of right multiplication is a special case of a homogeneous space [59], where the assumption is only that G acts transitively and continuously on some manifold M. Homogeneous spaces are isomorphic to the quotient G/G_x where G_x is the *isotropy group* for the action at an arbitrarily chosen point $x \in M$

$$G_x = \{h \in G \mid h \cdot x = x\}.$$

Note that if x and z are two points on M, then by transitivity of the action, $z = g \cdot x$ for some $g \in G$. Therefore, whenever $h \in G_z$ it follows that $g^{-1} \cdot h \cdot g \in G_x$ so isotropy groups are isomorphic by conjugation [6]. Therefore the choice of $x \in M$ is not important for the construction of the quotient. For a readable introduction to this type of construction, see [6], in particular Lecture 3.

A much encountered example is the hypersphere $M = S^{d-1}$ corresponding to the left action by G = SO(d), the Lie group of orthogonal $d \times d$ matrices with unit determinant. One has $S^{d-1} = SO(d)/SO(d-1)$. We have in fact already discussed the example of the free rigid body (8) where $M = S^2$.

The Stiefel manifold $\operatorname{St}(d, k)$ can be represented by the set of $d \times k$ -matrices with orthonormal columns. An action on this set is obtained by left multiplication by $G = \operatorname{SO}(d)$. Lie group integrators for Stiefel manifolds are extensively studied in the literature, see e.g. [17, 37] and some applications involving Stiefel manifolds are discussed in Section 4. An important subclass of the homogeneous spaces is the symmetric spaces, also obtained through a transitive action by a Lie group G, where $M = G/G_x$, but here one requires in addition that the isotropy subgroup is an open subgroup of the fixed point set of an involution of G [58]. A prominent example of a symmetric space in applications is the Grassmann manifold, obtained as $\operatorname{SO}(d)/(\operatorname{SO}(k) \times \operatorname{SO}(d-k))$.

Isospectral flows. In isospectral integration one considers dynamical systems evolving on the manifold of $d \times d$ -matrices sharing the same Jordan form. Considering the case of symmetric matrices, one can use the transitive group action by SO(d) given as

$$g \cdot m = gmg^T$$

This action is transitive, since any symmetric matrix can be diagonalised by an appropriately chosen orthogonal matrix. If the eigenvalues are distinct, then the isotropy group is discrete and consists of all matrices in SO(d) which are diagonal.

Lie group integrators for isospectral flows have been extensively studied, see for example [7, 8]. See also [10] for an application to the KdV equation.

Tangent and cotangent bundles. For mechanical systems the natural phase space will often be the tangent bundle TM as in the Lagrangian framework or the cotangent bundle T^*M in the Hamiltonian framework. The seminal paper by Lewis and Simo [45] discusses several Lie group integrators for mechanical systems on cotangent bundles, deriving methods which are symplectic, energy and momentum preserving. Engø [26] suggested a way to generalise the Runge–Kutta–Munthe-Kaas methods into a partitioned version when Mis a Lie group. Marsden and collaborators have developed the theory of Lie group integrators from the variational viewpoint over the last two decades. See [49] for an overview. For more recent work pertaining to Lie groups in particular, see [3, 41, 66]. In Section 5 we present what we believe to be the first symplectic partitioned Lie group integrators on T^*G phrased in the framework we have discussed here. Considering trivialised cotangent bundles over Lie groups is particularly attractive since there is a natural way to extend action by left multiplication from G to $G \times \mathfrak{g}^*$ via (25).

2.3. Isotropy – challenges and opportunities

An issue which we have already mentioned a few times is that the map $\lambda_*: \mathfrak{g} \to \mathcal{X}(M)$ defined in (9) is not necessarily injective. This means that the choice of $f: M \to \mathfrak{g}$ is not unique. In fact, if $g: M \to \mathfrak{g}$ is any map satisfying $\lambda_*(g(m))(m) = 0$ for all $m \in M$, then we could replace the map f by f + g in (10) without altering the vector field F. But such a modification of f will have an impact on the numerical schemes that we consider. This freedom in the setup of the methods makes it challenging to prove general results for Lie group methods, it might seem that some restrictions should apply to the isotropy choice for a more well defined class of schemes. However, the freedom can of course also be taken advantage of to obtain approximations of improved quality.

An illustrative example is the two-sphere S^2 acted upon linearly by the special orthogonal group SO(3). Representing elements of the Lie algebra $\mathfrak{so}(3)$ by vectors in \mathbf{R}^3 , and points on the sphere as unit length vectors in \mathbf{R}^3 , we may facilitate (10) as

$$F(m) = f(m) \times m = (f(m) + \alpha(m)m) \times m,$$

for any scalar function $\alpha \colon S^2 \to \mathbf{R}$. Using for instance the Lie-Euler method one would get

$$m_1 = \exp(f(m_0) + \alpha(m_0)m_0)m_0, \tag{19}$$

where the exp is the matrix exponential of the 3×3 skew-symmetric matrix associated to a vector in \mathbb{R}^3 via the hat-map (20). Clearly the approximation depends on the choice of $\alpha(m)$. The approach of Lewis and Olver [44] was to use the isotropy to improve certain qualitative features of the solution. In particular, they studied how the orbital error could be reduced by choosing the isotropy in a clever way. In Figure 2 we illustrate the issue of isotropy for the Euler free rigid body equations. The curve drawn from the initial point z_0 to z_1 is the exact solution, i.e. the momenta in body coordinates. The broken line shows the terminal points using the Lie–Euler method for α varying between 0 and 25.

Another potential difficulty with isotropy is the increased computational complexity when the group G has much higher dimension than the manifold M. This could for instance be the case with the Stiefel manifold $\operatorname{St}(d,k)$ if $d \gg k$. Linear algebra operations used in integrating differential equations on the Stiefel manifold should preferably be of complexity $\mathcal{O}(dk^2)$. But solving a corresponding problem in the Lie algebra $\mathfrak{so}(d)$ would typically require linear algebra operations of complexity $\mathcal{O}(d^3)$, see for example [17] and references therein. By taking advantage of the many degrees of freedom provided by the isotropy, it is actually possible to reduce the cost down to the required $\mathcal{O}(dk^2)$ operations as explained in for instance [16] and [37].

3. Applications to nonlinear problems of evolution in classical mechanics

The emphasis on the use of Lie groups in modelling and simulation of engineering problems in classical mechanics started in the eighties with the pioneering and fundamental work of J.C. Simo and his collaborators. In the case of rod dynamics, for example, models based on partial differential equations were considered

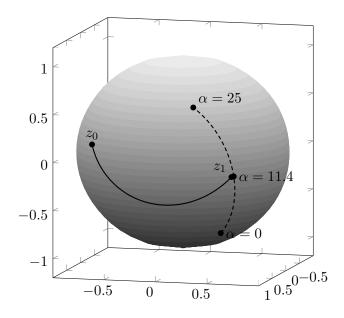


Figure 2: The effect of isotropy on S^2 for Euler's free rigid body equations. The curve drawn from the initial point z_0 to z_1 is the exact solution, i.e. the momenta in body coordinates. The broken line shows the terminal points using the Lie-Euler method for $\alpha(z_0)$ (as in (19)) varying between 0 and 25.

where the configuration of the centreline of the rod is parametrised via arc-length, and the movement of a rigid frame attached to each of the cross sections of the rod is considered (see Figure 3). This was first presented in a geometric context in [69].

In robot technology, especially robot locomotion and robot grasping, the occurrence of non-holonomically constrained models is very common. The motion of robots equipped with wheels is not always locally controllable, but is often globally controllable. A classical example is the parking of a car that cannot be moved in the direction orthogonal to its wheels. The introduction of Lie groups and Lie brackets to describe the dynamics of such systems, has been considered by various authors, see for example [60]. The design of numerical integration methods in this context has been addressed in the paper of Crouch and Grossman, [22]. These methods have had a fundamental impact to the successive developments in the field of Lie group methods.

The need for improved understanding of non-holonomic numerical integration has been for example advocated in [52]. Recent work in this field has led to the construction of low order non-holonomic integrators based on a discrete Lagrange–d'Alembert principle, [21, 50]. The use of Lie group integrators in this context has been considered in [43, 50].

We have already mentioned the relevance of rigid body dynamics to the numerical discretisation of rod models. There are many other research areas in which the accurate and efficient simulation of rigid body dynamics is crucial: molecular dynamics, satellite dynamics, and celestial mechanics just to name a few, [42]. In some of these applications, it is desirable to produce numerical approximations which are accurate possibly to the size of roundoff. The simulations of interest occur over very long times and/or a large number of bodies and this inevitably causes propagation of errors even when the integrator is designed to be very accurate. For this reason accurate symplectic rigid body integrators are of interest because they can guarantee that the roundoff error produced by the accurate computations can stay bounded also in long time integration. This fact seems to be of crucial importance in celestial mechanics simulations, [39]. A symplectic and energy preserving Lie group integrator for the free rigid body motion was proposed in [45]. The method computes a time re-parametrisation of the exact solution. Some recent and promising work in this field has been presented in [11, 18, 31, 53]. The control of rigid bodies with variational Lie group integrators was considered in [43].

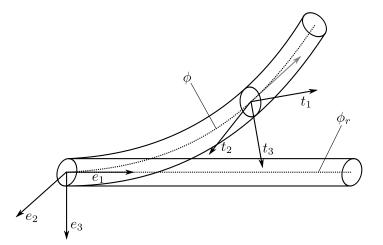


Figure 3: Geometric rod model. Here ϕ is the line of centroids and a cross section is identified by the frame $\Lambda = [\mathbf{t}_1, \mathbf{t}_2, \mathbf{t}_3], \phi_r$ is the initial position of the line of centroids.

In the next section we illustrate the use of Lie group methods in applications on a particular case study, the pipe-laying process from ships to the bottom of the sea.

3.1. Rigid body and rod dynamics

Pipe-laying problem. The simulation of deep-water risers, pipelines and drill rigs requires the use of models of long and thin beams subject to large external forces. These are complicated nonlinear systems with highly oscillatory components. We are particularly interested in the correct and accurate simulation of the pipe-laying process from ships on the bottom of the sea, see Figure 4. The problem comprises the modelling of two interacting structures: a long and thin pipe (modelled as a rod) and a vessel (modelled as a rigid body). The system is subject to environmental forces (such as sea and wind effects). The control parameters for this problem are the vessel position and velocity, the pay-out speed and the pipe tension while the control objectives consist in determining the touchdown position of the pipe as well as ensuring the integrity of the pipe and to avoid critical deformations, [36, 67].

The vessel rigid body equations determine the boundary conditions of the rod. They are expressed in six degrees of freedom as

$$M\dot{\boldsymbol{\nu}} + C(\boldsymbol{\nu})\boldsymbol{\nu} + D(\boldsymbol{\nu})\boldsymbol{\nu} + g(\boldsymbol{\eta}) = \boldsymbol{\tau},$$

where M is the system inertia matrix, $C(\nu)$ the Coriolis-centripetal matrix, $D(\nu)$ the damping matrix, $g(\eta)$ the vector of gravitational and buoyancy forces and moments, and τ the vector of control inputs and environmental disturbances such as wind, waves and currents (see [63] for details). The vector ν contains linear and angular velocity and η is the position vector. It has been shown in [36] that the rigid body vessel equations are input-output passive.

The equations can be integrated numerically with a splitting and composition technique where the vessel equations are split into a free rigid body part and a damping and control part. The free rigid body equations can be solved with a method proposed in [18] where the angular momentum is accurately and efficiently computed by using Jacobi elliptic functions, the attitude rotation is obtained using a Runge–Kutta–Munthe-Kaas Lie group method, and the control and damping part is solved exactly.

Simulations of the whole pipe-lay problem with local parametrisations of the pipe and the vessel based on Euler angles have been obtained in [36].

Rod dynamics. At fixed time each cross section of the pipe is the result of a rigid rotation in space of a reference cross section, and analogously, for each fixed value of the space variable the corresponding cross

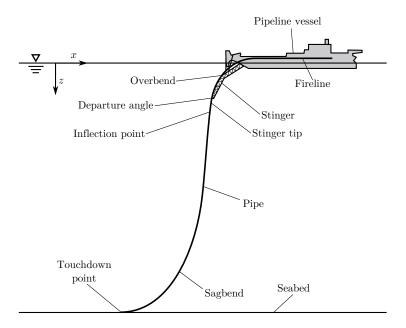


Figure 4: The pipe-laying process.

section evolves in time as a forced rigid body, see Figure 3. In absence of external forces the equations are

$$\rho_A \partial_{tt} \phi = \partial_S \mathbf{n}, \qquad S \in [0, L], \quad t \ge 0,$$
$$\partial_t \pi + (I_o^{-1} \pi) \times \pi = \partial_S \mathbf{m} + (\partial_S \phi) \times \mathbf{n},$$

here $\phi = \phi(S, t)$ is the line of centroids of the rod, **m** and **n** are the stress couple and stress resultant, π is the angular momentum density, I_{ρ} is the inertia in spatial coordinates, and $\rho_A = \rho_A(S)$ is the mass per unit length of the rod (see [71] and [19]). The kinematic equations for the attitude rotation matrix are

$$\partial_t \Lambda = \hat{\mathbf{w}} \Lambda, \qquad \partial_S \Lambda = \hat{\mathbf{M}} \Lambda,$$

where $\Lambda(S,t) = [\mathbf{t}_1, \mathbf{t}_2, \mathbf{t}_3], I_{\rho}^{-1}\pi = \mathbf{w}, \mathbf{M} = C_2 \Lambda^T \mathbf{m}$ and C_2 is a constant diagonal matrix. We denote by " $\hat{}$ " the hat-map identifying \mathbf{R}^3 with $\mathfrak{so}(3)$:

$$\mathbf{v} = \begin{bmatrix} v_1 \\ v_2 \\ v_3 \end{bmatrix} \mapsto \hat{\mathbf{v}} = \begin{bmatrix} 0 & -v_3 & v_2 \\ v_3 & 0 & -v_1 \\ -v_2 & v_1 & 0 \end{bmatrix}.$$
 (20)

With no external forces one assumes pure displacement boundary conditions providing ϕ and Λ on the boundaries S = 0 and S = L.

In [71], partitioned Newmark integrators, of Lie group type, and of moderate order were considered for this problem. While classical Newmark methods are variational integrators and as such are symplectic when applied to Hamiltonian systems [49], the particular approach of [71] involves the use of exponentials for the parametrisation of the Lie group SO(3), and the geometric properties of this approach are not trivial to analyse. Moreover, since the model is a partial differential equation, space and time discretisations should be designed so that the overall discrete equations admit solutions and are stable. It turns out that conventional methods perform poorly on such problem in long time simulations. To obtain stable methods reliable in long-time simulation, an energy-momentum method was proposed for the rod problem in [70]. Later, this line of thought has been further developed in [65]. The Hamiltonian formulation of this model allows one to derive natural structure preserving discretisations into systems of coupled rigid bodies [46]. Following the geometric space-time integration procedure proposed in [28], a multi-Hamiltonian formulation¹ of these equations has been proposed in [19], using the Lie group of Euler parameters. The design of corresponding multi-symplectic Lie group discretisations is still under investigation.

4. Applications to problems of data analysis and statistical signal processing

The solution of the many-body Schrödinger eigenvalue problem

$$\dot{\mathbf{H}}\Psi = E\Psi,\tag{21}$$

where the so called electronic ground state (the smallest eigenstate) is sought, is an important problem of computational chemistry. The main difficulty is the curse of dimensionality. Since $\hat{\mathbf{H}}$ is a differential operator in several space dimensions, a realistic simulation of (21) would require the numerical discretisation and solution of a partial differential equation in several space dimensions. The number of space dimensions grows with the number of electrons included in the simulation.

The eigenvalue problem admits an alternative variational formulation. Instead of looking for the smallest eigenvalue and eigenfunction of the Schrödinger equation, one minimises directly the ground state energy.

After appropriate spatial discretisation, the problem becomes a minimisation problem on a Riemannian manifold \mathcal{M} ,

$$\min_{x \in \mathcal{M}} \phi(x),\tag{22}$$

where $\phi: \mathcal{M} \to \mathbf{R}$ is a smooth discrete energy function to be minimised on \mathcal{M} . The discrete energy ϕ considered here is the so called Kohn–Sham energy, [1]. For a related application of Lie group techniques in quantum control, see [23].

The general optimisation problem giving rise to (22) appears in several applied fields, ranging from engineering to applied physics and medicine. Some specific examples are principal component/subspace analysis, eigenvalue and generalised eigenvalue problems, optimal linear compression, noise reduction, signal representation and blind source separation.

4.1. Gradient-based optimisation on Riemannian manifolds

Let \mathcal{M} be a Riemannian manifold with metric $\langle \cdot, \cdot \rangle_{\mathcal{M}}$ and $\phi \colon \mathcal{M} \to \mathbf{R}$ be a smooth cost function to be minimised on \mathcal{M} . We want to solve (22). The optimisation method based on gradient flow – written for the minimisation problem only, for the sake of easy reading – consists in setting up the differential equation on the manifold,

$$\dot{x}(t) = -\operatorname{grad}\phi(x(t)), \tag{23}$$

with appropriate initial condition $x(0) = x_0 \in \mathcal{M}$. The equilibria of equation (23) are the critical points of the function ϕ . In the above equation, the symbol grad ϕ denotes the Riemannian gradient of the function ϕ with respect to the chosen metric. Namely, grad $\phi(x) \in T_x \mathcal{M}$ and $T_x \phi(v) = \langle \operatorname{grad} \phi(x), v \rangle_{\mathcal{M}}$ for all $v \in T_x \mathcal{M}$.

The solution of (23) on \mathcal{M} may be locally expressed in terms of a curve on the tangent space $T_{x_0}\mathcal{M}$ using a retraction map \mathcal{R} . Retractions are tangent space parametrisations of \mathcal{M} , and allow us to write

$$x(t) = \mathcal{R}_{x_0}(\sigma(t)), \quad \sigma(t) \in T_{x_0}\mathcal{M}, \quad t \in [0, t_f],$$

for small enough t_f , see [68] for a precise definition.

In most applications of interest, see for example [5, 33], \mathcal{M} is a matrix manifold endowed with a Lie group action and there is a natural way to define a metric and a retraction. In fact, let \mathcal{M} be a manifold acted upon by a Lie group G, with a locally transitive group action $\Lambda(g, x) = \Lambda_x(g)$. Let us also consider a coordinate map ψ ,

$$\psi \colon \mathfrak{g} \to G$$
, and $\rho_x \coloneqq T_0(\Lambda_x \circ \psi)$.

¹For a definition of the multi-symplectic structure of Hamiltonian partial differential equations, see [4].

One can prove that if there exists a linear map $a_x \colon T_x \mathcal{M} \to \mathfrak{g}$ such that $\rho_x \circ a_x = \mathrm{Id}_{T_x \mathcal{M}}$, then \mathcal{R}_x , given by

$$\mathcal{R}_x(v) \coloneqq (\Lambda_x \circ \psi \circ a_x)(v),$$

is a retraction, see [17]. The existence of a_x is guaranteed, at least locally, by the transitivity of the action and the fact that ψ is a local diffeomorphism. The approach is analogous to the one described for differential equations in section 2.1. Therefore, we can construct retractions using any coordinate map from the Lie algebra **g** to the group.

Any metric on $\mathfrak{g}, \langle \cdot, \cdot \rangle_{\mathfrak{g}}$ induces a metric on \mathcal{M} by

$$\langle v_x, w_x \rangle_{\mathcal{M}} = \langle a_x(v_x), a_x(w_x) \rangle_{\mathfrak{g}}.$$

Also, we may define the image of the tangent space under the map a_x :

$$\mathfrak{m}_x \coloneqq a_x(T_x\mathcal{M}) \subset \mathfrak{g}.$$

The set \mathfrak{m}_x is a linear subspace of the Lie algebra \mathfrak{g} , often of lower dimension. Parametrisations of the solution of (23) involving the whole Lie algebra are in general more computationally intensive than those restricted to \mathfrak{m}_x , but, if the isotropy is chosen suitably, they might lead to methods which converge faster to the optimum.

For the sake of illustration, we consider the minimisation on a two-dimensional torus $T^2 = S^1 \times S^1$. Here we denote by S^1 the circle, i.e.

$$S^{1} = \{g(\alpha)\mathbf{e}_{1} \in \mathbf{R}^{2} \mid g(\alpha) \in \mathrm{SO}(2)\},\$$
$$g(\alpha) = \exp(\alpha E), \quad E = \begin{bmatrix} 0 & -1\\ 1 & 0 \end{bmatrix}, \quad 0 \le \alpha < 2\pi$$

where \mathbf{e}_1 is the first canonical vector and SO(2) is the commutative Lie group of planar rotations. Any element in T^2 is of the form

$$x_0 \in T^2$$
, $x_0 = (g(\theta)\mathbf{e}_1, g(\varphi)\mathbf{e}_1)$, $g(\theta), g(\varphi) \in \mathrm{SO}(2)$

The Lie group acting on T^2 is SO(2) × SO(2), its corresponding Lie algebra is $\mathfrak{so}(2) \times \mathfrak{so}(2)$, which has dimension d = 2 and basis {(E, O), (O, E)}, where O is the zero element in $\mathfrak{so}(2)$.

The Lie group action is

$$\Lambda_{x_0}(h_1, h_2) = (h_1 g(\theta) \mathbf{e}_1, h_2 g(\varphi) \mathbf{e}_1), \qquad (h_1, h_2) \in \mathrm{SO}(2) \times \mathrm{SO}(2)$$

and $\psi = \exp$. Any $v_{x_0} \in T_{x_0}T^2$ can be written as

$$v_{x_0} = (\alpha E \mathbf{e}_1, \beta E \mathbf{e}_1),$$

for some $\alpha, \beta \in \mathbf{R}$, so

$$a_{x_0}(v_{x_0}) = (\alpha E, \beta E).$$

Assume the cost function we want to minimise is simply the distance from a fixed plane in \mathbb{R}^3 , say the plane with equation y = 8. This gives

$$\phi(g(\theta)\mathbf{e}_1, g(\varphi)\mathbf{e}_1) = |(1 + \cos(\theta))\sin(\varphi) - 8|,$$

and the minimum is attained in $\theta = 0$ and $\varphi = \pi/2$.² In Figure 5 we plot $-\operatorname{grad} \phi$, the negative gradient vector field for the given cost function. The Riemannian metric we used is

$$\langle (\alpha_1 E \mathbf{e}_1, \beta_1 E \mathbf{e}_1), (\alpha_2 E \mathbf{e}_1, \beta_2 E \mathbf{e}_1) \rangle_{T^2} = \alpha_1 \alpha_2 + \beta_1 \beta_2,$$

² We have used a parameterisation of T^2 in \mathbb{R}^3 in angular coordinates, obtained applying the following mapping

$$(g(\theta)\mathbf{e}_1, g(\varphi)\mathbf{e}_1) \mapsto \begin{cases} x = (1 + \mathbf{e}_1^T g(\theta)\mathbf{e}_1)\mathbf{e}_1^T g(\varphi)\mathbf{e}_1 = (1 + \cos(\theta))\cos(\varphi), \\ y = (1 + \mathbf{e}_1^T g(\theta)\mathbf{e}_1)\mathbf{e}_2^T g(\varphi)\mathbf{e}_1 = (1 + \cos(\theta))\sin(\varphi), \\ z = \mathbf{e}_2^T g(\theta)\mathbf{e}_1 \qquad = \sin(\theta), \end{cases}$$

with $0 \le \theta, \varphi < 2\pi$. This is equivalent to the composition of two planar rotations and one translation in \mathbb{R}^3 .

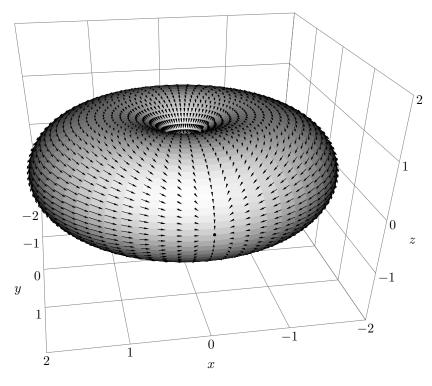


Figure 5: The gradient vector field of the cost function $\phi(g(\theta)\mathbf{e}_1, g(\varphi)\mathbf{e}_1) = ((1 + \mathbf{e}_1^T g(\theta)\mathbf{e}_1)\mathbf{e}_2^T g(\varphi)\mathbf{e}_1 - 8)^2$ on the torus. The vector field points towards the two minima, the global minimum is marked with a black spot in the middle of the picture.

and $(\alpha_1 E \mathbf{e}_1, \beta_1 E \mathbf{e}_1) \in T_{(\mathbf{e}_1, \mathbf{e}_1)} T^2$. This metric can be easily interpreted as a metric on the Lie algebra $\mathfrak{g} = \mathfrak{so}(2) \times \mathfrak{so}(2)$:

$$\langle (\alpha_1 E, \beta_1 E), (\alpha_2 E, \beta_2 E) \rangle_{\mathfrak{g}} = \alpha_1 \alpha_2 + \beta_1 \beta_2.$$

At the point $p_0 = (g(\theta_0)\mathbf{e}_1, g(\varphi_0)\mathbf{e}_1) \in T^2$, the gradient vector field can be represented by

$$(\gamma Eg(\theta_0)\mathbf{e}_1, \delta Eg(\varphi_0)\mathbf{e}_1),$$

where γ and δ are real values given by

$$\gamma = -C\sin(\theta_0)\sin(\varphi_0), \qquad \delta = C(1+\cos(\theta_0))\cos(\varphi_0),$$

and

$$C = 2((1 + \cos(\theta_0)\sin(\varphi_0) - 8)).$$

Gradient flows are not the only type of differential equations which can be used to solve optimisation problems on manifolds. Alternative equations have been proposed in the context of neural networks [12, 13]. Often they arise naturally as the Euler–Lagrange equations of a variational problem.

4.2. Principal component analysis

Data reduction techniques are statistical signal processing methods that aim at providing efficient representations of data. A well-known data compression technique consists of mapping a high-dimensional data space into a lower dimensional representation space by means of a linear transformation. It requires the computation of the data covariance matrix and then the application of a numerical procedure to extract its eigenvalues and the corresponding eigenvectors. Compression is then obtained by representing the signal in a basis consisting only of those eigenvectors associated with the most significant eigenvalues. In particular, principal component analysis (PCA) is a second-order adaptive statistical data processing technique that helps removing the second-order correlation among given random signals. Let us consider a stationary multivariate random process $x(t) \in \mathbf{R}^n$ and suppose its covariance matrix $A = E[(x - E[x])(x - E[x])]^T$] exists and is bounded. Here the symbol $E[\cdot]$ denotes statistical expectation. If $A \in \mathbf{R}^{n \times n}$ is not diagonal, then the components of x(t) are statistically correlated. One can remove this redundancy by partially diagonalising A, i.e. computing the operator F formed by the eigenvectors of the matrix A corresponding to its largest eigenvalues. This is possible since the covariance matrix A is symmetric (semi) positive-definite, and $F \in St(n, p)$.

To compute F and the corresponding p eigenvalues of the $n \times n$ symmetric and positive-definite matrix A, we consider the maximisation of the function

$$\phi(X) = \frac{1}{2} \operatorname{trace}(X^T A X),$$

on the Stiefel manifold, and solve numerically the corresponding gradient flow with a Lie group integrator.

As a consequence the new random signal defined by $y(t) \coloneqq F^T(x(t) - E[x(t)]) \in \mathbf{R}^p$ has uncorrelated components, with $p \leq n$ properly selected. The component signals of y(t) are the so called *principal components of the signal* x(t), and their relevance is proportional to the corresponding eigenvalues $\sigma_i^2 = E[y_i^2]$ which here are arranged in descending order $(\sigma_i^2 \geq \sigma_{i+1}^2)$.

Thus, the data stream y(t) is a compressed version of the data stream x(t). After the reduced-size data has been processed (i.e. stored, transmitted), it needs to be recovered, that is, it needs to be brought back to the original structure. However, the principal-component-based data reduction technique is not lossless, thus only an approximation $\hat{x}(t) \in \mathbf{R}^n$ of the original data stream may be recovered. An approximation of x(t) is given by $\hat{x}(t) = Fy(t) + E[x]$. Such approximate data stream minimises the reconstruction error $E[||x - \hat{x}||_2^2] = \sum_{i=n+1}^p \sigma_i^2$. For a scalar or a vector-valued random variable $x \in \mathbf{R}^n$ endowed with a probability density function $p_x : x \in$

For a scalar or a vector-valued random variable $x \in \mathbf{R}^n$ endowed with a probability density function $p_x : x \in \mathbf{R}^n \to p_x(x) \in \mathbf{R}$, the expectation of a function $\beta : \mathbf{R}^n \to \mathbf{R}$ is defined as

$$E[\beta] \coloneqq \int_{\mathbf{R}^n} \beta(x) p_x(x) \, \mathrm{d}^n x.$$

Under the hypothesis that the signals whose expectation is to be computed are ergodic, the actual expectation (ensemble average) may be replaced by temporal-average on the basis of the available signal samples, namely

$$E[\beta] \approx \frac{1}{T} \sum_{t=1}^{T} \beta(x(t)).$$

4.3. Independent component analysis

An interesting example of a problem that can be tackled via statistical signal processing is the *cocktail*party problem. Let us suppose n signals $x_1(t), \ldots, x_n(t)$ were recorded from n different positions in a room where there are p sources or speakers. Each recorded signal is a linear mixture of the voices of the sources $s_1(t), \ldots, s_p(t)$, namely

$$x_1(t) = a_{1,1}s_1(t) + \dots + a_{1,p}s_p(t),$$

 \vdots
 $x_n(t) = a_{n,1}s_1(t) + \dots + a_{n,p}s_p(t),$

where the np coefficients $a_{i,j} \in \mathbf{R}$ denote the mixing proportions. The mixing matrix $A = (a_{i,j})$ is unknown. The cocktail party problem consists in estimating signals $s_1(t), \ldots, s_p(t)$ from only the knowledge of their mixtures $x_1(t), \ldots, x_n(t)$. The main assumption on the source signals is that $s_1(t), \ldots, s_p(t)$ are statistically independent. This problem can be solved using independent component analysis (ICA).

Typically, one has n > p, namely, the number of observations exceeds the number of actual sources. Also, a typical assumption is that the source signals are spatially white, which means $E[ss^T] = I_p$, the $p \times p$ identity matrix. The aim of independent component analysis is to find estimates y(t) of signals in s(t) by constructing a de-mixing matrix $W \in \mathbf{R}^{n \times p}$ and by computing $y(t) \coloneqq W^T x(t)$. Using statistical signal processing methods, the problem is reformulated into an optimisation problem on homogeneous manifolds for finding the de-mixing matrix W.

The geometrical structure of the parameter space in ICA comes from a signal pre-processing step named signal whitening, which is operated on the observable signal $x(t) \to \tilde{x}(t) \in \mathbf{R}^p$ in such a way that the components of the signal $\tilde{x}(t)$ are uncorrelated and have variances equal to 1, namely $E[\tilde{x}\tilde{x}^T] = I_p$. This also means that redundant observations are eliminated and the ICA problem is brought back to the smallest dimension p. This can be done by computing $E[xx^T] = VDV^T$, with $V \in \operatorname{St}(n,p)$ and $D \in \mathbf{R}^{p \times p}$ diagonal invertible. Then

$$\tilde{x}(t) \coloneqq D^{-\frac{1}{2}} V^T x(t)$$

and with $\tilde{A} \coloneqq D^{-\frac{1}{2}} V^T A$ we have $E[\tilde{x}\tilde{x}^T] = \tilde{A}E[ss^T]\tilde{A}^T = \tilde{A}\tilde{A}^T = I_p$.

After observable signal whitening, the de-mixing matrix may be searched for such that it solves the optimisation problem

$$\max_{W \in \mathcal{O}(p)} \phi(W)$$

As explained, after whitening, the number of projected observations in the signal $\tilde{x}(t)$ equals the number of sources. However, in some applications it is known that not all the source signals are useful, so it is sensible to analyse only a few of them. In these cases, if we denote by $\bar{p} \ll p$ the actual number of independent components that are sought after, the appropriate way to cast the optimisation problem for ICA is

$$\max_{W \in \operatorname{St}(n,\overline{p})} \phi(W), \quad \text{with} \quad \overline{p} \ll p.$$

The corresponding gradient flows obtained in this case are differential equations on the orthogonal group or on the Stiefel manifold, and can be solved numerically by Lie group integrators.

As a possible principle for reconstruction, the maximisation or minimisation of non-Gaussianity is viable. It is based on the notion that the sum of independent random variables has distribution closer to Gaussian than the distributions of the original random variables. A measure of non-Gaussianity is the kurtosis, defined for a scalar signal $z \in \mathbf{R}$ as

$$\operatorname{kurt}(z) \coloneqq E[z^4] - 3E^2[z^2]$$

If the random signal z has unitary variance, then the kurtosis computes as $kurt(z) = E[z^4] - 3$. Maximising or minimising kurtosis is thus a possible way of estimating independent components from their linear mixtures, see [13] and references therein for more details.

4.4. Computation of Lyapunov exponents

The Lyapunov exponents of a continuous dynamical system $\dot{x} = F(x)$, $x(t) \in \mathbb{R}^n$, provide a qualitative measure of its complexity. They are numbers related to the linearisation A(t) of $\dot{x} = F(x)$ along a trajectory x(t). Consider the solution U of the matrix problem

$$\dot{U} = A(t)U,$$
 $U(0) = U_0,$ $U(t) \in \mathbb{R}^{n \times n}$

The logarithms of the eigenvalues of the matrix

$$\Lambda = \lim_{t \to \infty} \left(U(t)^T U(t) \right)^{\frac{1}{2t}},$$

are the Lyapunov exponents for the given dynamical system. In [24] a procedure for computing just k of the n Lyapunov exponents of a dynamical system is presented. The exponents are computed by solving an initial value problem on St(n, k) and computing a quadrature of the diagonal entries of a $k \times k$ matrix-valued function. The initial value problem is defined as follows:

$$\dot{Q} = (A - QQ^T A + QSQ^T)Q,$$

with random initial value in St(n, k) and

$$S_{k,j} = \begin{cases} (Q^T A Q)_{k,j}, & k > j, \\ 0, & k = j, \\ -(Q^T A Q)_{j,k}, & k < j, \end{cases} \quad k, j = 1, \dots, p$$

It can be shown that the *i*-th Lyapunov exponent λ_i can be obtained as

$$\lambda_i = \lim_{t \to \infty} \frac{1}{t} \int_0^t B_{i,i}(s) \,\mathrm{d}s, \quad i = 1, \dots, k,$$
(24)

and

$$B = Q^T A Q - S.$$

One could use for example the trapezoidal rule to approximate the integral (24) and compute λ_i (i = 1, ..., k). We refer to [24] for further details on the method, and to [15] for the use of Lie group integrators on this problem. Lie group methods for ODEs on Stiefel manifolds have also been considered in [14, 17, 37].

We have here presented a selection of applications that can be dealt with by solving differential equations on Lie groups and homogeneous manifolds. For these problems, Lie group integrators are a natural choice. We gave particular emphasis to problems of evolution in classical mechanics and problems of signal processing. This is by no means an exhaustive survey; other interesting areas of application are for example problems in vision and medical imaging, see for instance [40, 72].

5. Symplectic integrators on the cotangent bundle of a Lie group

In this section we shall assume that the manifold is the cotangent bundle T^*G of a Lie group G. Let $R_g: G \to G$ be the right multiplication operator such that $R_g(h) = h \cdot g$ for any $h \in G$. The tangent map of R_g is denoted $R_{g*} \coloneqq TR_g$. Any cotangent vector $p_g \in T_g^*G$ can be associated to $\mu \in \mathfrak{g}^*$ by right trivialisation as follows: Write $v_g \in T_gG$ in the form $v_g = R_{g*}\xi$ where $\xi \in \mathfrak{g}$, so that $\langle p_g, v_g \rangle = \langle p_g, R_{g*}\xi \rangle = \langle R_g^*p_g, \xi \rangle$, where we have used R_g^* for the dual map of R_{g*} , and $\langle \cdot, \cdot \rangle$ is a duality pairing. We therefore represent $p_g \in T_g^*G$ by $\mu = R_g^*p_g \in \mathfrak{g}^*$. Thus, we may use as phase space $G \times \mathfrak{g}^*$ rather than T^*G . For applying Lie group integrators we need a transitive group action on $G \times \mathfrak{g}^*$ and this can be achieved by lifting the group structure of G and using left multiplication in the extended group. The semidirect product structure on $\mathbf{G} \coloneqq G \ltimes \mathfrak{g}^*$ is defined as

$$(g_1, \mu_1) \cdot (g_2, \mu_2) = (g_1 \cdot g_2, \mu_1 + \operatorname{Ad}_{g_1^{-1}}^* \mu_2),$$
(25)

where the coadjoint action Ad^* is defined in (18). Similarly, the tangent map of right multiplication extends as

$$TR_{(g,\mu)}(R_{h*}\zeta,\nu) = (R_{hg*}\zeta,\nu - \mathrm{ad}_{\zeta}^* \operatorname{Ad}_{h^{-1}}^* \mu), \quad g,h \in G, \ \zeta \in \mathfrak{g}, \ \mu,\nu \in \mathfrak{g}^*.$$

Of particular interest is the restriction of $TR_{(g,\mu)}$ to $T_e \mathbf{G} \cong \mathfrak{g} \times \mathfrak{g}^*$,

$$T_e R_{(g,\mu)}(\zeta,\nu) = (R_{g*}\zeta,\nu - \operatorname{ad}^*_{\zeta}\mu).$$

The natural symplectic form on T^*G (which is a differential two-form) is defined as

$$\Omega_{(g,p_g)}((\delta v_1, \delta \pi_1), (\delta v_2, \delta \pi_2)) = \langle \delta \pi_2, \delta v_1 \rangle - \langle \delta \pi_1, \delta v_2 \rangle,$$

and by right trivialisation it may be pulled back to G and then takes the form

$$\omega_{(g,\mu)}((R_{g*}\xi_1,\delta\nu_1),(R_{g*}\xi_2,\delta\nu_2)) = \langle \delta\nu_2,\xi_1 \rangle - \langle \delta\nu_1,\xi_2 \rangle - \langle \mu,[\xi_1,\xi_2] \rangle, \qquad \xi_1,\xi_2 \in \mathfrak{g}.$$
(26)

The presentation of differential equations on T^*G as in (10) is now achieved via the action by left multiplication, meaning that any vector field $F \in \mathcal{X}(\mathbf{G})$ is expressed by means of a map $f: \mathbf{G} \to T_e \mathbf{G}$,

$$F(g,\mu) = T_e R_{(g,\mu)} f(g,\mu) = (R_{g*} f_1, f_2 - \mathrm{ad}_{f_1}^* \mu),$$
(27)

where $f_1 = f_1(g, \mu) \in \mathfrak{g}$, $f_2 = f_2(g, \mu) \in \mathfrak{g}^*$ are the two components of f. We are particularly interested in the case that F is a Hamiltonian vector field which means that F satisfies the relation

$$_F\omega = \mathrm{d}H,$$
 (28)

for some Hamiltonian function $H: T^*G \to \mathbf{R}$ and i_F is the interior product defined as $i_F\omega(X) \coloneqq \omega(F, X)$ for any vector field X. From now on we let $H: \mathbf{G} \to \mathbf{R}$ denote the trivialised Hamiltonian. A simple calculation using (26), (27) and (28) shows that the corresponding map f for such a Hamiltonian vector field is

$$f(g,\mu) = \left(\frac{\partial H}{\partial \mu}(g,\mu), -R_g^*\frac{\partial H}{\partial g}(g,\mu)\right).$$

We have come up with the following family of symplectic Lie group integrators on $G \times \mathfrak{g}^*$

$$\begin{aligned} &(\xi_i, \bar{n}_i) = hf(G_i, M_i), & n_i = \operatorname{Ad}_{\exp(X_i)}^* \bar{n}_i, \quad i = 1, \dots s, \\ &(g_1, \mu_1) = \exp\left(Y, (\operatorname{dexp}_Y^{-1})^* \sum_{i=1}^s b_i n_i\right) \cdot (g_0, \mu_0), \\ &Y = \sum_{i=1}^s b_i \xi_i, & X_i = \sum_{j=1}^s a_{ij} \xi_j, \quad i = 1, \dots, s, \\ &G_i = \exp(X_i) \cdot g_0, \quad i = 1, \dots, s, \\ &M_i = \operatorname{dexp}_{-Y}^* \mu_0 + \sum_{j=1}^s \left(b_j \operatorname{dexp}_{-Y}^* - \frac{b_j a_{ji}}{b_i} \operatorname{dexp}_{-X_j}^*\right) n_j, \quad i = 1, \dots, s. \end{aligned}$$

Here, a_{ij} and b_i are coefficients where it is assumed that $\sum_{i=1}^{s} b_i = 1$ and that $b_i \neq 0, 1 \leq i \leq s$. The symplecticity of these schemes is a consequence of their derivation from a variational principle, following ideas similar to that of [3] and [66]. One should be aware that order barriers for this type of schemes may apply, and that further stage corrections may be necessary to obtain high order methods.

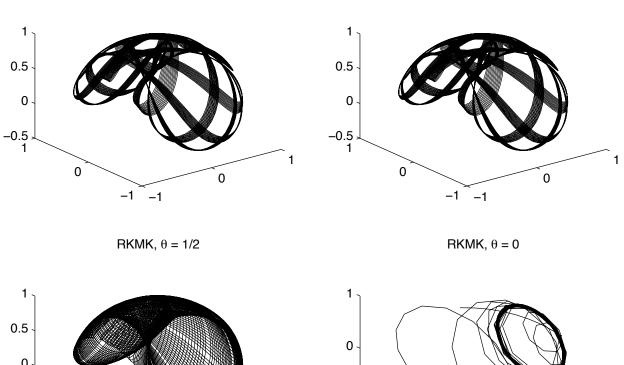
Example, the θ -method for a heavy top. Let us choose s = 1 with coefficients $b_1 = 1$ and $a_{11} = \theta$, i.e. the RK coefficients of the well known θ -method. Inserting this into our method and simplifying gives us the method

$$(\xi, \bar{n}) = hf(\exp(\theta\xi) \cdot g_0, \exp^*_{-\xi} \mu_0 + (1-\theta) \exp^*_{-(1-\theta)\xi} \bar{n}), (g_1, \mu_1) = (\exp(\xi), \operatorname{Ad}^*_{\exp(-(1-\theta)\xi)} \bar{n}) \cdot (g_0, \mu_0).$$

In Figure 6 we show numerical experiments for the heavy top, where the Hamiltonian is given as

$$H: \mathbf{G} \to \mathbf{R}, \qquad H(g, \mu) = \frac{1}{2} \langle \mu, \mathbb{I}^{-1} \mu \rangle + \mathbf{e}_3^T g u_0,$$

where G = SO(3), $\mathbb{I}: \mathfrak{g} \to \mathfrak{g}^*$ is the inertia tensor, here represented as a diagonal 3×3 matrix, u_0 is the initial position of the top's centre of mass, and \mathbf{e}_3 is the canonical unit vector in the vertical direction. We have chosen $\mathbb{I} = 10^3 \text{ diag}(1, 5, 6)$ and $u_0 = \mathbf{e}_3$. The initial values used were $g_0 = I$ (the identity matrix), and $\mu_0 = 10 \mathbb{I}(1, 1, 1)^T$. We compare the behaviour of the symplectic schemes presented here to the Runge–Kutta–Munthe-Kaas (RKMK) method with the same coefficients. In Figure 6 we have drawn the time evolution of the centre of mass, $u_n = g_n u_0$. The characteristic band structure observed for the symplectic methods was reported in [18]. The RKMK method with $\theta = \frac{1}{2}$ exhibits a similar behaviour, but the bands are expanding faster than for the symplectic ones. We have also found in these experiments that none of the symplectic schemes, $\theta = 0$ and $\theta = \frac{1}{2}$ have energy drift, but this is also the case for the RKMK method with $\theta = \frac{1}{2}$. This may be related to the fact that both methods are symmetric for $\theta = \frac{1}{2}$. For $\theta = 0$, however, the RKMK method shows energy drift as expected. These tests were done with step size h = 0.05 over 10^5 steps. See Table 1 for a summary of the properties of the tested methods.



SLGI, $\theta = 1/2$

SLGI, $\theta = 0$

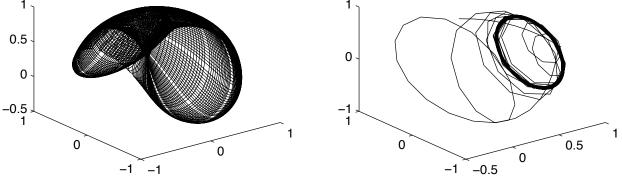


Figure 6: Heavy top simulations with the symplectic (SLGI) θ -methods and RKMK θ -methods with $\theta = 0, \frac{1}{2}$. The curves show the time evolution of the centre of mass of the body. The simulations were run over 10^5 steps with step size h = 0.05. See the text, page 20, for all other parameter values.

	RKMK		SLGI	
	$\theta = 0$	$\theta = 1/2$	$\theta = 0$	$\theta = 1/2$
Symplectic	no	no	yes	yes
Symmetric	no	yes	no	yes
No energy drift	no	yes	yes	yes

Table 1: Properties of the tested methods. The energy drift was observed numerically.

6. Discrete gradients and integral preserving methods on Lie groups

The discrete gradient method for preserving first integrals has to a large extent been made popular through the works of Gonzalez [29] and McLachlan et al. [51]. The latter proved the result that under relatively general circumstances, a differential equation which has a first integral I(x) can be written in the form

$$\dot{x} = S(x)\nabla I(x),$$

for some non-unique solution-dependent skew-symmetric matrix S(x). The idea is to introduce a mapping which resembles the true gradient; a *discrete gradient* $\overline{\nabla}I : \mathbf{R}^d \times \mathbf{R}^d \to \mathbf{R}^d$ which is a continuous map that satisfies the following two conditions:

$$\nabla I(x, x) = \nabla I(x), \quad \forall x,$$

$$I(y) - I(x) = \overline{\nabla} I(x, y)^T (y - x), \quad \forall x \neq y.$$

An integrator which preserves I, that is, $I(x_n) = I(x_0)$ for all n is now easily devised as

$$\frac{x_{n+1} - x_n}{h} = \tilde{S}(x_n, x_{n+1})\overline{\nabla}I(x_n, x_{n+1}),$$

where $\tilde{S}(x,y)$ is some consistent approximation to S(x), i.e. $\tilde{S}(x,x) = S(x)$. There exist several discrete gradients, two of the most popular are

$$\overline{\nabla}I(x,y) = \int_0^1 \nabla I(\zeta y + (1-\zeta)x) \,\mathrm{d}\zeta,\tag{29}$$

and

$$\overline{\nabla}I(x,y) = \nabla I\left(\frac{x+y}{2}\right) + \frac{I(y) - I(x) - \nabla I\left(\frac{x+y}{2}\right)^T(y-x)}{\|y-x\|^2}(y-x).$$
(30)

The matrix $\tilde{S}(x, y)$ can be constructed with the purpose of increasing the accuracy of the resulting approximation, see e.g. [64].

We now generalise the concept of the discrete gradient to a Lie group G. We consider differential equations which can, for a given dual two-form³ $\omega \in \Omega_2(G)$ and a function $H: G \to \mathbf{R}$ be written in the form

$$\dot{x} = \mathbf{i}_{\mathrm{d}H}\omega,$$

where i_{α} is the interior product $i_{\alpha}\omega(\beta) = \omega(\alpha,\beta)$ for any two one-forms $\alpha, \beta \in \Omega^1(G)$. The function H is a first integral since

$$\frac{\mathrm{d}}{\mathrm{d}t}H(x(t)) = \mathrm{d}H_{x(t)}(\dot{x}(t)) = \omega(\mathrm{d}H, \mathrm{d}H) = 0.$$

We define the *trivialised discrete differential* (TDD) of the function H to be a continuous map $\overline{d}H: G \times G \to \mathfrak{g}^*$ such that

$$H(x') - H(x) = \langle \overline{\mathrm{d}}H(x, x'), \log(x' \cdot x^{-1}) \rangle,$$

$$\overline{\mathrm{d}}H(x, x) = R_x^* \,\mathrm{d}H_x.$$

A numerical method can now be defined in terms of the discrete differential as

$$x' = \exp(h \,\mathrm{i}_{\overline{\mathrm{d}}H(x,x')} \bar{\omega}(x,x')) \cdot x.$$

³By dual two-form, we here mean a differential two-form on G such that on each fibre of the cotangent bundle we have $\omega_x: T_x^*G \times T_x^*G \to \mathbf{R}$, a bilinear, skew-symmetric form. Such forms are sometimes called bivectors or 2-vectors.

where $\bar{\omega}$ is a continuous map from $G \times G$ into the space of exterior two-forms on \mathfrak{g}^* , $\Lambda^2(\mathfrak{g}^*)$. This exterior form is some local trivialised approximation to ω , meaning that we impose the following consistency condition

$$\bar{\omega}(x,x)(R_x^*\alpha, R_x^*\beta) = \omega_x(\alpha, \beta), \quad \text{for all } \alpha, \beta \in T_x^*G.$$

We easily see that this method preserves H exactly, since

$$H(x') - H(x) = \langle \overline{\mathrm{d}}H(x, x'), \log(x' \cdot x^{-1}) \rangle$$

= $\langle \overline{\mathrm{d}}H(x, x'), h \operatorname{i}_{\overline{\mathrm{d}}H(x, x')} \overline{\omega}(x, x') \rangle$
= $h \overline{\omega}(x, x') (\overline{\mathrm{d}}H(x, x'), \overline{\mathrm{d}}H(x, x')) = 0.$

Extending (29) to the Lie group setting, we define the following TDD:

$$\overline{d}H(x,x') = \int_0^1 R^*_{\ell(\xi)} \, dH_{\ell(\xi)} \, d\xi, \qquad \ell(\xi) = \exp(\xi \log(x' \cdot x^{-1})) \cdot x.$$

Similarly, for any given inner product on \mathfrak{g} , we may extend the discrete gradient (30) to

$$\overline{\mathrm{d}}H(x,x') = R_{\bar{x}}^* \,\mathrm{d}H_{\bar{x}} + \frac{H(x') - H(x) - \langle R_{\bar{x}}^* \,\mathrm{d}H_{\bar{x}}, \eta \rangle}{\|\eta\|^2} \eta^\flat, \quad \eta = \log(x' \cdot x^{-1})$$

where $\bar{x} \in G$ for instance could be $\bar{x} = \exp(\eta/2) \cdot x$, a choice which would cause $\bar{d}H(x, x') = \bar{d}H(x', x)$. The standard notation η^{\flat} is used for index-lowering, the inner product (\cdot, \cdot) associates to any element $\eta \in \mathfrak{g}$ the dual element $\eta^{\flat} \in \mathfrak{g}^*$ through $\langle \eta^{\flat}, \zeta \rangle = (\eta, \zeta), \forall \zeta \in \mathfrak{g}$.

Suppose that the ODE vector field F is known as well as the invariant H. A dual two-form ω can now be defined in terms of a Riemannian metric on G. By index raising applied to dH, we obtain the Riemannian gradient vector field grad H, and we define

$$\omega = \frac{\operatorname{grad} H \wedge F}{\|\operatorname{grad} H\|^2} \qquad \Rightarrow \qquad \mathrm{i}_{\mathrm{d}H}\omega = F.$$

Example. We consider the equations for the attitude rotation of a free rigid body expressed using Euler parameters. The set $S^3 = \{\mathbf{q} \in \mathbf{R}^4 \mid ||\mathbf{q}||_2 = 1\}$ with $\mathbf{q} = (q_0, \mathbf{q}), (q_0 \in \mathbf{R} \text{ and } \mathbf{q} \in \mathbf{R}^3)$, is a Lie group with the quaternion product

$$\mathbf{p} \cdot \mathbf{q} = (p_0 q_0 - \mathbf{p}^T \mathbf{q}, p_0 \mathbf{q} + q_0 \mathbf{p} + \mathbf{p} \times \mathbf{q}),$$

with unit e = (1, 0, 0, 0) and inverse $q_c = (q_0, -\mathbf{q})$. We denote by "^{*}" the hat-map defined in (20). The Lie group S^3 can be mapped into SO(3) by the Euler-Rodrigues map:

$$\mathcal{E}(\mathbf{q}) = I_3 + 2q_0\hat{\mathbf{q}} + 2\hat{\mathbf{q}}^2,$$

where I_3 denotes the 3 × 3 identity matrix. The Lie algebra \mathfrak{s}^3 of S^3 is the set of so called pure quaternions, the elements of \mathbf{R}^4 with first component equal to zero, identifiable with \mathbf{R}^3 and with $\mathfrak{so}(3)$ via the hat-map.

The equations for the attitude rotation of a free rigid body on S^3 read

$$\dot{\mathbf{q}} = f(\mathbf{q}) \cdot \mathbf{q}, \qquad f(\mathbf{q}) = \mathbf{q} \cdot \mathbf{v} \cdot \mathbf{q}_c$$

and

$$\mathbf{v} = (0, \mathbf{v}), \qquad \mathbf{v} = \frac{1}{2} \mathbb{I}^{-1} \mathcal{E}(\mathbf{q}_c) \mathbf{m}_0,$$

where \mathbf{m}_0 is the initial body angular momentum and \mathbb{I} is the diagonal inertia tensor, and according to the notation previously used in this section $F(\mathbf{q}) = f(\mathbf{q}) \cdot \mathbf{q}$. The energy function is

$$H(\mathbf{q}) = \frac{1}{2} \mathbf{m}_0^T \mathcal{E}(\mathbf{q}) \mathbb{I}^{-1} \mathcal{E}(\mathbf{q}_c) \mathbf{m}_0.$$

We consider the \mathbf{R}^3 Euclidean inner product as metric in the Lie algebra \mathfrak{s}^3 , and obtain by right translation a Riemannian metric on S^3 . The Riemannian gradient of H with respect to this metric is then

grad
$$H = (I_4 - \mathfrak{q}\mathfrak{q}^T)\nabla H$$
,

where I_4 is the identity in $\mathbb{R}^{4\times 4}$ and ∇H is the usual gradient of H as a function from \mathbb{R}^4 to \mathbb{R} . We identify

 \mathfrak{s}^3 with its dual, and using grad H in (30) we obtain the (dual) discrete differential $\overline{\operatorname{grad} H}(\mathfrak{q},\mathfrak{q}') \in \mathfrak{s}^3$. The two-form $\omega = \frac{\operatorname{grad} H \wedge F}{\|\operatorname{grad} H\|^2}$ with respect to the right trivialisation can be identified with the 4 × 4 skew-symmetric matrix

$$\omega_R(\mathbf{q}) = \frac{\xi \, \gamma^T - \gamma \, \xi^T}{\|\gamma\|^2}, \qquad \xi, \, \gamma \in \mathfrak{s}^3, \qquad \xi \cdot \mathbf{q} = F(\mathbf{q}), \qquad \gamma \cdot \mathbf{q} = \operatorname{grad} H(\mathbf{q}),$$

where $\omega_R(q)$ has first row and first column equal to zero. We choose $\bar{\omega}$ to be

$$\bar{\omega}(\mathbf{q},\mathbf{q}') = \omega_R(\bar{\mathbf{q}}), \qquad \bar{\mathbf{q}} = \exp(\eta/2) \cdot \mathbf{q}, \qquad \eta = \log(\mathbf{q}' \cdot \mathbf{q}_c),$$

i.e. ω_R frozen at the mid-point $\bar{\mathbf{q}}$. The energy-preserving Lie group method of second order is

$$\mathbf{q}' = \exp(h\,\bar{\omega}(\mathbf{q},\mathbf{q}') \operatorname{grad} H(\mathbf{q},\mathbf{q}')) \cdot \mathbf{q},$$

and exp is the exponential map from \mathfrak{s}^3 to S^3 with log: $S^3 \to \mathfrak{s}^3$ as its inverse, defined locally around the identity.

In Figure 7 we plot the body angular momentum vector $\mathbf{m} = \mathcal{E}(\mathbf{q}_c)\mathbf{m}_0$ on a time interval [0, T], T = 1000,for four different methods: the Lie group energy-preserving integrator just described (top left), the builtin MATLAB routine ode45 with absolute and relative tolerance 10^{-6} (top right); the ode45 routine with tolerances 10^{-14} (bottom left); and the explicit Heun RKMK Lie group method (bottom right). The two Lie group methods both have order 2. The energy preserving method is both symmetric, energy preserving and it preserves the constraint $\|q\|_2 = 1$. The Lie group integrators use a step-size h = 1/64. The solution of the built-in MATLAB routine at high precision is qualitatively similar to the highly accurate solution produced by MATLAB with tolerances 10^{-14} . The energy error is also comparable for these two experiments. The performance of other MATLAB built-in routines we tried was worse than for ode45. We remark that the equations are formulated as differential equations on S^3 , a formulation of the problem in form of a differential algebraic equation would possibly have improved the performance of the MATLAB built-in routines. However it seems that the preservation of the constraint alone can not guarantee the good performance of the method. In fact the explicit (non-symmetric) Lie group integrator preserves the constraint $\|\mathbf{q}\|_2 = 1$, but performs poorly on this problem (see Figure 7 bottom right). The cost per step of the explicit Lie group integrator is much lower than for the energy-preserving symmetric Lie group integrator.

We have given an introduction to Lie group integrators for differential equations on manifolds using the notions of frames and Lie group actions. A few application areas have been discussed. An interesting observation is that when the Lie group featuring in the method can be chosen to be the Euclidean group, the resulting integrator always reduce to some well-known numerical scheme like for instance a Runge-Kutta method. In this way, one may think of the Lie group integrators as a superset of the traditional integrators and a natural question to ask is whether the Euclidean choice will always be superior to any other Lie group and group action.

Lie group integrators that are symplectic for Hamiltonian problems in the general setting presented here are, as far as we know, not known. However, we have shown that such methods exist in the important case of Hamiltonian problems on the cotangent bundle of a Lie group. There are however still many open questions regarding this type of schemes, like for instance how to obtain high order methods.

The preservation of first integrals in Lie group integrators has been achieved in the literature by imposing a group action in which the orbit, i.e. the reachable set of points, is contained in the level set of the invariant. But it is not always convenient to impose such group actions, and we have here suggested a type of Lie group integrator which can preserve any prescribed invariant for the case where the manifold is a Lie group acting on itself by left or right multiplication. An interesting idea to pursue is the generalisation of this approach to arbitrary smooth manifolds with a group action.

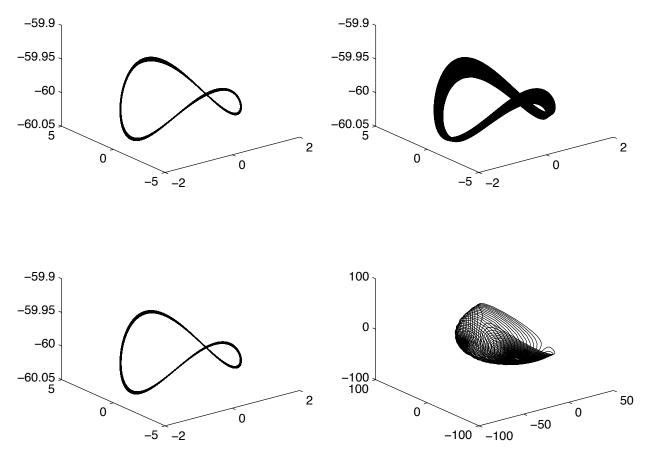


Figure 7: Free rigid body angular momentum, time interval [0, 1000], moments of inertia $I_1 = 1$, $I_2 = 5$, $I_3 = 60$, initial angular velocity $\mathbb{I} \mathbf{m}_0 = (1, 1/2, -1)^T$. (Top left) energy-preserving Lie group method, h = 1/64; (top right) ode45 with tolerances 10^{-6} ; (bottom left) ode45 with tolerances 10^{-14} ; (bottom right) Heun RKMK, h = 1/64.

Acknowledgements

This research was supported by a Marie Curie International Research Staff Exchange Scheme Fellowship within the 7th European Community Framework Programme. The authors would like to acknowledge the support from the GeNuIn Applications and SpadeAce projects funded by the Research Council of Norway, and most of the work was carried out while the authors were visiting Massey University, Palmerston North, New Zealand and La Trobe University, Melbourne, Australia.

References

- Baarman, K., 2012. Direct minimization and acceleration of electronic structure calculations. Ph.D. thesis, Aalto University, Helsinki, Finland.
- Blanes, S., Casas, F., J., J. A. O., Ros, 2009. The Magnus expansion and some of its applications. Phys. Rep. 470 (5-6), 151–238.
- URL http://dx.doi.org/10.1016/j.physrep.2008.11.001
- Bou-Rabee, N., Marsden, J. E., 2009. Hamilton-Pontryagin integrators on Lie groups. I. Introduction and structurepreserving properties. Found. Comput. Math. 9 (2), 197-219. URL http://dx.doi.org/10.1007/s10208-008-9030-4
- Bridges, T. J., Reich, S., 2001. Multi-symplectic integrators: numerical schemes for Hamiltonian PDEs that conserve symplecticity. Phys. Lett. A 284, 184–193.
- Brockett, R., 1991. Dynamical systems that sort lists, diagonalize matrices, and solve linear programming problems. Lin. Alg. Applic. 146, 79–91.
- [6] Bryant, R. L., 1995. An introduction to Lie groups and symplectic geometry. In: Freed, D. S., Uhlenbeck, K. K. (Eds.), Geometry and Quantum Field Theory. Vol. 1, Second Edition of IAS/Park City Mathematics Series. American Mathematical Society.
- [7] Calvo, M. P., Iserles, A., Zanna, A., 1996. Runge-Kutta methods for orthogonal and isospectral flows. Appl. Numer. Math. 22, 153–163.
- [8] Calvo, M. P., Iserles, A., Zanna, A., 1997. Numerical solution of isospectral flows. Math. Comp. 66 (220), 1461–1486.
- Casas, F., Owren, B., 2003. Cost Efficient Lie Group Integrators in the RKMK Class. BIT Numerical Mathematics 43 (4), 723–742.
- [10] Celledoni, E., 2001. A note on the numerical integration of the KdV equation via isospectral deformations. J. Phys. A: Math. Gen. 34 (11), 2205–2214.
- [11] Celledoni, E., Fassò, F., Säfström, N., Zanna, A., 2008. The exact computation of the free rigid body motion and its use in splitting methods. SIAM J. Sci. Comp. 30, 2084–2112.
- [12] Celledoni, E., Fiori, S., 2004. Neural learning by geometric integration of reduced 'rigid-body' equations. J. Comput. Appl. Math. 172, 247–269.
 - URL http://dx.doi.org/10.1016/j.cam.2004.02.007
- [13] Celledoni, E., Fiori, S., 2008. Descent methods for optimization on homogeneous manifolds. Math. Comput. Simulation 79 (4), 1298–1323.
- URL http://dx.doi.org/10.1016/j.matcom.2008.03.013
- [14] Celledoni, E., Marthinsen, A., Owren, B., 2003. Commutator-free Lie group methods. Future Generation Computer Systems 19, 341–352.
- [15] Celledoni, E., Owren, B., 2002. A class of low complexity intrinsic schemes for orthogonal integration. SIAM J. Numer. Anal. 40 (6), 2069–2084 (2003).
- URL http://dx.doi.org/10.1137/S0036142901385143
 [16] Celledoni, E., Owren, B., 2003. Lie group methods for rigid body dynamics and time integration on manifolds. Comput. Methods Appl. Mech. Engrg. 192, 421–438.
- [17] Celledoni, E., Owren, B., 2003. On the implementation of Lie group methods on the Stiefel manifold. Numer. Algorithms 32 (2-4), 163–183.
 - URL http://dx.doi.org/10.1023/A:1024079724094
- [18] Celledoni, E., Säfström, N., 2006. Efficient time-symmetric simulation of torqued rigid bodies using Jacobi elliptic functions. Journal of Physics A 39, 5463–5478.
- [19] Celledoni, E., Säfström, N., 2010. A Hamiltonian and multi-Hamiltonian formulation of a rod model using quaternions. Comput. Methods Appl. Mech. Engrg. 199, 2813–2819.
- [20] Christiansen, S., Munthe-Kaas, H., Owren, B., 2011. Topics in structure-preserving discretization. Acta Numerica 20, 1–119.
- URL http://dx.doi.org/10.1017/S096249291100002X
- [21] Cortès, J., Martínez, S., 2001. Non-holonomic integrators. Nonlinearity 14, 1365–1392.
- [22] Crouch, P. E., Grossman, R., 1993. Numerical integration of ordinary differential equations on manifolds. J. Nonlinear Sci. 3, 1–33.
- [23] Degani, I., Zanna, A., Sælen, L., Nepstad, R., 2009. Quantum control with piecewise constant control functions. SIAM J. Sci. Comput. 31 (5), 3566-3594.
 URL http://dx.doi.org/10.1137/080729839

- [24] Dieci, L., Van Vleck, E. S., 1995. Computation of a few Lyapunov exponents for continuous and discrete dynamical systems. Applied Numerical Mathematics 17, 275–291.
- [25] Diele, F., Lopez, L., Peluso, R., 1998. The Cayley transform in the numerical solution of unitary differential systems. Adv. Comput. Math. 8 (4), 317–334.
- [26] Engø, K., 2003. Partitioned Runge-Kutta methods in Lie-group setting. BIT 43 (1), 21–39. URL http://dx.doi.org/10.1023/A:1023668015087
- [27] Engø, K., Faltinsen, S., 2001. Numerical integration of Lie–Poisson systems while preserving coadjoint orbits and energy. SIAM J. Numer. Anal. 39 (1), 128–145.
- [28] Frank, J., 2004. Geometric space-time integration of ferromagnetic materials. Appl. Numer. Math. 48 (3-4), 307–322, workshop on Innovative Time Integrators for PDEs.
 - URL http://dx.doi.org/10.1016/j.apnum.2003.11.003
- [29] Gonzalez, O., 1996. Time integration and discrete Hamiltonian systems. J. Nonlinear Sci. 6, 449–467.
- [30] Hairer, E., Lubich, C., Wanner, G., 2010. Geometric numerical integration. Vol. 31 of Springer Series in Computational Mathematics. Springer, Heidelberg, structure-preserving algorithms for ordinary differential equations, Reprint of the second (2006) edition.
- [31] Hairer, E., Vilmart, G., 2006. Preprocessed discrete Moser-Veselov algorithm for the full dynamics of a rigid body. J. Phys. A 39, 13225–13235.
- [32] Hausdorff, F., 1906. Die symbolische Exponential Formel in der Gruppen theorie. Leipziger Ber. 58, 19–48.
- [33] Helmke, U., Moore, J. B., 1994. Optimization and dynamical systems., first edition Edition. Vol. 14 of Communications and Control Engineering Series. Springer-Verlag London, Ltd., London.
- [34] Hochbruck, M., Ostermann, A., 2010. Exponential integrators. Acta Numer. 19, 209–286.
- URL http://dx.doi.org/10.1017/S0962492910000048
- [35] Iserles, A., Munthe-Kaas, H. Z., Nørsett, S. P., Zanna, A., 2000. Lie-group methods. Acta Numerica 9, 215–365.
- [36] Jensen, G., Säfström, N., Nguyen, T., Fossen, T., 2010. A nonlinear PDE formulation for offshore vessel pipeline installation. Ocean. Engrg. 37 (4), 365–377.
- [37] Krogstad, S., 2003. A low complexity Lie group method on the Stiefel manifold. BIT 43 (1), 107–122. URL http://dx.doi.org/10.1023/A:1023653006426
- [38] Kutta, W., 1901. Beitrag zur n\u00e4herungsweisen Integration totaler Differentialgleichungen. Zeitschr. f\u00fcr Math. u. Phys. 46, 435–453.
- [39] Laskar, J., Robutel, P., Joutel, F., Gastineau, Correia, A., Levrard, B., 2004. A long-term numerical solution for the insolation quantities of the earth. Astron. Astrophys 428, 261–285.
- [40] Lee, S., Choi, M., C., H. K. F., Park, Sep. 2007. Geometric Direct Search Algorithms for Image Registration. Trans. Img. Proc. 16 (9), 2215–2224.
 - URL http://dx.doi.org/10.1109/TIP.2007.901809
- [41] Lee, T., Leok, M., McClamroch, N. H., 2007. Lie group variational integrators for the full body problem. Comput. Methods Appl. Mech. Engrg. 196 (29-30), 2907–2924.
- URL http://dx.doi.org/10.1016/j.cma.2007.01.017
- [42] Leimkuhler, B., Reich, S., 2004. Simulating Hamiltonian Dynamics, first edition Edition. Vol. 14 of Cambridge Monographs on Applied and Computational Mathematics. Cambridge University Press.
- [43] Leok, M., Lee, T., McClamroch, N., 2005. A Lie group variational integrator for the attitude dynamics of a rigid body with applications to the 3D pendulum. In: Proc. IEEE Conf. on Control Applications. pp. 962–967.
- [44] Lewis, D., Olver, P. J., 2002. Geometric integration algorithms on homogeneous manifolds. Found. Comput. Math. 2 (4), 363–392.
 - URL http://dx.doi.org/10.1007/s102080010028
- [45] Lewis, D., Simo, J. C., 1994. Conserving algorithms for the dynamics of Hamiltonian systems of Lie groups. J. Nonlinear Sci. 4, 253–299.
- [46] Leyendecker, S., Betsch, P., Steinmann, P., 2006. Objective energy-momentum conserving integration for the constrained dynamics of geometrically exact beams. Comput. Methods Appl. Mech. Engrg. 195, 2313–2333.
- [47] Lundervold, A., Munthe-Kaas, H., 2011. Hopf algebras of formal diffeomorphisms and numerical integration on manifolds. In: Combinatorics and physics. Vol. 539 of Contemp. Math. Amer. Math. Soc., Providence, RI, pp. 295-324. URL http://dx.doi.org/10.1090/conm/539/10641
- [48] Marsden, J. E., Ratiu, T. S., 1999. Introduction to Mechanics and Symmetry, 2nd Edition. No. 17 in Texts in Applied Mathematics. Springer-Verlag.
- [49] Marsden, J. E., West, M., 2001. Discrete mechanics and variational integrators. Acta Numerica 10, 357–514.
- [50] McLachlan, R., M.Perlmutter, 2006. Integrators for nonholonomic mechanical systems. J. Nonlinear Sci. 16, 283–328.
 [51] McLachlan, R. I., Quispel, G. R. W., Robidoux, N., 1999. Geometric integration using discrete gradients. Phil. Trans.
- [51] McLachan, R. I., Quisper, G. K. W., Robidoux, N., 1999. Geometric integration using discrete gradients. Finit. Hans. Royal Soc. A 357, 1021–1046.
 [52] McLachan, G. L. G. 1999. Geometric integration using discrete gradients. Finit. Hans.
- [52] McLachlan, R. I., Scovel, C., 1993. A survey of open problems in symplectic integration. Integration algorithms and classical mechanics (Toronto, ON, 1993) 10, 151–180.
- [53] McLachlan, R. I., Zanna, A., 2005. The discrete Moser–Veselov algorithm for the free rigid body, revisited. Found. of Comp. Math. 5 (1), 87–123.
- [54] Munthe-Kaas, H., 1995. Lie–Butcher theory for Runge–Kutta methods. BIT 35 (4), 572–587.
- [55] Munthe-Kaas, H., 1998. Runge–Kutta methods on Lie groups. BIT 38 (1), 92–111.
- [56] Munthe-Kaas, H., 1999. High order Runge–Kutta methods on manifolds. Appl. Numer. Math. 29, 115–127.
- [57] Munthe-Kaas, H., Owren, B., 1999. Computations in a free Lie algebra. Phil. Trans. Royal Soc. A 357, 957–981.

- [58] Munthe-Kaas, H., Quispel, G. R. W., Zanna, A., 2001. Application of symmetric spaces and Lie triple systems in numerical analysis, http://www.ii.uib.no/ anto/PAPERS/munthekaas01aos.pdf.
- [59] Munthe-Kaas, H., Zanna, A., 1997. Numerical integration of differential equations on homogeneous manifolds. In: Cucker, F., Shub, M. (Eds.), Foundations of Computational Mathematics. Springer Verlag, pp. 305–315.
- [60] Murray, R., Sastry, S. S., 1993. Nonholonomic motion planning: steering using sinusoids. IEEE Trans. Automat. Control 38, 700-716.
- [61] Owren, B., Marthinsen, A., 1999. Runge-Kutta methods adapted to manifolds and based on rigid frames. BIT 39 (1), 116 - 142
- [62] Owren, B., Marthinsen, A., 2001. Integration methods based on canonical coordinates of the second kind. Numer. Math. 87, 763-790.
- [63] Perez, T., Fossen, T., 2007. Kinematic models for manoeuvring and seakeeping pf marine vessels. Modelling, Identification and Control MIC-28(1), 19:30.
- [64] Quispel, G. R. W., McLaren, D. I., 2008. A new class of energy-preserving numerical integration methods. J. Phys. A 41 (4), 045206, 7.

URL http://dx.doi.org/10.1088/1751-8113/41/4/045206

- [65] Romero, I., Armero, F., 2002. An objective finite element approximation of the kinematics of geometrically exact rods and its use in the formulation of an energy-momentum conserving scheme in dynamics. Internat. J. Numer. Methods Engrg. 54 (12), 1683-1716. URL http://dx.doi.org/10.1002/nme.486
- [66] Saccon, A., 2009. Midpoint rule for variational integrators on Lie groups. Internat. J. Numer. Methods Engrg. 78 (11), 1345 - 1364.
- URL http://dx.doi.org/10.1002/nme.2541 [67] Säfström, N. P., 2009. Modeling and simulation of rigid body and rod dynamics via geometric methods. Ph.D. thesis, Norwegian University of Science and Technology, Trondheim, Norway.
- [68] Shub, M., 1986. Some remarks on dynamical systems and numerical analysis. In: Lara-Carrero, L., Lewowicz, J. (Eds.), Dynamical systems and partial differential equations. Vol. VII ELAM. pp. 62–92.
- [69] Simo, J. C., 1985. A finite strain beam formulation. the three-dimensional dynamic problem. part I. Comput. Methods Appl. Mech. Engrg. 49, 55–70.
- [70] Simo, J. C., Tarnow, N., Doblaré, M., 1995. Non-linear dynamics of threedimensional rods: exact energy and momentum conserving algorithms. Internat. J. Numer. Methods Engrg. 38, 1431-1473.
- [71] Simo, J. C., Vu-Quoc, L., 1988. On the dynamics in space of rods undergoing large motions—a geometrically exact approach. Comput. Methods Appl. Mech. Engrg. 66, 125-161.
- Xu, Q., Ma, D., 2012. Applications of Lie groups and Lie algebra to computer vision: A brief survey. In: Systems and [72]Informatics (ICSAI), 2012 International Conference on. pp. 2024 –2029.