The effects of competing magnetic interactions on the electronic properties of CuCrS₂ and CuCrSe₂

Girish C Tewari, T S Tripathi, A K Rastogi^{*}

School of Physical Sciences, Jawaharlal Nehru University, New Delhi 110067, India

E-mail: akr0700@mail.jnu.ac.in

Abstract

We present a detail study of the electrical resistivity, thermoelectric power, magnetic susceptibility χ and the heat capacity C_P in antiferromagnetic layered compounds $CuCrS_2$ and $CuCrS_2$ at 2K-300K. $CuCrS_2$ showed sharp cusp in χ and a lambda-like peak in C_P at $T_N = 40K$ as expected for a 3D- magnetic order, while more metallic $CuCrS_2$ showed a rounded maximum in χ and the absence of sharp peak in C_P around 55K, the C_P at low temperature has T^2 -dependence in it which suggests the absence of the long range order and 2D spin-liquid like excitation in its magnetic phase. We explain the absence of the magnetic order in the selenide compound as resulting from the effective competition of the magnetic interactions from the distant neighbors; the indirect exchange among the intralayer Cr-atoms increases in more metallic selenide compound which competes with the direct antiferromagnetic interactions between the Cr-atoms of different layers which destroys the long range magnetic order.

PACS number(s): 75.25.+z; 75.50.Ee; 72.15.Jf; 75.50.Pp

1. Introduction

In the layered compounds of Cr-chalcogenides ACrX₂; X= S and Se, the triangular layers of Cr in a sandwich of X-Cr-X alternate with a layer of non-magnetic A-atoms (Na, K, Cu or Ag) to give hexagonal-rhombohedral structures. The weak interlayer coupling results in the relatively low ordering temperature of T_N = 20K to 55K, while interactions among the Cr-atoms of the layer are strong. Different neutron scattering studies reveal non-collinear magnetic ordering as a function of the Cr-separation, resulting from the competition of interactions from the distant neighbors in these compounds [1-5]. The direct exchange interaction between the Cr-atoms is antiferromagnetic because of the filled t_{2g} orbitals of the Cr³⁺-ions while the indirect ~90⁰ Cr-X-Cr superexchange interactions is ferromagnetic, in selenide compounds with the increase in Cr-separation the direct interaction weakens [4, 5]. The asymptotic value of the paramagnetic Curie temperature θ_{CW} -- related to the dominating intra-layer interactions, was found to vary from a large negative value of -300K to a positive value of +250K with the Cr-Cr separation, respectively in LiCrS₂ and KCrSe₂[1-3].

Recently some studies has been directed towards understanding the non-collinear magnetic ordering and associated magneto-elastic properties of $Cu(Ag)CrS_2$ in the model of "the geometric frustration" of a Heisenberg antiferromagnet on a triangular lattice (HAFT) that is applicable in case of corresponding oxides AMO₂ (M=Ti, Cr, Fe, Ni), notably CuCrO₂ [6-8]. However, in case of more covalent sulfide and selenide compounds a similar model of HAFT may not be applicable, since in these cases the non-

Heisenberg interactions such as the indirect exchange interactions-- superexchange or kinetic exchange interactions via different routes dominate, and it is the competition among them that gives rise to the observed non-collinear helical order. In case of $ACrX_2$; X=S and Se, the modulation period of the magnetic moments of the Cr-atoms of the layer is found to increase with Cr-Cr separation and in $KCrSe_2$ they are ferromagnetically ordered while remaining anti-parallel in the alternate layers [3-5].

The electronic transport properties of these compounds, especially those containing Cu and Ag, have not been properly studied. Different studies have reported quite contrasting conductivity behavior; with ρ (300K) = 0.025 Ω -cm in crystals [9] to immeasurably high resistivity of pure CuCrS₂ and with the insulator to metal transition by V-substitution of Cr-atoms etc [10]. In our recent work we found that, contrary to previously believed insulating nature, the samples of CuCrS₂ are clearly non-insulating but have a complex ρ (T) dependence and showing a minimum in the resistivity with temperature. The thermopower S was remarkably large and nearly constant value at high temperatures [11, 12]. We believe this behavior to be the intrinsic properties of CuCrS₂ and can be explained in the model similar to the self doped Kondo-insulator. Here the "Kondo-insulator" like excitation gap can be realized due to the hybridization of narrow 3d-band (instead of 4f-bands of rare–earth) with the valence band of p-orbitals of S or Se atoms in their paramagnetic phase [13, 14].

In this paper we present the electronic transport and magnetic properties of $CuCrSe_2$ and compare them with $CuCrS_2$. Our results clearly show a non-insulating nature of these compounds [11, 12]. The specific heat results of $CuCrSe_2$ are presented for the first time. We show that our selenide compounds are more metallic and in it the magnetic ordering process and the magnetic excitations at low temperatures are qualitatively changed as inferred by the large heat capacity in it that shows a T²-dependence.

2. Preparation and Characterization

CuCrS₂ and CuCrSe₂ were prepared from a direct reaction of pure elements in required molecular ratio in a sealed quartz tube. The Initial reaction when carried out at lower temperatures, by a slow heating to 650° C, gave significant contamination of cubic spinel compound CuCr₂X₄ which is ferromagnetic above room temperature. After thorough grinding of reacted mass, pelletizing under 5 ton pressure, sintering above 900^oC in sealed tube over 5-7 days and followed by air quenching completely eliminated the ferromagnetic phase, as could be checked by the magnetization measurements at room temperature[11, 12]. In some cases the single crystal flakes were also obtained at the colder end of the tube. The use of iodine for the vapor transport in case of selenide, however, gave copper deficient CrSe_X–crystals. The compounds were characterized by X-ray diffraction on powders and by EDAX attached to the SEM for the chemical analysis.

In figure 1, we have presented the X-ray diffraction pattern of CuCrSe₂, together with the Reitveld refined profile in the space group of R3m using GSAS [15]. The structural parameters are found to be as a=b=3.677Å, c=19.38Å, z(Cr)=0.0, z(Cu)=0.142(2), z(SeI)=0.260(1) and z(SeII)=0.740(1). The fitting of our X-ray pattern is quite satisfactory as can be seen from the reasonable value of R(F²)=0.0854 and $\chi^2=0.26$. The refined values are very similar to the values of Bongers et al [1].

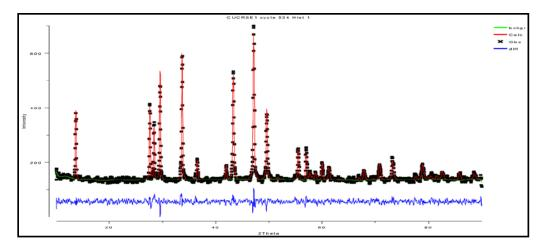


Figure 1: The Reitveld refined profile of X-ray diffraction of CuCrSe₂ in the space group of R3m.

3. Electronic Transport property

The electrical conductivity measurements were made on thin circular polycrystalline pellets in the van der Pauw geometry and using Ag-paint for the electrical contacts. The Seebeck coefficient S (= $\Delta V/\Delta T$) was measured with respect to copper at closed interval of temperature (15-300K) in an apparatus built in a closed- cycle helium refrigerator system. At each temperature small temperature difference was created across the sample length of 5-7mm. A differential thermocouple (Au (0.05%Fe)/Chromel) gave the temperature difference. The spurious and the offset voltages of the measuring circuit were eliminated by reversing the directions of temperature gradient and averaging the measured thermal voltages.

3.1 Resistivity and Thermopower

The results for CuCrS₂ were already reported previously where ρ and S were found to depend on the macro-structural features of the pellets resulting from the preparation conditions; for samples S1(flake), S2 and S3 the ρ and S varied between 5-500m Ω -cm and 150-450 μ V/K respectively at room temperature [11, 12]. In an earlier study CuCrS₂ and AgCrS₂ were also found with contrasting resistivity values of respectively $\rho_{300K} = 20\Omega$ -cm and $>2x10^7 \Omega$ -cm, while they showed same antiferromagnetic transitions respectively at 39K and 42K [8].

In figure 2, we have plotted the electrical resistivity ρ (T) and Seebeck coefficient S (T) of CuCrSe₂ and compared our previous results on CuCrS₂. The Sample Se1 was twice annealed at 900^oC and it does not contain ferromagnetic impurities, which were usually present in as-prepared samples (here Se2). The sample Se3 was quenched from 1100^oC-- designated here as H.T. phase. The preliminary results on the magnetic ordering behavior of H. T. sample suggested that the quenching from high temperatures results in the substantial amount of interstitial Cr-atom in the Cu- layer as was also reported for the CuCrS₂ [12]. The H.T. quenched phase Se3 showed an increase in the resistivity on cooling.

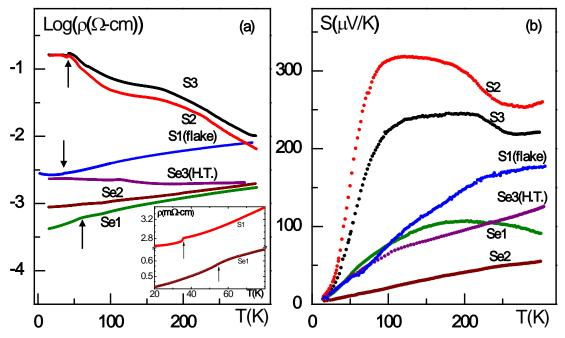


Figure 2: (a) Resistivity ρ and the (b) Seebeck coefficient S of CuCrS₂ (S1, S2 and S3-flake) and CuCrSe₂ (Se1, Se2 andSe3), in the inset of (a) weak nature of the anomalies in ρ at T_N are shown.

The $\rho(T)$ dependence in figure 2(a) is complex, but the compounds are clearly non-insulating at low temperatures; CuCrSe₂ is more conducting with a metallic temperature dependent. In our opinion, the most remarkable transport property of these compounds is that in spite of their metallic nature, the value of S is large and it tends towards a nearly saturated value at high temperature. For more conducting compounds a Kondo-like minimum in $\rho(T)$ is found. We have explained these non-Fermi liquid like features in the transport properties as resulting from the strongly hybridized nature of conduction electron and its scattering from the spin-fluctuations on the 3d-electrons of Cr-atoms, which leads to a Kondo-type energy gap near Fermi energy in their paramagnetic phase [11-14].

3.11 Transition anomalies

The effect of the magnetic ordering on the resistivity is shown in the inset of figure 2(a). Apart from a small discontinuity in ρ at T_N due to a structural change by the magneto-elastic coupling in case of CuCrS₂ [7], the anomalies in ρ and S are relatively weak, hence in these compounds the effects on the conductivity due to the critical scattering or the effects of altered Brillouin - zone by the antiferromagnetic ordering are relatively weak. On the other hand, at $T_N = 55$ K a change in $d\rho/dT$ can be inferred in case of CuCrSe₂, which is surprisingly similar to the resistive anomalies found at the magnetic transition in a metallic ferromagnets like elemental Ni and Gd etc. and also to the chemically related cubic spinels of Cr-chalcogenide -- the CuCr₂X₄ (X=S, Se or Te) at their ferromagnetic transition (T_C = 320-460K) [16].

4. Magnetic properties

The magnetic properties of $CuCrS_2$ have been variously reported [1-8]. While the ferromagnetic impurities could not permit the earlier study of the magnetic properties of $CuCrSe_2$, the properties of the corresponding AgCrSe₂ could be measured [1, 2, 17]. We are able to synthesis a pure phase of $CuCrSe_2$ by the reaction at a higher temperature and after repeated sintering it at 900⁰C. In figure 3(a), we have presented the magnetization results of both the compounds at 1 kOe magnetic field and have also included the results of AgCrSe₂ [17], the isothermal magnetization at 1.8K is plotted for both of them in figure 3(b).

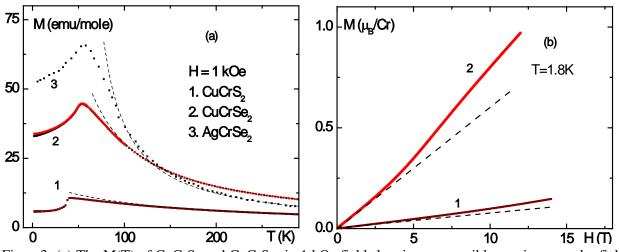


Figure3: (a) The M(T) of CuCrS₂ and CuCrSe₂ in 1 kOe field showing a reversible maximum under field cooling and zero field cooling. Curie-Weiss dependence (dotted curves) is found above 100K. The data for AgCrSe₂ are from the earlier work [17]. (b) The isothermal magnetization at 1.8K showing an upturn above 5T and 1.5T indicating a non-collinear magnetic order.

All compounds, in figure 3(a), show a maximum in the magnetization at low temperatures. However, as compared to the sharp cusp like anomaly at the antiferromagnetic transition of CuCrS₂, the maximum in selenide compound is well rounded; the behavior is reversible when measured in 1kOe field after cooling under field (FC) and zero field-cooling (ZFC). The χ can be fitted to the Curie-Weiss dependence $\chi = C/(T-\theta)$ from 100K to 300K in both the compounds (as marked by the dotted curve) with C equal to 1.9 and 2.9 and θ equal to negative -110K and positive +5K values respectively for our sulfide and selenide compound. The higher value of C, than the expected value of 1.87 for the Cr³⁺-ions with S=3/2, indicate that the ferromagnetic correlations exist among Cr-atoms in the paramagnetic phase of CuCrSe₂ at least up to 300K.This clearly shows that the interactions between the bare-moments of Cr-atoms are much stronger, and a very smaller value of $\theta = +5K$ that was obtained by fitting our data below 300K may be the result of the effective cancellations from the distant neighbors. Earlier, for AgCrSe₂ a value of C=1.6 and a larger value of $\theta = +50K$ was deduced from the fitting the data between 316 and 400K [17].

The change from a large negative in sulfides to a positive value of θ in selenide compounds has been related to the weakening of the direct antiferromagnetic interaction with the increase in Cr-Cr separation, in favor of the indirect ferromagnetic interaction [1, 2]. It is however interesting to note that these large

changes have relatively small effects on the ordering temperature; this behavior may be related to the layer structure and the anisotropy of interactions in these compounds. With the competing interactions from the distant neighbors a non-collinear spin configuration is expected, and is clearly indicated by our observation of the upturn in M(H) above the external fields of 5T and 1.5T respectively for CuCrS₂ and CuCrSe₂ at 1.8K, see figure 3(b).

5. Specific Heat

In the earlier studies of the heat capacity C_P of the sulfide compounds $CuCrS_2$ and $AgCrS_2$, a sharp anomaly at their respective magnetic transition T_N = 38K and 42K was found [6, 18]. A latent heat contribution of a first order change at its magnetic ordering transition could also be deduced for $AgCrS_2$ and the subsequent neutron and synchrotron diffraction results of $CuCrS_2$ showed it as due to the simultaneous distortion of the lattice to monoclinic symmetry [7]. The change in magnetic entropy in $AgCrS_2$ below T_N was about 70% of the value that is expected for the 3-dimensional magnetic order of the Cr^{3+} -spins [18].

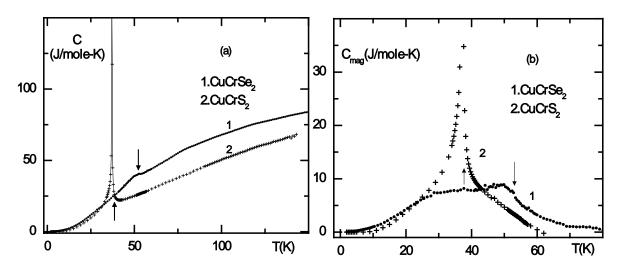


Figure4: (a) Specific heat $C_P(T)$ showing a lambda–like anomaly in CuCrS₂ and an extended maximum in CrCrSe₂ at magnetic ordering. (b) The large magnetic contribution to heat capacity indicating extensive short range ordering above 55K in CuCrSe₂.

In the figure 4(a), we have presented the results of C_P of CuCrS₂ and CuCrSe₂. In selenide a sharp peak at T_N is absent and is replaced by a visible maximum. In the right panel of figure 4(b), we have plotted the contribution of magnetic heat capacity after subtracting the lattice contribution from the measured C_P . The lattice contribution was calculated in the Debye model by using Debye temperature $\theta_D = 280$ K and 340K respectively for CuCrSe₂ and CuCrS₂. The arrows in the figure mark the temperature of the susceptibility cusp in CuCrS₂ and the rounded maximum in χ (figure 3(a)) in case of CuCrSe₂. In the later the magnetic contribution in C_P extends over to much higher temperature, indicating extensive short range ordering above 55K, and the transition to long range order seems to be blocked at low temperatures probably because of competing interactions causing a short spin-correlation length among the layer atoms.

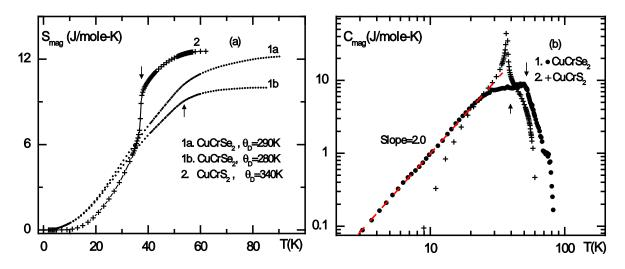


Figure 5: (a) Magnetic entropy of CuCrSe₂ showing a large value and a continuous increase across 55K. (b) The linear curve of the log-log plots of C_m vs. T for CuCrSe₂ at low temperatures with slope 2, giving a T²-dependence of C_m below 14K.

5.1 Magnetic entropy

The magnetic entropy, S_{mag} is calculated by integrating C_m/T versus T curves, and is shown in the leftpanel of figure 5 for both the compounds. We have drawn two separate $S_{mag}(T)$ -plots for CuCrSe₂ after using different values of Debye temperature $\theta_D = 280$ K and 290K in order to estimate C_m . The magnetic entropy of CuCrS₂ is small at low temperatures and increases rapidly near the transition due to the destruction of long range magnetic order at 38K, where it attains about 9J/mole-K — i.e. about 75% of the entropy of the spin disorder at the transition for the localized moments of Cr⁺³-ions with S = 3/2. The neutron diffraction study found a reduced moment of $2.37\mu_B/Cr$ -atom in its helical order [5] may account for the entropy of the ordered phase. A visible jump like small increase in S_{mag} at the transition temperature, in figure 5(a), may be associated with the latent heat of the monoclinic distortion which was confirmed by a separate study mentioned above [7].

CuCrSe₂ shows a qualitatively different behavior of S_{mag} on heating: S_{mag} is quite large at low temperatures, increases rather slowly on heating and increases continuously across 55K—the temperature of maximum in χ (fig 3(a)), till about 80K. This dependence of $S_{mag}(T)$ strongly suggests the absence of long range magnetic order in this compound. We have plotted C_m versus T on a log-log scale in figure 5(b), the plot for CuCrSe₂ is linear with a slope of 2, meaning that $C_m = AT^2$ below about T = 14K with coefficient $A = 9x10^{-3} \text{ J} / (\text{mol Cr K}^3)$.

5.2 T^2 -dependence

A T²-dependence of the magnetic specific heat with nearly same coefficient as in CuCrSe₂ was also reported in CuCr_{1-x}V_xS₂ for x=0.3. In this case, the bond frustration of antiferromagnetic interactions by the atomic substitution results in a spin-glass (SG) like order at a reduced temperature; this is indicated by a characteristic irreversibility in the magnetization on cooling under field [6]. In the selenide compound the irreversibility of a spin glass like disorder is absent (see figure 3(a)). Nevertheless, a T²-dependence in both of them is not natural to a canonical SG phase, where instead a T-dependence below the freezing temperature is universally observed [19]. There is now a vast literature on the elementary excitations of a diluted 2D antiferromagnet (e.g. Kagomé spin glass SrCr_{9p}Ga_{12-9p}O₁₉) wherein the long-range order is inhibited by frustration (geometrical or otherwise) and at low temperatures the collective excitations of the spin-liquid give C(T) = AT²; this dependence was found to be surprisingly robust against the atomic substitution for increasing the bond disorder [20]. The observation of the T²-dependence in both the compounds CuCrSe₂ and CuCr_{0.7}V_{0.3}S₂ clearly suggest that the spin-liquid like excitations also exist in case of covalent solids with non-Heisenberg magnetic interactions.

6. Conclusions

We have presented, for the first time, the detail electronic properties of CuCrSe₂ and have shown that it is more metallic than CuCrS₂ and shows similar large thermopower with a saturating behavior at high temperature. The most remarkable features are in its magnetic and specific heat properties. In selenide compound the magnetic ordering process is quite different from the corresponding sulfide; the latter is well known to undergo a 3D long range non-collinear magnetic ordering with accompanying lattice distortion, below 40K. On the other hand, in our pure CuCrSe₂ the M(T) and C(T) measurements suggest a complex short range ordering that extends over to the much higher temperature than 55K where M showed maximum. In this case the absence of the irreversibility in M under field cooling clearly discounts spin-glass freezing. Interestingly, here C_m varies as T^2 at low temperatures, and surprising similar dependence is also found in $CuCr_{1-x}V_xS_2$; x=0.3; in the latter the long range non-collinear order is suppressed by the lattice defects and instead a linear T-dependence is expected below the spin glass freezing [6]. A T²-dependence has been discussed in the context of the elementary excitations of the spin-liquid in a diluted antiferromagnet, such as 2D-Kagomé spin glass SrCr_{9p}Ga_{12-9p}O₁₉ [20]. In the light of similar behavior of the largely covalent compounds in which the competition from the long range indirect exchange interaction can also suppress the magnetic order, a deeper understanding of the elementary excitations of the spin- glass (or a spin liquid) state is required.

7. Acknowledgment

G.C. Tewari and T. S. Tripathi acknowledge the Council of Scientific and industrial Research, India, for the financial support. The authors acknowledge AIRF, JNU for XRD and SEM (EDAX) measurements. We thank Dr. C. S. Yadav and Prof. P. L. Paulose, TIFR Mumbai for magnetization and specific heat measurements.

References

- 1. Bongers P F, Van Bruggen C F, Koopstra J, OmlooWP F A M, Wiegers G A and Jellinek F 1968 J. Phys. Chem.Solids 29 977.
- **2.** Bronger W 1976 in Crystallography and Crystal Chemistry of Materials with Layered Structures, Edts. F Levy, Dordrecht: Reidel 93-125.
- **3.** Wiegers G A 1980 Physica B + C **99B** 151.
- 4. Engelsman F M R, Wiegers G A, Jellinek F and Van Laar B 1973 J. Sol. Stat. Chem 6 574.
- 5. Wintenberger M and Allain Y 1987 Sol. Stat. Comm. 64 1343.
- 6. Tsujii N and Kitazawa H 2007 J. Phys. Condens. Matter 19 145245.
- 7. Rasch J C E, Boehm M, Ritter C, Mutka H, Schefer J, Keller L, Abramova G M 2009 Phys. Rev. B 40 104431.
- 8. Singh K, Maignan A, Martin C and Simon Ch 2009 Chem. Mater. 21 5007.
- 9. Le Nagard N, Collin G, and Gorochov O, 1979 Mater. Res. Bull. 14 1411.
- 10. Tsujii N, Kitazawa H, and Kido G 2006 phys. stat. sol. (c) 3 No. 8 2775–2778.
- 11. Tewari G C, Tripathi T S and Rastogi A K 2010 J. Electronic Materials 39 Issue-8 1133.
- 12. Tewari G C, Tripathi T S and Rastogi A K 2010 Z. Kristallogr. 225 471–474.
- 13. Aeppli G and Fisk Z, 1992 Comments Condens. Matter Phys. 16 155.
- **14.** Coles B R 1996 Physica B 223&224 260.
- **15.** Toby B H EXPGUI a graphical user interface for GSAS 2001 J. Appl. Cryst. **34** 210–213.
- **16.** Tripathi T S, Tewari G C and Rastogi A K 2010 Journal of Physics: Conference Series **200** 032060.
- 17. Gautam U K, Seshadri R, Vasudevan S and Maignan A 2002 Sol. State Comm. 122 607.
- 18. Kawaji H, Atake T and Saito Y 1889 J. Phys. Chem. Solids 30 215.
- 19. Binder K and Young A P 1986 Rev. Mod. Phys. 58, 801.
- 20. Ramirez A P, Espinosa G P and Cooper A S 1992 Phys. Rev B 45 2505.