STATISTICAL MODEL OF DOWNLINK POWER CONSUMPTION IN CELLULAR CDMA NETWORKS

Stylianos P. Savaidis¹ and Nikolaos I. Miridakis^{2, 3}

¹Department of Electronics and ²Department of Computer Engineering, Technological Educational Institute (TEI) of Piraeus, 250 Thivon & P.Ralli, Aigaleo, Athens–12244, Greece ³Department of Informatics, University of Piraeus, 80 Karaoli & Dimitriou, 185 34 Piraeus, Greece

Abstract—Present work proposes a theoretical statistical model of the downlink power consumption in cellular CDMA networks. The proposed model employs a simple but popular propagation model, which breaks down path losses into a distance dependent and a log-normal shadowing loss term. Based on the aforementioned path loss formalism, closed-form expressions for the first and the second moment of power consumption are obtained taking into account conditions placed by cell selection and handoff algorithms. Numerical results for various radio propagation environments and cell selection as well as handoff schemes are provided and discussed.

Index Terms: Cellular CDMA, Downlink, Power Consumption, Soft Handoff

I. INTRODUCTION

Code division multiple access (CDMA) have been adopted by narrowband 2G and wideband 3G cellular wireless networks, due to its inherent virtue of providing a single frequency reuse pattern. Since the available spectrum is shared among all active users, the transmission power is the basic radio resource of CDMA based systems. In this context, power consumption becomes the dominant performance evaluation figure that determines network resource allocation and capacity.

Power consumption depends on the location of the mobile station (*MS*), traffic parameters and the QoS requirements of each service, experienced interference level as well as cell selection and handoff settings. Thus, the development of a power consumption model which takes into account the aforementioned parameters is a prerequisite for efficient deployment of CDMA networks. Typically, research activities on the area can be classified into those that examine the uplink [1]-[8] and the ones referring to the downlink direction [1], [3], [9]-[18]. Taking into account the asymmetric nature of data flows, the downlink is most likely to be the bottleneck point of CDMA networks. In addition, research studies of the uplink have provided analytical methodologies concluding to closed form expressions [19], which can tackle both hard and soft handoff connection modes. Typically, the downlink studies conclude to numerical simulations [1], [13], [14], [19], assumptions that simplify the examined network scenarios [3], [9], [12] or approximations that mainly resolve the complexity of calculations regarding soft handoff connection modes [9]-[11], [15]-[18]. Thus, modeling of the downlink in CDMA cellular networks is a rather important but laborious task.

Several research studies, as mentioned before, have developed an analytical methodology for the downlink performance evaluation but they resort to Monte Carlo simulations, when soft handoff is taken into account [1], [13], [14], [19]. In [3], [10] and [12] an analytical framework with closed-form expressions has been obtained but these works do not consider the soft handoff option, which requires particular attention in CDMA networks. Both hard and soft handoff connection modes are

analyzed in [9] but the obtained closed-form expressions estimate the minimum downlink capacity. In [11] the complicated sums of the log-normal interferences that typically appear in soft handoff connection mode have been approximated by a lognormal distribution, which concludes to closed form expressions regarding the downlink capacity. Apart from the aforementioned approximation, the capacity evaluation in [11] simplifies the impact of soft handoff assuming that interference contributed by the soft handoff users is double, when compared with the hard handoff users. In [15] a rather efficient calculation methodology is introduced, which can estimate downlink capacity and outage probability considering both Active Set (AS) size and soft handoff option. The proposed methodology provides general analytical expressions but it demonstrates a rather high computational load, whereas the capacity calculations are possible using approximations according to the Central Limit Theory. A soft handoff scheme aiming to minimize power consumption and increase connection reliability is introduced in [16]. The proposed model in [16] approximates the sums of log-normally distributed random variables appearing in the various expressions as a single log-normal variable. Closed form expressions for the average power consumption are provided in [17] but still the numerical implementation requires a Monte Carlo simulation under soft handoff conditions and balanced power allocation for the involved Base Stations (BSs). In [18] an alternative calculation methodology is introduced in order to derive closed form expressions of the capacity at a certain outage probability. Nevertheless, the former expressions were obtained using an approximation of the energy per bit to interference ratio introducing a "macrodiversity non-orthogonality factor" and Gamma approximations of the interferences and signals in soft handoff conditions.

According to the above mentioned description, the development of a theoretical statistical model that facilitates performance evaluation of the downlink in cellular CDMA networks becomes quite laborious, especially when soft handoff is considered. Approximating assumptions or numerical simulations are typically employed in order to overcome the complexity of analysis. The presence of sums of log-normally distributed random variables in the various expressions is the major obstacle regarding the derivation of closed-form analytical expressions. The present work proposes an alternative approach in order to overcome this kind of complexity and conclude to closed form expressions. In particular, a Taylor series expansion of the aforementioned complicated expressions is employed, which next makes possible a straightforward calculation of power consumption moments. In fact present work demonstrates the calculation procedure for the first two moments of power consumption, although in principle affords calculation of higher order moments. The proposed calculation scheme can integrate several realistic conditions including a best BS selection condition, the impact of a soft handoff threshold as well as *AS* size. Overall, the present work provides a theoretical statistical model, which attempts to balance efficiently between the assumptions that oversimplify the examined network scenarios, the inaccuracies of the potential approximations and the physical insight that a closed form expression may provide.

Section II, describes the radio propagation model and the downlink power consumption formulas for hard handoff (*HHO*), 2-way and 3-way soft handoff (*SHO*) connection modes. Section III describes the conditions placed by cell selection and handoff schemes. In Section IV, the calculation details for the first and second moments of the downlink power consumption are discussed in details. Section V includes numerical results and verification tests regarding the proposed calculation scheme. Finally, section VI summarizes the main conclusions and discusses potential extensions of current work.

II. DOWNLINK POWER CONSUMPTION

The adopted radio propagation model assumes that fast fading can be compensated by special reception techniques, e.g. rake receiver, thus it can be considered as a pure large scale path loss model. In particular, path losses are solely determined by a path loss factor, which determines the distance based losses, and a shadowing loss component, which demonstrates a log-normal behavior. Thus, the power received from a transmitting BS can be determined by the following expression:

$$P(r,\zeta) = r^{-\alpha} 10^{\zeta/10} P_T \tag{1}$$

where *r* denotes the distance between *MS* and *BS* and *P_T* the *BS*'s total transmitted power; α is the path loss factor and ζ denotes the shadowing losses as a zero-mean Gaussian distributed random variable with standard deviation σ . The shadowing loss random variable for a certain *BS*, i.e. *BS_i*, can be further analyzed into two components, namely $\zeta_i = a\xi + b\xi_i$ [13], [14]. The $a\xi$ component denotes a part of shadowing that is common for all *BSs* and it represents the environment near and around the *MS*, whereas $b\xi_i$ denotes shadowing effects that depend on the environment near and around *BS*. The constants *a* and *b*, fulfill the relationship $a^2+b^2=1$, whereas ξ_i are considered as independent zero-mean Gaussian distributed random variables with standard deviation σ [12]-[14].

The network scenario under investigation considers center feed cells of hexagonal shape and equal size. The interference and downlink power consumption analysis assumes an *MS*, which camps in cell 1 with two tiers of neighboring cells around it, as Fig. 1 depicts. Intra-cell interference calculations require only the knowledge of the distance r_1 between the serving BS_1 and the *MS*. However, for inter-cell interference calculations, both distance r_1 and angular position θ_1 , as Fig. 2 shows, should be considered. The distance r_1 between MS and BS₁ varies from zero to $\sqrt{3}R\cos(\theta_1)/2$, whereas the angular coordinate θ_1 varies from 0° to 360°. Due to the hexagonal symmetry, throughout the remaining analysis only angular positions $\theta_1=0^\circ \sim 30^\circ$, will be examined.

Power control function should under ideal conditions regulate downlink power consumption in order to lock energy per bit to interference value to the target value $[E_b/I_o]_t$ required by each service. Thus, by calculating interference level and assuming a perfect power control scheme, downlink power consumption for *HHO*, 2-way and 3-way *SHO* connection modes can be estimated as follows:

A) Hard Handoff Scenario

When a *HHO* connection mode is assumed, all downlink transmissions to other *MS*s within the cell as well as in neighbor cells are considered interference. In principle, the proposed model can tackle network scenarios with unequal traffic loads per cell and thus different transmit power level $P_{T,i} = \delta_i P_T$ per base station. However, in order to simplify model's analysis, we assume equal total downlink transmission levels P_T in each cell (i.e. $\delta_i = 1$). In this respect, power consumption for a single connection in cell 1 can be calculated as follows [13]-[14]:

$$\left[\frac{E_b}{I_o}\right]_t = \frac{W}{vR} \frac{r_1^{-\alpha} 10^{\zeta_1/10} P_{s1}}{(1-u) r_1^{-\alpha} 10^{\zeta_1/10} (P_T - P_{s1}) + \sum_{i=2}^{19} r_i^{-\alpha} 10^{\zeta_i/10} P} \Longrightarrow$$

$$\Rightarrow P_{s1} = C_t X(\underline{\xi}) P_T = C_t \left[\sum_{i=0, i \neq 1}^{19} X_i \right] P_T = \beta_1 P_T$$
⁽²⁾

where $C_{i}=\nu R[E_{b}/I_{o}]_{i}/W$, $X_{0}=1-u$ denotes intra-cell interference, $X_{i}=C_{1,i}10^{b(\xi_{i}-\xi_{1})/10}$ denotes inter-cell interference and $C_{1,i}=(r_{1}/r_{i})^{\alpha}$. Vector $\underline{\xi}=(\xi_{1},...,\xi_{19})$ denotes the uncorrelated shadowing random variables of $BS_{i}s$, ν is the activity factor which applies to the service under examination, R is the service data rate, W is the chip rate, u denotes the orthogonality between the various transmissions and β_{1} is the fraction of P_{T} allocated for a single link. For the sake of simplicity, in equation (2) and throughout equations (3) and (4), we assume that $(P_{T} - P_{s1}) \cong P_{T}$ as far as it concerns intracell interference calculations.

B) 2-way Soft Handoff Scenario

If we assume a maximal ratio combination capability (MRC) and a balanced power allocation scheme $(P_{s1} = P_{sk} = P_{s,1k})$ among *BSs* in cell 1 and cell *k*, which participate in the 2-way SHO connection, then power consumption for a single connection in cell 1 is calculated as follows [9], [13]-[14]:

$$\begin{bmatrix} \frac{E_b}{I_o} \end{bmatrix}_{t} = \begin{bmatrix} \frac{E_b}{I_o} \end{bmatrix}_{1} + \begin{bmatrix} \frac{E_b}{I_o} \end{bmatrix}_{k} = \frac{W}{vR} \begin{bmatrix} \frac{r_1^{-\alpha} 10^{\zeta_1/10} P_{sI}}{(I - u)r_1^{-\alpha} 10^{\zeta_1/10} P_T + \sum_{i=2}^{19} r_i^{-\alpha} 10^{\zeta_i/10} P_T \\ + \frac{r_k^{-\alpha} 10^{\zeta_k/10} P_{sk}}{(I - u)r_k^{-\alpha} 10^{\zeta_k/10} P_T + \sum_{i=1, i \neq k}^{19} r_i^{-\alpha} 10^{\zeta_i/10} P_T \end{bmatrix} \Rightarrow P_{s,1k} = C_t \begin{bmatrix} \frac{1}{X(\frac{\xi}{2})} + \frac{1}{Y(\frac{\xi}{2})} \end{bmatrix} P_T = C_t \begin{bmatrix} \sum_{i=0, i \neq 1}^{19} X_i \\ i = 0, i \neq 1 \end{bmatrix}^{-1} + \left(\sum_{i=0, i \neq k}^{19} Y_i \right)^{-1} \end{bmatrix} P_T = \beta_{1k} P_T$$
(3)

Г

where similar to eq. (2), $Y_0 = 1 - u$, $Y_i = C_{k,i} 10^{b(\xi_i - \xi_k)/10}$ and $C_{k,i} = (r_k/r_i)^{\alpha}$; β_{1k} is the fraction of P_T allocated by each *BS*, which participates to the 2-way *SHO* connection. *C) 3-way Soft Handoff Scenario*

If we assume MRC reception conditions and balanced power allocation scheme ($P_{s1} = P_{sk} = P_{sl} = P_{s,1kl}$) between *BSs* in cell 1, cell *k* and cell *l*, which participate in the 3-way SHO connection, then power consumption for a single connection in cell 1 is calculated as in the previous cases [9], [13]-[14]:

$$\begin{split} \left[\frac{E_{b}}{I_{o}}\right]_{t} &= \left[\frac{E_{b}}{I_{o}}\right]_{1} + \left[\frac{E_{b}}{I_{o}}\right]_{k} + \left[\frac{E_{b}}{I_{o}}\right]_{l} = \frac{W}{vR} \left[\frac{r_{1}^{-\alpha}10^{\zeta_{1}/10}P_{sl}}{(l-u)r_{1}^{-\alpha}10^{\zeta_{1}/10}P_{T} + \sum_{i=2}^{19}r_{i}^{-\alpha}10^{\zeta_{i}/10}P_{T}} + \frac{r_{k}^{-\alpha}10^{\zeta_{i}/10}P_{T}}{(l-u)r_{k}^{-\alpha}10^{\zeta_{k}/10}P_{T} + \sum_{i=1,i\neq k}^{19}r_{i}^{-\alpha}10^{\zeta_{i}/10}P_{T}} + \frac{r_{l}^{-\alpha}10^{\zeta_{l}/10}P_{sl}}{(l-u)r_{l}^{-\alpha}10^{\zeta_{l}/10}P_{T} + \sum_{i=1,i\neq l}^{19}r_{i}^{-\alpha}10^{\zeta_{i}/10}P_{T}}\right] \Rightarrow \\ \Rightarrow P_{s,1kl} = C_{t} \left[\frac{1}{X(\underline{\xi})} + \frac{1}{Y(\underline{\xi})} + \frac{1}{Z(\underline{\xi})}\right] P_{T} = C_{t} \left[\left(\sum_{i=0,i\neq l}^{19}X_{i}\right)^{-1} + \left(\sum_{i=0,i\neq k}^{19}Y_{i}\right)^{-1} + \left(\sum_{i=1,i\neq l}^{19}Z_{i}\right)^{-1}\right] P_{T} = \beta_{1kl}P_{T} \end{split}$$

where similar to eq. (2)-(3), $Z_0 = 1 - u$, $Z_i = C_{l,i} 10^{b(\xi_i - \xi_l)/10}$ and $C_{l,i} = (r_l/r_i)^{\alpha}$. β_{1kl} is the fraction of P_T allocated by each BS, which participates to the 3-way *SHO* connection.

At this point it should be mentioned that in principle, the proposed model can tackle both balanced and unbalanced power allocation schemes by defining different weights on P_{s1} , P_{sk} and P_{sl} . Nevertheless, for simplicity reasons, in our analysis we assume equal weights on P_{s1} P_{sk} and P_{sl} , yet without loss of generality.

III. CELL SELECTION AND HANDOFF SCHEMES

Cell selection and handover schemes influence the network performance [20], [21] and thus current section will examine the conditions that are imposed in our calculations by the aforementioned schemes. If cell 1 is the camping cell and assuming a best BS selection condition, then the transmission of cell-1 will be the best among the candidate cells *i* (=2, 3,..., 19), i.e. $\xi_i \leq \xi_1 - R_{1,i}$ ($R_{1,i} = 10\log(C_{1,i})/b$). The former condition describes an ideal cell selection scenario and a perfect power control scheme. The addition of a hysteresis threshold *cst*=10log(*CST*)/*b* can account for possible cell selection and power control imperfections e.g. $\xi_i \leq \xi_1 - R_{1,i} + cst$.

Apart from the above described conditions, the handoff algorithm is placing additional ones. The handoff scheme considered here is one that accepts a maximum number of simultaneous physical connections equal to the AS size. In addition, the algorithm places a SHO threshold in order to accept a BS to join the AS. If SHO is not an option, i.e. AS=1, then the handoff condition is identical to the cell selection one. However, if AS>1, then the HHO scenario implies that the signal strength of all monitored BSs should not exceed the SHO threshold. The latter statement is expressed as $\zeta_i \leq \zeta_1 - R_{1,i}$ -sht, $(sht=10\log(SHT)/b)$. Concluding with the HHO mode, the following conditions apply:

$$\xi_i \le \xi_1 - R_{1,i} - sht, AS > 1$$
 (5)

$$\xi_i \le \xi_1 - R_{1,i} + cst, \ AS = 1 \tag{6}$$

If 2-way *SHO* conditions apply, then two simultaneous connections with BS_1 and BS_k occur. If AS>1, then BS_k 's signal is the strongest signal among the monitored ones and exceeds *SHO* threshold. After some straightforward calculations, the former statements can be described as follows:

$$\xi_1 - R_{1,k} - sht \le \xi_k \le \xi_1 - R_{1,k} + cst, \ k \in AS > 1$$
⁽⁷⁾

$$\xi_i \le \xi_k - R_{k,i}, \ i \notin AS(=2) \tag{8}$$

$$\xi_i \le \xi_1 - R_{1,i} - sht, \ i \notin AS(=3)$$
 (9)

Finally, when AS=3 a 3-way *SHO* scenario applies and a single logical network link include physical links with three *BSs*, e.g. BS_1 , BS_k and BS_l . BS_k 's and BS_l 's signal are the strongest signals among the monitored ones and both exceed the *SHO* threshold. Assuming that BS_l 's signal is the weakest among the *AS* participants, then all other monitored signals should be weaker than BS_l 's signal. After some straightforward calculations the former statements can be expressed as follows:

$$\xi_1 - R_{1,k(l)} - sht \le \xi_{k(l)} \le \xi_1 - R_{1,k(l)} + cst, \ k(l) \in AS$$
⁽¹⁰⁾

$$\xi_l \le \xi_k - R_{k,l}, \ k \ and \ l \in AS \tag{11}$$

$$\xi_i \le \xi_l - R_{l,i}, \, i \notin AS \tag{12}$$

Concluding, it is worthwhile to mention that no restrictions are placed in non monitored cells, which *de facto* do not participate to handoff process. In order to simplify the analysis throughout the remaining analysis all cells in both tiers will be considered as monitored.

IV. DOWNLINK POWER CONSUMPTION STATISTICS

Three handoff schemes are considered in this section, i.e. AS=1, 2 and 3. In all following calculations, the random shadowing loss values ξ_i are restricted by the cell selection and handoff conditions discussed in the previous section. If AS=m and Ω^m is the subset of random ξ_i values, which allow MS to camp in cell 1, then Ω^m can be expressed as $\Omega^m = \Omega_1^m \cup \sum_k \Omega_{1k}^m \cup \sum_{k,l} \Omega_{1kl}^m$. Subsets Ω_1^m , Ω_{1k}^m and Ω_{1kl}^m include all ξ_i values, which conform to *HHO*, 2-way

SHO and 3-way SHO conditions, respectively. The conditions for each subset are established with eqs. (5)-(6), (7)-(9) and (10)-(12) of section III. Apparently $\Omega_{1k}^1 = \emptyset$ and $\Omega_{1kl}^1 = \Omega_{1kl}^2 = \emptyset$.

The above discussed subsets correspond to all possible connection modes that may occur in the cell under investigation i.e. cell 1. If the downlink transmitted power for a single user in cell 1 is $P_s = \beta P_T$, then the actual point of interest in our calculations is the fraction β of the total transmitted power. The first and the second moment of β can be obtained as

$$E[\beta \mid \underline{\xi} \in \Omega^{m}] = \frac{P(\Omega_{1}^{m})E[\beta_{1} \mid \underline{\xi} \in \Omega_{1}^{m}] + \sum_{k} P(\Omega_{1k}^{m})E[\beta_{1k} \mid \underline{\xi} \in \Omega_{1k}^{m}] + \sum_{k,l} P(\Omega_{1kl}^{m})E[\beta_{1kl} \mid \underline{\xi} \in \Omega_{1kl}^{m}]}{P(\Omega^{m})}$$
(13)

$$E[\beta^{2} | \underline{\xi} \in \Omega^{m}] = \frac{P(\Omega_{1}^{m})E[\beta_{1}^{2} | \underline{\xi} \in \Omega_{1}^{m}] + \sum_{k} P(\Omega_{1k}^{m})E[\beta_{1k}^{2} | \underline{\xi} \in \Omega_{1k}^{m}] + \sum_{k,l} P(\Omega_{1kl}^{m})E[\beta_{1kl}^{2} | \underline{\xi} \in \Omega_{1kl}^{m}]}{P(\Omega^{m})}$$
(14)

where $P(\Omega^m) = P(\Omega_1^m) + \sum_k P(\Omega_{1k}^m) + \sum_{k,l} P(\Omega_{1kl}^m).$

Since the shadowing random variables ξ_i are independent their joint pdf is

$$f_{\underline{\xi}}(\underline{\xi}) = \prod_{n=1}^{19} f_{\xi_i}(\xi_i) = \prod_{n=1}^{19} \frac{e^{\left(\xi_i^2/2\sigma^2\right)}}{\sqrt{2\pi\sigma}}$$
(15)

and thus $P(\Omega_1^m)$ can be calculated as follows:

$$P(\Omega_{1}^{m}) = \int_{-\infty}^{+\infty} f_{\xi_{1}}(\xi_{1}) \left\{ \prod_{n=2}^{19} \int_{-\infty}^{a_{n}(\xi_{1})} f_{\xi_{n}}(\xi_{n}) \right\} d\xi_{1} = \int_{-\infty}^{+\infty} f_{\xi_{1}}(\xi_{1}) \left\{ \prod_{n=2}^{19} A(a_{n}(\xi_{1}), 0) \right\} d\xi_{1}$$
(16)

where we define function A(x,y) as

$$A(x, y) = \exp\left[y^2 \sigma^2 b^2 \ln(10)^2 / 200\right] \left\{ 0.5 + 0.5 erf\left[\frac{x}{\sigma\sqrt{2}} - y\frac{\sigma b\ln(10)}{10\sqrt{2}}\right] \right\}$$
(17)

and $a_n(\xi_1)$ is the upper limit of inequality (5) or (6), when m > 1 or m=1, respectively. In a similar manner $P(\Omega_{1k}^m)$ is obtained by the following expressions:

$$P(\Omega_{1k}^{m}) = \int_{-\infty}^{+\infty} f_{\xi_{1}}(\xi_{1}) \begin{cases} a_{k}(\xi_{1}) \\ \int f_{\xi_{k}}(\xi_{k}) \\ b_{k}(\xi_{1}) \end{cases} \left[\prod_{n=2, n \neq k}^{19} A(a_{n}(\xi_{k}), 0) \right] d\xi_{\kappa} \end{cases} d\xi_{1}$$
(18)

where $a_k(\xi_1)$ and $b_k(\xi_1)$ is the upper and the lower limit of inequality (7), respectively. If m=2 then $a_n(\xi_k)$ is the upper limit of inequality (8), otherwise $a_n(\xi_k)(=a_n(\xi_1))$ is the upper limit of equation (9). In addition, if m=2 the integration over ξ_k can be only evaluated numerically, whereas for m=3 the integration over ξ_k is evaluated analytically as $[A(b_k(\xi_1), 0)-A(a_k(\xi_1), 0)]$.

With a similar manipulation $P(\Omega_{1kl}^m)$ is obtained by the following expression:

$$P(\Omega_{1kl}^{m}) = \int_{-\infty}^{+\infty} f_{\xi_{1}}(\xi_{1}) \left\{ \int_{b_{k}(\xi_{1})}^{a_{k}(\xi_{1})} f_{\xi_{k}}(\xi_{k}) \left(\int_{b_{l}(\xi_{k})}^{a_{l}(\xi_{k})} f_{\xi_{l}}(\xi_{l}) \left[\prod_{n=2, n \neq k, l}^{19} A_{n}(a_{n}(\xi_{l}), 0) \right] d\xi_{l} \right\} d\xi_{k} \right\} d\xi_{1} \quad (19)$$

where $a_k(\xi_l)$ and $b_k(\xi_l)$ is the upper and the lower limit of eq. (10), $a_l(\xi_k)$ and $b_l(\xi_l)$ is the upper and the lower limit of eqs. (11) and (10), respectively, whereas $a_n(\xi_l)$ is the upper limit of eq. (12).

A) HHO Calculations

According to equation (2) the first and the second moments of β_1 can be obtained as follows:

$$E[\beta_{1}] = C_{t} \sum_{\substack{i=0\\i\neq 1}}^{19} E[X_{i}], \ E[\beta_{1}^{2}] = C_{t}^{2} \left\{ \sum_{\substack{i=0\\i\neq 1}}^{19} E[X_{i}^{2}] + \sum_{\substack{j=0\\j\neq 1}}^{19} \sum_{\substack{i=0\\i\neq 1, i\neq j}}^{19} E[X_{j}X_{i}] \right\}$$
(20)

where for $i \neq 0$

$$E[X_i] = \frac{C_{1,i}}{P(\Omega_1^m)} \int_{-\infty}^{+\infty} 10^{-b\xi_1/10} f_{\xi_1}(\xi_1) A(a_i(\xi_1), 1) \Pi_i(\xi_1) d\xi_1$$
(21)

$$E\left[X_{i}^{2}\right] = \frac{C_{1,i}^{2}}{P(\Omega_{1}^{m})} \int_{-\infty}^{+\infty} 10^{-b\xi_{1}/5} f_{\xi_{1}}(\xi_{1}) A(a_{i}(\xi_{1}),2) \Pi_{i}(\xi_{1}) d\xi_{1}$$
(22)

$$E[X_i X_j] = \frac{C_{1,i}C_{1,j}}{P(\Omega_1^m)} \int_{-\infty}^{+\infty} 10^{-b\xi_1/5} f_{\xi_1}(\xi_1) A(a_i(\xi_1), 1) A(a_j(\xi_1), 1) \Pi_{i,j}(\xi_1) d\xi_1$$
(23)

and
$$\Pi_i(\xi_1) = \prod_{n=2, n \neq i}^{19} A(a_n(\xi_1), 0), \ \Pi_{i,j}(\xi_1) = \prod_{n=2, n \neq i, j}^{19} A(a_n(\xi_1), 0).$$
 In addition, $E[X_0] = (1-u)/P(\Omega_1^m), E[X_0^2] = (1-u)/P(\Omega_1^m)$

 $u^{2/P(\Omega_1^m)}$, $E[X_0X_j]=(1-u) E[X_j]$ with $E[X_j]$ given by (21) if we replace *j* with *i*. The integration limits of the above expressions are the same with the ones appearing in eq. (16).

B) 2-way SHO Calculations

According to eq. (3) the first and the second moment of $\beta_{1,k}$, can not be evaluated by employing the straightforward semi-analytical approach of subsection IV.A. In order to overcome this constraint, β_{1k} is approximated by a Taylor expansion in the neighborhood of $E[X(\underline{\zeta})]$ and $E[Y(\underline{\zeta})]$. Next, by omitting Taylor series terms higher than the second order we conclude to (see Appendix I):

$$E[\beta_{1k} \mid \underline{\xi} \in \Omega_{1k}^{m}] = C_{t} \left\{ \frac{\overline{XY}}{\overline{X} + \overline{Y}} - \frac{\left[\overline{X^{2}} - (\overline{X})^{2}\right](\overline{Y})^{2} + \left[\overline{Y^{2}} - (\overline{Y})^{2}\right](\overline{X})^{2} - 2\left[\overline{XY} - \overline{XY}\right]\overline{XY}}{\left[\overline{X} + \overline{Y}\right]^{3}} \right\} (24)$$

$$E[\beta_{1k}^{2} \mid \underline{\xi} \in \Omega_{1k}^{m}] = C_{t}^{2} \left\{ \frac{(\overline{Y})^{4} \overline{X^{2}} + (\overline{X})^{4} \overline{Y^{2}} + 2(\overline{XY})^{2} \overline{XY}}{\left[\overline{X} + \overline{Y}\right]^{4}} + 2\frac{\overline{XY}}{\overline{X} + \overline{Y}} \left[\frac{E[\beta_{1k} \mid \underline{\xi} \in \Omega_{1k}^{m}]}{C_{t}} - \frac{\overline{XY}}{\overline{X} + \overline{Y}} \right] \right\} (25)$$
where $\overline{X}, \ \overline{Y}, \overline{X^{2}}, \ \overline{Y^{2}}$ and \overline{XY} correspond to $E[X \mid \underline{\xi} \in \Omega_{1k}^{m}], \ E[Y \mid \underline{\xi} \in \Omega_{1k}^{m}], \ E[X^{2} \mid \underline{\xi} \in \Omega_{1k}^{m}]$

 $E[Y^2 | \underline{\xi} \in \Omega_{1k}^m]$ and $E[XY | \underline{\xi} \in \Omega_{1k}^m]$, respectively. Following a calculation scheme as in section IV.A, the above mentioned E[.] terms can be expressed as a summation of all possible combinations of $E[X_i]$, $E[X_i^2]$, $E[X_iX_j]$, $E[Y_i]$, $E[Y_i^2]$, $E[Y_i^2]$, $E[Y_iY_j]$ and $E[X_iY_j]$. Also, each E[.] term can be expressed in an integral closed form expression, where the various integration limits are identical to the ones appearing in eq. (18). The $E[X_i]$ expression is obtained as follows:

$$E[X_{i}] = \frac{C_{1,i}}{P(\Omega_{1k}^{m})} \int_{-\infty}^{+\infty} 10^{-\frac{b\xi_{1}}{10}} f_{\xi_{1}}(\xi_{1}) d\xi_{1} \times \begin{cases} \int_{b_{k}(\xi_{1})}^{a_{k}(\xi_{1})} f_{\xi_{k}}(\xi_{k}) A(a_{i}(\xi_{k}), 1) \Pi_{i,k}(\xi_{k}) d\xi_{k}, i \neq k \\ \int_{b_{k}(\xi_{1})}^{a_{k}(\xi_{1})} 10^{\frac{b\xi_{k}}{10}} f_{\xi_{k}}(\xi_{k}) \Pi_{k}(\xi_{k}) d\xi_{k}, i = k \end{cases}$$
(26)

If *m*=3 and *i*≠*k* (*i*=*k*) the *k*th integral in eq. (26) can be evaluated as $[A(b_k(\xi_1), 0) - A(a_k(\xi_1), 0)]$ ($[A(b_k(\xi_1), 1) - A(a_k(\xi_1), 1)]$). The *E*[*Y_i*] calculations are similar to eq. (26) with one difference, namely, the term $10^{-b}\xi_1/10$ is transferred to the *k*th integral as $10^{-b}\xi_k/10$

$$E[Y_{i}] = \frac{C_{k,i}}{P(\Omega_{1k}^{m})} \times \begin{cases} \int_{-\infty}^{+\infty} f_{\xi_{1}}(\xi_{1}) d\xi_{1} \int_{b_{k}(\xi_{1})}^{a_{k}(\xi_{1})} 10^{-\frac{b\xi_{k}}{10}} f_{\xi_{k}}(\xi_{k}) A(a_{i}(\xi_{k}), 1) \Pi_{i,k}(\xi_{k}) d\xi_{k}, i \neq 1 \\ \int_{-\infty}^{+\infty} 10^{\frac{b\xi_{1}}{10}} f_{\xi_{1}}(\xi_{1}) d\xi_{1} \int_{b_{k}(\xi_{1})}^{a_{k}(\xi_{1})} 10^{-\frac{b\xi_{k}}{10}} f_{\xi_{k}}(\xi_{k}) \Pi_{k}(\xi_{k}) d\xi_{k}, i = 1 \end{cases}$$
(27)

If m=3 the k^{th} integral in eq. (27) can be evaluated as $[A(b_k(\xi_1),-1)-A(a_k(\xi_1),-1)]$. Similar to the *HHO* case $E[X_0] = E[Y_0] = (1-u)/P(\Omega_{1k}^m)$.

The $E[X_i^2]$ and $E[Y_i^2]$ expressions can be obtained from eqs. (26) and (27), respectively, if we substitute $10^{\pm b}\xi_1/10^{\pm b}\xi_$

The terms $E[X_iX_j]$ are described by the following integral expression:

$$E\left[X_{i}X_{j}\right] = \frac{C_{1,i}C_{1,j}}{P(\Omega_{1k}^{m})} \int_{-\infty}^{+\infty} 10^{\frac{-b\xi_{1}}{5}} f_{\xi_{1}}(\xi_{1})d\xi_{1} \times \begin{cases} a_{k}(\xi_{1}) \\ \int_{b_{k}(\xi_{1})}^{a_{k}(\xi_{1})} f_{\xi_{k}}(\xi_{k})A(a_{i}(\xi_{k}),1)A(a_{j}(\xi_{k}),1)\Pi_{i,j,k}(\xi_{k})d\xi_{k},i,j\neq k \\ \int_{b_{k}(\xi_{1})}^{a_{k}(\xi_{1})} 10^{\frac{b\xi_{k}}{10}} f_{\xi_{k}}(\xi_{k})A(a_{i(j)}(\xi_{k}),1)\Pi_{i,j,k}(\xi_{k})d\xi_{k},i(j)=k \end{cases}$$
(28)

where $\Pi_{i,j,k}(\xi_k) = \prod_{n=2, n \neq i, j,k}^{19} A(a_n(\xi_k), 0)$. If j=3 and $i, j\neq k$ (*i or* j=k) the k^{th} integral in eq. (28) can be evaluated as

$[A(b_k(\xi_1), 0) - A(a_k(\xi_1), 0)] ([A(b_k(\xi_1), 1) - A(a_k(\xi_1), 1)]).$

The expression for the $E[Y_iY_i]$ term is given by the following equation:

$$E\left[Y_{i}Y_{j}\right] = \frac{C_{k,i}C_{k,j}}{P(\Omega_{1k}^{m})} \times \begin{cases} \int_{-\infty}^{+\infty} f_{\xi_{1}}(\xi_{1})d\xi_{1} \int_{b_{k}(\xi_{1})}^{a_{k}(\xi_{1})} 10^{-\frac{b\xi_{k}}{5}} f_{\xi_{k}}(\xi_{k})A(a_{i}(\xi_{k}),1)A(a_{j}(\xi_{k}),1)\Pi_{i,j,k}(\xi_{k})d\xi_{k}, i, j \neq 1 \\ \int_{-\infty}^{+\infty} 10^{\frac{b\xi_{1}}{10}} f_{\xi_{1}}(\xi_{1})d\xi_{1} \int_{b_{k}(\xi_{1})}^{a_{k}(\xi_{1})} 10^{-\frac{b\xi_{k}}{5}} f_{\xi_{k}}(\xi_{k})A(a_{i(j)}(\xi_{k}),1)\Pi_{i,j,k}(\xi_{k})d\xi_{k}, i(j) = 1 \end{cases}$$

$$\tag{29}$$

If m=3 the k^{th} integral in eq. (29) can be evaluated as $[A(b_k(\xi_1), -2)-A(a_k(\xi_1), -2)]$.

Concluding the 2-way SHO subsection the $E[X_iY_j]$ term is expressed below:

$$E\left[X_{i}Y_{j}\right] = \frac{C_{1,i}C_{k,j}}{P(\Omega_{1k}^{m})} \times \begin{cases} \int_{-\infty}^{+\infty} 10^{-\frac{b\xi_{1}}{10}} f_{\xi_{1}}(\xi_{1}) d\xi_{1} \int_{b_{k}(\xi_{1})}^{a_{k}(\xi_{1})} 10^{-\frac{b\xi_{k}}{10}} f_{\xi_{k}}(\xi_{k}) A(a_{i}(\xi_{k}),1) A(a_{j}(\xi_{k}),1) \Pi_{i,j,k}(\xi_{k}) d\xi_{k}, \begin{cases} i \neq k, \\ j \neq 1 \end{cases} \end{cases}$$

$$E\left[X_{i}Y_{j}\right] = \frac{C_{1,i}C_{k,j}}{P(\Omega_{1k}^{m})} \times \begin{cases} \int_{-\infty}^{+\infty} 10^{-\frac{b\xi_{1}}{10}} f_{\xi_{1}}(\xi_{1}) d\xi_{1} \int_{b_{k}(\xi_{1})}^{a_{k}(\xi_{1})} f_{\xi_{k}}(\xi_{k}) A(a_{j}(\xi_{k}),1) \Pi_{i,j,k}(\xi_{k}) d\xi_{k}, \{i=k,j\neq1\} \end{cases}$$

$$\int_{-\infty}^{+\infty} f_{\xi_{1}}(\xi_{1}) d\xi_{1} \int_{b_{k}(\xi_{1})}^{a_{k}(\xi_{1})} 10^{-\frac{b\xi_{k}}{10}} f_{\xi_{k}}(\xi_{k}) A(a_{i}(\xi_{k}),1) \Pi_{i,j,k}(\xi_{k}) d\xi_{k}, \{i\neq k,j=1\} \end{cases}$$

$$(30)$$

If $i=j\neq 1$ and k, $A(a_i(\xi_k),1)A(a_j(\xi_k),1)$ product should be replaced by $A(a_i(\xi_k),2)$. Finally, if m=3 and $i\neq k$ (i=k) the kth integral in eq. (30) is evaluated as $[A(b_k(\xi_1),-1)-A(a_k(\xi_1),-1)]$ ($[A(b_k(\xi_1),0)-A(a_k(\xi_1),0)]$). <u>C) 3-way SHO Calculations</u>

As it was discussed in the 2-way *SHO* case the first and the second moment of β_{1kl} , can be approximated through a Taylor expansion of eq. (4). If we omit Taylor series terms higher than the second order the following expressions can be derived for the first and the second moment of β_{1kl} (see Appendix II):

$$\begin{split} E[\beta_{1kl} \mid \underline{\xi} \in \Omega_{1kl}^{m}] &= C_{t} \left\{ \frac{\overline{XYZ}}{\overline{XY} + \overline{XZ} + \overline{YZ}} - \frac{2\left[\overline{X^{2}} - (\overline{X})^{2}\right]\left[(\overline{Y} + \overline{Z})(\overline{YZ})^{2}\right]}{[\overline{XY} + \overline{XZ} + \overline{YZ}]^{3}} - \frac{2\left[\overline{Z^{2}} - (\overline{Z})^{2}\right]\left[(\overline{X} + \overline{Y})(\overline{XY})^{2}\right]}{[\overline{XY} + \overline{XZ} + \overline{YZ}]^{3}} + \frac{2\left[\overline{XY} - \overline{XY}\right]\overline{XY}(\overline{Z})^{3}}{[\overline{XY} + \overline{XZ} + \overline{YZ}]^{3}} + \frac{2\left[\overline{XZ} - \overline{XZ}\right]\overline{XZ}(\overline{Y})^{3}}{[\overline{XY} + \overline{XZ} + \overline{YZ}]^{3}} + \frac{2\left[\overline{XZ} - \overline{XZ}\right]\overline{XZ}(\overline{Y})^{3}}{[\overline{XY} + \overline{XZ} + \overline{YZ}]^{3}} + \frac{2\left[\overline{YZ} - \overline{YZ}\right]\overline{YZ}(\overline{X})^{3}}{[\overline{XY} + \overline{XZ} + \overline{YZ}]^{3}} \right\} \end{split}$$
(31)
$$E[\beta_{1kl}^{2}] \mid \underline{\xi} \in \Omega_{1kl}^{m}] = C_{t}^{2} \left\{ \left(\frac{\overline{XYZ}}{\overline{XY} + \overline{XZ} + \overline{YZ}} \right)^{2} + \frac{\left[\overline{X^{2}} - (\overline{X})^{2}\right](\overline{YZ})^{4}}{[\overline{XY} + \overline{XZ} + \overline{YZ}]^{4}} + \frac{\left[\overline{Y^{2}} - (\overline{Y})^{2}\right](\overline{XZ})^{4}}{[\overline{XY} + \overline{XZ} + \overline{YZ}]^{4}} + \frac{\left[\overline{Z^{2}} - (\overline{Z})^{2}\right](\overline{XY})^{4}}{[\overline{XY} + \overline{XZ} + \overline{YZ}]^{4}} + \frac{2\left[\overline{ZZ} - (\overline{Z})^{2}\right](\overline{XZ})^{4}}{[\overline{XY} + \overline{XZ} + \overline{YZ}]^{4}} + \frac{2\left[\overline{ZZ} - (\overline{Z})^{2}\right](\overline{XZ})^{4}}{[\overline{XY} + \overline{XZ} + \overline{YZ}]^{4}} + \frac{2\left[\overline{XY} - \overline{XY}\right](\overline{XY})^{2}(\overline{Z})^{4}}{[\overline{XY} + \overline{XZ} + \overline{YZ}]^{4}} + \frac{2\left[\overline{YZ} - \overline{YZ}\right](\overline{YZ})^{2}(\overline{X})^{4}}{[\overline{XY} + \overline{XZ} + \overline{YZ}]^{4}} + \frac{2\left[\overline{YZ} - \overline{YZ}\right](\overline{YZ})^{2}(\overline{X})^{4}}{[\overline{XY} + \overline{XZ} + \overline{YZ}]^{4}} + \frac{2\left[\overline{XY} - \overline{XY}\right](\overline{XY} + \overline{XZ} + \overline{YZ})^{4}}{[\overline{XY} + \overline{XZ} + \overline{YZ}]^{4}} + \frac{2\left[\overline{YZ} - \overline{YZ}\right](\overline{YZ})^{2}(\overline{X})^{4}}{[\overline{XY} + \overline{XZ} + \overline{YZ}]^{4}} + \frac{2\left[\overline{YZ} - \overline{YZ}\right](\overline{YZ})^{2}(\overline{X})^{4}}{[\overline{XY} + \overline{XZ} + \overline{YZ}]^{4}} + \frac{2\left[\overline{XY} - \overline{XY}\right](\overline{XY} + \overline{XZ} + \overline{YZ})^{4}}{[\overline{XY} + \overline{XZ} + \overline{YZ}]^{4}} + \frac{2\left[\overline{XY} - \overline{XY}\right](\overline{XY} + \overline{XZ} + \overline{YZ})^{4}}{[\overline{XY} + \overline{XZ} + \overline{YZ}]^{4}} + \frac{2\left[\overline{XY} - \overline{XY}\right](\overline{XY} + \overline{XZ} + \overline{YZ})^{2}}{[\overline{XY} + \overline{XZ} + \overline{YZ}]^{4}} + \frac{2\left[\overline{XY} - \overline{XY}\right](\overline{XY} + \overline{XZ} + \overline{YZ})^{2}}{[\overline{XY} + \overline{XZ} + \overline{YZ}]^{4}} + \frac{2\left[\overline{XY} - \overline{XY}\right](\overline{XY} + \overline{XZ} + \overline{YZ})^{2}}{[\overline{XY} + \overline{XZ} + \overline{YZ}]^{4}} + \frac{2\left[\overline{XY} - \overline{XY}\right](\overline{XY} + \overline{XZ} + \overline{YZ})^{2}}{[\overline{XY} + \overline{XZ} + \overline{YZ}]^{4}} + \frac{2\left[\overline{XY} - \overline{XY}\right](\overline{XY} + \overline{XZ} + \overline{YZ})^{2}}{[\overline{XY} + \overline{XZ} + \overline{YZ}]^{4}} + \frac{2\left[\overline{XY} - \overline{XY}\right](\overline{XY} + \overline{XZ} + \overline{YZ})^{$$

where \overline{X} , \overline{Y} , \overline{Z} , $\overline{X^2}$, $\overline{Y^2}$, $\overline{Z^2}$, \overline{XY} , \overline{XZ} and \overline{YZ} correspond to $E[X \mid \underline{\xi} \in \Omega_{1kl}^m]$, $E[Y \mid \underline{\xi} \in \Omega_{1kl}^m]$, $E[Z \mid \underline{\xi} \in \Omega_{1kl}^m]$, $E[X^2 \mid \underline{\xi} \in \Omega_{1kl}^m]$, $E[Y^2 \mid \underline{\xi} \in \Omega_{1kl}^m]$, $E[Z^2 \mid \underline{\xi} \in \Omega_{1kl}^m]$, $E[XY \mid \underline{\xi} \in \Omega_{1kl}^m]$, $E[XZ \mid \underline{\xi} \in \Omega_{1kl}^m]$ and $E[YZ \mid \underline{\xi} \in \Omega_{1kl}^m]$, respectively.

Following a similar calculation scheme as in previous sections, the above mentioned E[.] terms can be expressed as a summation of all possible combinations of $E[X_i]$, $E[X_i^2]$, $E[X_iX_j]$, $E[Y_i]$, $E[Y_i^2]$, $E[Y_iY_j]$, $E[Z_i]$, $E[Z_i^2]$, $E[Z_iZ_j]$, $E[X_iZ_j]$, $E[X_iZ_j]$, $E[X_iZ_j]$ and $E[Y_iZ_j]$ terms.

In details, $E[X_i]$ and $E[Y_i]$ terms are given by the following equations:

$$E[X_{i}] = \frac{C_{1,i}}{P(\Omega_{1kl}^{m})} \int_{-\infty}^{+\infty} 10^{-\frac{b\xi_{1}}{10}} f_{\xi_{1}}(\xi_{1}) d\xi_{1} \times \begin{cases} a_{k}(\xi_{1}) \\ \int_{b_{k}(\xi_{1})}^{b_{k}(\xi_{1})} f_{\xi_{k}}(\xi_{k}) d\xi_{k} \\ \int_{b_{l}(\xi_{1})}^{b_{k}(\xi_{1})} f_{\xi_{k}}(\xi_{k}) d\xi_{k} \\ \int_{b_{l}(\xi_{1})}^{a_{l}(\xi_{k})} f_{\xi_{l}}(\xi_{l}) \Pi_{k,l}(\xi_{1}) d\xi_{l}, i = k \end{cases}$$
(33)
$$\begin{cases} +\infty \\ \int_{b_{k}(\xi_{1})}^{+\infty} f_{\xi_{1}}(\xi_{1}) \int_{b_{k}(\xi_{1})}^{a_{k}(\xi_{1})} f_{\xi_{k}}(\xi_{k}) d\xi_{k} \\ \int_{b_{l}(\xi_{k})}^{a_{l}(\xi_{k})} f_{\xi_{l}}(\xi_{l}) \Pi_{k,l}(\xi_{1}) d\xi_{l}, i = k \end{cases} \end{cases}$$
(34)

$$E[Y_{i}] = \frac{C_{k,i}}{P(\Omega_{1kl}^{m})} \times \begin{cases} \int_{-\infty}^{\infty} f_{\xi_{1}}(\xi_{1})d\xi_{1} \int_{b_{k}(\xi_{1})}^{10^{-10}} f_{\xi_{k}}(\xi_{k})d\xi_{k} \int_{b_{l}(\xi_{k})}^{10} f_{\xi_{l}}(\xi_{l})A(a_{i}(\xi_{l}),1)\Pi_{i,k,l}(\xi_{1})d\xi_{l}, i \neq 1, l \\ \int_{-\infty}^{+\infty} 10^{\frac{b\xi_{1}}{10}} f_{\xi_{1}}(\xi_{1})d\xi_{1} \int_{b_{k}(\xi_{1})}^{a_{k}(\xi_{1})} 10^{-\frac{b\xi_{k}}{10}} f_{\xi_{k}}(\xi_{k})d\xi_{k} \int_{b_{l}(\xi_{k})}^{a_{l}(\xi_{k})} f_{\xi_{l}}(\xi_{l})\Pi_{k,l}(\xi_{1})d\xi_{l}, i = 1 \end{cases}$$
(34)

where the various integration limits in eqs. (33), (34) and throughout this subsection are the same as the ones described in eq. (19). Apparently, the $E[Z_i]$ expressions are similar to the ones in eq. (34):

$$E[Z_{i}] = \frac{C_{l,i}}{P(\Omega_{1kl}^{m})} \times \begin{cases} \int_{-\infty}^{+\infty} f_{\xi_{1}}(\xi_{1}) d\xi_{1} \int_{b_{k}(\xi_{1})}^{a_{k}(\xi_{1})} f_{\xi_{k}}(\xi_{k}) d\xi_{k} \int_{b_{l}(\xi_{k})}^{a_{l}(\xi_{k})} 10^{-\frac{b\xi_{l}}{10}} f_{\xi_{l}}(\xi_{l}) A(a_{i}(\xi_{l}), 1) \Pi_{i,k,l}(\xi_{1}) d\xi_{l}, i \neq 1, k \\ \int_{-\infty}^{+\infty} 10^{\frac{b\xi_{1}}{10}} f_{\xi_{1}}(\xi_{1}) d\xi_{1} \int_{b_{k}(\xi_{1})}^{a_{k}(\xi_{1})} f_{\xi_{k}}(\xi_{k}) d\xi_{k} \int_{b_{l}(\xi_{k})}^{a_{l}(\xi_{k})} 10^{-\frac{b\xi_{l}}{10}} f_{\xi_{l}}(\xi_{l}) \Pi_{k,l}(\xi_{1}) d\xi_{l}, i = 1 \end{cases}$$
(35)

 $E[X_i^2], E[Y_i^2] \text{ and } E[Z_i^2] \text{ expressions can be obtained from eqs. (33)-(35) if we replace } C_{1,i} \text{ with } C_{1,i}^2, C_{k,i}, \text{ with } C_{k,i}^2, C_{l,i}, \text{ with } C_{l,i}^2, A(a_i, 1) \text{ with } A(a_i, 2) \text{ and } 10^{\pm b\xi_1/10}, 10^{\pm b\xi_k/10}, 10^{\pm b\xi_l/10} \text{ with } 10^{\pm b\xi_1/5}, 10^{\pm b\xi_k/5}, 10^{\pm b\xi_k/5}, 10^{\pm b\xi_l/5} \text{ As in previous cases, } E[X_0] = E[Y_0] = E[Z_0] = (1-u)/P(\Omega_{1kl}^m), E[X_0^2] = E[X_0^2] = E[Z_0^2] (1-u)^2/P(\Omega_{1kl}^m).$

The $E[X_iX_j]$, $E[Y_iY_j]$ and $E[Z_iZ_j]$ terms can be obtained from eq. (33), (34) and (35) if $10^{-b\xi_1/10}$, $10^{-b\xi_k/10}$ and $10^{-b\xi_l/10}$ is replaced by $10^{-b\xi_1/5}$, $10^{-b\xi_k/5}$ and $10^{-b\xi_l/5}$, respectively. In addition, if I and $j \neq k$ and l in eq. (33), I and $j \neq 1$ and l in eq. (34) and I and $j \neq 1$ and k in eq. (35), $A(a_i(\xi_l), 1)\Pi_{i,k,l}(\xi_l)$ should be replaced by

$$P(\xi_l) = A(a_i(\xi_l), 1)A(a_j(\xi_l), 1) \prod_{n=2, n \neq i, j, k, l}^{19} A(a_n(\xi_l), 0).$$
 Furthermore, if $i = k$ or l in eq. (33), $i = 1$ or l in eq. (34) and $i = 1$ or

k in eq. (35), then $\Pi_{k,l}(\xi_l)$ should be replaced by $A(a_j(\xi_l), 1)\Pi_{j,k,l}(\xi_l)$. Finally, if *j* takes the latter *I* values, the same expressions still apply if we interchange *I* with *j*.

The cross product terms $E[X_iY_j]$, $E[X_iZ_j]$ and $E[Y_iZ_j]$ are expressed below:

$$E[X_{i}Y_{j}] = \frac{C_{1,i}C_{k,j}}{P(\Omega_{lkl}^{m})} \int_{-\infty}^{+\infty} 10^{-\frac{b\xi_{1}}{10}} f_{\xi_{1}}(\xi_{1})d\xi_{1} \int_{b_{k}(\xi_{1})}^{a_{k}(\xi_{1})} 10^{-\frac{b\xi_{k}}{10}} f_{\xi_{k}}(\xi_{k})d\xi_{k} \int_{b_{l}(\xi_{k})}^{a_{l}(\xi_{k})} f_{\xi_{l}}(\xi_{l})P(\xi_{l})d\xi_{l}$$
(36)

$$E[X_i Z_j] = \frac{C_{1,i}C_{l,j}}{P(\Omega_{1kl}^m)} \int_{-\infty}^{+\infty} 10^{-\frac{b\xi_1}{10}} f_{\xi_1}(\xi_1) d\xi_1 \int_{b_k(\xi_1)}^{a_k(\xi_1)} f_{\xi_k}(\xi_k) d\xi_k \int_{b_l(\xi_k)}^{a_l(\xi_k)} 10^{-\frac{b\xi_l}{10}} f_{\xi_l}(\xi_l) P(\xi_l) d\xi_l$$
(37)

$$E[Y_{i}Z_{j}] = \frac{C_{k,i}C_{l,j}}{P(\Omega_{1kl}^{m})} \int_{-\infty}^{+\infty} f_{\xi_{1}}(\xi_{1})d\xi_{1} \int_{b_{k}(\xi_{1})}^{a_{k}(\xi_{1})} 10^{\frac{-b\xi_{k}}{10}} f_{\xi_{k}}(\xi_{k})d\xi_{k} \int_{b_{l}(\xi_{k})}^{a_{l}(\xi_{k})} 10^{\frac{-b\xi_{l}}{10}} f_{\xi_{l}}(\xi_{l})P(\xi_{l})d\xi_{l}$$
(38)

where we assume $i \neq k$, l, $j \neq 1$, l and $i \neq j$ in eq. (36), $i \neq k$, l, $j \neq 1$, k and $i \neq j$ in eq. (37) and $i \neq 1$, l, $j \neq 1$, k and $i \neq j$ in eq. (38). If i = k or l the $10^{b\xi_i/10}$ term is transferred to the k^{th} integral (thus $10^{-b\xi_k/10}$ vanishes in eq. (36)) or to the l^{th} integral (thus $10^{-b\xi_l/10}$ vanishes in eq. (37)-(38)). In addition, if i=1 in eq. (38) $10^{b\xi_i/10}$ term is transferred to the 1^{st} integral. In all aforementioned cases $P(\xi_l)$ converts to $A(a_j(\xi_l), 1)\Pi_{j,k,l}(\xi_l)$. If j=1 or l the $10^{b\xi_j/10}$ term is transferred to the 1^{st} integral (thus $10^{-b\xi_l/10}$ vanishes in eqs. (36)-(37)) or to the l^{th} integral. In addition, if j=k in eqs. (37)-(38) the $10^{b\xi_j/10}$ term is transferred to the 1^{st} integral (thus $10^{-b\xi_k/10}$ vanishes in eqs. (36)-(37)) or to the l^{th} integral. In addition, if j=k in eqs. (37)-(38) the $10^{b\xi_j/10}$ term is transferred to the k^{th} integral (thus $10^{-b\xi_k/10}$ vanishes in eq. (38)). In all aforementioned cases $P(\xi_l)$ converts to $A(a_i(\xi_l), 1)\Pi_{i,k,l}(\xi_l)$. Finally, if $i=j\neq l$ in eq. (36), $i=j\neq k$ in eq. (37) and $i=j\neq 1$ in eq. (38) then $P(\xi_l)$ converts to $A(a_j(\xi_l), 2)\Pi_{j,k,l}(\xi_l)$. Otherwise, if i=j=l in eq. (36), i=j=k in eq. (37) and i=j=1 in eq. (38) then the $10^{b\xi_l/5}$, $10^{b\xi_k/5}$ and $10^{b\xi_l/5}$ term appears in the l^{th} , k^{th} and 1^{st} integral, respectively, whereas $P(\xi_l)$ converts to $\Pi_{k,l}(\xi_l)$.

V. NUMERICAL RESULTS & DISCUSSION

First, a comparison between the calculations of the proposed theoretical model and the corresponding ones from an independent numerical simulation will be discussed. The calculations have been performed with respect to the expected value

 $E[\beta| \underline{\xi} \in \Omega^m]$ (= $\overline{\beta}$) and the standard deviation $\sqrt{E[\beta^2 | \underline{\xi} \in \Omega^m] - (E[\beta | \underline{\xi} \in \Omega^m])^2}$ (= σ_β) of power consumption. The under examination scenarios include different *MS* positions (*r*, θ), various path loss factors (α) and standard deviations of shadowing losses (σ), as well as different *AS* sizes, cell selection thresholds (*cst*) and *SHO* thresholds (*sht*). The service parameters correspond to a typical voice service in WCDMA UMTS networks: *v*=0.5, *R*=12.2 Kbps, *W*=3.84 Mchips/s and [E_b/I_o]_t=4.4 dB. Finally, the orthogonality factor is *u*=0.9.

The numerical simulation model has been configured to generate 100.000 random shadowing samples according to a lognormal pdf. For each sample the cell selection and the handoff inequalities of Section III are examined, first to decide whether the sample refers to the cell under examination or not and next to decide which of the three handoff conditions is fulfilled. According to the latter criterion a power consumption sample is calculated using one of the equations (2)-(4), and next $\overline{\beta}$ and σ_{β} is estimated using equations (13) and (14), respectively. In order to facilitate a tabulated comparison between the numerical results and the corresponding theoretical ones the results from 5 rounds of simulation runs have been averaged and presented in Tables I, II and III. Each Table refers to a different scenario and proves that theoretical and numerical estimations converge, which in turn proves the efficiency of the Taylor series approximation.

Next, in order to demonstrate the potential benefits from the adaptation of the proposed theoretical model the power consumption statistics will be further investigated. The under examination numerical results are illustrated in Figs. 3-8. Figs. 3, 5 and 7 depict $\overline{\beta}$ for *AS*=1, 2 and 3, respectively, versus the normalized distance r_1/R_{max} . Figs 4, 6 and 8 depict σ_{β} for the former scenarios.

Fig. 3 corresponds to a *HHO* scenario. According to the illustrated data $\overline{\beta}$ tends to increase, as expected, when the MS approaches the cell border. Near *BS* and up to a distance, $\overline{\beta}$ increases, when α and σ take higher values. Nevertheless, this is not valid, when the *MS* approaches the cell border. Actually, close to the border a hostile propagation environment (i.e. high α and σ values) results to less power consumption. This behavior can be explained, if we take into the account the possibility of handoff. Close to the border the *MS* tends to camp to another cell instead of sustaining the degradation of a hostile environment. Actually, this is more evident, when the cell selection criterion is more tight, i.e. *cst*=1 instead of *cst*=3, and camping to another cell is encouraged. The comments from Fig. 4 are rather similar to the ones in Fig. 3. The higher (lower) σ_{β} appears, when α and σ take lower (higher) and the cell selection algorithm decision criteria are relatively loose (tight). According to the aforementioned comments the cell selection imperfections burdens the system, when the propagation conditions are relatively good and *AS*=1. In such cases, the *MS* should be encouraged to camp to a neighbor cell.

Fig. 5 illustrates the expected value of power consumption, when AS=2 and thus a 2-way SHO is also possible. Fig. 5 also includes results for AS=1 for comparison reasons. According to the illustrated data the highest values of $\overline{\beta}$ appear, when α and σ take low values as it was already mentioned in Fig.3. If we compare AS=1 and AS=2 results, it appears that the choice

of AS=2 and more than this the encouragement of *SHO* is beneficial and this is more evident when the *MS* approaches the cell border. Actually, when α and σ take low values and the *MS* moves towards the cell border/corner *SHO* takes advantage of the good propagation conditions and allows one neighbor *BS* to participate instead of being a strong interferer. Fig. 6 illustrates σ_{β} numerical results for the network scenarios examined in Fig. 5. According to the illustrated results, the option and more than this the encouragement of *SHO* reduces significantly σ_{β} at least when compared to AS=1 scenarios. Concluding, the inclusion of a *SHO* option by setting AS=2, provides significant benefits, in terms of reducing $\overline{\beta}$ and σ_{β} , even in cases where the MS is located relatively close to the BS.

Fig. 7 illustrates the expected value of power consumption, when AS=3 and thus a 3-way SHO is also possible. According to the illustrated data the AS=3 choice gives slightly better results, when is compared with the relevant results of Fig. 5 and particular with the case of $\sigma=8$ dB. However, the encouragement of SHO (*sht=3* dB) provides a significant reduction, when compared with the AS=1 and AS=2 choice and the case of $\sigma=10$ dB. Fig. 8 illustrates σ_{β} for the network scenarios examined in Fig. 7. According to the illustrated results and the comparison with the relevant results in Fig.6, the choice of AS=3 and the encouragement of SHO provides a significant reduction of σ_{β} and a location insensitive behavior.

Concluding the discussion on the aforementioned results it is worthwhile to mention that as it has been found in similar research works the resource allocation on CDMA networks strongly depends on the propagation conditions, the MS location and the various Radio Resource Management (RRM) settings. Thus, an optimized network performance definitely requires a cross layer approach and prediction models that can incorporate both physical layer and RRM parameters.

VI. CONCLUSION

A theoretical statistical model that provides an estimation of the expected and standard deviation value of power consumption in the downlink direction has been developed for cellular CDMA networks. The proposed model supports the aforementioned calculations taking into account cell selection and handoff settings. In this context, present work contributes to a cross-layer approach, by establishing a theoretical framework, which facilitates performance evaluation and optimization of CDMA networks under specific radio propagation conditions as well as RRM settings. Current work can be extended with future studies in several directions. The most challenging future extension is to provide a joint pdf for power consumption based on the capability to estimate power consumption moments. Furthermore, present work provides estimations on a link level and thus an extension of the model in order to support performance evaluation on a network level is also another interesting research direction. A cross layer design approach aiming to develop an optimized soft handoff algorithm, which will take into account the proposed model's estimations, is another one possible future research topic. Finally, the under consideration numerical results are based on several assumptions, which can be easily rearranged. For example, it would be interesting to produce numerical results by taking into account unbalanced power allocation schemes among the *SHO* links or unequal traffic loads per cell.

APPENDIX I

In the case of 2-way SHO connections, β_{1k} power consumption metric can be expressed in the form of the following function:

$$\beta(X,Y) = \left(\frac{1}{X} + \frac{1}{Y}\right)^{-1} = \frac{XY}{X+Y}$$
(I.1)

Using a Taylor expansion in the neighborhood of $E[X(\underline{\zeta})] = \overline{X}$ and $E[Y(\underline{\zeta})] = \overline{Y}$, where Taylor series terms higher than the second order are omitted, and next taking the average value of this expression we conclude after a few straightforward calculations to:

$$E[\beta(X,Y)] = \beta(\overline{X},\overline{Y}) + E[(X-\overline{X})^2] \frac{\partial^2}{\partial X^2} [\beta(X,Y)]_{Y=\overline{Y}}^{X=\overline{X}} + E[(Y-\overline{Y})^2] \frac{\partial^2}{\partial Y^2} [\beta(X,Y)]_{Y=\overline{Y}}^{X=\overline{X}} + 2E[(X-\overline{X})(Y-\overline{Y})] \frac{\partial^2}{\partial X \partial Y} [\beta(X,Y)]_{Y=\overline{Y}}^{X=\overline{X}}$$
(I.2)

where

$$\frac{\partial^{2}}{\partial X^{2}} \left[\beta(X,Y) \right]_{\substack{Y = \overline{Y} \\ Y = \overline{Y}}}^{X = \overline{X}} = -\frac{2(\overline{Y})^{2}}{\left(\overline{X} + \overline{Y}\right)^{3}}, \frac{\partial^{2}}{\partial Y^{2}} \left[\beta(X,Y) \right]_{\substack{Y = \overline{Y} \\ Y = \overline{Y}}}^{X = \overline{X}} = -\frac{2(\overline{X})^{2}}{\left(\overline{X} + \overline{Y}\right)^{3}}, \frac{\partial^{2}}{\partial X \partial Y} \left[\beta(X,Y) \right]_{\substack{X = \overline{X} \\ Y = \overline{Y}}}^{X = \overline{X}} = \frac{2\overline{X}\overline{Y}}{\left(\overline{X} + \overline{Y}\right)^{3}}$$
(I.3)

By taking the square power of the above mentioned Taylor series expansion and omitting higher order terms, we conclude, after some manipulation, to the following expression regarding $E[\beta^2(X,Y)]$:

where

$$\frac{\partial}{\partial X} \left[\beta(X,Y) \right]_{\substack{Y=\overline{Y}\\Y=\overline{Y}}}^{X=\overline{X}} = \frac{\left(\overline{Y}\right)^2}{\left(\overline{X}+\overline{Y}\right)^2}, \frac{\partial}{\partial Y} \left[\beta(X,Y) \right]_{\substack{Y=\overline{Y}\\Y=\overline{Y}}}^{X=\overline{X}} = \frac{\left(\overline{X}\right)^2}{\left(\overline{X}+\overline{Y}\right)^2}$$
(I.5)

APPENDIX II

In the case of 3-way SHO connections, β_{1kl} power consumption metric can be expressed in the form of the following function:

$$\beta(X,Y,Z) = \left(\frac{1}{X} + \frac{1}{Y} + \frac{1}{Z}\right)^{-1} = \frac{XYZ}{XY + XZ + YZ}$$
(II.1)

Using a Taylor expansion as in Appendix II, we conclude after a few straightforward calculations to:

$$\begin{split} E\left[\beta(X,Y,Z)\right] &= \beta(\overline{X},\overline{Y},\overline{Z}) + E\left[(X-\overline{X})^2\right] \frac{\partial^2}{\partial X^2} \left[\beta(X,Y,Z)\right]_{\substack{Y=\overline{Y}\\Y=\overline{Y}\\Z=\overline{Z}}}^{X=\overline{X}} + E\left[(Y-\overline{Y})^2\right] \frac{\partial^2}{\partial Y^2} \left[\beta(X,Y,Z)\right]_{\substack{Y=\overline{Y}\\Y=\overline{Y}\\Z=\overline{Z}}}^{X=\overline{X}} + 2E\left[(X-\overline{X})(Y-\overline{Y})\right] \frac{\partial^2}{\partial X \partial Y} \left[\beta(X,Y,Z)\right]_{\substack{Y=\overline{Y}\\Y=\overline{Y}\\Z=\overline{Z}}}^{X=\overline{X}} + 2E\left[(X-\overline{X})(Z-\overline{Z})\right] \frac{\partial^2}{\partial X \partial Z} \left[\beta(X,Y,Z)\right]_{\substack{Y=\overline{Y}\\Y=\overline{Y}\\Z=\overline{Z}}}^{X=\overline{X}} + 2E\left[(Y-\overline{Y})(Z-\overline{Z})\right] \frac{\partial^2}{\partial Y \partial Z} \left[\beta(X,Y,Z)\right]_{\substack{Y=\overline{Y}\\Y=\overline{Y}\\Z=\overline{Z}}}^{X=\overline{X}} + 0 \end{split}$$
 (II.2)

where

$$\frac{\partial^{2}}{\partial X^{2}} \left[\beta(X,Y,Z) \right]_{\substack{Y=\overline{Y}\\Z=\overline{Z}}}^{X=\overline{X}} = -\frac{2(\overline{YZ})^{2}(\overline{Y}+\overline{Z})}{(\overline{XY}+\overline{XZ}+\overline{YZ})^{3}}, \frac{\partial^{2}}{\partial Y^{2}} \left[\beta(X,Y,Z) \right]_{\substack{Y=\overline{Y}\\Z=\overline{Z}}}^{X=\overline{X}} = -\frac{2(\overline{XZ})^{2}(\overline{X}+\overline{Z})}{(\overline{XY}+\overline{XZ}+\overline{YZ})^{3}}, \frac{\partial^{2}}{(\overline{XY}+\overline{XZ}+\overline{YZ})^{3}} = -\frac{2(\overline{XY})^{2}(\overline{X}+\overline{Y})}{(\overline{XY}+\overline{XZ}+\overline{YZ})^{3}}$$
(II.3)
$$\frac{\partial^{2}}{\partial Z^{2}} \left[\beta(X,Y,Z) \right]_{\substack{Y=\overline{Y}\\Z=\overline{Z}}}^{X=\overline{X}} = \frac{2\overline{XY}(\overline{Z})^{3}}{(\overline{XY}+\overline{XZ}+\overline{YZ})^{3}}, \frac{\partial^{2}}{\partial X\partial Z} \left[\beta(X,Y,Z) \right]_{\substack{Y=\overline{Y}\\Z=\overline{Z}}}^{X=\overline{X}} = \frac{2\overline{X}(\overline{Y})^{3}\overline{Z}}{(\overline{XY}+\overline{XZ}+\overline{YZ})^{3}} = \frac{2(\overline{X})^{3}\overline{YZ}}{(\overline{XY}+\overline{XZ}+\overline{YZ})^{3}}$$
(II.4)

Using the square power of the Taylor series expansions and omitting higher order terms, we conclude to the following expression regarding $E[\beta^2(X,Y,Z)]$:

$$\begin{split} E\Big[\beta^2(X,Y,Z)\Big] &= \beta^2(\overline{X},\overline{Y},\overline{Z}) + E\Big[(X-\overline{X})^2\Big] \Bigg(\frac{\partial}{\partial X} \big[\beta(X,Y,Z)\big]_{\substack{Y=\overline{Y}\\ Y=\overline{Y}\\ Z=\overline{Z}}}^{X=\overline{X}} \bigg)^2 + \\ &+ E\Big[(Y-\overline{Y})^2\Big] \Bigg(\frac{\partial}{\partial Y} \big[\beta(X,Y,Z)\big]_{\substack{Y=\overline{Y}\\ Z=\overline{Z}}}^{X=\overline{X}} \bigg)^2 + E\Big[(Z-\overline{Z})^2\Big] \Bigg(\frac{\partial}{\partial Z} \big[\beta(X,Y,Z)\big]_{\substack{Y=\overline{Y}\\ Z=\overline{Z}}}^{X=\overline{X}} \bigg)^2 + \\ &+ 2E\Big[(X-\overline{X})(Y-\overline{Y})\Big] \Bigg(\frac{\partial}{\partial X} \big[\beta(X,Y,Z)\big]_{\substack{Y=\overline{Y}\\ Z=\overline{Z}}}^{X=\overline{X}} \bigg) \Bigg(\frac{\partial}{\partial Y} \big[\beta(X,Y,Z)\big]_{\substack{Y=\overline{Y}\\ Z=\overline{Z}}}^{X=\overline{X}} \bigg) \Bigg(\frac{\partial}{\partial Y} \big[\beta(X,Y,Z)\big]_{\substack{Y=\overline{Y}\\ Z=\overline{Z}}}^{X=\overline{X}} \bigg) \Bigg(\frac{\partial}{\partial Y} \big[\beta(X,Y,Z)\big]_{\substack{Y=\overline{Y}\\ Z=\overline{Z}}}^{X=\overline{X}} \bigg) + \\ \end{split}$$

$$+2E\left[(X-\overline{X})(Z-\overline{Z})\right]\left(\frac{\partial}{\partial X}\left[\beta(X,Y,Z)\right]_{Y=\overline{Y}}^{X=\overline{X}}\right)\left(\frac{\partial}{\partial Z}\left[\beta(X,Y,Z)\right]_{Y=\overline{Y}}^{X=\overline{X}}\right)+2E\left[(Y-\overline{Y})(Z-\overline{Z})\right]\left(\frac{\partial}{\partial Y}\left[\beta(X,Y,Z)\right]_{Y=\overline{Y}}^{X=\overline{X}}\right)\left(\frac{\partial}{\partial Z}\left[\beta(X,Y,Z)\right]_{Y=\overline{Y}}^{X=\overline{X}}\right)\left(\frac{\partial}{\partial Z}\left[\beta(X,Y,Z)\right]_{Y=\overline{Y}}^{X=\overline{X}}\right)+2\beta(\overline{X},\overline{Y},\overline{Z})\left\{E\left[\beta(X,Y,Z)\right]-\beta(\overline{X},\overline{Y},\overline{Z})\right\}\right)$$
(II.5)

where

$$\frac{\partial}{\partial X} \left[\beta(X,Y,Z) \right]_{\substack{Y=\overline{Y}\\Z=\overline{Z}}}^{X=\overline{X}} = \frac{\left(\overline{Y}\overline{Z}\right)^2}{\left(\overline{X}\overline{Y} + \overline{X}\overline{Z} + \overline{Y}\overline{Z}\right)^2}, \frac{\partial}{\partial Y} \left[\beta(X,Y,Z) \right]_{\substack{Y=\overline{Y}\\Z=\overline{Z}}}^{X=\overline{X}} = \frac{\left(\overline{X}\overline{Z}\right)^2}{\left(\overline{X}\overline{Y} + \overline{X}\overline{Z} + \overline{Y}\overline{Z}\right)^2}, \frac{\partial}{\partial Y} \left[\beta(X,Y,Z) \right]_{\substack{Y=\overline{Y}\\Z=\overline{Z}}}^{X=\overline{X}} = \frac{\left(\overline{X}\overline{Y}\right)^2}{\left(\overline{X}\overline{Y} + \overline{X}\overline{Z} + \overline{Y}\overline{Z}\right)^2},$$
(II.6)

REFERENCES

- 1. K. S.Gilhousen, I. M. Jacobs, R Padovani, A. J. Viterbi, L. A. Weaver and C. E. Wheatley, "On the capacity of a cellular CDMA system," *IEEE Trans. Veh. Technol.*, vol. 40, pp. 303-312, May 1991.
- J. Viterbi, A.M.Viterbi and K.S. Gilhousen, "Soft Handoff extends CDMA coverage and increase reverse link capacity," *IEEE J. Select. Areas Commun.*, Vol. 4, pp. 1281-1288, Oct. 1994.
- M. Zorzi, "On the analytical computation of the interference statistics with applications to the performance of mobile radio systems," *IEEE Trans. Commun.*, vol. 45, pp. 103-109, Jan. 1997.
- V. V. Veeravalli and A. Sendonaris, "The coverage-capacity tradeoff in cellular CDMA systems," *IEEE Trans. Veh. Technol.*, vol. 48, pp. 1443-1450, Sept. 1999.
- R. Pillay and F. Takawira, "Performance analysis of soft handoff in CDMA cellular networks," *IEEE Trans. Veh. Technol.*, vol. 50, pp. 1507-1517, Nov. 2001.
- H. Jiang and C.H. Davis, "Coverage expansion and capacity improvement from soft handoff for CDMA cellular systems", *IEEE Trans. Wireless Commun.*, vol. 4, pp. 2163-2171, Sep. 2005.
- F. Adeltando, J.Perez-Romero and O. Sallent "An Analytical model for the reverse link of WCDMA systems with repeaters in nonuniform traffic distributions", *IEEE Trans. Veh. Technol.*, vol. 58, pp. 2180-2190, Jun. 2009.
- 8. H. Jo, C. Mun, J. Moon and J. Yook, "Interference mitigation using uplink control for two-tier femtocell networks", *IEEE Trans. Wireless Commun.*, vol. 8, pp. 4906-4910, Oct. 2009.
- 9. C. Lee and R. Steele, "Effect of soft and softer handoffs on CDMA system capacity," *IEEE Trans. Veh. Technol.*, vol. 47, pp. 830-841, Aug. 1998.
- M. Pratesi, F. Santucci, F. Graziosi and M. Ruggieri, "Outage analysis in mobile radio systems with generically correlated log-normal interferers," *IEEE Trans. Commun.*, vol. 48, pp. 381-385, Mar. 2000.
- 11. W. Choi and J. Y. Kim, "Forward-Link Capacity of a DS/CDMA system with mixed multirate sources," *IEEE Trans. Veh. Technol.*, vol. 50, pp. 737-749, May 2001.

- 12. C. Jaeweon, and H. Daehyoung, "Statistical model of downlink interference for the performance evaluation of CDMA Systems," *IEEE Commun. Lett.*, vol. 6, pp. 494-496, Nov. 2002.
- 13. Y. Chen, and L. Cuthbert, "Optimum size of soft handover zone in power-controlled UMTS downlink systems," *IEEE Electronics Lett.*, vol. 38, pp 89 -90, Jan. 2002.
- Y. Chen and L. Cuthbert, "Downlink radio resource optimization in wide-band CDMA systems", *Wirel. Commun. Mob. Comput.*, vol. 3, pp. 735-742, Nov. 2003.
- 15. D. Avidor, N. Hegde and S. Mukherjee, "On the impact of the soft handoff threshold and the maximum size of the active group on resource allocation and outage probability in the UMTS system", *IEEE Trans. Wireless Commun.*, vol. 3, pp. 565-577, Mar. 2004.
- D. Zhao, X. Shen and J. W. Mark, "Soft handoff and connection reliability in cellular CDMA downlinks", *IEEE Trans. Wireless Commun.*, vol. 5, pp. 354-365, Feb. 2006.
- J. Koo, Y. Han and J. Kim, "Handoff effect on CDMA forward link capacity", *IEEE Trans. Wireless Commun.*, vol. 5, pp. 262-269, Feb. 2006.
- D. Li and V.K. Prabhu, "Effects of the BS power and soft handoff on the outage and capacity in the forward link of an SIR-based power-controlled CDMA system", *IEEE Trans. Wireless Commun.*, vol. 5, pp. 1987-1992, Aug. 2006.
- 19. Viterbi, A. (1995). CDMA: Principles of Spread Spectrum Communication. Reading, MA: Addison-Wesley, pp. 218-227.
- S. S. Rizvi, A. Riasat and K. M. Elleithy, "A quantitative analysis of handover time at MAC layer for wireless mobile networks," *Int. J. Wireless & Mobile Networks (IJWMN)*, vol. 1, no 2, Nov. 2009.
- 21. C-C Lin, K. Sandrasegaran, H. A. M. Ramli and R. Basukala, "Optimized performance evaluation of LTE hard handover algorithm with average RSRP constraint," *Int. J. Wireless & Mobile Networks (IJWMN)*, vol. 3, no 2, April 2011.

AS=1 $\theta = 15^{\circ}, a = 3, \sigma = 8, cst = 1$		r=0.6R _{max}	r=0.7R _{max}	r=0.8R _{max}	r=0.9 _{max} R	r=1.0R _{max}
Theoretical Model	$\overline{\beta}$	0.0035164	0.0043695	0.0051464	0.0058282	0.0064095
	σ_{eta}	0.0032682	0.0037155	0.0040348	0.0042499	0.0043742
Numerical Model	$\overline{\beta}$	0.0035124	0.0043708	0.0051283	0.0057727	0.0064118
	σ_{eta}	0.0032512	0.0036875	0.0040272	0.0041949	0.0043510

Table I. Theoretical vs Numerical Simulation Estimations for AS=1

Table II. Theoretical vs Numerical Simulation Estimations for AS=2

AS=2 $\theta=30^{\circ}, a=3, \sigma=8, cst=1,$ sht=3		r=0.6R _{max}	r=0.7R _{max}	r=0.8R _{max}	r=0.9R _{max}	r=1.0R _{max}
Theoretical Model	$\overline{\beta}$	0.0031774	0.0036789	0.0040796	0.0043946	0.0046417
	σ_{eta}	0.0017504	0.0018292	0.0018618	0.0018691	0.0018788
Numerical Model	$\overline{\beta}$	0.0031854	0.0036904	0.0040845	0.0044148	0.0046605
	σ_{eta}	0.0017671	0.0018521	0.0018910	0.0019045	0.0019193

AS=3 $\theta=0^{\circ}, a=4, \sigma=10, cst=1, sht=3$		r=0.6R _{max}	r=0.7R _{max}	r=0.8R _{max}	r=0.9R _{max}	r=1.0R _{max}
Theoretical Model	$\overline{\beta}$	0.0016295	0.0019904	0.0022905	0.0025476	0.0027399
	σ_{eta}	0.0010969	0.0012158	0.0012493	0.0012537	0.0012392
Numerical Model	$\overline{\beta}$	0.0016487	0.0020319	0.0023516	0.0026368	0.0028613
	σ_{eta}	0.0011215	0.0012532	0.0013089	0.0013289	0.0013308

Table III. Theoretical vs Numerical Simulation Estimations for AS=3

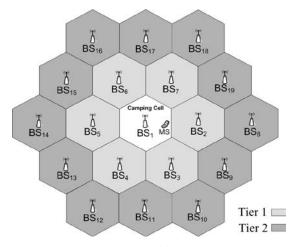


Fig. 1. The considered cellular network

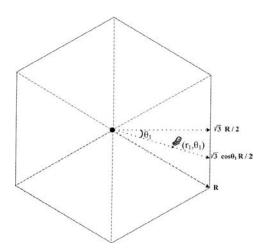


Fig. 2. The cell geometry and the spatial coordinates

r, θ.

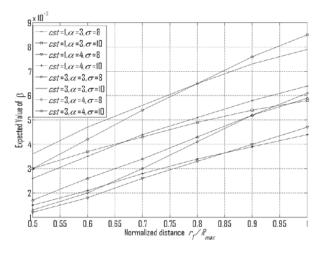


Fig 3. Expected value of power consumption versus normalized distance r_1/R_{max} (AS=1 and θ =15°)

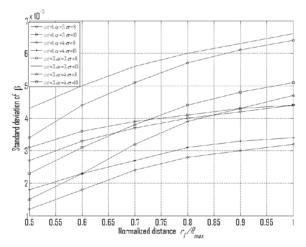


Fig 4. Standard deviation of power consumption versus normalized distance r_1/R_{max} (AS=1 and θ =15°)

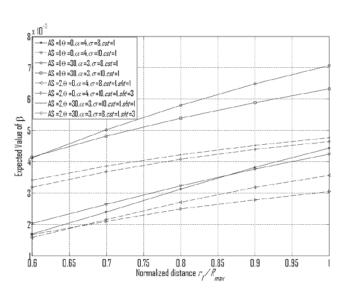


Fig 5. Expected value of power consumption versus normalized distance r_1/R_{max} (AS=1, 2).

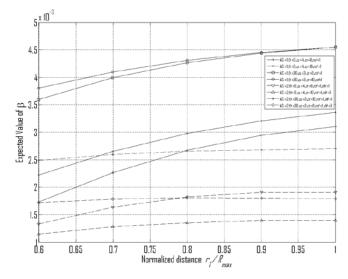


Fig 6. Standard deviation of power consumption versus normalized distance r_1/R_{max} (AS=1, 2).

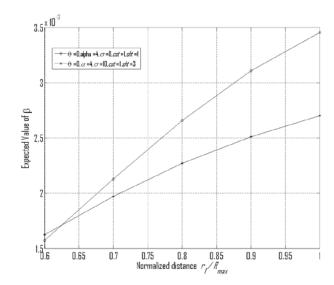


Fig 7. Expected value of power consumption versus normalized distance r_1/R_{max} (AS=3).

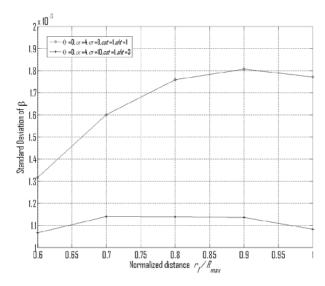


Fig 8. Standard deviation of power consumption versus normalized distance r_1/R_{max} (AS=3).