Dielectric function of $(Zn_xCd_{1-x})_3P_2$ alloy system in the region of direct optical transitions

D.M. Stepanchikov¹, S.V. Shutov²

¹*Kherson national technical university, department of general and applied physics, research laboratory of the theory of solids, 24, Berislavske shosse, 73008 Kherson, Ukraine, e-mail: step 75@mail.ru*

²V.Lashkaryov Institute of Semiconductor Physics, NAS of Ukraine, 41, prospect Nauky, 03028 Kyiv, Ukraine

The band structure of $(Zn_xCd_{1-x})_3P_2$ alloy system is considered within the framework of Kildal's band model. Frequency dependencies of real and imaginary parts of dielectric function are received and analyzed in terms of direct band to band transitions. Theoretical calculations were performed for light polarized both parallel and perpendicular to the *c*- axis of the crystal. In calculations the selection rules for optical transitions were applied. The frequency dependence of real part of dielectric function is described by a maximum in $hv \approx (1,2\div1,5)E_g$ energy region. In high energy region $hv \gg E_g$ the imaginary part of dielectric function has a plateau. Longitudinal dielectric function is less than the transverse dielectric function for all compositions *x* of $(Zn_xCd_{1-x})_3P_2$ alloy system both for real and for imaginary parts. When turning from Zn_3P_2 to Cd_3P_2 the reduction of dielectric function values is occurs.

Key words: one-ax crystals, Kildal's band model, cadmium phosphide, zinc phosphide, dielectric function

I. Introduction

 Zn_3P_2 and Cd_3P_2 form a continuous series of substitution $(Zn_xCd_{1-x})_3P_2$ solid solutions, which possess to the tetragonal unit cell described by P4₂/nmc symmetry (space symmetry group D_{4h}^{15}) and belong to the group of $A_3^{II}B_2^{V}$ compounds. The $(Zn_xCd_{1-x})_3P_2$ solid solutions are characterized by a direct fundamental energy gap in the range from 0,53 eV (for Cd_3P_2) to 1,51 eV (for Zn_3P_2) with 300 K [1,2]. Therefore, they are drawing particularly strong attention as materials, which will make it possible to produce highly efficient solar cells, sensors, IR lasers, energy converters, ultrasonic multipliers, Li-ion batteries and the like at low cost [3-9].

Possibility of producing of the simple and reliable blue light emitting diodes, electromagnetic radiation amplifiers in optical fiber communication systems, devices with use nonlinear optical effects in the region of absorption edges are perspective practical applications of Cd_3P_2 nanocrystals. Nanoparticles of Cd_3P_2 which are estimated to be ~1,5-4 nm in diameter, are characterized by a very strong quantum size effects. It is due to the large excitonic diameter of Cd_3P_2 (360 Å) in comparison with GaAs (233 Å), InP (216 Å), CdSe (60 Å), CdS (47 Å), and therefore fluorescence of Cd_3P_2 nanoparticles are stronger [10,11].

Zinc phosphide is used at direct fabrication of hierarchical nanotube/nanowire heterostructures with controlled morphologies, crystallography, and surface architectures. The hierarchical Zn_3P_2/ZnS one-dimensional nanotube/nanowire heterostructure may be considered as example [12]. Zn_3P_2 nanotubes with outer diameters of 100÷200 nm and wall thickness of ~10, 20 and 45 nm, show emissions centered at about 491, 711 and 796 nm respectively [13]. Optoelectronic devices fabricated using single crystalline branched zinc phosphide nanowires demonstrate a high sensitivity and rapid response to impinging light and it offers a great potential for a high efficient spatial resolved photon detector [14]. Study and practical application of the

bicrystalline Zn_3P_2 and Cd_3P_2 nanobelts, which were synthesized at recent time, is a new perspective way [34].

However, compared with the significant progress in bulk and low-dimensional II-VI and III-V semiconductors, research on II-V semiconductors has been lingering far behind due to the lack of appropriate and generalized synthetic methodologies. Now this problem of producing II-V compound semiconductors (including nanoscales) has been substantially decided. Therefore, theoretical studies of the features of band structure of II-V materials once again become an urgent problem. The considering a new characteristics of semiconductors such as size effects, layered crystalline structure, extreme anisotropy, exciton effects are requisite because of fast progress of nanotechnologies [15]. The one-ax symmetry and layered crystalline structure of II-V semiconductors both provide for high anisotropy of physical properties. So, knowledge of behavior of dielectric function in the region of the direct interband transitions and its anisotropy (polarization dependences) are very important. Moreover, the like studies for Cd₃P₂ as experimental so and theoretical both for author are not known. The investigations of the IR reflection spectra of Zn₃P₂ single crystals in $e_p \perp c$ polarization conditions are carried out and value of $\varepsilon_{\infty \perp}$ is received in [16]. Measurements of reflectivity, absorption and refraction spectra of Zn₃P₂ on polarized radiation were executed in [17,18]. Studies of dielectric function of Cd₃P₂ in IR region [19,20] and the other optical parameters for Cd₃P₂ and Zn_3P_2 [2,3,21] were executed on unpolarized light only. While for intermediate compositions of (Zn_xCd_1) $_x)_3P_2$ alloy systems the polarized studies of optical parameters are not known. Absorptivity of $(Zn_xCd_{1-x})_3P_3$ solid solutions with x=0.66, 0.75, 0.91, and 1.0 has been measured in [22]. And photoluminescence spectra of electron beam evaporated $(Zn_xCd_{1-x})_3P_3$ thin films with x=0, 0.2, 0.4, 0.5, and 1 has been recorded in [2].

Dielectric function is connected with other important parameters of the semiconductor such as absorption coefficient, reflection coefficient, refractive index, conductivity. Besides, the dielectric function values powerfully influences upon values of the exciton binding energy. In low dimensionality systems the exciton effects are very strong and appear to be of interest both from practical and theoretical viewpoints. So, the high temperature displaying of exciton effects is not eliminated even into bulk Zn_3P_2 crystals [15]. Therefore, the knowledge of polarization dependencies of dielectric function in the optical transitions region is very needed for correct calculation of exciton binding energy. Since such studies practically are absent, study of this problem is actual and necessary. This paper presents a theoretical study of the polarization dependencies of dielectric function of $(Zn_xCd_{1-x})_3P_2$ alloy systems with different values *x* in the region of direct optical transitions. The generalized Kildal's band model [15,23] is used for calculations. The received results are analyzed with famous experimental data.

II. Band structure

The effective Hamiltonian for D_{4h}^{15} space modifications of $A_3^{II}B_2^{V}$ semiconductors nearby the point Γ and within quasicubic approximation of Kildal's band model may be written as [23]:

$$H_{k} = \begin{pmatrix} H_{11} & H_{12} \\ H_{12}^{+} & H_{22} \end{pmatrix}$$
(1)

here

$$H_{11} = \begin{pmatrix} E_g & 0 & i\eta^{-2}Pk_z & 0\\ 0 & E_g & 0 & i\eta^{-2}Pk_z\\ -i\eta^{-2}Pk_z & 0 & -\delta - \Delta/3 & 0\\ 0 & -i\eta^{-2}Pk_z & 0 & -\delta - \Delta/3 \end{pmatrix};$$

$$H_{22} = \begin{pmatrix} -2\Delta/3 & 0 & 0\\ 0 & -2\Delta/3 & 0 & 0\\ 0 & 0 & 0 & 0\\ 0 & 0 & 0 & 0 \end{pmatrix}; \quad H_{12} = \begin{pmatrix} 0 & iPk_- & 0 & iPk_+\\ -iPk_+ & 0 & iPk_- & 0\\ \sqrt{2}\Delta/3 & 0 & 0 & 0\\ 0 & \sqrt{2}\Delta/3 & 0 & 0 \end{pmatrix}$$
(2)

Thereto: (E_g, Δ, P) – are three well-known Kane's parameters, i.e. the energy gap, the spin-splitting parameter and the matrix element of impulse respectively; δ – is the parameter of the crystal field; η – is the scalar factor taking into account the tetragonal deformation of the lattice; $k_{\pm} = (1/\sqrt{2})(k_x \pm ik_y)$.

By diagonalization of Hamiltonian (1) we get a following secular equation:

$$(k_x^2 + k_y^2) P^2 f_1(E) + k_z^2 P^2 f_2(E) - \Gamma(E) = 0$$
(3)

where energy polynomials $\Gamma(E)$, $f_1(E)$, $f_2(E)$ are given by relations:

$$\Gamma(E) = E\left(\left(E - E_g\right)\left(\left(E + \frac{2\Delta}{3}\right)\left(E + \delta + \frac{\Delta}{3}\right) - \frac{2\Delta^2}{9\eta^2}\right)\right)$$
(4)

$$f_1(E) = \left(E + \frac{\Delta}{3}\right) \left(E + \delta + \frac{\Delta}{3}\right) - \frac{\Delta^2}{9\eta^2}$$
(5)

$$f_2(E) = E\left(E + \frac{2\Delta}{3}\right)\eta^{-4} \tag{6}$$

Dispersion equation (3) has four non-identical solutions, each with double spin degeneration. These solutions are describing the conductivity band (c), the heavy holes band (hh), the light holes (lh) and the spinorbital split bands (so), respectively (see figure 1). In addition, the equation (3) is a particular case of second order equation, describing a surface of the rotation around polar z- axis in the k- space. Therefore, transversal and longitudinal effective masses associate themselves with two semi-axes of this surface [15,24]:

$$m_{\perp}^{*} = \frac{\hbar^{2}\Gamma(E)}{2(E-E_{0})P^{2}f_{1}(E)} = \frac{E\hbar^{2}(E-E_{g})((3(E+\delta)+\Delta)(3E+2\Delta)\eta^{2}-2\Delta^{2})}{2P^{2}(E-E_{0})((3E+\Delta)(3(E+\delta)+\Delta)\eta^{2}-\Delta^{2})}$$
(7)

$$= \frac{\hbar^2 \Gamma(E)}{2(E-E)R^2 f(E)} = \frac{\hbar^2 \eta^2 (E-E_g) ((3(E+\delta)+\Delta)(3E+2\Delta)\eta^2 - 2\Delta^2)}{6R^2 (E-E)(2E+2\Delta)}$$
(8)

$$m_{\parallel}^{*} = \frac{n \Gamma(E)}{2(E - E_{0})P^{2}f_{2}(E)} = \frac{n \eta (E - E_{g})(3(E + 0) + \Delta(3E + 2\Delta)\eta - 2\Delta)}{6P^{2}(E - E_{0})(3E + 2\Delta)}$$
(8)

where E_0 – is the energy of bands extremum in Γ (k = 0) point [15]

$$E_0^c = E_g; E_0^{hh} = 0; E_0^{ih,so} = -\frac{3\eta(\delta + \Delta) \mp \sqrt{9\delta^2 \eta^2 - 6\delta\Delta \eta^2 + \Delta^2(8 + \eta^2)}}{6\eta}$$
(9)

In the last equation the sign "-"and "+" correspond to lh- band and so- band, respectively. The top of the hhband is selected as the zero energy coordinates.

The band parameters value depending on composition x of $(Zn_xCd_{1-x})_3P_2$ alloy systems are shown in table 1. Regrettably, in literary sources the values of full set of band parameters are available for Zn₃P₂ and $Cd_{3}P_{2}$ only. Using values of band gap for $Cd_{3}P_{2}$ [25], $Zn_{3}P_{2}$ [17] and $(Zn_{x}Cd_{1-x})_{3}P_{2}$ with x = 0,2; 0,4; 0,5; 0,8[2] we have got a following exponential equation for function of $E_g(x)$:

$$E_g(x) = 0.53 + 1.25x - 1.46x^2 + 2.21x^3 + 0.82x^4 - 1.84x^5$$
(10)

Scalar factor $\eta = c/(a\sqrt{2})$ (*a*,*b* – are the lattice parameters) for Cd₃P₂ and Zn₃P₂ has nearly equal values and so it was considered as constant for (Zn_xCd_{1-x}) ₃P₂ alloy systems. The composition dependencies for other band parameters i.e. Δ , P and δ were accepted as linear, similar to following function

$$A(x) = A(Zn_3P_2)x + A(Cd_3P_2)(1-x)$$
(11)

Undoped Zn_3P_2 displays *p*- type conductivity with characteristic charge concentration about $10^{15} \div 10^{16}$ cm⁻³, while at another end of series Cd₃P₂ is the degenerated *n*- type semiconductor with characteristic charge concentration about 10^{17} ÷ 10^{18} cm⁻³. Data about type of conductivity in the intermediate solutions of the $(Zn_xCd_{1-x})_3P_2$ alloy system are not available. Therefore, we suppose that the crossover p- to n- type is in the solutions with x=0.5. Until x>0.5 prevail the p- type conductivity, and with x<0.5 prevail the n- type conductivity. Using such assumptions we have got a following nonlinear equation for composition dependence of Fermi level $\varepsilon_F(x)$:

$$\varepsilon_F(x) = \varepsilon_F(Cd_3P_2) + Bx - Cx^2 \tag{12}$$

where B = 0.15 eV, C = 0.54 eV. The Fermi level values for different compositions x of $(Zn_xCd_{1-x})_3P_2$ solid solutions are shown in table 1.

x	E_g , eV	Δ, eV	$P, 10^{-10} \text{ eV} \cdot \text{m}$	δ, eV	η	$\mathcal{E}_{F}, \mathrm{eV}^{*}$
0	0,53 [25]	0,150 [26]	7,2 [27]	0,023 [9]	0,99	0,59 [25]
0,2	0,74 [2]	0,142	6,7	0,024	0,99	0,60
0,4	0,94 [2]	0,134	6,2	0,025	0,99	0,56
0,5	1,06 [2]	0,130	5,95	0,026	0,99	0,53
0,6	1,19	0,126	5,7	0,027	0,99	0,49
0,8	1,46 [2]	0,118	5,2	0,029	0,99	0,36
1	1,51 [17]	0,110 [18]	4,7 [28]	0,03 [18]	0,99	0,2 [29]

The main band parameters of $(Zn_xCd_{1-x})_3P_2$ alloy system

Table 1

^{*}The top of the heavy holes band is selected as the zero counting of Fermi level value.

III. Selection rules for optical transitions

In the D_{4h}^{15} space group, the states of *X* and *Y* symmetry transform according to Γ_5^- representations and the states of *Z* symmetry according to the Γ_2^- representation. Owing to the spin-orbit interaction, the Γ_5^- state will split into a Γ_7^+ and Γ_7^- whereas the Γ_2^- state becomes Γ_7^- . The lowest conduction band in quasi-cubic approximation Γ_1 will transform as Γ_6^+ (fig.1).

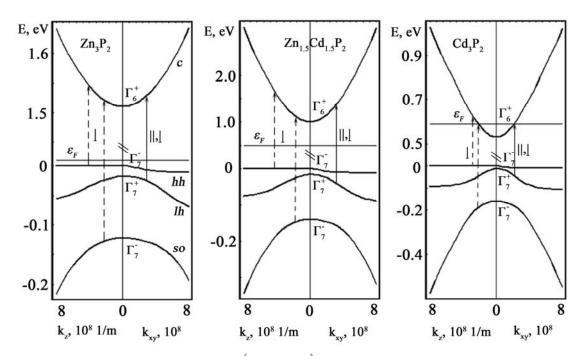


Fig.1. Energy band structure of $(Zn_xCd_{1-x})_3P_2$ alloy system for x = 1; 0,5; 0 near the Γ point at 300 K. Arrows denotes "allowed" optical transitions for two different light polarization directions.

Knowledge of the selection rules is necessary for interpretations of the optical measurements. In same cases interband transitions can be "forbidden". Furthermore, in the physical system, which has low symmetry, the selection rules can depend on the polarization of light. In the case of the D_{4h}^{15} space group, the perturbation operator for direct optical transitions transforms as Γ_5^- for the light polarized perpendicular to

the main optical crystalline axis $(e_p \perp c)$ and as Γ_2^- for light polarized parallel to the main optical crystalline axis $(e_p \parallel c)$. Thus, the selection rules for $(Zn_xCd_{1-x})_3P_2$ semiconductors depend on the polarization direction of the light. By using the characters of the representation of the elements of D_{4h}^{15} space group, the respective transition rules for "allowed" optical transitions in Γ point may be obtained [18]:

$$\Gamma_{i}^{\pm} \to \Gamma_{j}^{\pm}, \quad \text{for } e_{p} \perp c \text{ and } e_{p} \parallel c$$

$$\Gamma_{i}^{\pm} \to \Gamma_{i}^{\mp}, \quad \text{for } e_{p} \perp c$$
(13)

So, the optical transition between light holes and conduction bands is "allowed" for all polarization directions of the light, whereas the optical transitions from heavy holes and spin-orbit split bands to conduction band are "allowed" for the light polarized perpendicular $(e_p \perp c)$ to the main crystalline axis only (fig.1). For an "allowed" optical transition the oscillator strength may be determined as [31]

$$F_{cv} = \frac{2|\langle c|ep|v\rangle|^2}{\mu_{cv}(E_c - E_v)}$$
(14)

where $|\langle c|ep|v\rangle|^2$ – is the electrical dipole matrix element (probability of interband transition), $\mu_{cv} = m_c^* m_v^* / (m_c^* + m_v^*)$ – is the reduced effective mass (m_c^*, m_v^* – are the effective masses for conduction and valence bands respectively), E_c, E_v – are the energies of conduction and valence bands respectively.

For "forbidden" optical transition the electrical dipole matrix element is a zero in band extreme point only $|\langle c|ep|v\rangle|^2|_{k=0} = 0$, but it not mean that the optical absorption does not occurs. In this case is necessary to consider possibility of nonzero values of the electrical dipole matrix element near the k = 0 point. By distributing the electrical dipole matrix element in Taylor series we get a following expression [31]

$$\left|\left\langle c|ep|v\right\rangle\right|^{2} = \left|\frac{d}{dk}\left\langle c|ep|v\right\rangle\right|^{2}k^{2} + O\left(k^{4}\right)$$
(15)

Therefore, in conditions of "forbidden" optical transition the oscillator strength is necessary to consider with electrical dipole matrix element, determined as (15).

The calculated values of oscillator strength for the interband optical transitions in $(Zn_xCd_{1-x})_3P_2$ alloy system are given in table 2.

IV. Dielectric function

When the relaxations frequency of the carriers in comparison with photon frequency is negligible quantity, the interband contribution to real part of dielectric function with spherical coordinates (k, θ, φ) has a such form [30,31]

$$\varepsilon_{r}(\omega) = 1 + \frac{2e^{2}}{4\pi\varepsilon_{0}\pi^{2}} \sum_{j} \int_{0}^{\infty} \int_{0}^{2\pi\pi} \frac{(f_{vj} - f_{c})F_{cvj}|v_{cvj}|^{2}k^{2}\sin\theta}{(E_{c} - E_{vj})(E_{c} - E_{vj})^{2} - (\hbar\omega)^{2}} d\theta d\varphi dk$$
(16)

The interband contribution to imaginary part of dielectric function in this case is [31,32]

$$\varepsilon_{i}(\omega) = \frac{\pi e^{2}\hbar^{2}}{2(2\pi)^{3}\varepsilon_{0}} \sum_{j} \int_{0}^{\infty} \int_{0}^{2\pi\pi} \int_{0}^{\infty} \frac{(f_{vj} - f_{c})F_{cvj}k^{2}\sin\theta}{\mu_{cv}(E_{c} - E_{vj})} \delta(E_{c} - E_{vj} - \hbar\omega) d\theta d\varphi dk$$
(17)

where *j* – is the number of valence band, ε_0 – is the electric constant, *e* – is the elementary charge, $f_{c,v}$, v_{cv} – are the Fermi-Dirac function and velocity of charges, which are defined as follows

$$f_{c,v} = \frac{1}{\exp\left(\frac{E_{c,v} - \varepsilon_F}{k_0 T}\right)}$$
(18)

$$\nu_{cv} = \frac{\partial E_c}{\partial k} - \frac{\partial E_v}{\partial k}$$
(19)

The integral on wave vector for real part of dielectric function (16) has a logarithmic break up on top limit. However, the main contribution to integral derives from $E_g \le E \le E_{at}$ energy region. So, with logarithmic accuracy the integral must be truncate on k_m value, which corresponds to atomic energy E_{at} [30]. In our calculations there was accepted $E_{at} \approx 4$ eV for Zn_3P_2 and $E_{at} \approx 17$ eV for Cd_3P_2 [1,35]. The values of wave vector k_m , corresponding to E_{at} are presented in table 2. The composition dependency of the wave vector k_m is accepted linear like to equation (11).

Table 2

				P	$(\Sigma \Pi_X C \mathbf{u}_{1-X})_{31/2}$		
x		$hh \rightarrow c$	$lh \rightarrow c$	$so \rightarrow c$	$k_m, 10^{10} \text{ m}^{-1}$	$\mathcal{E}_{r\perp}/\mathcal{E}_{r\parallel}^{**)}$	$\mathcal{E}_{i\perp}/\mathcal{E}_{i\parallel}^{+)}$
0	$\mu_{\perp}^{*)}$	0,09	0,05	0,06	2,40	11,35 7,31	1,85 1,02
	μ_{\parallel}	0,17	0,12	0,07			
	$F_{cv\perp}$	0,39	0,35	0,26			
	$F_{cv\parallel}$	1,9.10-3	0,79	8,6·10 ⁻²			
0,2	$\mu_{\!\perp}$	0,14	0,08	0,09	2,06	11,76 8,23	1,98 1,12
	μ_{\parallel}	0,25	0,18	0,11			
	$F_{cv\perp}$	0,37	0,35	0,28			
	$F_{cv\parallel}$	1,2.10-3	0,74	3,7.10-2			
0,4	$\mu_{\!\perp}$	0,20	0,12	0,13	1,72	12,56 9,49	2,14 1,25
	μ_{\parallel}	0,35	0,25	0,16			
0,4	$F_{cv\perp}$	0,36	0,36	0,29			
	$F_{cv\parallel}$	6,6.10-4	0,70	1,0.10-2			
0,5	μ_{\perp}	0,25	0,15	0,16	1,55	13,08 10,23	2,22 1,32
	μ_{\parallel}	0,42	0,29	0,20			
0,5	$F_{cv\perp}$	0,36	0,33	0,29			
	$F_{cv\parallel}$	4,4.10-4	0,62	$3,7.10^{-3}$			
0,6	μ_{\perp}	0,30	0,19	0,20	1,38	13,64 11,08	2,31 1,39
	μ_{\parallel}	0,50	0,35	0,25			
	$F_{cv\perp}$	0,36	0,32	0,30			
	$F_{cv\parallel}$	2,8.10-4	0,59	8,9·10 ⁻⁴			
	$\mu_{\!\perp}$	0,43	0,27	0,28	1,04	13,75 11,73	2,52 1,60
0,8	μ_{\parallel}	0,72	0,49	0,37			
	$F_{cv\perp}$	0,35	0,38	0,31			
	$F_{cv\parallel}$	1,1.10-4	0,77	2,7.10-5			
1	$\mu_{\!\perp}$	0,55	0,35	0,36	0,70	13,82 12,06	2,76 1,82
	μ_{\parallel}	0,91	0,60	0,49			
1	$F_{cv\perp}$	0,35	0,40	0,33			
	$F_{cv\parallel}$	6,9·10 ⁻⁵	0,85	1,5.10-5			

The interband and dielectric parameters of	$f(Zn_xCd_{1-x})_3P_2$ alloy system
--	-------------------------------------

*) The values of the effective masses are expressed in free electron mass; **) The maximum value of real part of dielectric function; +) The value of imaginary part of dielectric function on a plateau at $hv \gg E_g$.

With axial symmetry and characteristics of δ -function the equations (16,17) may be a simplified to following forms

$$\varepsilon_{r}(\omega) = 1 + \frac{4e^{2}}{\varepsilon_{0}\pi^{2}} \sum_{j} \int_{0}^{k_{m}\pi/2} \frac{(f_{vj} - f_{c})F_{cvj}|v_{cvj}|^{2}k^{2}\sin\theta}{(E_{c} - E_{vj})(E_{c} - E_{vj})^{2} - (\hbar\omega)^{2}} d\theta dk$$
(20)

$$\varepsilon_{i}(\omega) = \frac{e^{2}\hbar^{2}}{2\pi\varepsilon_{0}} \sum_{j} \int_{0}^{\pi/2} \frac{(f_{vj} - f_{c})F_{cvj}k^{2}\sin\theta}{\mu_{cv}(E_{c} - E_{vj})|\upsilon_{cvj}|} d\theta$$

$$\tag{21}$$

Here the spin degeneration of each band is taken into account (the degeneration factor is 2).

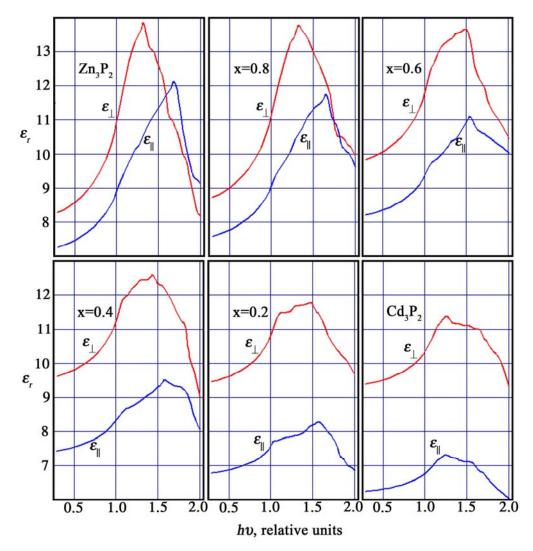


Fig.2. The real part of dielectric function in region of optical transitions for $(Zn_xCd_{1-x})_3P_2$ alloy system vs photon energy (in units of the band gap E_g) at T = 300 K.

V. Results and discussion

The generalized Kildal's band model allows defining the polarization dependencies of dielectric function. By substituting in equations (14,18-21) the effective masses and band energies along corresponding directions in the crystal we get the longitudinal and transverse dielectric functions of the considering

semiconductors. In addition, the intraband transitions were neglected. The results of our calculations for $(Zn_xCd_{1-x})_3P_2$ alloy system are presented in table 2 and on fig.2,3.

The existence of maximum in $hv \approx (1,2\div1,5)E_g$ energy region for real part of dielectric function was found (fig.2). When turning from Zn₃P₂ to Cd₃P₂ the reduction of values of this maximum is occurs (table 2). Longitudinal real dielectric function is less than the transverse real dielectric function for all compositions *x* of (Zn_xCd_{1-x})₃P₂ alloy system.

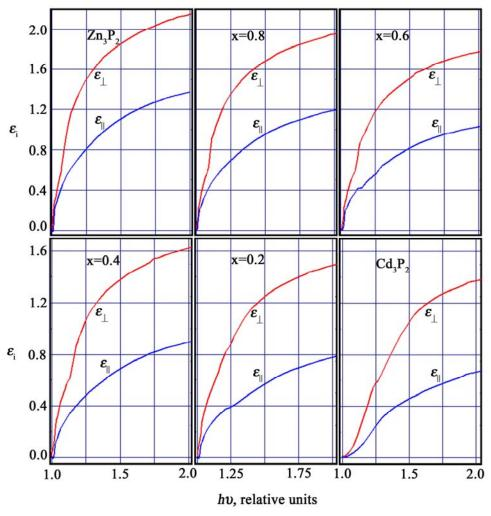


Fig.3. The imaginary part of dielectric function in region of optical transitions for $(Zn_xCd_{1-x})_3P_2$ alloy system vs photon energy (in units of the band gap E_g) at T = 300 K.

Comparison of available experimental data with our theoretical results testifies to an acceptable correlation between them. From infrared and far-infrared reflectivity measurements are available following values of optical constant ε_{∞} : for Cd₃P₂ ε_{∞} =14 [20], for Zn₃P₂ ε_{∞} =10,9 [21], $\varepsilon_{\infty\perp}$ =15,13 [16]. The measurements of reflectance spectra over a very large range (0,083 $\leq hv \leq 21$ eV) of photon energy are displaying location of the maximum of real part of dielectric function of Cd₃P₂ at energy region ~1,5*E*_g, and value of maximum about 16 [35]. Calculation of values of the optical constant via refractive index $\varepsilon_{\infty} = n_{\infty}^2$ gives following results: for Cd₃P₂ $n = 3,6 \Rightarrow \varepsilon_{\infty} = 12,96$ [25], for Zn₃P₂ $n \approx 4,4 \Rightarrow \varepsilon_{\infty} \approx 19,36$ [36]. It is necessary to note, that the dielectric function ε_{∞} may be considered as the sum of two separate contributions: the electronic contribution, which analyzed in this work and the phonon contribution. In the high frequency

region the phonon contribution is proportionate to ω_{TO}^2 / ω^2 (where ω_{TO} – is the frequency of TO phonon). In our case the photon frequencies ω are larger than phonon frequencies ω_{TO} . So the phonon contribution to the dielectric function may be neglected in our work.

The monotonous growth at the beginning of interband transitions (fig.3) and the run-out on plateau in high energy region ($hv \gg E_g$) is existing for the imaginary part of dielectric function. The linear dependence of the electronic spectrum of (Zn_xCd_{1-x})₃P₂ alloy system in high energy region ($hv \gg E_g$) is the cause of this plateau. Such behavior of imaginary part of the dielectric function is exists for InN and A₂B₆ semiconductors for instance [30].

The existence of plateau on frequency dependence of imaginary part of dielectric function is confirmed by experimental data for Cd₃P₂: in the energy region $hv \approx (20 \div 30)E_g$ is received $\varepsilon_i \approx 1,3 \div 1,8$ [35]. Calculation of imaginary part of dielectric function via experimental values of refractive index *n* and extinction coefficient *k* ($\varepsilon_i = 2nk$) gives following results for Zn₃P₂: $\varepsilon_i \approx 2,03$; ($n \approx 4,05$; $k \approx 0,25$; $hv \approx 2$ eV) [36], $\varepsilon_i \approx 1,48$; ($n \approx 3,9$; $k \approx 0,19$; $hv \approx 2,02$ eV) [21].

Absorption coefficient is defined by the dielectric functions as [32]

$$\alpha(\omega) = \frac{\omega}{c} \sqrt{2\left(\sqrt{\varepsilon_i^2(\omega) + \varepsilon_r^2(\omega)} - \varepsilon_r(\omega)\right)}$$
(22)

where c – is the light velocity.

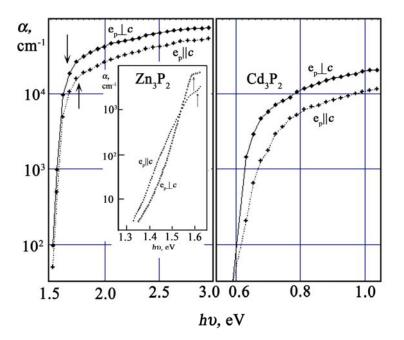


Fig.4. Fundamental absorption edges of Zn_3P_2 and Cd_3P_2 single crystals calculated for polarized light at T = 300K. The insert shows the experimental absorption edge of Zn_3P_2 [18]. Arrows denote the regions of good coincidence of experimental and theoretical data.

The stronger values of transverse dielectric function in comparison with longitudinal dielectric function are confirmed by experimental values of absorption coefficient of Zn_3P_2 . Absorption for $e_p \perp c$ in the range $hv \geq E_g$ is a few times stronger than for $e_p \parallel c$ (see insert on fig.4) [17,18]. For direct interband transitions, one expects no absorption below the energy gap, but in practice on account of the Colomb interaction one usually finds a near-exponentially increasing absorption edge fulfilling the well-known Urbach rule (see

 $hv < E_g$ energy region on insert on fig.4). It was noticed that below the energy gap the experimental absorption for $e_p \perp c$ is less than for $e_p \parallel c$. Regrettably, the like experimental studies for the other members of $(Zn_xCd_{1-x})_3P_2$ alloy system are not known. The calculated absorption spectra near the fundamental edge for Zn_3P_2 and Cd_3P_2 crystals are presented in fig.4. The Colomb interaction, which gives a broadening of the absorption edge, was neglected in our calculations.

VI. Conclusions

In summary, we would like to lay down the following conclusions:

- 1. The dielectric function of $(Zn_xCd_{1-x})_3P_2$ alloy system in optical transitions region has been theoretically established in the framework of Kildal's band model. The possible dependency of band parameters from composition *x* is offered. In calculations, the selection rules for optical transitions were applied. In addition, the phonon contributions to the dielectric function were neglected. Our theoretical results well correlate with available experimental data.
- 2. The integral on wave vector for real part of dielectric function (16) has a logarithmic break up on the top limit and therefore must be truncate on k_m value, which corresponds to atomic energy E_{at} . Accuracy of the choice of k_m value is a vastly influenced upon final result. Accordingly, the k_m value must be is clearly motivated theoretically; otherwise, it must be used as a fitting parameter.
- 3. Appreciable anisotropy for the dielectric functions and absorption spectrums within the direct interband optical transitions was found. Longitudinal dielectric function is less than the transverse dielectric function for all compositions x of $(Zn_xCd_{1-x})_3P_2$ alloy system both for real and for imaginary parts. Distinction between longitudinal and transverse dielectric functions is stronger for Cd_3P_2 .
- 4. When turning from Zn_3P_2 to Cd_3P_2 the reduction of dielectric function values at same photon energy is occurs. The frequency dependence of real part of dielectric function is described by a few peaks with maximum in $hv \approx (1,2\div1,5)E_g$ energy region. In high energy region $hv \gg E_g$ the imaginary part of dielectric function has a plateau. It is caused by linear dependence of the electronic spectrum of $(Zn_xCd_{1-x})_3P_2$ alloy system in high energy region.
- 5. The calculated absorption coefficient for Zn_3P_2 in the energy range $hv \ge E_g$ well coincide with experimental data for both light polarization directions. It testifies of rationality of source hypothesis in our theoretical calculations.

VII. References

- K. Sieranski, J. Szatkowski, J. Misiewicz, Semiempirical tight-binding band structure of II₃V₂ Semiconductors: Cd₃P₂, Zn₃P₂, Cd₃As₂ and Zn₃As₂// *Phys. Rev. B.* **50**(11), p.7331-7337 (1994).
- A. Nayak, D. Rao, Photoluminescence spectra of Zn₃P₂-Cd₃P₂ thin films // *Appl. Phys. Lett.* 63(5), p.592-593 (1993).
- 3. S. Radautsan, E. Arushanov, A. Nateprov, G. Chuiko, *Cadmium arsenide and cadmium phosphide*. Chisinau, 1976 (in Russian).
- V. Lazarev, V. Greenberg, V. Rymiantsev, Semiconductor compounds of A^{II}B^V group, Nauka, Moscow (1978) (in Russian).

- J. Misiewicz, L. Bryja, K. Jezierski, Zn₃P₂ a new material for optoelectronic devices // *Microelectron. J.* 25, p.23-28 (1994).
- S. Hava, Polycrystalline Zn₃P₂ Schottky photodiode: vacuum surface effects // J. Appl. Phys. 78(4), p.2808-2810 (1995).
- R. Eichberge, A. Eychmuller, M. Giersig, Preparation and photo physics of strongly luminescing Cd₃P₂ quantum dots // *J. Phys. Chem.* 100(30), p.12467-12471 (1996).
- 8. J. Dove, H. Russell, J. Kim, Light Amplification by a Cd₃P₂ cylinder fiber // *Proc. SPIE, Optical devices for fiber communication II.* **4216**, p.62-66 (2001).
- D. Stepanchikov, S. Shutov, Cadmium phosphide as a new material for infrared converter // SPQEO 9(4), p.40-44 (2006).
- 10. M. Green, P. O'Brien, The synthesis of cadmium phosphide nanoparticles using cadmium diorganophosphide precursors // *J. Mater. Chem.* **9**, p.243-247 (1999).
- 11. X. Zhao, J. Shi, B. Hu, L. Zhang, Z. Hua, Confinement of Cd₃P₂ nanoparticles inside ordered pore channels in mesoporous silica // *J. Mater. Chem.* **13**, p.399-403 (2003).
- 12. G. Shen, C. Ye, D. Goldberg, Structure and cathodoluminescence of hierarchical Zn₃P₂/ZnS nanotube/nanowire heterostructures // *Appl. Phys. Let.* **90**, p.90-92 (2007).
- G. Shen, Y. Bando, D. Goldberg, Single-crystalline nanotubes of II₃-V₂ semiconductors // Angewandte Chemie Int. Ed. 45(45), p.7568-7572 (2006).
- 14. R. Yang, Y. Chueh, J. Morber, et all, Single-crystalline branched zinc phosphide nanostructures: synthesis, properties, and optoelectronic devices // *Nano Letters* **7**(2). p.269-275 (2006).
- D. Stepanchikov, G. Chuiko, Excitons into one-axis crystals of zinc phosphide (Zn₃P₂) // Condensed Matter Physics. 12(2), p.239-248 (2009).
- 16. E. Venger, Yu. Pasechnik, K. Shportko, et all, The model of the dielectric permittivity of Zn₃P₂ and ZnGeP₂ single crystals in the region of residual beams // *Visnyk Lviv. Univ.* **41**, p. 29-35 (2008) (in Ukrainian).
- 17. J. Pawlikowski, Comments on Zn₃P₂ band structure // J. Appl. Phys. 53(5), p.3639-3642 (1982).
- 18. J. Misiewicz, Inter-band transitions in Zn₃P₂ // J. Phys.: Condens. Matter. 2, p.2053-2072 (1990).
- M. Gelten, C. van Es, Intrinsic phonon parameters of Cd₃P₂ // J. Phys. C: Solid State Phys. 17, p.3721-3728 (1984).
- 20. M. Gelten, C. van Es, Far infrared optical properties of Cd₃P₂ and Cd₃As₂ // *Physics of narrow gap semiconductors*. **152**, p.167-171 (1982).
- 21. E. Fagen, Optical properties of Zn₃P₂ // J. Appl. Phys. 50(10), p.6505-6515 (1979).
- J. Pawlikowski, Optical band gap of Cd₃P₂-Zn₃P₂ semiconductor solid solutions // J. Phys. C: Solid State Phys. 18, p.5605-5616 (1985).

- 23. G. Chuiko, O. Dvornik, V. Ivchenko, Generalized dispersion law for 4mm symmetry ordering crystals // *Ukr. Phys. J.* **45**(10), p.1188-1192 (2000).
- 24. A. Davidov, Physics of solids, Nauka, Moscow (1976) (in Russian).
- 25. M. Gelten, A. van Lieshout, C. van Es, F. Blom, Optical properties of Cd₃P₂ // *J. Phys. C: Solid State Phys.* **11**, p.227-237 (1978).
- 26. J. Cisowski, Level ordering in II₃-V₂ semiconducting compounds // *Phys. Stat. Sol. B.* **111**, p.289-293 (1982).
- 27. G. Chuiko, N. Chuiko, The band structure of Zn₃P₂ and Zn₃As₂ at the center of the Brillouin zone // *Fizika, Tekhnika Poluprovodnikov.* **15**(5), p.1208-1209 (1981) (in Russian).
- 28. J. Pawlikowski, Absorption edge of Zn₃P₂ // Phys. Rev. B. 26(8), p.4711-4713 (1982).
- 29. N. Mirowska, J. Misiewicz, Defect-related transitions in Zn₃P₂ studied by means of photovoltaic effect spectroscopy // *Semicond. Sci. Technol.* **7**, p.1332-1336 (1992).
- L. Falkovsky, Features of dielectric function of InN in the region of direct optical transitions // Pisma v JETP. 89(5), p.274-278 (2009) (in Russian).
- 31. P. Yu, M. Cardona, Semiconductor physics, Moscow, 2002 (in Russian).
- V. Ivchenko, A. Sergeev, V. Elnik, N. Chuiko, Absorption edge of cadmium arsenide // PCSS. 4(4), p.673-680 (2003).
- J. Andrzejewski, J. Misiewicz, Energy band structure of Zn₃P₂-type semiconductors: analysis of the crystal structure simplifications and energy band calculations // *Phys. Stat. Sol. B.* 227(2), p.515-540 (2001).
- 34. G. Shen, P. Chen, Y. Bando, D. Goldberg, C. Zhou, Bicrystalline Zn₃P₂ and Cd₃P₂ nanobelts and their electronic transport properties // *Chem. Mater.* **20**, p. 7319-7323 (2008).
- M. Zivitz, J. Stevenson, Optical properties of the Cd₃As₂-Cd₃P₂ semiconductor alloy system // *Phys. Rev. B.* 10(6), p.2457-2468 (1974).
- 36. A. Weber, P. Sutter, H. von Kanel, Optical, electrical, and photoelectrical properties of sputtered thin amorphous Zn₃P₂ films // J. Appl. Phys. 75(11), p.7448-7455 (1994).