N ear-C om plete Teleportation of a Superposed C oherent State

Yong Wook Cheong, Hyunjae Kim, and Hai-Woong Lee

Department of Physics, Korea Advanced Institute of Science and Technology, Daejeon 305-701, Korea

(D ated: M arch 29, 2024)

The four Bell-type entangled coherent states, j ij i j ij i and j ij i j ij i, can be discrim inated with a high probability using only linear optical means, as long as j j is not too sm all. B ased on this observation, we propose a simple scheme to alm ost completely teleport a superposed coherent state. The nonunitary transform ation, that is required to complete the teleportation, can be achieved by embedding the receiver's eld state in a larger H ilbert space consisting of the eld and a single atom and perform ing a unitary transform ation on this H ilbert space.

Since its rst proposal[1], a large number of theoretical and experimental investigations have shown that teleportation of superposed polarization states[2], superposed one particle and vacuum states[3], and continuousvariable light states[4] can be accomplished. The major obstacle to a demonstration of a complete teleportation for discrete systems with 100% success probability is that a clear distinction of four Bell states, a necessary requirement for a success-guaranteed teleportation, is not possible with linear optical means[5]. A linough this obstacle can in principle be overcome by various means such as exploiting feedback from detectors, em – ploying additional degrees of freedom or utilizing non– linear optical interactions[6], its experimental realization seems di cult[7].

Quantum teleportation of a superposed coherent state (known as the Schrodinger cat state), a superposition of two nonorthogonal coherent states with opposite phases, has also been studied in the past [8]. Theoretical investigations have revealed that an interesting feature that characterizes teleportation of a superposed coherent state is that the four \quasi-Bell states", four Bell-type entangled coherent states [9], can be distinguished with a probability approaching unity using only linear optical devices. The main purpose of this work is to propose a simple scheme that can perform a near-complete teleportation of a superposed coherent state with the success probability and delity of nearly 100%. The scheme uses linear optics except in the state transform ation process that needs to be carried out in the nal stage of the teleportation, where an additional system, an atom, is brought in contact with the eld and the subsequent atom - eld interaction is utilized.

It should be emphasized that, while the teleportation scheme for continuous-variable light states (in which a 100% success probability can in principle be achieved through idealhom odyne detection [4]) is designed to teleport the quadrature amplitudes of a light eld, our scheme takes a discrete system with the coherent states of opposite phases, j i and j i, as the two basis states for a qubit. An input state for the continuous-variable teleportation is typically a coherent state, whereas for our teleportation scheme it is a superposed coherent state.

The scheme we propose is identical to the standard

linear-optical teleportation scheme, except that Bob's station needs to be equipped with an additional system, i.e., a single atom trapped in a cavity, to perform a state transform ation, as described later. At the source station, the entangled coherent state

$$ji_{AB} = N(ji_{A}j i_{B} j i_{A}j i_{B})$$
 (1)

is generated, where A and B refer to the waves that are sent to Alice and Bob, respectively, and N (= $1 = \frac{2(1 e^{4j j^2})}{2(1 e^{4j j^2})}$) is the norm alization constant. At A lice's station the wave A is combined via a 50/50 beam splitter with another wave C that contains an unknown superposed coherent state to be teleported,

$$ji_c = xji_c + yj i_c$$
 (2)

where the unknown coe cients x and y satisfy the normalization condition $_{\rm C}$ h ji $_{\rm C}$ = 1. The state ji $_{\rm AB}$ ji $_{\rm C}$ is transformed, by the action of the beam splitter, into the state ji $_{\rm EFB}$,

$$ji_{EFB} = \frac{N}{2}f \quad \mathcal{D}_{\frac{1}{2}} \left(\begin{array}{ccc} p \\ 2 \end{array} \right) = \frac{P}{2}f \quad \mathcal{D}_{\frac{1}{2}} \left(\begin{array}{ccc} p \\ 2 \end{array} \right) = \frac{P}{2}F \quad p \\ \mathcal{D}_{\frac{1}{2}} \left(\begin{array}{ccc} p \\ 2 \end{array} \right) = \frac{P}{2}F \quad p \\ \mathcal{D}_{\frac{1}{2}} \left(\begin{array}{ccc} p \\ 2 \end{array} \right) = \frac{P}{2}F \quad p \\ \mathcal{D}_{\frac{1}{2}} \left(\begin{array}{ccc} p \\ 2 \end{array} \right) = \frac{P}{2}F \quad p \\ \mathcal{D}_{\frac{1}{2}} \left(\begin{array}{ccc} p \\ 2 \end{array} \right) = \frac{P}{2}F \quad p \\ \mathcal{D}_{\frac{1}{2}} \left(\begin{array}{ccc} p \\ 2 \end{array} \right) = \frac{P}{2}F \quad p \\ \mathcal{D}_{\frac{1}{2}} \left(\begin{array}{ccc} p \\ 2 \end{array} \right) = \frac{P}{2}F \quad p \\ \mathcal{D}_{\frac{1}{2}} \left(\begin{array}{ccc} p \\ 2 \end{array} \right) = \frac{P}{2}F \quad p \\ \mathcal{D}_{\frac{1}{2}} \left(\begin{array}{ccc} p \\ 2 \end{array} \right) = \frac{P}{2}F \quad p \\ \mathcal{D}_{\frac{1}{2}} \left(\begin{array}{ccc} p \\ 2 \end{array} \right) = \frac{P}{2}F \quad p \\ \mathcal{D}_{\frac{1}{2}} \left(\begin{array}{ccc} p \\ 2 \end{array} \right) = \frac{P}{2}F \quad p \\ \mathcal{D}_{\frac{1}{2}} \left(\begin{array}{ccc} p \\ 2 \end{array} \right) = \frac{P}{2}F \quad p \\ \mathcal{D}_{\frac{1}{2}} \left(\begin{array}{ccc} p \\ 2 \end{array} \right) = \frac{P}{2}F \quad p \\ \mathcal{D}_{\frac{1}{2}} \left(\begin{array}{ccc} p \\ 2 \end{array} \right) = \frac{P}{2}F \quad p \\ \mathcal{D}_{\frac{1}{2}} \left(\begin{array}{ccc} p \\ 2 \end{array} \right) = \frac{P}{2}F \quad p \\ \mathcal{D}_{\frac{1}{2}} \left(\begin{array}{ccc} p \\ 2 \end{array} \right) = \frac{P}{2}F \quad p \\ \mathcal{D}_{\frac{1}{2}} \left(\begin{array}{ccc} p \\ 2 \end{array} \right) = \frac{P}{2}F \quad p \\ \mathcal{D}_{\frac{1}{2}} \left(\begin{array}{ccc} p \\ 2 \end{array} \right) = \frac{P}{2}F \quad p \\ \mathcal{D}_{\frac{1}{2}} \left(\begin{array}{ccc} p \\ 2 \end{array} \right) = \frac{P}{2}F \quad p \\ \mathcal{D}_{\frac{1}{2}} \left(\begin{array}{ccc} p \\ 2 \end{array} \right) = \frac{P}{2}F \quad p \\ \mathcal{D}_{\frac{1}{2}} \left(\begin{array}{ccc} p \\ 2 \end{array} \right) = \frac{P}{2}F \quad p \\ \mathcal{D}_{\frac{1}{2}} \left(\begin{array}{ccc} p \\ 2 \end{array} \right) = \frac{P}{2}F \quad p \\ \mathcal{D}_{\frac{1}{2}} \left(\begin{array}{ccc} p \\ 2 \end{array} \right) = \frac{P}{2}F \quad p \\ \mathcal{D}_{\frac{1}{2}} \left(\begin{array}{ccc} p \\ 2 \end{array} \right) = \frac{P}{2}F \quad p \\ \mathcal{D}_{\frac{1}{2}} \left(\begin{array}{ccc} p \\ 2 \end{array} \right) = \frac{P}{2}F \quad p \\ \mathcal{D}_{\frac{1}{2}} \left(\begin{array}{ccc} p \\ 2 \end{array} \right) = \frac{P}{2}F \quad p \\ \mathcal{D}_{\frac{1}{2}} \left(\begin{array}{ccc} p \\ 2 \end{array} \right) = \frac{P}{2}F \quad p \\ \mathcal{D}_{\frac{1}{2}} \left(\begin{array}{ccc} p \\ 2 \end{array} \right) = \frac{P}{2}F \quad p \\ \mathcal{D}_{\frac{1}{2}} \left(\begin{array}{ccc} p \\ 2 \end{array} \right) = \frac{P}{2}F \quad p \\ \mathcal{D}_{\frac{1}{2}F \ p \\ \mathcal{D}_{\frac{1}{2}F \quad p \\ \mathcal{D}_{\frac{1}{2}F \quad p \\ \mathcal{D}_{\frac{1}{2}F \quad p \\ \mathcal{D}_{\frac{1}{2}F \ p \\ \mathcal{D}_{\frac{1}{2}F \$$

where E and F denote the waves that exit through the two output ports of the beam splitter, which lead to the detectors D_E and D_F, respectively. Eq.(3) indicates that, as has already been noted [8], the four \quasi-B ell states", (jij i j iji) and (jiji j ij i), can be distinguished by observing which detector, D_E or D_F, m easures an odd or even number of photons and which detects no photon. The only indistinguishable case is when both detectors detect no photon, in which case no distinction can be made between (jij i+ j iji) and (jiji+ j ij i). The probability that Alice's Bell measurement fails is then given by P_F = $\frac{1}{2}$ hO_{$\frac{1}{2}$} hO_{$\frac{1}{2}$}

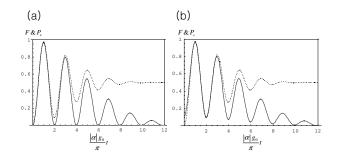


FIG.1: The delity F (solid curve) of Eq.(5) and the excitation probability P_e (dotted curve) as a function of time for the case = 5 and (a)x = y = $\frac{p}{2(1+e^{-50})}$, (b)x = $\frac{p}{2y} = q$ $\frac{q}{\frac{p^2}{3+2^p 2e^{-50}}}$.

easily be calculated to be

$$P_{\rm F} = P_{\rm F} (x; y) = \frac{e^{2j j^2}}{1 + e^{2j j^2}} j x + y j^2$$
(4)

This is negligible for su ciently large j j.

After being inform ed of A lice's Bell measurem ent result, Bob needs to perform an appropriate transform ation on the eld state B to complete the teleportation. The di culty arises when either of the two detectors m easures a nonzero even num ber of photons, because then a nonunitary transform ation is needed. This nonunitary transform ation can be accomplished approxin ately by applying a unitary transform ation that displaces the state by an appropriate am ount[10], or probabilistically by perform ing teleportation repeatedly with entangled ancilla photons until the desired transform ation is reached [11]. W e show below that one can perform the required nonunitary transform ation successfully with a high probability by bringing an additional system , a single atom trapped in a cavity, in contact with the eld to be transform ed and utilizing the interaction between the eld and the atom .

Let us consider the case when D etector D_E detects no photon and D $_{\rm F}\,$ m easures a nonzero even number of photons. The transform ation needed is M (x j i yj i)) (xji+yj i), where M is the normalization constant $M = P \frac{1}{2(jxf+jyf)}$). In order to achieve this transform ation, we allow the eld to interact with a single two-level atom prepared in its lower level jgi. W e assume that the atom ic transition between the upper level jei and the low er level jei is resonant with the eld frequency. The state of the system, atom + eld, at the initialtime, t= 0, is j (t= 0) i= M igi (x j i y j i). The state at a later time t > 0 is given, under the rotating wave approximation, by the solution of the Jaynes-Cummings model, provided that spontaneous emission and the cavity decay can be neglected. W e then obtain, for the delity of the eld state at time twith respect to

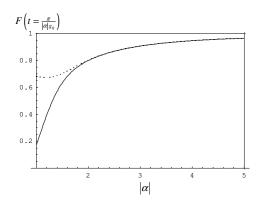


FIG.2: The delity F (t = $\frac{1}{j \cdot j_{2}}$) as a function of j j for the case x = y = $\frac{p}{\frac{1}{2(1+e^{-2j})^2}}$ (solid curve) and for the case x = y = $\frac{p}{\frac{1}{2(1-e^{-2j})^2}}$ (dotted curve)

the desired state (x j i + y j i),

$$F(x;y) = (x h j + y h j) (x j i + y j i) = \frac{1}{2} \frac{p^{2} j^{2}}{p^{2}}$$

$$f_{j} \frac{j^{2} j^{n}}{n!} (jx_{j}^{2} j_{j}^{2} + 2(1)^{n} i Im (xy)) \cos(\frac{p^{2} n g_{0} t}{2})^{2}$$

$$+ j \frac{x^{2}}{p^{2}} \frac{j^{2} j^{2n+1}}{n!(n+1)!} jx + (1)^{n} y_{j}^{2} \sin(\frac{p^{2} n + 1}{2})^{2} jg(5)$$

is the reduced density operator of the eld at where timet, and g_0 is the single-photon R abifrequency. The delity F(x;y) depends upon x and y as well as and t. In Figs. 1 (a) and 1 (b), we show the delity F we computed as a function of time for the case = $\frac{5}{2}$ and for $x = \frac{y}{2} = \frac{1}{\frac{p^2}{2(1+e^{-50})}}$, $\frac{p^1}{2}$, and $x = \frac{p}{2} = \frac{1}{2} = \frac{p^2}{\frac{p^2}{2e^{-50}}}$, $\frac{p^2}{\frac{2}{3}}$ along with the probability P_e at time t that the atom is found in its upper level jei. It is seen that F and Pe show sim ilartem poralbehavior. The tim e at which F takes on the largest value is given roughly by t' $\frac{1}{1}$, as long as j j is not too sm all(j j & 3). F ig 2 shows F (t = $\frac{1}{j + j_0}$), the delity F at t = $\frac{1}{1}$, as a function of for the case $x = y = \frac{1}{2(1+e^{-2j})^2}$ (when ji_c is the even coherent state) and for the case $x = y = p \frac{1}{2(1 e^{-2j f^2})}$ (when ${\rm ji}_{\rm c}$ is the odd coherent state). It is seen that , as ${\rm jj}$ becomes larger, the delity at $t = \frac{1}{1 + \mu_0}$ becomes close to unity. We note that the delity F (t = $\frac{1}{1}$ in $\frac{1}{2}$) varies slow ly with respect to x and y for j j& 1. For example, the plot for F (t = $\frac{1}{j \cdot y_0}$) for the case x = $p = \frac{p}{2y} = \frac{q}{\frac{1}{3 \cdot 2^{p} \cdot \frac{2}{2e^{-50}}}}$ and for the case x = $p = \frac{p}{2y} = \frac{q}{\frac{1}{3 \cdot 2^{p} \cdot \frac{2}{2e^{-50}}}}$ is almost indistinquishable from Fig 2. It should be remarked that, when we x the values of , x and y and follow the time variation of the delity F, the maximum value F_{max} occurs at the time very close to but not exactly equal to $\frac{1}{1}$ in $\frac{1}{1}$ Thus, the actual maximum value F_{max} of the delity is

slightly greater than the value F (t = $\frac{1}{j \ jy_0}$) that Fig2 indicates. The di erence, how ever, is negligibly small if j j& 3. One can conclude that, as long as j j is not too small(j j& 3), the transformation of the eld state from M (x j i y j i) to (x j i+y j i) can be achieved with high delity by allowing the eld to interact with a single two-level atom in its lower level and waiting for a time of $\frac{1}{j \ jy_0}$ (i.e. waiting until the atom is excited). At this instant, if one wishes, one can measure the state of the atom, decoupling the atom from the eld, and con m that the atom has indeed been excited.

W hen D etector D $_{\rm E}$ m easures a nonzero even number of photons and D etector D $_{\rm F}$ detects no photon, B ob needs to rst apply the unitary transformation ($1)^{a^{\vee}a}$ to the eld state and then allow the eld to interact with a single atom as described above.

We remark that, as our analysis of the atom - eld interaction neglects spontaneous emission and the cavity decay, the successful operation of our scheme requires a setting in which coherent atom - eld interaction dom - inates dissipation. Speci cally, it requires ng_0 , and ng_0 n, where n (= j f) is the average photon number in the eld, the spontaneous decay rate of the atom, and the cavity eld decay rate. We bring attention to the factor n on the right hand side of the second inequality, which arises because the superposed coherent state interacting with an atom in a cavity decoheres fast into a statistical mixture in time

1=n [12, 13]. Because of this factor, strong coherent elds cannot be used in our scheme. As an example, let us take the experim ental param eters, $\frac{g_0}{2} = 47$ K H z, $_{sp} = \frac{1}{2} = 30 \text{m s}$, $_c = \frac{1}{2} = 1 \text{m s}$, quoted in a recent cavity quantum electrodynam ics (ged) experiment with circular Rydberg states of rubidium atoms in a millimeter wave superconducting high-nesse cavity [14]. The rst inequality is easily satis ed, but the second inequality go 300, i.e., n 10°. If we takes requires n $\frac{g_0}{2}$ = 32M H z, $\frac{1}{2}$ = 2:6M H z, $\frac{1}{2}$ = 4M H z from an experim ent [15] conducted in the near-infrared regim e with cesium atom strapped in a far-o -resonance trap, the rst inequality requires n 0:081,ie.,n 0:066, g₀ and the second requires $n \frac{p_{-90}}{n} = 8$, i.e., n 64.

We now wish to calculate the average delity of the entire teleportation process. $_{P}^{The}$ average delity F_{ave} can be de ned as $F_{ave} = \sum_{i=1}^{5} P_i(x;y)F_i(x;y)$, where $P_1;P_2;P_3;P_4$ and P_5 represent, respectively, the probability that the number of photons measured by detectors (D_E, D_F) are (0,odd), (odd,0), (0,nonzeroeven), (nonzero-even,0), and (0,0); F_i denotes the delity of the eld state B with respect to the original state of Eq.(2), obtained after an appropriate transform ation perform ed according to the result of A lice's B ell measurem ent; and the bar on the right-hand-side indicates averaging over the unknown coe cients x and y. It is clear that $P_1 = P_2 = \frac{1}{4}P_5 = P_F(x;y)$ (see

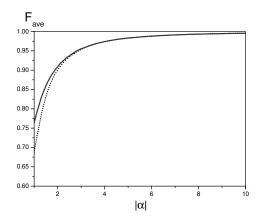


FIG.3: The average delity F_{ave} as a function of j j. The solid and dotted curves represent F_{ave} computed using, for the value of $F_3 = F_4$, the actual maximum value F_{max} and the value of the delity at $t = \frac{1}{j \frac{jy_0}{2}}$, respectively.

Eq.(4)), $P_3 = P_4 = \frac{1}{4} - \frac{1}{2}P_F(x;y)$, $F_1 = F_2 = 1$, and $F_3 = F_4 = F_{max}(x;y)$, where the actual maximum value $F_{max}(x;y)$ of the delity of Eq.(5) can be replaced by F(x;y) at time $t = \frac{1}{jj_{0}}$ if jj is su ciently large. We can also calculate easily F_5 and obtain $F_5 = \frac{1 e^{-2j j^2}}{2}$ jx y_j^2 . In order to perform averaging over x and y, it is convenient to express the state ji_c of Eq.(2) in orthonorm al bases. We choose to express it in terms of even and odd coherent states j_ei and $j_oi[16]$ as $ji_c = \sin \frac{1}{2} j_e i_c + \cos \frac{1}{2}e^i j_o i_c$. The probabilities P_i and the delities F_i can be expressed as a function of and $P_i(;)$ and $F_i(;)$, and the averaging can then be performed according to $F_{ave} = \frac{P_0}{0} d_0 \sin d_{i=1}^{2} P_i(;)F_i(;)$.

In Fig.3, we show the average delity F_{ave} , as a function of , that we computed using the Monte-Carlo method, where the solid and dotted curves are obtained by using the actual maximum value ${\tt F}_{m\,ax}$ and F (t = $\frac{1}{1}$ in $\frac{1}{1}$), respectively, for the value of the delity $F_3 = F_4 = F(x;y)$. Compared with the standard linear optical scheme of teleporting a superposed polarization state, where a beam splitter and two polarizing beam splitters are used for Bell-state measurements, in which case the average delity is given by $\frac{5}{6}$ (W hen the Bellstate m easurem ent is successful, which occurs with the probability of 1=2, the delity is 1. W hen it is not, which also occurs with the probability of 1=2, the maximum possible delity averaged over the unknown coe cients after a bit- ip operation by Bob is 2=3, being equivalent to the case when A lice and B ob are connected only by a classical channel [17]. The average delity is thus given by $\frac{1}{2}$ $1 + \frac{1}{2}$ $\frac{2}{3} = \frac{5}{6}$), the present case yields a higher average delity for jj& 1:33. If j j is not too small, the average delity is close to unity (for example, $F_{ave} = 0.955$ at j j = 3), and for reasonably large j j F_{ave} can be regarded to be practically equal to 1.

F inally, we remark on the issue concerning experim ental realization of our proposed scheme. The scheme requires generation and manipulation of the entangled coherent state, and photodetection that distinguishes between even and odd photons, all of which are highly dem anding experim entally. There have, how ever, been suggestions and proposals that would help to overcom e the di culties. The entangled coherent state of Eq.(1) can be generated by illum inating a 50/50 beam splitter with a superposed coherent state through one of the input ports. The superposed coherent state can in turn be generated by exploiting nonlinear interaction between a coherent state eld and atom s[13, 18], or by means of a conditional measurement on a beam splitter[19]. D iscrim inating even to odd photons requires in principle detectors with single photon resolution that can distinguish between n and (n + 1) photons. V isible light photon counters have recently been constructed that can distinguish between no photon and a single photon with the quantum e ciency exceeding 70% [20], and that can distinguish between a single photon and two photons with the quantum e ciency of 47% [21]. Using such counters in an arrangem ent of detector cascades [22] or N-ports [23], it is in principle possible to distinguish between n and (n + 1) photons. It has also been suggested that n and (n + 1) photons can be distinguished by utilizing homodyne detection looking at the imaginary quadrature [11], or by coupling the eld to a two-level atom through nonlinear interaction [24].

In conclusion we have shown that a near-complete teleportation of a superposed coherent state is possible using only a linear-optical scheme and an atom - eld interaction. The average delity of the proposed scheme exceeds that of the standard linear-optical scheme for teleporting a superposed polarization state, as long as j j& 1:33.

ACKNOW LEDGMENT

This research was supported by K orea R esearch Foundation G rant (K R F-2002-070-C 00029). W e w ish to thank D rs. J. K in and B A. N guyen of K IAS and P rofessor M S.K in and D r. H. Jeong of Q ueens U niversity, B elfast for helpful discussions.

- [2] D. Bouwmeester, et al., Nature 390, 575 (1997);
 D.Boschi, et al., Phys. Rev. Lett. 80, 1121 (1998).
- [3] H W .Lee, and J.K im, Phys. Rev. A 63, 012305 (2000);
 E.Lom bardi, et al., Phys. Rev. Lett. 88, 070402 (2002);
 S.G iacom ini, et al., Phys. Rev. A 66, 030302 (R) (2002).
- [4] L.Vaidman, Phys. Rev. A 49, 1473 (1994); S.L.Braunstein and H.J.Kimble, Phys. Rev. Lett. 80, 869 (1998);
 A.Furusawa, et al., Science 282, 707 (1998).
- [5] N.Lutkenhaus, et al, Phys. Rev. A. 59, 3295 (1999).
- [6] E.Knill, et al, Nature, 409, 46 (2001); P.G.Kwiat, and H.Weinfurter, Phys.Rev.A.58, R2623 (1998); L.Vaidman, and N.Yoran, Phys.Rev.A.59, 116 (1999); M.O. Scully, et al., Phys.Rev.Lett. 83, 4433 (1999); E.DelRe, et al., Phys.Rev.Lett.84, 2989 (2000); D.Vitali, et al., Phys.Rev.Lett.85, 445 (2000); M.G.A.Paris, et al., Phys.Lett.A.273, 153 (2000); S.P.W albom, et al., quant-ph/0307212.
- [7] Y.H.Kim, et al, Phys. Rev. Lett. 86, 1370 (2001).
- [8] X. Wang, Phys. Rev. A 64, 022302 (2001); S.J. van Enk and O. Hirota, Phys. Rev. A 64, 022313 (2001);
 O. Hirota, et al., quant-ph/0101096; H. Jeong, et al., Phys. Rev. A 64, 052308 (2001); Y. Zheng, et al., J. Opt.B Quantum Sem iclass.Opt.5, 29 (2003); N B.An, PhysRev. A 68, 022321 (2003).
- [9] B.C. Sanders, Phys. Rev. A 45, 6811 (1992).
- [10] H. Jeong, and M. S. K im, quant-ph/0109077.
- [11] T.C.Ralph, et al., quant-ph/0306004.
- [12] D F.W alls, and G J.M ilburn, Phys. Rev. A 31, 2403 (1985).
- [13] M.Brune, et al., Phys. Rev. Lett. 77, 4887 (1996).
- [14] JM.Raimond, et al, Rev.Mod.Phys. 73, 565 (2001).
- [15] J.Ye, et al, Phys.Rev.Lett. 83, 4987 (1999).
- [16] V.V. Dodonov, et al, Physica 72, 597 (1974); Y.Xia, and G.Guo, Phys. Lett. A 136, 281 (1989).
- [17] S. Popescu, Phys. Rev. Lett. 72, 797 (1994); S. M assar and S. Popescu, Phys. Rev. Lett. 74, 1259 (1995).
- [18] B.Yurke and D.Stoler, Phys. Rev. Lett 57, 13 (1986);
 M.Brune, et al., Phys. Rev. A 45, 5193 (1992).
- [19] M. Dakna, et al., Phys. Rev. A 55, 3184 (1997).
- [20] P.G. Kwiat, et al., Phys. Rev. A 48, R867 (1993);
 S.Takeuch, et al, Appl. Phys. Lett. 74, 1063 (1999).
- [21] J.K im, et al, Appl. Phys. Lett. 74, 902 (1999).
- [22] S. Song, et al, Phys. Rev. A 41, R 5261 (1990); P. Kok, and S.L. Braunstein, Phys. Rev. A 63, 033812 (2001).
- [23] M.Reck, et al, Phys.Rev.Lett. 73, 58 (1994).
- [24] B.Yurke and D.Stoler, Phys. Rev. A 35, 4846 (1987);
 B.Yurke and D.Stoler, Phys. Rev. Lett. 79, 4941 (1997);
 C.C.Gerry, Phys. Rev. A 61, 043811 (2000).

[1] C H.Bennett, et al, Phys. Rev. Lett. 70, 1895 (1993).