Stochastic island generation and in uence on the e ective transport in stochastic magnetic elds

M.V lad^{1;2}, F.Spineanu^{1;2}, J.H.M isguich², and R.Balescu³ ¹National Institute for Laser, Plasm a and Radiation Physics, Association Euratom -NASTI (MER),

P.O.BoxMG-36, Magurele, Bucharest, Romania

²A ssociation Euratom -C E A . sur la Fusion, CEA/D SM /D RFC, C E A .-C adarache, F-13108 Saint-Paul-lez-D urance, France ³A ssociation Euratom -E tat Belge sur la Fusion, U niversite Libre de Bruxelles, CP 231, C am pus P laine B oulevard du Triom phe, 1050 Bruxelles, Belgium (D ecem ber 23, 2021)

The transport of collisional particles in stochastic magnetic elds is studied using the decorrelation trajectory method. The nonlinear elect of stochastic generation of magnetic island by magnetic line trapping is considered together with particle collisions. The running dilusion coel cient is determined for arbitrary values of the statistical parameters of the stochastic magnetic eld and of the collisional velocity. The elect of the stochastic magnetic islands is analyzed. PACS numbers: 52.35 Ra, 52.25 Fi, 05.40-a, 02.50-r

I. IN TRODUCTION

The problem of test particle di usion in stochastic magnetic elds was studied by many authors [1]-[13] and important progress was obtained. However, the general solution was not yet found. Particle trajectories in a magnetized plasm a are determined by three stochastic processes: the magnetic eld, the collisional velocity along magnetic lines and the collisional velocity perpendicular to the magnetic lines. These components of the stochastic collisional velocities have very di erent e ects. There are two important di culties appearing in this triple stochastic processes. O ne is related to the parallel collisional velocity which enters as a multiplicative noise in the equations of motion and the other with the Lagrangian non-linearity which is determined by the space dependence of the stochastic magnetic

eld. Each of these two problems has been recently studied but only considered separately. The complete model for particle transport in stochastic magnetic elds could not be analyzed until now.

The latter di culty can be elim inated if one restricts the study to stochastic magnetic elds with small amplitudes and/or large perpendicular correlation lengths for which the magnetic K ubo number (de ned below) is small. If the perpendicular collisional velocity is neglected, this quasilinear problem has an exact solution that was obtained by several methods [14]. It shows that the parallel collisional motion determ ines a subdi usive transport across the con ning magnetic eld with the running di usion coe cient D (t) decaying to zero as D (t) t^{-2} : It was shown [13] that this subdi usive transport is due to collision induced trajectory trapping along the magnetic lines. The parallel collisional velocity forces the particles to return in the already visited positions along the magnetic lines and consequently generates long time Lagrangian correlation of the stochastic magnetic eld. If the perpendicular collisional velocity is taken into account, the transport is di usive and the di usion coe cient was evaluated sem i-qualitatively by several methods [1-].

On the other hand, the Lagrangian non-linearity determ ined by the space-dependence of the stochastic magnetic eld leads, at large magnetic K ubo numbers, to magnetic line trapping and generation of stochastic magnetic islands. This process is mathematically identical with the trajectory trapping in the E B drift motion in an electrostatic turbulence. The latter was recently studied by means of a new statistical approach, the decorrelation trajectory method [15], [16].

The aim of this paper is to study the general problem of collisional particle di usion in stochastic magnetic elds in the guiding center approximation. More speci cally, we determ ine the elds ect of self-consistent generation of stochastic magnetic islands on the elds ective transport. The running di usion coel cient is determined for arbitrary parameters of the stochastic magnetic eld and of particle collisions. The decorrelation trajectory method is used for studying this rather complicated triple stochastic process.

The paper is organized as follows. The physical model is described in Section 2. We derive in Section 3 the Lagrangian velocity correlation and the running di usion coe cient for arbitrary values of the four speci c parameters and for given Eulerian correlation of the potential. The physical signi cance of this general result is then analyzed:

the subdi usive transport in Section 4, the e ect of collisional cross-eld di usion in Section 5 and the e ect of a time variation of the stochastic magnetic eld in Section 6. The conclusions are sum marized in Section 7.

II. THE SYSTEM OF EQUATIONS

The particle guiding centerm otion is studied in a magnetic eld with a stochastic component. The magnetic eld is taken to be a sum of a large constant eld $B_0 = B_0 e_z$ and a small uctuating eld perpendicular to B_0 ; and depending on the perpendicular coordinates x (x; y) and on the parallel coordinate z

$$B = B_0 (e_z + b(x;z;t))$$
(1)

(Here the perpendicular and the parallel directions are de ned in relation to the direction of B_0): This is the usual slab model of the con ning con guration in a tokam ak plasm a. Since the reduced magnetic eld is divergence-free, r = 0; its two components can be determined from a scalar function (x;z) as

$$b(x;z;t) = r$$
 (x;z;t)e: (2)

The system of equations for guiding center motion is:

$$\frac{dx}{dt} = b(x;z;t)_{k}(t) + {}_{?}(t);$$
(3)

$$\frac{\mathrm{d}z}{\mathrm{d}t} = k(t): \tag{4}$$

T

The three stochastic functions b (x;z;t); (t) and k (t) are statistically independent: all cross correlations are zero. All these stochastic functions are assumed to be G aussian, stationary and hom ogeneous, with zero averages. The autocorrelation function of the stochastic potential (x;z;t) is modeled by:

A (x;z;t) h (0;0;0) (x;z;t) =
$$\frac{2}{2} \frac{2}{2} \exp \left(\frac{z^2}{2 \frac{2}{2}} - \frac{x^2 + y^2}{2 \frac{2}{k}} + \frac{z^2}{k}\right)$$
 (5)

where is the mean square value of the reduced magnetic eld b; $_{k}$ is the correlation length of the potential along the main magnetic eld B_{0} ; $_{?}$ is the correlation length in the plane perpendicular to B_{0} and $_{c}$ is the correlation time of . The autocorrelation tensor of the reduced magnetic eld components B_{ij} $h_{2}(0;0;0)b_{j}(x;z;t)i; i; j = x; y;$ is determined from A (x;z) as

$$B_{xx} = \frac{\theta^2}{\theta y^2} A; \quad B_{yy} = -\frac{\theta^2}{\theta x^2} A; \quad B_{xy} = \frac{\theta^2}{\theta x \theta y} A:$$
(6)

The collisional velocities are modeled by colored noises with the correlations

$$_{k}(0)_{k}(t)_{c} = _{k} R(t)$$
 (7)

$$D = E = \frac{1}{2} (0) \frac{1}{2} (t) = \frac{1}{2} R (t)$$
(8)

where is the collision frequency, $_{k} = {2 \atop m fp} = 2$ is the parallel collisional di usivity, $_{m fp}$ is the parallel m can free path, $_{2} = {2 \atop L} = 2$ is the perpendicular collisional di usivity and $_{L}$ is the Larm or radius relative to the reference eld. R (t) is a time decreasing function that is chosen as

$$R(t) = \exp(t)$$
(9)

for the explicit calculations presented in this paper.

We introduce dimensionless quantities with the following units: ? for the perpendicular displacements, k for the displacements along the reference magnetic eld and ¹ for the time. The perpendicular velocity $v = b_k$ is reduced with $V = \frac{p_k}{k}$, the parallel velocity k (t) with $\frac{p_k}{k}$ and the perpendicular collisional velocity ? (t) with $\frac{p_k}{k}$: The equations of motion in these dimensionless variables (denoted by the same symbols as the physical ones) are:

$$\frac{dx}{dt} = M b(x;z;t)_{k}(t) + \frac{-1}{2}_{2}^{2}(t)$$
(10)

$$\frac{\mathrm{d}z}{\mathrm{d}t} = \frac{-1}{k} k_{k} (t) : \tag{11}$$

Four dimensionless parameters appear naturally in this problem : the dimensionless perpendicular and respectively paralleldi usivities

$$-\frac{?}{?}, \frac{k}{k}, \frac{k}{k};$$
(12)

a dimensionless parameter that contains the e ect of the stochastic magnetic eld

$$M = \frac{V}{?} = \frac{k}{?} \frac{1}{k} \frac{1}{k};$$
 (13)

and the dim ensionless decorrelation time:

$$c = c$$
 : (14)

W e note that the parameter which describes the evolution of the magnetic lines, the magnetic K ubo number $K_m =$ $_{k}$ = ; appears here as a factor in M; which can be written as M = K $_{m} \frac{-1}{k}$:

The aim of this calculation is to determ ine the Lagrangian correlation of the e ective perpendicular velocity

$$v(x;z;t) = b(x;z;t)_{k}(t)$$
 (15)

which leads to the perpendicular e ective di usion coe cient.

III. SOLUTION BY THE DECORRELATION TRAJECTORY METHOD

We use the decorrelation trajectory method following the recent calculations for the in uence of particle collisions on the di usion in electrostatic turbulence [16]. The di erence and the supplementary di culty of the magnetic problem comes from the structure (15) of the velocity v which is the product of two stochastic processes. They are statistically independent but in the Lagrangian frame they are correlated through the trajectories due to the space dependence of the magnetic eld uctuations. The later makes this problem strongly nonlinear. The trajectories also depend on the collisional velocity $_{2}$ and thus the velocity v is a triple stochastic process in the Lagrangian frame. W e determ ine the collisional contributions to the perpendicular displacem ent:

$$(t) = \frac{1}{2} \frac{z}{2} \frac{t}{2} (t) d$$
(16)

and make the change of variable $x^{0}(t) = x(t)$ (t) in Eq.(10), which introduces the collisional displacem ents in the argum ent of the magnetic eld uctuations:

$$\frac{dx^{0}}{dt} = M v [x^{0}(t) + (t);z;t]:$$
(17)

Here $v [x^{0}(t) + (t);z;t] = b [x^{0}(t) + (t);z;t]_{k}(t)$ is a triple stochastic process.

We calculate rst the Eulerian correlation (EC) of b [x + (t);z;t] which is de ned as an average over the magnetic ed uctuations and over the perpendicular collisional velocity. We calculate the EC of the potential (x;z;t)[x + (t);z;t] and then derive the EC of the magnetic eld components.

$$E \quad hh [x_1 + (t_1); z_1; t_1] [x_2 + (t_2); z_2; t_2] i_c =$$

= hA [x_1 + (t_1) x_2 (t_2); z_1 z_2; t_1 t_2] i_c (18)

This average over the perpendicular collisional velocity can be calculated using the 2-point G aussian probability density:

$$Z Z$$

$$E = d_{1}d_{2}A [x_{1} x_{2} + 1 2; z_{1} z_{2}; t_{1} t_{2}]P_{2}(_{1}; t_{1}; _{2}; t_{2})$$
(19)

where $P_2(_1;t_1;_2;t_2)$ is the probability density for having $(t_2) = _1$ and $(t_2) = _2$: It is determ ined as the average over collisions of the corresponding product of -functions:

$$P_2(_1;t_1;_2;t_2) = h((t_1)_1)((t_2)_2)i_2$$

This probability can be calculated using the Fourier representation of the -functions and the cum ulant expansion of the resulting exponential. Since the collisional displacements are Gaussian, only the st two cum ulants appear. One obtains the two-point probability density for the perpendicular collisional displacements as

$$P_{2} = dq_{1}dq_{2} \exp iq_{1} + iq_{2} + iq_{2} + \frac{q_{1}^{2} + (t_{1})}{2} + \frac{q_{2}^{2} + (t_{1})}{2} + \frac{q_{2}^{2} + (t_{2})}{2} + \frac{q_{1}^{2} + (t_{2})}{2} + \frac{q_{1$$

which, introduced in Eq.(19), yields

$$Z = E(x;z;) = d A(x + ;z;)P(;)$$
(21)

after using the dependence of the EC on the di erence = 1 2 and perform ing the integrals over $q_1; q_2$ and 1. Here P₂ (;) is the one-point probability density for the perpendicular collisional displacements:

$$P_{2}(;) = \frac{1}{2 h^{2}()i} \exp - \frac{2}{2h^{2}()i} : \qquad (22)$$

The MSD for the collisional perpendicular displacements is:

where $\frac{1}{2}$ tj and (); the reduced m ean square collisional displacem ent, is:

$$Z = (t) R (t) dt = 2 [+ exp(t)]$$
(24)

Thus the average e ect of the perpendicular collisional velocity $_{?}$ (t) consists of the modi cation of the EC of the magnetic potential : The EC A (x;z;) is transformed into E (x;z;) [Eq.(21)] gaining a supplementary time-dependence in addition to the one determ ined by the nite correlation time of the stochastic magnetic eld. A sobserved in [16], E is the solution of a di usive equation and the e ect of collisions consists in progressively smoothing out the EC of the magnetic potential and in eliminating asymptotically the x dependence of E (x;z;): Since the integral over x of E is constant, the time dependence introduced by collisions in Eq.(21) does not destroy the correlation but only spreads it out.

W e note that the average over the collisional parallel velocity was not perform ed at this stage: z is in Eq. (21) an Eulerian coordinate.

The problem of collisional particle motion in magnetic turbulence (10), (11) is now formally reduced to a doubly stochastic process:

$$\frac{\mathrm{dx}}{\mathrm{dt}} = M \, \hat{\mathbf{B}}(\mathbf{x};\mathbf{z};\mathbf{t})_{k}(\mathbf{t}) \tag{25}$$

$$\frac{\mathrm{d}z}{\mathrm{d}t} = \frac{-1}{k} \frac{1}{k} k \,(t) \tag{26}$$

where $\hat{B}(x;z;t)$ is the stochastic magnetic eld generated by the potential (x;z;t). The eld of the perpendicular collisional velocity is an additional time-dependence introduced in e(x;z;t) and the transformation of its EC from Eq.(18) into Eq.(21). The Eulerian correlation of the components of $\hat{B}(x;z;t)$ are determined from the EC of the potential (21) by equations similar to (6).

The Langevin equation (25) can be written as dx=dt = v(x;t) and thus it is similar to the two-dimensional divergence-free problem studied in [15]. The velocity

$$v(x;z;t)$$
 $\mathfrak{G}(x;z;t)_{k}(t)$ (27)

has a much more complicated structure being determined by two multiplied stochastic processes. However, the method developed in [15] can be used here: we will follow the same calculation steps as in [16].

First, we de ne a set of subensembles S of the realizations of the stochastic functions that have given values of the potential e_i of the magnetic elds and of the parallel velocity k in the point x = 0; z = 0 at time t = 0:

$$e(0;0;0) = {}^{0}; \quad B(0;0;0) = b^{0}; \quad {}_{k}(0) = {}^{0}:$$
(28)

The correlation of the Lagrangian velocity (27) can be represented by a sum over the subensem bles of the correlations appearing in each subensem ble

$$L (t) = d^{0}db^{0}d^{0}P (b^{0}; {}^{0}; {}^{0})hv (0;0;0)v [x (t);z (t);t]i_{s}$$
(29)

where P b⁰; ⁰; ⁰ = P b₁⁰ P b₂⁰ P ⁰ P ⁰ with P (X) = exp $X^2=2 = \frac{p}{2}$ is the probability of having b^{0} ; b^{0} ; bvariables are not correlated in x = 0; z = 0; t = 0: The point x = 0; z = 0 is taken as the initial condition for the trajectories determined from Eqs. (25), (26). Since the initial velocity in the subensemble S is v (0;0;0) = b^{0} for all trajectories, the subensemble average in Eq.(29) is $hv(0;0;0)v(x(t);z(t);t)i_s = b^{0} hv[x(t);z(t);t]i_s$ and thus the Lagrangian correlation L (t) is determined by the average Lagrangian velocities in all subensembles. In order to evaluate these quantities, we need to calculate the average Eulerian velocity in the subensemble S,

$$V^{s}(x;t) = hv[x;z(t);t]_{s} = b[x;z(t);t]_{k}(t)_{s}$$
 (30)

where h:::is is the average over the two stochastic processes restricted to the realizations in S and z (t) is the stochastic parallel displacem ent obtained from Eq.(26)

$$z(t) = \frac{-1}{k} \int_{0}^{2} d_{k}(t) :$$
(31)

M ore precisely, V_i^{S} is determ ined by the following conditional average

$$V_{i}^{S} = \frac{\begin{array}{cccc} DD & h & i & h & i & EE \\ b_{i}[k;z(t);t]_{k}(t) & b^{0} & \widehat{B}(0;0;0) & {}^{0} & e(0;0;0) & {}^{0} & {}_{k}(0) \\ \end{array}}{P(b^{0};{}^{0};{}^{0})}$$
(32)

Introducing a function [z z(t)] and using the statistical independence of β and k one can write

$$V_{i}^{S} = dz b_{i}(x;z;t) b^{0} \hat{B}(0;0;0) e^{0} e^{0}(0;0;0) \frac{iE}{P(b^{0}; 0)}$$

$$_{k}$$
 (t) $[z z (t)] = {}^{0} {}_{k} (0) {}_{c} \frac{1}{P ({}^{0})}$: (33)

The rst average over the stochastic magnetic eld represents the subensem ble average of p(x;z;t) in S and is given by

$$B_{i}^{s}(x;z;t) \quad h_{2}(x;z;t) i_{s} = \frac{\theta}{\theta x_{2}}; \quad \frac{\theta}{\theta x_{1}} \quad s(x;z;t)$$
(34)

where s(x;z;t) = e(x;z;t), the average potential in the subensemble S; is calculated as in reference [16] and is the following function of the parameters 0 ; b⁰ of the subensemble and of the EC of the potential (21):

$$^{S} (x;z;t) = {}^{0}E (x;z;t) + b_{i}^{0}E_{i} (x;z;t)$$
(35)

where E_{i} (x;z;t) = $hb_{i}(0;0;0)$ (x;z;t) $i = \prod_{ij \in X_{i}}^{e} E_{i}$ (x;z;t):

The second average in Eq.(33) over the collisional parallel velocity can be written using the Fourier representation of the -functions as

$$M_{k} = {}_{k}(t) [z = z(t)] = \frac{1}{P(0)} = \frac{1}{P(0)}$$

The average in this equation can be calculated as the derivative with respect to a of the following average, evaluated in a = 0

$$\exp a_k(t) + ikz(t) + iq_k(0)_c =$$

$$\exp \quad \frac{a^2}{2} \quad \frac{k^2}{2} \quad z^2 \text{ (t)} \quad \frac{q^2}{2} + iak \quad _k \text{ (t) } z \text{ (t)} \quad _c + iaqR \text{ (t)} \quad kq \quad _k \text{ (0) } z \text{ (t)} \quad _c \tag{37}$$

where

$$_{k}$$
 (0) z (t) $_{c} = \frac{-1=2}{k} \int_{0}^{z} d R () = \frac{-1=2}{k} D (t)$ (38)

$$_{k}$$
 (t) z (t) $_{c} = \frac{-1=2}{k} \int_{0}^{Z} d R (t) = \frac{-1=2}{k} D (t)$ (39)

$$z^{2}(t)_{c} = \begin{array}{c} Z_{t}Z_{t} \\ d_{1}d_{2}R(j_{1} \ _{2}) = -k \\ 0 \ 0 \end{array}$$
(40)

For the correlation R in Eq.(9), the reduced parallel running di usion coe cient is

 $D(t) = 1 \exp(t)$

and the reduced mean square parallel displacement is (t) de ned in Eq.(24), the same as for the perpendicular collisional displacement.

Straightforw and calculations lead to the following equation for the parallel average M $_{\rm k}$ 36:

$$M_{k}(z;t) = {}^{0}R(t) - {}^{-1=2}_{k}D(t)\frac{\theta}{\theta z} P^{S}(z;t)$$
(41)

where $P^{s}(z;t)$ is the probability of having a parallel displacement z at time t taken for the trajectories in the subensemble S: This was obtained as a Gaussian distribution with an average displacement hz(t)i_s and a modi ed $D_{E_{1=2}}^{E_{1=2}}$:

$$P^{s}(z;t) = \frac{p}{2 s(t)} \exp \left[\frac{[z \quad hz(t)]_{j}}{2 s^{2}(t)}\right]^{\#} :$$
(42)

The parallel average displacem ent is the integral of the parallel average velocity in S

$$_{k}$$
 (t) $_{s} = {}^{0}R$ (t) (43)

and is obtained as

hz (t)
$$i_s = \frac{0 - 1^{-2}}{k} D$$
 (t): (44)

The mean square parallel displacement of the trajectories in S is

$$s^{2}(t) = z^{2}(t) - b^{2}(t) = b^{2}(t)$$

Thus the dispersion of the parallel component of the trajectories in a subensemble S is always smaller than the dispersion of the whole set of trajectories $z^2(t)$. It grows slow by (as t^3) at smallt and at t 1 it reaches $z^2(t)$: The parallel running di usion coe cient in the subensemble S is $D_k^S(t) = -kD(t)(1 - R(t))$. It behaves at smalltime as t^2 and at t 1 it is equal to the global di usion coe cient of the whole set of trajectories.

The average velocity (32) in the subensemble S is thus obtained using Eqs. (33)-(41) as

$$V_{i}^{s}(x;t) = dzB_{i}^{s}(x;z;t)M_{k}(z;t):$$
 (46)

The next step in the decorrelation trajectory m ethod is to md a determ inistic trajectory X^S (t) in each subensem ble S as the solution of the equation

$$\frac{\mathrm{dX}^{\mathrm{S}}}{\mathrm{dt}} = \mathrm{M} \mathrm{V}^{\mathrm{S}} (\mathrm{X}^{\mathrm{S}}; \mathsf{t})$$
(47)

with $X^{S}(0) = 0: U \operatorname{sing} Eqs.(46)$ and (34) one can show that this is a Ham iltonian system of equations which can be written as:

$$\frac{\mathrm{dX}^{\mathrm{S}}}{\mathrm{dt}} = M \frac{\mathrm{eH}^{\mathrm{S}} (\mathrm{X}^{\mathrm{S}}; \mathrm{Y}^{\mathrm{S}}; \mathrm{t})}{\mathrm{eY}^{\mathrm{S}}}$$

$$\frac{\mathrm{dY}^{\mathrm{S}}}{\mathrm{dt}} = M \frac{\mathrm{eH}^{\mathrm{S}} (\mathrm{X}^{\mathrm{S}}; \mathrm{Y}^{\mathrm{S}}; \mathrm{t})}{\mathrm{eX}^{\mathrm{S}}}$$
(48)

with the Hamiltonian

$$H^{s}(X^{s};t) = dz^{s}(X^{s};z;t)M_{k}(z;t):$$
(49)

This Ham iltonian represents the average potential in the subensemble S. Its explicit expression calculated for the correlations (5) and (9) is:

$$H^{S}(X^{S};Y^{S};t) = b^{0} p \quad n_{P}Y^{S} n_{P} \exp \frac{1}{2}n_{P}^{h}X^{S^{2}} + Y^{S^{2}}f_{k}$$
(50)

where

$$f_{k}(t) = n_{k}^{1=2} R - n_{k}n_{k}D^{2}(1 - R) \exp \frac{1}{2} - n_{k}n_{k}D^{2}; \qquad (51)$$

$$n_{?}$$
 (t) $[1 + \frac{1}{?}, (t)]^{1}$; n_{k} (t) = $1 + s^{2}$ (t) 1 : (52)

Since the stochastic magnetic eld considered here is isotropic, the Ham iltonian could be simplified by taking the x axis along b^0 . The parameters of the subensemble S are in Eq.(50) b = b^0 ; p 0 =b and 0 : The equations for the decorrelation trajectories (48) obtain from the Ham iltonian (50) are

$$\frac{dX^{s}}{dt} = M b^{0} n_{?}^{2} f_{k}^{h} 1 + pY^{s} n_{?} Y^{s}^{2} exp \frac{1}{2} n_{?}^{h} X^{s}^{2} + Y^{s}^{2};$$
(53)

$$\frac{dY^{s}}{dt} = M b^{0} n_{2}^{2} f_{k} X^{s} p n_{2} Y^{s} exp \frac{1}{2} n_{2}^{n} X^{s^{2}} + Y^{s^{2}} :$$
(54)

The average Lagrangian velocity is estimated as in [16] by the average Eulerian velocity along the decorrelation trajectory

$$hv [x (t);t]i_{s} = V^{s} X^{s} (t);t$$
(55)

where X^{s} (t) is the solution of Eqs.(53)-(54).

We nally obtain using Eq.(55) and (29) the correlation of the perpendicular Lagrangian velocity v $[k (t); z (t); t]_k (t)$ for arbitrary values of the four dimensionless parameters (12)–(14) and for given Eulerian correlations of the three stochastic processes that combine in the equations of motion (3)–(4):

$$L (t; M; \overline{k}; \overline$$

The total perpendicular running di usion \cos cient is the sum of two terms: a direct contribution of the collisional velocity ; obtained from Eq.(23) and the contribution of the velocity (15):

D
$$(t;M; \bar{k}; \bar{$$

The latter is the tim e-integral of the Lagrangian correlation (56) and can be written as:

$$D_{int} = \frac{1}{2} \int_{0}^{Z_{1}} dp db b^{3} exp \frac{b^{2}}{2} (p^{2} + 1) \int_{1}^{Z_{1}} d^{0} exp \frac{02}{2} X^{s} (t)$$
(58)

where X^S (t) is the component along x axis of the solution of Eq.(48). It depends on the parameters M; $_{k}$; $_{?}$ and $_{c}$ as well as on the shape of the Eulerian correlations. This contribution (58) results from the nonlinear interaction of the three stochastic processes. These results (56)–(57) are written as dimensional quantities.

A computer code that calculates the running di usion coe cient starting from the analytical expression (58) was developed. It determ ines the decorrelation trajectories (48) for a large enough number of subensembles and perform s the integrals in Eq.(58). The code was tested and the param eters in the num erical calculation were established using the analytical results concerning the subdi usive transport. Namely, as shown in the next section, the asymptotic expression for the decorrelation trajectories and for the di usion coe cient can be determined for arbitrary M and $_{k}$ if $_{?} = 0$ and $_{c} = 1$: This provides a very good test for the code and perm its the optimization of the choice of the param eters.

The analyses of the collisional particle transport in stochastic magnetic elds obtained by means of the decorrelation trajectory method results (56)-(58) is the subject of the next three sections.

IV . SUBD IFFUSIVE TRANSPORT

We rst consider a static stochastic magnetic eld (! 1) and the zero Lam or radius lim it corresponding to negligible cross eld collisional di usion, $_{?} = 0$: It is interesting to study separately this particular case because it leads to a subdi usive transport determ ined, as shown below, by two kinds of trapping processes. Moreover, the time dependence of the di usion coe cient obtained for these particular conditions allows the understanding of the scaling low s of the di usion coe cient determ ined by the presence of a decorrelation mechanism.

For the lim it $_{?}$! 1; an exact analytical solution was determ ined [14]. It was shown that particle perpendicular transport is subdi usive with the running di usion coe cient going asymptotically to zero as $t^{1=2}$: This particular case is used here as a test for the decorrelation trajectory method. We show that the exact solution is found. Then the non-linear problem corresponding to nite $_{?}$ is studied. We show that the generation of magnetic islands by magnetic line trapping does not change the asymptotic behavior of the di usion coe cient: a similar subdi usive regime is obtained with D (t) t¹⁼²: The nonlinear process of island generation has a strong e ect but it is localized in time: it determ ines a transient decrease of D (t): This e ect is very important because it leads, as will be shown in the next sections, to complex anom alous regimes when $_{?} \notin 0$ or when $_{c}$ is nite.

In the lim it $_{?}$! 1 the Lagrangian non-linearity determ ined by the x-dependence of the stochastic magnetic eld disappears and the problem simpli es considerably. The equations for the decorrelation trajectories (54) reduce to

$$\frac{dX}{dt} = b^0 f_k(t); \quad \frac{dY}{dt} = 0$$
(59)

where dimensional quantities were used. Thus the average Lagrangian velocity in S needed for determining the Lagrangian velocity correlation according to (56) is V_1^S (t) = $b^0 f_k$ (t): The integrals over p; b and 0 can easily be performed in Eq.(56) and one obtains

$$L_{0}(t;0;\bar{k};0;1) = V^{2} \frac{1}{h} \frac{h}{1+h} R(t) + s^{2}(t) - kD^{2}(t) [1 R(t)]$$
(60)

which after algebraic transform ations becomes

$$L_{0}(t;0; _{k};0;1) = V^{2} \frac{1}{1 + _{k}(t)} R(t) \frac{-_{k}D^{2}(t)}{1 + _{k}(t)}^{\#} :$$
(61)

This is precisely identical with the exact analytical solution determ ined in [14] by means of a di erent method. The perpendicular running di usion coe cient can be obtained by time-integration of Eq.(61) as

$$D_{0}(t;0;\bar{k};0;1) = (V^{2} =) \frac{D(t)}{1 + \bar{k}_{1=2}}:$$

$$1 + \bar{k}_{1}(t)$$
(62)

This exact solution obtained for ?!1 is also valid for nite ? if $M = k = ? \frac{-1+2}{k}$ 1: A ctually this is the condition for neglecting the perpendicular displacements and the x-dependence of the magnetic eld uctuations. Consequently, Eqs.(61), (62) have physical relevance for tokam ak plasmas, although ? is of the order of 1 cm and it is smaller than k by at least a factor 10^3 : Due to the small values of which are usually of the order 10^4 the parameter M can be small.

The absolute value of $L_0(t;M; ;_k;0;1)$ and $D_0(t;M; ;_k;0;1)$ are plotted in Figures 1 and 2. One can see that the Lagrangian correlation has a long negative tail at large t; its contribution exactly compensates the positive part appearing at small time such that its time-integral is zero. More precisely, $D_0 = t^{1-2}$ for long time. The zero of the Lagrangian correlation (and the maximum of D_0) appears at the average returning time r: It is determined from the equation $L_0(r;M; ;_k;0;1) = 0$ and it is a decreasing function of \bar{k} scaling approximately as \bar{k}^{1-2} : It is remarkable to note that in the limiting case of absence of collisions (= 0); Eq.(62) yields a nite direction coefficient. In this case, $k = V_T^2 = 2$ (where V_T is the thermal velocity) and a small time expansion can be done in Eq.(62) obtaining the result of Jokipii and Parker [3], $D_{JP} = {}^2_{k}V_T = \overline{2}$: This is also well known as the Rochester and Rosenbluth collisionless direction coefficients (II), in the form $D_{RR} = D_m V_T$; where D_m is the direction and the magnetic lines (see also [10], [11]). Thus, the collisions determine a very strong change of the perpendicular transport, which is direction of this subdirection is presented in [13] in terms of a parallel collisional motion. A physical interpretation of this subdirection the parallel velocity changes its direction due to collisions, this long-time correlation is negative and thus determines the decay of the running direction due to collisions, this long-time correlation is negative and thus determines the decay of the running direction due to collisions, this long-time correlation is negative and thus determines the decay of the running direction due to collisions, this long-time correlation is negative and thus determines the decay of the running direction due to collisions, this long-time correlation is negative and thus determines the decay of the running direction due to collisions, this

A similar subdi usive transport appears in the non-linear case too, provided that $_{?} = 0$. In this case, $n_{?}$ (t) = 1 and the Ham iltonian (50) depends on time only through the factor f_{k} (t): It can be written as:

$$H (X ; Y ; t) = f_{?} (X ; Y) f_{k} (t);$$
(63)

and consequently one can make a change of variable from t to (t) de ned by

$$\frac{d}{dt} = f_k(t) \tag{64}$$

and the equations for the decorrelation trajectories becom e:

$$\frac{\mathrm{dX}}{\mathrm{d}} = M \frac{\mathrm{@f_?(X;Y)}}{\mathrm{@Y}}; \quad \frac{\mathrm{dY}}{\mathrm{d}} = M \frac{\mathrm{@f_?(X;Y)}}{\mathrm{@X}}:$$
(65)

The function (t) has a maximum and then decays to zero. The solution of the time-independent Ham iltonian equations (65) is a periodic function of with X^S () lying on the closed paths determined by $f_2(X;Y) = f_2(0;0)$: The size of the paths depends only on p: it is in nite (straight line) at p = 0 and decays to zero as p increases. The period is proportional to (M b⁰)¹: The decorrelation trajectories are thus obtained as X^S ((t)) where X^S () is the solution of (65). This show that the trajectories wind around the closed paths (for an incomplete turn or form any turns, depending on M and on the parameters p; b and ⁰); at the time corresponding to the maximum of (t) they all stop and go back along the same path. Since (t) ! 0 when t ! 1; the asymptotic value of the

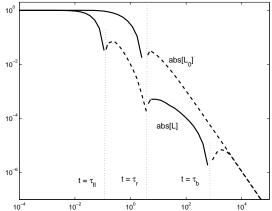


FIG.1. The Lagrangian velocity correlation for the subdi usive transport ($\bar{k} = 0$; $\bar{c} = 1$): L₀ (t) corresponds to M 1 and is given by Eq.(61) and L (t) is the nonlinear result obtained in the presence of magnetic line trapping at large K_m (M = 10; $\bar{k} = 0$:1): The dashed parts of the two curves represent negative values of the Lagrangian correlations.

decorrelation trajectories is X^S ((t)) ! X^S (0) = 0: All decorrelation trajectories eventually stop at the origin. The equation for the di usion coe cient (57) thus gives D (t) ! 0. Using Eqs.(64) and (51) the function (t) is shown to be (t) = 2_{k}^{1-2} at large t and with the solution of Eq.(65) at X^S 1 one obtains X (t) = M b⁰ 2_{k}^{-1-2} : Upon substitution into Eq.(57) the running di usion coe cient is obtained asymptotically as

D (t;M;
$$_{k};0;1$$
)! ($_{2}^{2}$)M² 2 $_{k}^{1=2}$: (66)

This is identical with the asymptotic behavior obtained from the quasilinear solution (62). Thus, the stochastic generation of magnetic islands that appear at $nite_{?}$ does not a ect either the asymptotic time-dependence of the running di usion coe cient or its dependence on the parameters.

There is how ever a signi cant e ect of the nonlinear process of magnetic island generation but it appears to be localized in time. It can be found by determ ining the whole time evolution of the di usion coe cient (58) using the computer code we have developed. The results are presented in Figures 1 and 2 compared to the solution (61), (62) obtained for M 1. One can see that at sm all and large times the di usion coe cient is equal to D_0 (t): For interm ediary times a transient decrease of D (t) appears. This is determ ined by the magnetic line trapping around stochastic magnetic islands, which is e ective at times larger than the ight time over the perpendicular correlation length $_2$; which in the unit considered here is $_{f1}$ = 1=M : As seen in Figures 1 and 2, the running di usion coe cient has a maximum at fi and the Lagrangian velocity correlation becomes negative. Then the di usion coe cient decreases due to the trapping of the magnetic lines which wind around stochastic island. This process is represented by the decorrelation trajectories corresponding to subensembles with large values of the parameter $p = 0^{\circ}$ = b which have perform ed m any rotations around their paths (of sm all size) and their contribution cancels by m ixing in the integrals in Eq.(57). Later in the evolution, another change of the sign of the Lagrangian correlation is observed at t = _r; the average return time for the parallel motion. At this moment D (t) has a minimum while D₀ (t) has a maximum. It is determined by the parallel motion and more exactly by the collisions which force the particles to return on the magnetic lines. This is re ected in the decorrelation trajectories, which all evolve back on their paths in the perpendicular plane at t> r. In the absence of the magnetic line trapping (quasilinear conditions) this leads to the decay of the running di usion coe cient because the perpendicular displacem ent decreases in time and thus D₀ (t) decays at t> r. The e ect is inverse in the presence of stochastic magnetic islands. The backward motion produces st the un-mixing of the contribution of the trajectories that evolve on trapped magnetic lines. As time increases, the contributions of sm aller and sm aller m agnetic islands are recovered in the Lagrangian velocity correlation. The e ect of magnetic line trapping that produced the decay of D (t) in the interval $(f_1; r)$ is washed out by the backward motion and D (t) recovers its value at t $_{f1}$: At this m om ent $_{b}$; the correlation built-up time, D (t) has a maxim um . A positive bum p appears in the Lagrangian velocity correlation due to the trajectories unwinding around the magnetic islands. Finally, all decorrelation trajectories are "in phase" and approach the origin. This corresponds to the asymptotic regime in the evolution of the di usion coe cient D (t) which is the same as for D₀ (t): Thus, the parallel collisional motion elim inates asymptotically the nonlinearity determined by the x-dependence of the magnetic eld uctuations.

The above evolution of the di usion appears whenever $f_1 < r_i$; and since $f_1 = M^{-1}$ and $r_{k} = \frac{1-2}{k}$; the condition

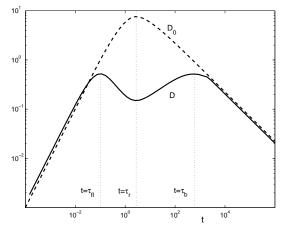


FIG.2. The running di usion coe cient corresponding to the Lagrangian velocity correlations in Figure 1: D_0 (t) is the integral of L_0 (t) and is given by Eq.(62) and D (t) is the integral of L (t) and shows the e ect of the magnetic line trapping. The norm alization constant is $\frac{2}{2}$ M:

is $K_m > 1$ which corresponds to magnetic line trapping. When $f_1 > r$ (or K_m 1); the di usion coe cient is given by Eq.(62).

We show in the next sections that this rather nontrivial evolution of the running di usion coe cient leads to anom alous di usion regimes when a decorrelation mechanism is present.

V.D IFFUSIVE TRANSPORT INDUCED BY COLLISIONAL DECORRELATION

We analyze in this section the e ect of the cross- eld collisional di usion $(6 \ 0)$ starting from the general solution (56)-(58). The stochastic collisional velocity $_{?}$ (t) in Eq.(3) moves the particles out of the magnetic lines and consequently it has a decorrelation e ect leading to di usive transport. This collisional motion determines a characteristic time, the perpendicular decorrelation time $_{?}$: It is de ned by the condition that the collisional di usion covers the perpendicular correlation length, $2_{?} = \frac{2}{2}$; and in the units chosen here it is $_{?} = (2^{-}_{?})^{-1}$: The stochastic magnetic eld is considered here to be static $T_{c} = 1$) for a better understanding of the collisional decorrelation.

As in the previous section, a stochastic magnetic eld with smallK ubo num ber K_m that does not generate stochastic magnetic islands is rst considered. We show analytically that the already known results are reproduced by the decorrelation trajectory method. Then the nonlinear case is analyzed and new anom alous di usion regimes are found. They are determined by the non-linear interaction of the magnetic line trapping with the cross-eld collisional di usion.

In 1979 K adom two and Pogutse [2] derived sem i-qualitatively an approximation for the cross-eld di usion coe cient. This approximation is essentially a weak-nonlinearity regime, in which the magnetic eld uctuations are non-chaotic. It will be shown that this di usion coe cient is obtained from the general equations (56)-(58) provided that $r < r < f_1$: This condition is compatible with the relations found in [11] where a detailed study of the di usion regimes in stochastic magnetic elds for fusion plasm as is presented. In this conditions the X^{δ} -dependence of the average velocity in Eqs.(53), (54) can be neglected and the equations for the decorrelation trajectories are (59) corrected by a factor n_r^2 (t) that multiplies the right hand side term s. This leads to the following form of the Lagrangian velocity correlation

$$L_{KP}(t) = n_{2}^{2}(t) L_{0}(t);$$
(67)

where L_0 (t) is the subdi usive Lagrangian velocity autocorrelation de ned in Eq. (61). Because of the factor $\hat{f}_{,}$ (t), the integral of L_{KP} (t) no longer vanishes, and yields a nite di usion coe cient, R_{PP} . It can be estimated analytically by using a step approximation of the function n_2 (t)

$$n_{?}(t) = \begin{array}{c} 1; t < ?\\ 0; t > ? \end{array}$$
(68)

It then follows that the di usion coe cient is approximated as:

$$D_{KP} = dt L_{0} (t) = dt L_{0} (t)$$
(69)

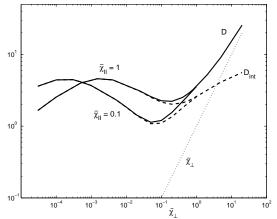


FIG.3. The asymptotic di usion coe cient as a function of $\overline{}$: The total di usion coe cient D (continuous lines) is compared with the direct collisional contribution $\overline{}$ (dotted line) and with the interaction term D_{int} (dashed lines) for two values of $\overline{}$: The norm alization constant is $\frac{2}{2}$; M = 10 and $\overline{}$ = 1:

because the integral of L_0 (t) from t = 0 to in nity is zero. U sing the very simple asymptotic form of I_0 (t) [obtained from Eq.(61) for > r], the integral can be calculated analytically and one obtains (going to dimensional quantities)

$$D_{KP} = \frac{2 - \frac{k}{2} p}{\frac{k}{2} - \frac{k}{2}}$$
(70)

which is the well-known K adom tsev-P ogutse form ula.

When the time of ight f_1 is smaller than the decorrelation time f_2 ; the space dependence of the magnetic eld uctuations cannot be neglected. It leads to stochastic magnetic islands. In the presence of a perpendicular collisional di usivity the decorrelation trajectories obtained from Eq.(54) are not more closed curves. However, trajectory winding can still be observed for some range of the parameters that de ne the subensembles. This means that the process of generation of stochastic magnetic island and of magnetic line trapping still exists. C om pared to the decorrelation trajectories obtained with $f_2 = 0$; these trajectories saturate faster and perform a smaller num ber of rotations. They still turn back at the maximum of the function (t) which shows that the parallel trapping determined by the parallel collisional motion still exists. But due to the cross eld collisional di usion, these two trapping processes are only approximate ortem porary. The perpendicular di usion f_2 produces a releasing electronies are not concentrated in the origin (as for $f_2 = 0$) but spread in the (X;Y) plane. Consequently, a nite value of the asymptotic di usion coe cient yields from Eq.(57).

The asymptotic di usion coe cient is determined from Eq.(57) using the numerical code we have developed. Some results are presented in Figure 3 where the asymptotic value of D (t) is represented as a function of $__2$: The two components D_{int} and $__2$ are also represented. One can see that at small collisional di usion $__2$ 1, the non-linear interaction term largely dominates the collisional term while at large collisional di usion $__2$ & 1; the nonlinear term is only a correction to $__2$: Thus, the subdi usive transport appearing at $__2$ = 0 is transformed by a small collisional cross eld di usion into a di usive transport with a di usion coe cient that can be several orders of m agnitude larger than $__2$: The dependence of the di usion coe cient on $__2$ is rather nontrivial. There is at very small $__2$ an increase of D up to a maximum which corresponds to $__2$ = $__b$: Then, at larger $__2$; the nonlinear interaction of the parallel and perpendicular trapping with the collisional decorrelation generates a strange transport regime, in which the elective di usion coe cient decreases as the collisional di usion $__2$ increases. A minimum of D is obtained when $__2$ determines a decorrelation D int increase again with the increase of $__2$ but this contribution begins to be comparable and eventually negligible compared to the collisional di usion coelectert.

We note that the above results obtained with the decorrelation trajectory method are not similar with the heuristic estimation of the asymptotic di usion coe cient of Rechester and Rosenbluth [1]. This is possibly due to the fact that the trapping of the magnetic lines, which is profoundly implied in the above results, is neglected in the estimation [1] and also in the more detailed calculations presented in [10]. This estimation is based on the process of exponential increase of the average distance between two magnetic lines in a chaotic magnetic edd, represented by the K olm ogorov length. The estimation of this length taking into account the trapping of the magnetic lines should be necessary in order to compare the results.

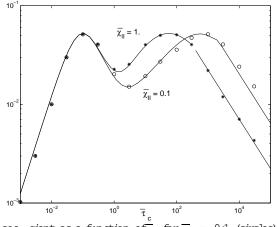


FIG.4. The asymptotic di usion coe cient as a function of c_c for k = 0.1 (circles) and k = 1 (stars). The continuous lines represent the running di usion coe cient as a function of t for the subdi usive transport corresponding to static magnetic elds $T_c = 1$): The normalization constant is $\frac{2}{2}$ M², M = 10; $T_2 = 0$:

VI.DIFFUSIVE TRANSPORT IN TIME-DEPENDENT STOCHASTIC MAGNETIC FIELDS

In a time-dependent stochastic magnetic eld with nite_c the conguration of the stochastic eld b (x;z;t) changes, the magnetic lines move and consequently the perpendicular velocity of the particles is decorrelated leading to disve transport. We determ in here the dission coeccient in such time-dependent elds in the limit of zero Larmor radius, stating from the general solution (56)-(57). The elect of time variation of the stochastic magnetic eld on the elective dission was previously studied in [17]-[21] but only for weak magnetic turbulence (K_m 1): We determ in the elect of stochastic island generation appearing in stochastic magnetic elds at $K_m > 1$:

The decorrelation trajectories obtained from Eqs.(53), (54) are in this case (nite $_{c}; -_{?} = 0$) situated on closed paths (except that for p = 0). A typical trajectory rotates on the corresponding path, then it stops and turns back. Its velocity decays progressively and eventually the trajectory stops som ewhere on its path. This is the modi cation determ ined by the time variation of the magnetic eld: all decorrelation trajectories stop at a time of the order $_{c}$: Consequently, the running di usion coe cient saturates. Depending on the relation between the decorrelation time $_{c}$ and the three characteristic times of this motion, $_{f1}$; $_{r}$; $_{b}$ (see Fig. 2) several di usion regimes are obtained. In time-dependent magnetic elds, at t < $_{c}$; the time evolution of the di usion coe cient can be with that obtained for $_{c}$! 1; and later, at t > $_{c}$; D (t) saturates. Thus, the asymptotic di usion coe cient can be evaluated as

$$\lim_{t \ge 1} D(t; M; _{k}; 0; _{c}) = D(_{c}; M; _{k}; 0; 1):$$
(71)

using the running di usion coe cient obtained in the static case. Thus it can be approximating by the value of the running di usion coe cient for the subdi usive case at t = c: Some results are presented in Figure 4 where the asymptotic di usion coe cient obtained from Eq.(58) for nite c is compared to the subdi usive running di usion coe cient represented in Figure 2.0 ne can see that the approximation (71) is rather good for all values of c:

The following di usion regimes can be observed in Figure 4, in the nonlinear conditions when stochastic magnetic islands are generated ($_{f1} < _{r}$; or K_m > 1): The quasilinear regime at small correlation times ($_{c} < _{f1}$) with D₀ M²⁻_c is characterized by a fast time-variation which prevents trajectory trapping. At larger correlation times ($_{f1} < _{c} < _{r}$) the stochastic magnetic islands can be generated before the stochastic magnetic eld changes and the parallel motion is ballistic. In these conditions the di usion regime is similar to that described in [16] for the electrostatic turbulence: the di usion coe cient decreases with the increase of c: A minimum of the di usion coe cient appears at $_{c} = _{r}$; followed by an anom abous increase determined by the interaction of the parallel trapping with the magnetic line trapping which generates correlation of the Lagrangian velocities. At very large correlation times ($_{c} > _{b}$) the di usion coe cient decreases as D $K_m^2 - c_{c}^{12} - \frac{12}{k}$: We note that the regimes obtained for $_{c} < _{f1}$ and for $_{c} > _{b}$ are similar with those reported in [17], [18]. But instead of the plateau found there at interm ediary $_{c}$; we obtain here a more complicated behavior. This is the e ect of stochastic magnetic island generation: it leads to the decrease of the electrose of the el

VII.CONCLUSIONS

We have studied here the transport of collisional particles in stochastic magnetic elds using the decorrelation trajectory method. We have derived analytical expressions for the running di usion coe cient and for the Lagrangian velocity correlation in terms of a set of determ inistic trajectories. They are de ned in subensem bles of the realizations of the stochastic eld as solution of di erential (H am iltonian) equations that depend on the given Eulerian correlation of the stochastic potential. They are approximations of the subensem ble average trajectories and represent the dynam ics of the decorrelation of the Lagrangian velocity. Since in general the equations for the decorrelation trajectories cannot be solved analytically, a computer code was developed for determ ining the running di usion coe cient for arbitrary values of the four parameters of this problem and for given Eulerian correlation of the potential.

We have shown that this rather complicated triple stochastic process is characterized by two kinds of trajectory trappings and contains two decorrelation mechanisms. The latter are produced by the collisional cross eld di usion $\frac{1}{2}$ and by the time variation of the stochastic magnetic eld.

One of the trapping processes concerns the parallel motion and is determined by collisions which constrain the particles to return in the already visited places with probability one. This parallel trapping leads to a subdi usive transport in the absence of a decorrelation mechanism. This already known process is recovered by our method. The second kind of trapping concerns the magnetic lines which at $K_m > 1$ wind around the extrem a of the vector potential generating self-consistently magnetic islands. The elects of the magnetic line trapping in the presence of particle collisions is studied for the rst time. We show that in the absence of a decorrelation mechanism, the stochastic magnetic islands determine a transitory decay of the running di usion coelected to the trapping processes determine a nonlinear built up of Lagrangian velocity correlation and eventually the parallel motion washes out the elect of the magnetic line trapping. Consequently, the asymptotic behavior of the running di usion coelected to a subtime as in the quasilinear conditions when the stochastic magnetic line trapping.

The elect of the two decorrelation mechanisms is afterwards studied. We show that the elective dilusion coellicient and its dependence on the parameters results from a competition between the trapping and the decorrelation processes and more precisely from the temporal ordering of the characteristic times of these processes. Each one of the two decorrelation mechanisms leads to the already known dilusion laws when the stochastic magnetic islands are not present (K_m 1): Their presence (at K_m > 1) produces a complicated nonlinear interaction between the three stochastic processes which determ ines new scaling laws of the dilusion coellicient. They appear when the decorrelation time is longer than the light time f_1 but smaller than the correlation built up time b: The inst condition ensures the magnetic islands generation and the second prevents the elimination of their trapping elect by the parallel collisional motion. A particularly interesting regime is obtained for collisional decorrelation and consists of an elective dilusion coellicient that decreases when the collisional perpendicular dilusion increases (Fig. 3).

This rather complex dependence of the di usion coe cients on the plasm a param eters can be used in experiments for controlling the transport. Even without changing the characteristics of the stochastic magnetic eld, the di usion coe cient can be strongly in uenced by the param eters which describe particle collisions. A minimum of the di usion coe cient was obtained for decorrelation times of the order of the average return time for the parallel motion.

A cknow ledgem ent 1 This work has bene ted of the NATO Linkage Grant PST CLG .977397 which is acknow ledged.

- [1] A.B.Rechester and M.N.Rosenbluth, Phys.Rev.Lett. 40, 38 (1978).
- [2] B.B.K adom tzev and O.P.Pogutze, in Plasm a Physics and Controlled Nuclear Fusion Research 1978, Proceedings of the Seventh International Conference, Innsbruck (International Atom ic Energy Agency, Vienna, 1979).
- [3] R.J.Jokipii and E.N.Parker, A strophys. J. 155, 777 (1969).
- [4] P.H.Diamond, T.H.Dupree, and D.J.Tetreault, Phys. Rev. Lett. 45, 562 (1980).
- [5] J.A.Krommes, C.Oberman and R.G.Kleva, J.Plasma Phys. 30, 11 (1983).
- [6] M.B. Isichenko, Plasm a Phys. and Controlled Fusion 33, 795 (1991).
- [7] R.B.W hite and Y.Wu, Plasm a Phys. Controlled Fusion 35, 595 (1993).
- [3] J.R. Myra, P.J. Catto, H.E. Mynick, and D.E. Duvall, Phys. Fluids B 5, 1160 (1993).
- [9] F. Spineanu, M. V. lad, J.H. M. isguich, Journal of Plasm a Physics 51, 113 (1994).

- [10] Hai-Da W ang, M. Vlad, E. Vanden Eijnden, F. Spineanu, J. H. Misguich and R. Balescu, Phys. Rev. E 51, 4844 (1995).
- [11] J.H.M isguich, M.Vlad, F.Spineanu and R.Balescu, Comments Plasm a Phys. Controlled Phys. 17, 45 (1995).
- [12] M. Vlad, F. Spineanu, J. H. Misguich, and R. Balescu, Phys. Rev. E 54, 791 (1996).
- [13] M.Vlad, J.-D. Reuss, F. Spineanu and J.H.M isguich, Journal of Plasm a Phys. 59, 707 (1998).
- [14] R.Balescu, H.-D.W ang, and J.H.M isguich, Phys. Plasm as 1, 3826 (1994).
- [15] M.Vlad, F.Spineanu, J.H.M isguich and R.Balescu, Phys. Rev.E 58, 7359 (1998).
- [16] M.Vlad, F.Spineanu, J.H.Misguich, and R.Balescu, Phys. Rev. E 61, 3023 (2000).
- [17] J.H.M isguich, M.V. lad, F.Spineanu, and R.Balescu, Report EUR-CEA-FC-1556 (1995).
- [18] M. V. lad, F. Spineanu, J. H. Misguich, and R. Balescu, Phys. Rev. E 53, 5302 (1996).
- [19] M. Coronado, E. J. Vitel, and A. Akcasu, Phys. Fluids B 4, 3955 (1992).
- [20] A. Thyagara ja, I. L. Robertson, and F. A. Haas, Plasm a Phys. and Controlled Fusion 27, 1217 (1985).
- [21] H.Ludger, Phys. Fluids B 5, 3551 (1993).