D eep Inelastic Scattering from A = 3 N uclei and the N eutron Structure Function

IR. A fnan¹, F. B is 2^{2} , J. G om ez^{3} , A. T. K atram atou⁴, S. Liut⁵, W. M elnitchouk³, G. G. Petratos⁴, A. W. Thom as⁶

¹ School of Physical Sciences, Flinders University of South Australia, Bedford Park, 5042, Australia

² Universite de Liege, Departement de Physique, Institut de Physique B.5, Sart Tilman, B-4000 Liege 1, Belgium

³ Je erson Lab, 12000 Je erson Avenue, Newport News, VA 23606, USA

⁴ Kent State University, Kent, OH 44242, USA

⁵ Department of Physics, University of Virginia, Charlottesville, VA 22904, USA, and IN F N., Sezione di Roma Tre, Via della Vasca Navale, 00184 Roma, Italy, and

⁶ Special Research Centre for the Subatom ic Structure of M atter, and D epartm ent of Physics and M athem atical Physics, University of Adelaide, 5005, Australia

Abstract

We present a comprehensive analysis of deep inelastic scattering from ${}^{3}\text{H}\,\text{e}$ and ${}^{3}\text{H}$, focusing in particular on the extraction of the free neutron structure function, F_{2}^{n} . Nuclear corrections are shown to cancel to within 1{2% for the isospin-weighted ratio of ${}^{3}\text{H}\,\text{e}$ to ${}^{3}\text{H}\,\text{structure functions}$, which leads to more than an order of magnitude improvement in the current uncertainty on the neutron to proton ratio $F_{2}^{n}=F_{2}^{p}$ at large x. Theoretical uncertainties originating from the nuclear wave function, including possible non-nucleonic components, are evaluated. M easurement of the ${}^{3}\text{H}\,\text{e}$ and ${}^{3}\text{H}\,\text{structure functions}\,\text{will, in addition, determine the magnitude of the EMCC e ect in all A 3 nuclei.$

I. IN TRODUCTION

It is a som ew hat anom abus situation whereby the nuclear e ects in deep inelastic scattering (D IS) from few-nucleon systems for which the theoretical descriptions are most easily tractable, namely the deuteron, helium -3 and tritium, are the least well known experimentally. For example, the nuclear EM C e ect has been extensively studied for 4 < A < 200[1], but 20 years after the original EM C observation [2] of nucleon structure function modication in medium, it is still not known for A = 2 or 3 systems.

The lack of know ledge of the EMC e ect in A < 4 nuclei has been a major obstacle to a complete description of the nucleon structure functions them selves. The distribution of valence u and d quarks in the proton can be determined from any two observables containing linear combinations of u and d quarks, which are usually taken to be the proton and neutron structure functions, F_2^{p} and F_2^{n} . While the proton structure function is quite well constrained for light-cone momentum fractions $x = Q^2 = 2M$ < 0.8, the neutron F_2^{n} is usually extracted from data on deuterium, however, beyond x 0.5 the large nuclear corrections can result in uncertainties of up to 50% in $F_2^{n} = F_2^{p}$ [3, 4, 5, 6]. Here Q^2 and are (m inus) the photon virtuality and energy, and M is the nucleon m ass. Inclusive proton and deuteron data, which have been alm ost exclusively been used to constrain the d=u ratio, are therefore unreliable for determining the neutron structure function beyond x 0.5, and other methods must be sought.

Several alternatives for obtaining an independent linear combination of u and d quark distributions have been discussed recently, which could m inim ize or avoid the problem of nuclear corrections. These include avortagging in sem i-inclusive scattering from hydrogen, in which production at large z selects u and d quarks, respectively [7], and parity-violating ep scattering, for which the left{right polarization asymmetry arising from the { Z interference is, at leading order, proportional to d=u [8]. O ther proposals have utilized the weak charged current to couple preferentially either u ord avors, for example asymmetries in W -boson production in pp and pp collisions [9] at Ferm ilab or RHIC, or charged current e⁺ p deep inelastic scattering at HERA [10]. One of the more promising techniques appears to be sem i-inclusive D IS from a deuterium target, with coincidence detection of a low m om entum spectator proton in the target fragmentation region, which m axim izes the likelihood of scattering from a nearly on-shell neutron [11, 12].

In this paper we focus on a novel idea which would not be subject to the low rates associated with weak current reactions, nor rely on the validity of factorization of target and current hadrons in the nal state in sem i-inclusive scattering. It involves maximally exploiting the mirror symmetry of A = 3 nuclei to extract the $F_2^n = F_2^p$ ratio from the ratio of ${}^{3}\text{H} e/{}^{3}\text{H} F_2$ structure functions [13]. D i erences in the relative size of nuclear e ects in ${}^{3}\text{H} e$ and ${}^{3}\text{H}$ are quite small | essentially on the scale of charge symmetry breaking in nuclei | even though the absolute size of the EM C e ect in an A = 3 nucleus can be relatively large. P reliminary results for the expected errors in the extraction have been presented in Ref. [14]. (See also Ref. [15].) Here we discuss in greater detail the possible theoretical uncertainties associated with nuclear e ects in three-body nuclei, and experimental considerations relevant for a clean measurement of the ${}^{3}\text{H} e/{}^{3}\text{H}$ structure function ratio. Some of the latter have been summarized in Ref. [16]. In particular, we consider e ects such as di erent nuclear wave functions, charge symmetry breaking, nite Q^2 corrections, as well as non-nucleonic degrees of freedom such as six-quark clusters, and explicit nucleon o -shell e ects.

In Section II we motivate the need for new measurements of the free neutron structure

function in the hitherto unexplored kinematic region at large x, and outline the extraction of F_2^n from the $F_2^{^{3}He}$ and $F_2^{^{3}H}$ structure functions. A detailed discussion of the theoretical fram ework and the nuclear spectral functions is presented in Section III. A swell as allowing for a relatively clean extraction of the $F_2^n = F_2^p$ ratio, deep inelastic scattering from ${}^{^{3}}He/{}^{^{3}}H$ can also provide the rst indications of the absolute size of the EM C e ect in A = 3 nuclei. W ith the exception of the recent HERMES data [17] at lower x and Q² on the ratio of ${}^{^{3}}He$ to p and d cross sections, all existing data on the nuclear EM C e ect are for A 4. P redictions for the EM C ratios in ${}^{^{3}}He$ and ${}^{^{3}}H$ based on the conventional nuclear descriptions are discussed in Section III.

The sensitivity of the extracted F_2^n to nuclear e ects is dealt with in detail in Section IV, where in addition to conventional nuclearm odels of the A = 3 system in terms of well-known three-body wave functions, we exam ine more speculative models, including those involving explicit non-nucleon degrees of freedom, in order to assess the possible model-dependence of the extraction. We nd that for all models which are known to be consistent with standard nuclear phenom enology, the nuclear e ects in the ratio of the EMC e ects in ³H e and ³H cancel to within 1{2% for x < 0.8. In Section V we calculate the expected rates at which the ³H e and ³H cross sections can be determined experimentally at future facilities, such as Je erson Lab with 12 G eV electron energy. Finally, we summarize our notings in Section V I.

II. NEUTRON STRUCTURE FUNCTION AND THE A = 3 SYSTEM

In this Section we outline the theoretical motivation for determ ining precisely the neutron structure function at large x, and describe in detail the method proposed to extract F_2^n from deep inelastic ³H e and ³H structure functions.

A. Neutron Structure and Spin-Flavor Symmetry Breaking

An accurate determ ination of the neutron structure function F_2^n is essential for pinning down the momentum dependence of both the u and d quarks in the nucleon. W hile the u quark distribution in the proton is relatively well determ ined by the proton F_2 data, the d=u ratio at large x is, at leading order, usually extracted from a ratio of the neutron to proton structure functions:

$$\frac{F_2^{n}}{F_2^{p}} = \frac{1+4d=u}{4+d=u} :$$
(1)

A coording to SU (6) symmetry one would expect that u = 2d for all x, so that $F_2^n = F_2^p = 2=3$, although the data have for a long time been known to deviate strongly from this naive expectation beyond x 0.4. A number of di erent non-perturbative mechanisms have been suggested [18, 19, 20, 21, 22, 23, 24, 25] which break SU (6) symmetry, and most have been able to t the data in the region of x where n=p can be reliably extracted.

On the other hand, the x ! 1 behavior of $F_2^n = F_2^p$ predicted by the various models depends rather strongly on the assumed dynamics responsible for the symmetry breaking. In particular, whether the suppression of the d quark at large x is due to suppression of helicity anti-aligned quarks in the proton, or non-perturbative interactions which raise the energy of the scalar-isoscalar diquark components of the proton wave function, the x ! 1 lim it of $F_2^n = F_2^p$ can vary from 1/4 [18, 19] up to 3/7 [23]. Theoretical uncertainties in the

currently extracted F_2^n at large x are comparable to the di erences between the x ! 1 behaviors. In particular, whether one corrects for Ferm im otion and binding in the deuteron [6], or Ferm im otion alone [26, 27], the extracted F_2^n can appear to approach either of the predicted limits, as shown in Fig.1. (This is reminiscent of the large deuteron wave function m odel dependence of the extracted neutron electric form factor [28].)

Apart from testing non-perturbative QCD dynamics, a very practical reason for determining large-x distributions is the need to precisely constrain the input distributions for calculations of cross sections at high energy colliders. Uncertainties in parton distributions at large x and modest Q^2 translate via perturbative QCD evolution into uncertainties at high Q^2 at lower x. This was demonstrated recently by the so-called HERA anom aly [29], in which the apparent excess of events at x 0.6 and Q^2 30;000 G eV², which triggered speculation about evidence of leptoquarks, could be largely explained by a tiny modi cation in the input valence distributions at x 0.8 [30, 31, 32].

It is crucial therefore that a reliable method be found for extracting the free neutron structure function from measured cross sections. While extracting F_2^n from nuclear cross sections at large x does require know ledge of the nuclear EMC e ect, it turns out that F_2^n extracted from the ratio of deep inelastic ³He and ³H cross sections is, within the likely experimental errors, almost completely independent of the nuclear corrections.

B. Extraction of F_2^n from A = 3 M irror N uclei

Because the m agnitude of the nuclear EMC e ect increases with the binding energy (or m ass number A), light nuclei are naturally best suited for playing the role of e ective neutron targets. Ideally, one should consider systems which maxim ize the symmetry between the binding e ects on the proton and neutron. By comparing the elective Structure function' of a bound proton with the free proton structure function F_2^{P} (see Ref. [33] for a detailed discussion about the de nition of bound nucleon structure functions), one can infer the nuclear correction that must be applied to obtain the free neutron F_2^{n} from the bound neutron Structure function' the deuteron { is isoscalar, so that the proton and neutron inform ation cannot be separated through inclusive scattering alone.

The three-nucleon system, on the other hand, o ers a unique opportunity for isolating the nuclear e ects for both the bound proton and bound neutron with totally inclusive scattering. In a charge symmetric world the properties of a proton (neutron) bound in a ${}^{3}\text{H}\text{ e}$ nucleus would be identical to that of a neutron (proton) bound in ${}^{3}\text{H}$. If in addition the proton and neutron distributions in ${}^{3}\text{H}\text{ e}$ (and in ${}^{3}\text{H}$) were identical, the neutron structure function could be extracted with no nuclear corrections, regardless of the size of the EMC e ect in ${}^{3}\text{H}\text{ e}$ or ${}^{3}\text{H}$ separately.

In practice ${}^{3}\text{H} \,\text{e}\,\text{and}\,{}^{3}\text{H}$ are of course not perfect m internuclei | their binding energies for instance di er by 10% | and the p and n distributions are not quite identical. However, the A = 3 system has been studied for many years, and modern realistic A = 3 wave functions are known to rather good accuracy. In a self-consistent fram ework one can use the sam e N N interaction to describe the two-nucleon system (N N scattering, deuteron form factors, quasi-elastic eD scattering, etc), as well as to provide the basic input interaction into the three-nucleon calculation. Therefore the wave functions can be tested against a large array of observables which put rather strong constraints on the models.

We start by dening the EMC-type ratios for the ³He and ³H structure functions

(weighted by corresponding isospin factors):

$$R (^{3}He) = \frac{F_{2}^{^{3}He}}{2F_{2}^{^{p}} + F_{2}^{^{n}}};$$
(2a)

$$R(^{3}H) = \frac{F_{2}^{^{3}H}}{F_{2}^{^{p}} + 2F_{2}^{^{n}}} :$$
 (2b)

The ratio of these,

$$R = \frac{R (^{3}He)}{R (^{3}H)}; \qquad (3)$$

can be inverted to yield the ratio of free neutron to proton structure functions,

$$\frac{F_2^n}{F_2^p} = \frac{2R}{2F_2^{3H}e} + \frac{F_2^{3H}e}{2F_2^{3H}e} + \frac{F_2^{3H}}{R}$$
(4)

If the neutron and proton distributions in the A = 3 nuclei are not dram atically di erent, one might expect R 1. We stress that $F_2^n = F_2^p$ extracted from Eq. (4) does not depend on the size of the EMC e ect in ³He or ³H, but rather only on the ratio of EMC e ects in ³He and ³H. In the following sections we show that while the variation in the A = 3 EMC e ect can be up to 5% at large x, the deviation from unity of the ratio R is typically less than 1%, and is essentially independent of the model wave function.

III. DEEP INELASTIC SCATTERING FROM A = 3 NUCLEI

In this Section we outline the theoretical fram ework used to describe deep inelastic structure functions from nuclei in terms of nucleonic degrees of freedom. Corrections to this approach will be discussed in Section IV.

A. Impulse Approximation

The standard fram ework within which nucleon Ferm i motion and binding e ects are described in deep inelastic scattering from a nucleus at large x (x > 0.4) is the nuclear in pulse approximation, in which the virtual photon scatters incoherently from individual nucleons in the nucleon. Earlier calculations of the EMC e ect in A = 3 nuclei within this approach were reported in Ref. [34].

The nuclear cross section is calculated by factorizing the {nucleus interaction into { nucleon and nucleon {nucleus am plitudes. In the absence of relativistic and nucleon o -shell corrections [33, 35, 36, 38] (which for the deuteron were shown [39] to be negligible, and which are also expected to be small for A = 3), the nuclear structure function can then be calculated by sm earing the nucleon structure function with a nucleon m om entum distribution in the nucleus [40].

Corrections to the inpulse approximation appear in the guise of nal state interactions (interactions between the nucleon debris and recoil nucleus remnants), multiple rescattering of the virtual photon from more than one nucleon, as well as scattering from possible non-nucleonic constituents in the nucleus. The rescattering corrections are known to be important at small x, giving rise to nuclear shadowing for x < 0.1 [41], while m eson-exchange currents (at least for the case of the deuteron) give rise to antishadowing at small x [42, 43]. A lthough there is strong evidence for a role for virtual 's in polarized deep inelastic scattering on ³He [37] there is as yet no m evidence of a role for non-nucleonic degrees of freedom in unpolarized, nuclear deep inelastic scattering.

W ithin the impulse approximation (IA), in the region $0.3 \le x \le 0.9$ the structure function F_2^A of a nucleus with mass number A can be written (to order $p^2=M^2$ in the nucleon momentum) as:

$$F_{2}^{A}(x;Q^{2}) = d^{4}p + \frac{p_{z}}{p_{0}} S(p) F(p;Q^{2}) F_{2}^{N}(x=y;Q^{2};p^{2}); \qquad (5)$$

where p is the momentum of the bound nucleon, $y = (p_0 + p_z)=M$ is the light-cone fraction of the nuclear momentum carried by the nucleon and S (p) is the nucleon spectral function (see Section IIIB below). The kinematic factor F contains nite-Q² corrections [44],

$$F = 1 + \frac{4M p_z x^2 r}{yQ^2} \sum_{p_z}^{2} p_z^2 \frac{r^2 x^2}{y^2Q^2}; \qquad (6)$$

where $r = -jgj = 1 = p + 1 + 4M^2 x^2 = Q^2$, and jgjbeing the energy and the three-m omentum transfer, respectively, so that F + 1 as $Q^2 + 1$. The function F_2^N is the structure function of the bound (o -shell) nucleon, which in general depends on the nucleon virtuality, $p^2 \in M^2$. For non-relativistic system s, and away from the very large y region, the nucleon will not be very far o -shell, so that F_2^N can be well approximated by the free nucleon structure function (although in the numerical results below we will consider the sensitivity of our results to the p^2 dependence of F_2^N). If F_2^N is independent of p^2 , one can factorize this from the rest of the integrand in Eq. (5), which enables one to write a simple convolution formula for the nuclear structure function,

$$F_{2}^{A}(x;Q^{2}) = \int_{x}^{X} dy f(y;Q^{2}) F_{2}^{N}(x=y;Q^{2}) f F_{2}^{N}; \qquad (7)$$

where the function $f(y;Q^2)$ gives the light-cone distribution of nucleons in the nucleus, and is related to the nucleon spectral function, S(p), by:

$$f(y;Q^2) = d^4p + \frac{p_z}{p_0} + \frac{p_0 + p_z}{M} + S(p)F(p;Q^2)$$
: (8)

In the lim it Q^2 ! 1 the function f (y; Q^2) reduces to the fam iliar Q^2 independent function: $Z \qquad Z_1$

$$f(\mathbf{y}) = 2 M \mathbf{y} \quad d\mathbf{E} \qquad d\mathbf{j}\mathbf{p}\mathbf{j}\mathbf{p}\mathbf{j}\mathbf{S}(\mathbf{p}); \qquad (9)$$

where E is the separation energy, and where the lower lim it on the p integration is given by [45]:

$$p_{m in}(y; E) = \frac{1}{2} \frac{2 + 2M_{A 1}}{M_{A 1}};$$
 (10)

with = M (1 y) E and M_{A_1} is the mass of the (possibly excited) residual nucleus.

The derivation of the in pulse approximation expressions requires knowledge of the struck nucleon's o -shellness, i.e. the dependence of the nucleon structure function on the virtuality of the struck nucleon. Although a complete treatment of o -shell e ects can only be given within a fully relativistic description of nuclear dynamics, model calculations exist which can estimate these corrections for D IS from both the deuteron and complex nuclei. O -shell e ects can be described within a form alism which introduces corrections to the convolution form ula of Eq. (7). However, as explained below, although their in uence is felt mostly at large x, the ultimate e ect on the extraction of the F $_2^n = F_2^p$ ratio from the ratio R is rather sm all. (Note that some authors write the ux factor $(1 + p_z = p_0)$ in Eq. (5) as $(1 + p_z = M)$ [46], or as $(p_0 + p_z) = M$ [45]. To the order in which we work these are in fact equivalent, and constitute sm all corrections num erically.)

A further simpli cation of Eq. (7) can be made by observing that the nucleon momentum distributions f(y) are strongly peaked about y = 1, so that by expanding the nucleon structure function about this point one can obtain approximate expressions for the nuclear structure functions in terms of average separation and kinematic energies. K eeping terms up to order $p^2=M^2$ (note that E is of order $p^2=2M$) one nds:

$$F_{2}^{A}(\mathbf{x};\mathbf{Q}^{2}) \qquad F_{2}^{N}(\mathbf{x};\mathbf{Q}^{2}) + \mathbf{x}\frac{\mathbf{\theta}F_{2}^{N}(\mathbf{x};\mathbf{Q}^{2})}{\mathbf{\theta}\mathbf{x}}\frac{\mathbf{h}\mathbf{E}\mathbf{i} + \mathbf{h}\mathbf{\Gamma}_{R}\mathbf{i}}{\mathbf{M}} + \mathbf{x}^{2}\frac{\mathbf{\theta}^{2}F_{2}^{N}(\mathbf{x};\mathbf{Q}^{2})}{\mathbf{\theta}\mathbf{x}^{2}}\frac{\mathbf{h}\mathbf{T}\mathbf{i}}{\mathbf{3}\mathbf{M}}; \quad (11)$$

where

$$E_{i} = d^{4}p E S(p);$$
 (12a)

hT i =
$$\int_{7}^{2} d^4p \frac{p^2}{2M} S(p)$$
; (12b)

$$hT_{R}i = d^{4}p \frac{p^{2}}{2M_{A}} S(p); \qquad (12c)$$

are the average separation, kinetic and spectator recoil energies, respectively. Such an expansion will be useful in the next Section in identifying the physical origin of the various contributions a ecting the EMC ratios. For example, as we discuss in Section IIE, the value of hE i determ ines the position of the peak in the function f (y).

For the speci c case of an A = 3 nucleus the calculation of the nuclear structure function amounts to determ ining the nucleon spectral function from the three-body nuclear wave function. The details are discussed in the next Section, where we present two distinct and independent approaches, one by solving the hom ogeneous Faddeev equation with a given two-body interaction [47], and the other by using a variational technique [48, 49]. In terms of the proton and neutron momentum distributions in ³He, the nuclear structure function is given by:

$$F_2^{^{3}He} = 2 f_{p=^{3}He} F_2^{p} + f_{n=^{3}He} F_2^{n}$$
: (13)

Sim ilarly for $^3{\rm H}$, the structure function is evaluated from the proton and neutron m om entum distributions in $^3{\rm H}$:

$$\mathbf{F}_{2}^{^{3}_{H}} = \mathbf{f}_{p=^{3}_{H}} \quad \mathbf{F}_{2}^{p} + 2 \mathbf{f}_{n=^{3}_{H}} \quad \mathbf{F}_{2}^{n} :$$
 (14)

The proton and neutron distributions in 3 H can be related to those in 3 H e according to:

$$f_{n=^{3}H} = f_{p=^{3}He} + f_{p} + f_{p} + f_{p};$$
 (15a)

$$f_{p=^{3}H} = f_{n=^{3}He} + f_{n} + f_{n} + f_{n}$$
 (15b)

Because charge sym metry breaking e ects in nuclei are quite small, one can usually assume that $f_p = f_n = 0$, although in practice we consider both charge symmetric and charge symmetry breaking cases explicitly.

B. Three-Nucleon Spectral Function

Calculations of the structure functions of A = 3 nuclei can be performed by using realistic three-body spectral functions. In this Section we inst describe the relevant features of the spectral functions which determ ine the behavior of nuclear elects in D IS, following which we outline two dimensions of computing the three-nucleon wave function, namely, via the Faddeev equations [47, 50, 51] and the variational approach [48, 49].

To simplify the problem both theoretically and numerically, we will in the rst instance consider the three-nucleon system with exact charge symmetry, so that both the ${}^{3}\text{H}$ and ${}^{3}\text{H}$ e wave functions can be calculated simultaneously. The C oulomb interaction will of course modify the wave functions slightly through explicit charge symmetry breaking elects, giving rise to the difference between ${}^{3}\text{H}$ and ${}^{3}\text{H}$ e binding energies. We subsequently examine the elects of the binding energy on the structure functions.

The models we consider are based on two-body interactions. Possible three-body forces do not provide any signi cant improvement in the quality of the results, and are considerably more di cult to take into account. For the charge-symmetric case one can treat ${}^{3}\text{H}e$ and ${}^{3}\text{H}$ as members of an exact isospin doublet.

The nucleon spectral function is the joint probability of nding a nucleon in the nucleus A, with three m om entum p and rem ovalenergy E. If at the values of m om entum and energy transfer considered the outgoing nucleon's motion is described by a plane wave, the spectral function can be written as the sum of the momentum densities for each nal state:

$$S(p) = \frac{1}{(2)^{3}} \int_{f}^{X} d^{3}r e^{ip \cdot r} G_{f_{0}}(r) (E - (E_{2}^{f} - E_{3})); \qquad (16)$$

where E_2^{f} and E_3 are the values of the total energy of the the two-nucleon spectator system and of the initial nucleus, respectively; $G_{fo}(r)$ is the overlap between the initial and nal wave functions in coordinate space, with the A 1 (spectator) system being described in terms of a complete set of nal states. The spectral function is normalized according to:

Ζ

$$d^4 p S (p) = 1$$
: (17)

Integrating the spectral function over the energy de nest he nucleon m om entum distribution in the nucleus:

There are in general two processes which can contribute to deep inelastic scattering from 3 H e: i) two-body breakup (with a deuteron, d, in the nalstate) and ii) three-body breakup, (pn) and (pp); analogously, for 3 H one has: i) two-body breakup (d) and ii) three-body breakup, (np) and (pp).

W e write the spectral functions for the two nuclei, distinguishing between scattering from proton and neutron, as:

$$S_{^{3}He}(p) = \frac{2}{3}S_{p=^{^{3}He}}(p) + \frac{1}{3}S_{n=^{^{3}He}}(p);$$
 (19a)

$$S_{3_{\rm H}}(p) = \frac{1}{3}S_{p=3_{\rm H}}(p) + \frac{2}{3}S_{n=3_{\rm H}}(p);$$
 (19b)

where, in analogy with Eq. (15), the proton and neutron spectral functions in ${}^{3}\text{H}\,\text{e}$ and ${}^{3}\text{H}$ are related by:

$$S_{p=^{3}He}(p) = S_{n=^{3}H}(p) - S_{p}(p) + S_{p}(p);$$
 (20a)

$$S_{n=^{3}He}(p) = S_{p=^{3}H}(p) - S_{n}(p) + S_{p}(p);$$
 (20b)

with the term s $\rm S_{pm}$ (p) representing explicit isospin symmetry breaking corrections.

By breaking down the spectral functions into contributions corresponding to two-body and three-body nalstates, on has

$$S_{p}(p) = S_{p}^{(2)}(p) + S_{p}^{(3)}(p);$$
 (21a)

$$S_n(p) = S_n^{(3)}(p);$$
 (21b)

where $S_p^{(2)}$ and $S_p^{(3)}$ represent the contributions to the proton spectral function from a deuteron and (np) break up nal states, while for the neutron spectral function only the pp nal state contributes. In terms of these components, the average separation and kinetic energies can be written as:

$$hE i = \frac{2}{3}^{Z} d^{4}p S_{p}^{(2)}(p) + S_{p}^{(3)}(p) E + \frac{1}{3}^{Z} d^{4}p S_{n}(p) E$$

$$= \frac{2}{3}hE_{p}^{(2)}i + \frac{1}{3} 2hE_{p}^{(3)}i + hE_{n}i ; \qquad (22a)$$

$$hT i = \frac{2}{3} d^{4}p S_{p}^{(2)}(p) + S_{p}^{(3)}(p) \frac{p^{2}}{2M} + \frac{1}{3}^{Z} d^{4}p S_{n}(p)\frac{p^{2}}{2M}$$

$$= \frac{2}{3}hT_{p}^{(2)}i + \frac{1}{3} 2hT_{p}^{(3)}i + hT_{n}i : \qquad (22b)$$

The norm alization of the spectral function is written in terms of the norm alizations for the two-body and three-body breakup spectral functions, $N_p^{(2)}$ and $N_p^{(3)}$, as:

$$1 = \frac{2}{3}^{2} d^{4}p S_{p}^{(2)}(p) + S_{p}^{(3)}(p) + \frac{1}{3}^{2} d^{4}p S_{n}(p) = \frac{2}{3} N_{p}^{(d)} + N_{p}^{(np)} + \frac{1}{3} : (23)$$

In sum m ary: we have shown the features of the spectral function, S (p) and of the lightcone function f (y), which determ ine the behavior of the nuclear corrections to the deep inelastic structure functions at x 0.2. W hile details of the short range structure could be important in determ ining the behavior at very large x, for x $0.6\{0.7$ the nuclear m odi cations are determ ined by the values of the average rem oval and kinetic energies and therefore only loosely related to the detailed structure of the spectral function. Thus, we can safely state that nuclear e ects are under control.

Having developed the form alism, in the following we describe the evaluation of the spectral function, within the Faddeev and variational approaches, from which the nuclear structure function will be calculated.

1. Faddeev Equations

A full description of the calculation of the Faddeev wave function used here has been given in Ref. [47]. We therefore only brie y outline the calculation here. We work in momentum space using a separable potential, which further simplies the computation [52]. The wave function is written as a sum of so-called \Faddeev components" [53, 54]:

where , and are indices running from 1 to 3 (with $\frac{1}{2}$ $\frac{1}{2}$). In this equation \e" is the neutral element of the permutation group of three objects, and \()" and \()" are cyclic permutations. $\frac{1}{2}$ i is referred to as the \Faddeev component" of the wave function in which the spectators to the nucleon interact last [55].

U sing the sym m etry properties of the wave function (see e.g. Refs. [47, 54]), one writes a set of coupled equations for the Faddeev components:

$$j' i = G_0 t (j' i + j' i);$$
 (25)

where t is the usualt-m atrix de ned by the Lippm ann-Schwinger equation:

$$t(E) = V + V G_0(E) t(E) = (1 G_0(E) V)^{\perp} V;$$
 (26)

with $G_0(E) = (E H_0)^1$ and V the interaction between particles and . From these expressions one can derive a set of hom ogeneous Faddeev equations for the spectator function [56],

$$X_{N}(p) = 2 X_{N^{0}N}(E;p) dp p^{2} Z_{N^{0}N}(E;p;p) (p);$$
(27)

where Z is the kernel of the integral equation, and the matrix $\sum_{N=N^0}$ is related to the t-matrix by:

$$t_{n n^{0}} (E) = g_{n n n^{0}} (E) g_{n^{0}} :$$
 (28)

Here a three-nucleon channel is denoted by an index N and a two-nucleon channel by an index n . The form factor g_n is dened by the form of the separable potential. Details of the computation of the -m atrix and the kernel are given in Refs. 54, 57] and [47, 57, 58], respectively.

The relevance of the spectator function becomes clear if one considers the relation between and ':

$$M_{\rm N}^{\rm JI}$$
 ' = 2G₀ (E) $g_{\rm N}$, (29)

where N_N^{II} is the angular element of our partial wave decomposition for isospin I and spin J. The hom ogeneous equation (27) then enables one to compute the contribution from one

of the Faddeev components to the total wave function. The total wave function relative to the decomposition in the $_{N}^{JI}$ partial wave also requires the contributions $_{N}^{JI}$ ' and $_{N}^{JI}$ '. Since one has a system of identical particles, these two contributions are equal for obvious reasons of symmetry. Details of the computation of this contribution can be found in Ref. [47].

To exam ine the model dependence of the distribution function we use several di erent potentials, namely the \EST" (Emst-Shakin-Thaler) separable approximation to the Paris potential [59] (referred to as \PEST"), the unitary pole approximation [60] to the Reid Soft C ore (RSC) potential [61], and the Yam aguchi potential [62] with 7% mixing between ${}^{3}S_{1}$ and ${}^{3}D_{1}$ waves. The hom ogeneous Faddeev equation was solved with 5 channels for both potentials. The results for the tri-nucleon binding energies are {7.266M eV (PEST) and {8.047M eV (Yam aguchi), which di er by 14% and 5%, respectively, from the experimental ${}^{3}H$ binding energy of {8.482M eV (one expects the binding energy from this tri-nucleon calculation to be closer to the experimental ${}^{3}H$ binding energy than ${}^{3}H$ e since one does not expect C oulomb corrections for ${}^{3}H$).

The issue of the binding energy is well known, and this result is consistent with what one usually expects when the C oulom b interaction is switched o . To estimate the e ect of neglecting the C oulom b interaction in ³H e and at the same time correct the long range part of the three-body wave function due to the change in the binding energy, we have m odied the ¹S₀ potential in ³H e and ³H to reproduce their respective experimental energies. This leaves the ³S₁{³D₁ interaction responsible for the formation of the deuteron unchanged, and introduces rather strong charge symmetry breaking in the system. This approximation distributes the symmetry breaking e ects of the C oulom b interaction equally over the three particles, whereas in the exact case it should only arise from the di erence between pp and np interactions. It therefore represents an overestimate of any charge symmetry breaking e ects since one attributes to charge symmetry breaking an e ect which should partly come from three-body forces. However, this simple modi cation to the ¹S₀ interaction will allow us to study explicitly the possible e ects on the deep inelastic structure functions associated with the di erences in the binding energies of ³H e and ³H.

2. Variational Approach

In the variational approach one writes the overlap integral in coordinate space, G $_{\rm fo}(r)$, Eq. (16), as: $_{\rm Z}$

$$G_{fo}(\mathbf{r}) = N \qquad d^{3} \sim \frac{f}{2}(\mathbf{r}) \quad \frac{i}{3}(\mathbf{r};\mathbf{r});$$
 (30)

where N is a norm alization factor; $\frac{f}{2}(\sim)$ and $\frac{i}{3}(r;\sim)$ are the wave functions with eigenvalue E_2^{f} for the spectator two-body system, and with eigenvalue E_3 for the initial three-body system, respectively; f $(J_f;M_f;S_f;)$ represents the quantum numbers of the spectator system, specifying the tensor coupled states at high energy and momentum, and i (1=2;M);r and \sim are the intrinsic coordinates for the three body system [53].

The three-body wave function is found by diagonalization of the intrinsic nuclear Ham iltonian using an L-S coupling scheme, and the basis

$$j_{K} i = (L1)L; S\frac{1}{2} S; \frac{1}{2}M ;$$
 (31)

where L and l refer to two sets of harm onic oscillator wave functions with di erent harm onic oscillator parameters [64]. The wave function is then written schematically as:

where the relevant components are the ones with L = 0 and L = 2. All calculations using the variationalm ethod outlined here have been performed using the RSC [61] interaction.

The two-body spectator wave function describes either a deuteron, $\frac{f}{2}(\mathbf{r}) = \frac{f}{d}(\mathbf{r})$ (twobody channel), or an interacting nucleon pair (three-body channel). The corresponding quantum numbers and ground state energy values are: $f = (1; M_J; 1)$ and $E_2^f = 2.23$ MeV (two-body channel); $f = (J; M_J; S;)$ and $E_2^f > 0$ (three-body channel). The threebody channel wave function calculated in [49], considers states up to J = 5, using the RSC interaction up to J = 2. For higher values of J the interaction among the two nucleons is assumed to be negligible.

A nabgous issues as for the Faddeev calculations outlined above are present in the variational approach, namely, discrepancies in the theoretical values of the binding energy depending on the type of potential, the accurate handling of C oulom b e ects, and the possible presence of charge symmetry breaking e ects. These issues are examined quantitatively in Section IV.

C. Nucleon M om entum D istributions

Before proceeding to the evaluation of the structure functions in terms of the nuclear spectral functions, we rst review some general features of the spectral functions and lightcone momentum distribution, f (y).

The relevant features of the ${}^{3}\text{H}$ e spectral function are: i) A pronounced peak at E = 2 M eV, corresponding to the case in which the spectator deuteron recoils.

ii) Some strength extending to high values of the energy and momentum ($p^{>}$ 300 MeV) but lying at least three orders of magnitude below the peak. The high momentum and energy part of the spectral function is given almost entirely by the short range part of the nucleon (nucleon interaction which is actually responsible for break-up con gurations of the spectator system. In heavier nuclei these components can be calculated using two-nucleon correlations, as described by C io degli Attiet al. [65].

The function f (y) re ects the features of the spectral function described above. Namely, it has a sharp peak in the vicinity of y = 1, $y_{peak} = 1$ hE i=M (modulo spectator recoil corrections, see below), and some strength away from y_{peak} is present which integrates to a considerable fraction of the total strength. For the proton, all the distributions have a similar shape and peak value, how ever, for the neutron the variational distribution peaks at slightly smaller y and has a larger tail than the Faddeev. The origin of this is the larger momentum components in the deuteron spectator part of the neutron distribution in the variational distribution than in the corresponding Faddeev distribution.

The main contribution of f (y) in the convolution form ula is from its values around y_{peak} , namely one can write:

$$F_{2}^{A}(x;Q^{2}) = F_{2}^{N}(x=y_{peak};Q^{2}) < F_{2}^{N}(x;Q^{2}):$$
 (33)

Since F_2^N is a decreasing function of x in the interval 0.2 < x < 0.6, this gives rise to the depletion in the EMC ratio, $F_2^A = F_2^N$. At larger x, the EMC ratio rises above unity because of the di erent kinem atic boundaries a exting the sm earing, namely using the asymptotic convolution formula, the kinem atic thresholds for the free nucleon, the deuteron and A = 3 nuclei are located at x = 1, x = 2 and x = 3, respectively.

In sum m ary, the EM C e ect at interm ediate values of x (0.2×0.65) is determ ined alm ost entirely by the average values of the rem oval and kinetic energies, Eq. (33) and Eq. (11). At larger values of x, the approxim ations Eq. (33) and Eq. (11) start breaking down, and the EM C e ect is directly sensitive to the large energy and m om entum components of the spectral function.

Note also that f(y) can be translated easily into the Y-scaling" function F(Y) [66], extracted from quasi-elastic scattering. The variable Y is given in terms of y and the nucleon and nuclear masses as: $Y = (1=2) M_A M y)^2 M_{A-1}^2 \models (M_A M y)$, which allows one to relate F(Y) = f(y)=M. Unlike in D IS, the nuclear cross sections for quasi-elastic scattering are given directly in terms of f(y), so that quasi-elastic data can be used in addition to constrain models of nuclear dynamics. A quantitative description, however, of quasi-elastic scattering requires additional contributions beyond the in pulse approximation, such as from m eson-exchange currents, which do not contribute in deep inelastic scattering. In our analysis we use distributions which are consistent with those used in standard analyses of the quasi-elastic scattering data.

D. EMCE ect in A = 3 Nuclei

Before proceeding to the calculation of the ratio R of the EMC e ects in ${}^{3}\text{H}e$ and ${}^{3}\text{H}$, and the associated sensitivity of the extracted $F_{2}^{n}=F_{2}^{p}$ to R, we rst discuss the predictions of the conventional nuclear models for the absolute EMC ratios and compare with available data.

As well as o ering a relatively clean way to extract F_2^n from nuclear data, the A = 3 system is also a valuable laboratory for testing models of the EMC e ect for few-body nuclei. A lthough the determ ination of $F_2^n = F_2^p$ requires only the ratio of ${}^{3}\text{H}$ e to ${}^{3}\text{H}$ structure functions, data on the absolute values of $F_2^{3\text{He}}$ and $F_2^{3\text{H}}$ can in addition x the magnitude of the EMC e ect in A = 3 nuclei:

$$R(^{3}He) = \frac{F_{2}^{^{3}He}}{F_{2}^{^{p}}(2 + F_{2}^{^{n}} = F_{2}^{^{p}} \mathbf{j}_{xtr})};$$
(34a)

$$R(^{3}H) = \frac{F_{2}^{\circ H}}{F_{2}^{p}(1+2F_{2}^{n}=F_{2}^{p}j_{xtr})} :$$
(34b)

Unfortunately, at present there are no data at all on the F_2^{3H} structure function, and only scant information on F_2^{3He} , from a recent HERMES measurement [17], the main focus of which was the low x, low Q² region. Nevertheless, the available data can provide a useful check on the calculation.

3...

In Fig. 2 the ratio of the ${}^{3}\text{H}e$ to free nucleon (corrected for non-isoscalarity) structure functions is shown for the Faddeev (PEST) and variational wave functions, compared with the HERMES data [17] on the ratio of $({}^{3}\text{H}e)=((d) + (p))$. The di erence between the solid and dashed curves in Fig. 2 illustrates the e ect on the ratio due to possible nuclear corrections in deuterium. The various models predict qualitatively sim ilar behavior for the ratio as a function of x, with the magnitude of the depletion at $x = 0.5\{0.7 \text{ ranging from}\}$

2% in the variational approach to 4% using the Faddeev wave functions. W ithin the relatively large errors for x > 0.4, the agreem ent between the models and the experiment is reasonably good.

Similar behavior is found for the ratio of ${}^{3}\text{H}$ to isoscalar nucleon structure functions, illustrated in Fig. 3 for the Faddeev and variational calculations. The trough at x 0:6 in ${}^{3}\text{H}$ is predicted to be slightly deeper than that in ${}^{3}\text{H}$ e in all models. The dependence on the input potential is negligible, as the PEST and RSC Faddeev results illustrate. D ata on ${}^{3}\text{H}$, and better quality data extending to larger x for ${}^{3}\text{H}$ e, would clearly be of great value in constraining models of the EMC e ect in A = 3 nuclei.

IV. RATIO OF RATIOS

In this Section we discuss the model dependence of the ratio R of the ${}^{3}\text{H}\,\text{e}$ and ${}^{3}\text{H}\,\text{EM}\,\text{C}$ ratios arising from uncertainty in the nuclear wave function, the o -shell modi cations of the nucleon structure function, and possible non-nucleonic degrees of freedom in the A = 3 nuclei. W hile the magnitude of the EMC e ect in ${}^{3}\text{H}\,\text{e}$ and ${}^{3}\text{H}$ was found in the previous Section to di er by as much as several percent at x < 0.8 in di erent models, one expects the ratio of these to be considerably less model dependent.

A. Nuclear W ave Function D ependence

U sing the light-cone m on entum distributions described in Section III, the ratio R = R (³H e)=R (³H) of EMC ratios for ³H e to ³H is shown in Fig. 4 for various nuclearm odel wave functions, nam ely, Faddeev with the PEST, RSC and Y am aguchi potentials, and variational using the RSC potential. (Unless otherwise stated, in all cases the CTEQ5 parameterization [67] of parton distributions at Q² = 10 G eV² will be used for F₂^N.) The EMC e ects are seen to mostly cancel over a large range of x, out to x 0.8, with the deviation from a bentral value' R 1.01 within 1%. The larger absolute EMC e ects in ³H e and ³H predicted with the Faddeev calculations in Figs. 2 and 3 are rejected in a larger deviation of R from unity than with the variational wave functions, as seen in the three Faddeev calculations in Fig. 4. Furtherm ore, the dependence on the N N potential is very weak. In practice, the exact shape of R will not be important for the purposes of extracting $F_2^n = F_2^n$ from the $F_2^{^{3}H} = F_2^{^{3}H}$ ratio; rather, it is essential that the model dependence of the deviation of R from the central value should be small.

B. Charge Sym metry Breaking

The ratio R in Fig. 4 was calculated using three-nucleon wave functions neglecting the C oulom b interaction and working in an isospin basis [68]. To estim ate the e ect of neglecting the C oulom b interaction in ³H e and at the sam e tim e correct the long range part of the three-body wave function due to the change in the binding energy, we modify the ¹S₀ potential in the ³H e and ³H to reproduce their respective experimental energies. In this way the ³S₁ ³D₁ interaction responsible for the form ation of the deuteron is unchanged. This approximation spreads the e ect of the C oulom b interaction over both the pp and np interaction in the ¹S₀

channel. To that extent, it shifts some of the Coulomb e ects in the neutron distribution in ${}^{3}\text{H}e$ to the proton distribution. However, this simple modi cation to the ${}^{1}\text{S}_{0}$ interaction allows one to study explicitly the possible e ects associated with the di erences in the binding energies of ${}^{3}\text{H}e$ and ${}^{3}\text{H}$.

The ratio R calculated with the Faddeev (PEST) wave function modi ed according to this prescription is shown in Fig. 5 (dashed curve), compared with the charge symmetric result (solid). The e ect of this modi cation is a shift of approximately < 0.5% in R, maximalat x 0.65. The e ects of charge symmetry breaking therefore still leave a ratio which deviates from unity by < 2%.

C. Finite Q^2 E ects

The structure function ratios discussed above are calculated assuming leading twist dominance of the nucleon structure function at $Q^2 = 10 \text{ GeV}^2$. At nite Q^2 there will be contributions from both the kinematic factor F in the inelastic structure function, Eq. (5), and from higher twist (/ 1=Q²) e ects, including quasi-elastic scattering from the bound nucleon, which may not be negligible at large x [69]. To illustrate the impact of these nite Q^2 e ects on the ratio R, in Fig. 6 we show the ratio at several values of Q^2 ($Q^2 = 4 \text{ GeV}^2$ and 20 GeV²), together with the asymptotic result (F ! 1). To facilitate the comparison, all curves have been obtained using the variational A = 3 wave functions. The points denoted by bullets correspond to values of x and Q^2 that would be relevant for kinematics at a 12 GeV Je erson Lab facility [13] (see Section V and Table I below), for which Q^2 varies from $Q^2 = 3 \text{ GeV}^2$ in the lowest x bin, to $Q^2 = 14 \text{ GeV}^2$ at the highest (x 0:8). The e ect of the Q^2 dependence is clearly rather m odest.

The role of quasi-elastic scattering is illustrated by the dashed curve in Fig. 6, for $Q^2 = 4 \text{ G eV}^2$. For x < 0.8 the quasi-elastic contribution is negligible for the relevant kinem atics, with a correction of order 1% at x = 0.8. At the largest values of x, for instance, where $Q^2 = 14 \text{ G eV}^2$, we have checked that the quasi-elastic contribution is suppressed. Its e ect does start to become important, however, for x > 0.85 at xed $Q^2 < 5 \text{ G eV}^2$, as can be seen from the wiggle produced in the dashed curve in Fig. 8.

To test the sensitivity of R to higher twist corrections, we can pute the ratio using the t to the total F_2 structure function from Ref. [70], which includes both leading and subleading e ects in $1=Q^2$. The di erence between the leading twist only and leading + higher twist curves, represented by the lower and upper dashed curves in Fig. 7 (\DL" and \DL(HT)" respectively), is negligible for x < 0.8, increasing to 1% at x 0.85. The size of the higher twist corrections can be determined by taking measurements at several values of Q^2 and observing any $1=Q^2$ dependence of the structure function. In particular, since the Q^2 dependence of F_2^p has been measured in a number of earlier experiments [71], the Q^2 dependence of the extracted $F_2^n = F_2^p$ ratio can be used to separate the leading twist from the non-leading twist components of F_2^n [72].

D. Iteration Procedure

The dependence of R on di erent input nucleon structure function parameterizations is illustrated in Fig. 7, where several representative parton distribution function ts are given at $Q^2 = 10 \text{ GeV}^2$. Apart from the standard CTEQ t (solid), the results for the

GRV [73] (dot-dashed), Donnachie-Landsho (DL) [70] (dashed), and BBS [74] (dotted) parameterizations are also shown (the latter at $Q^2 = 4 \text{ GeV}^2$). For x < 0.6 there is little dependence (< 0.5%) in the ratio on the structure function input. For 0.6 < x < 0.85 the dependence is greater, but still with < 1% deviation away from the central value R 1.01. The spread in this region is due mainly to the poor know ledge of the neutron structure function at large x. Beyond x 0.85 there are few data in the deep inelastic region on either the neutron or proton structure functions, so here both the d and u quark distributions are poorly determined.

A standard assumption in most global ts of parton distributions is that d=u ! 0 as x ! 1. This assumption has recently been questioned on theoretical and phenom enological grounds [6, 9]. The BBS param eterization [74], on the other hand, incorporates constraints from perturbative QCD, and forces d=u ! 0.2 as x ! 1 [23]. The e ect of the di erent large-x behavior of the d quark is apparent only for x > 0.85, where it gives a di erence of

1{2% in R compared with the ts in which d=u ! 0.0 ne can also modify the standard CTEQ t, for example, by applying a correction factor [9] to enforce d=u ! 0.2. However, this also produces di erences in R which are < 2% for x < 0.9.

D espite the seem ingly strong dependence on the nucleon structure function input at very large x, this dependence is actually arti cial. In practice, once the ratio $F_2^{3He}=F_2^{3H}$ is measured, one can employ an iterative procedure to eliminate the dependence altogether [14, 75, 76]. Namely, after extracting $F_2^{n}=F_2^{p}$ from the data using some calculated R, the extracted F_2^{n} can then be used to compute a new R, which is then used to extract a new and better value of $F_2^{n}=F_2^{p}$. This procedure is iterated until convergence is achieved and a self-consistent solution for the extracted $F_2^{n}=F_2^{p}$ and R is obtained. The results of this procedure are shown in Fig. 8 for di erent numbers of iterations using as input $F_2^{n}=F_2^{p}=1$. The convergence is relatively rapid | by the third iteration the extracted function is alm ost indistinguishable from the exact result. Although the e ect on R from the present lack of know ledge of the nucleon structure function is < 2% for x < 0.85, this uncertainty can in principle be eliminated altogether via iteration, so that the only model dependence of R will be from the nuclear interaction in the A = 3 nucleus.

O f course the accuracy of the iteration procedure is only as good as the reliability of the form alism in Sec. III used to calculate the nuclear structure functions allows. As pointed out in Ref. [77], large corrections to the sm earing expression (5) could lead to inaccuracies in the extracted $F_2^n = F_2^p$ ratio. In particular, it was argued [77] that strong isospin-dependent o -shell e ects could give signi cantly larger deviations of R from unity than that found in Refs. [14, 75]. In the following we shall carefully exam ine the issue of o -shell e ects in A = 3 nuclei and their e ect on the R ratio.

E. Nucleon O -Shell D eform ation

The derivation of the convolution approximation in Eq. (7) assumes that the nucleon o -shell dependence in the bound nucleon structure function in Eq. (5) is negligible. In this Section we exam ine the accuracy of this assumption. The o -shell dependence of F_2^N is, as a matter of principle, not measurable, since one can always rede not the nuclear spectral function to absorb any p^2 dependence in the bound nucleon structure function. However, o -shell e ects can be identified once a particular form of the interaction of a nucleon with the surrounding nuclear medium is specified. The discussion of o -shell modi cation of the nuclear medium is therefore understood to be within the

fram ework of the nuclear spectral functions de ned in Section III.

In convolution m odels o -shell corrections can arise both kinem atically, through the transverse m otion of the nucleon in the nucleus, and dynam ically, from m odi cations of the bound nucleon's internal structure. K inem atical o -shell e ects are essentially m odel independent, as discussed in R ef. [35], while dynam ical o -shell e ects do depend on descriptions of the intrinsic deform ation of the bound nucleon structure and are therefore m odel dependent. The latter have been m odeled for instance in a covariant spectator m odel [33], in which the D IS from a bound nucleon is described in terms of relativistic vertex functions which param eterize the nucleon {quark {spectator \diquark" interaction. The dependence of the vertex functions on the quark m om entum and the \diquark" energy is constrained by tting to the on-shell nucleon (proton) structure function data, while the additional dependence on the virtuality of the o -shell nucleon can be constrained by com paring the calculated nuclear structure function with the inclusive F_2^A data.

Taking the nucleon's o -shellness into account, the bound nucleon structure function in Eq. (7) can be generalized to [33, 35, 46]:

$$F_{2}^{A}(x;Q^{2}) = dy dp^{2}'(y;p^{2};Q^{2}) F_{2}^{N}(x^{0};p^{2};Q^{2}); \qquad (35)$$

where $x^0 = x = y$ and the function ' $(y;p^2;Q^2)$ depends on the nuclear wave functions. In the absence of p^2 dependence in F_2^N , the light-cone momentum distribution f $(y;Q^2)$ in Eq. (7) would correspond to the p^2 integral of ' $(y;p^2;Q^2)$. In the approach of Ref. [35], the medium modi ed nucleon structure function F_2^N $(x^0;p^2;Q^2)$ can be evaluated in term s of a relativistic quark spectral function, $_N$, as:

$$F_{2}^{N}(x^{0};p^{2};Q^{2}) = \frac{x^{0^{2}}}{1-x^{0}} \frac{X}{x-k_{min}^{2}} \frac{Z}{4(2-)^{3}} \frac{dk^{2}}{x-k_{min}^{2}} \frac{dk^{2}}{4(2-)^{3}} (k^{2}(p);p_{X}^{2}); \qquad (36)$$

where $_{\rm N}$ depends on the virtualities of the struck quark, k², and spectator system, p_X², and the lim it $k_{\rm m in} = k_{\rm m in} (x^0; p^2; p_X^2)$ follows from the positivity constraint on the struck quark's transverse m on entum, k₂² 0. The dependence of $k_{\rm m in}$ on p² (6 M²) generates an o -shell correction which grows with A due to the A-dependence of the virtuality p² of the bound nucleon. This serves to enhance the EM C e ect at large x in comparison with naive binding m odel calculations which do not take into account nucleon o -shell e ects [45]. A ssum ing that the spectator quarks can be treated as a single system with a variable m assm²_X, the o - shell structure function in Eq. (36) can be related to the on-shell function by a p²-dependent rescaling of the argum ent x⁰, nam ely [35]:

$$F_{2}^{N}(x^{0})_{p^{2} \in M^{2}} ! F_{2}^{N}(x^{0}(p^{2}) > x^{0})_{p^{2} = M^{2}} :$$
 (37)

It is this (further) rescaling in x that is responsible for the larger e ect at large x.

The e ect of the o -shell correction on the ratio R, illustrated in Fig. 9, is a sm all (< 1%) increase in the ratio at x 0.6.0 -shell e ects of this magnitude can be expected in models of the EMC e ect where the overall modi cation of the nuclear structure function arises from a combination of conventional nuclear physics phenomena associated with nuclear binding, and a sm all medium dependence of the nucleon's intrinsic structure [1, 33, 46, 78].

O ther models of the EMC e ect, such as the color screening model for the suppression of point-like con gurations (PLC) in bound nucleons [79], attribute most or all of the EM C e ect to a medium modi cation of the internal structure of the bound nucleo, and consequently predict larger deviations of R from unity [77]. However, recent ⁴He(e;e⁰p) polarization transfer experiments [80] indicate that the magnitude of the o -shell deform ation is indeed rather small. The measured ratio of transverse to longitudinal polarization of the ejected protons in these experiments can be related to the medium modi cation of the electric to magnetic elastic form factor ratio. U sing model independent relations derived from quark-hadron duality, the medium modi cations in the form factors were related to a modi cation at large x of the deep inelastic structure function of the bound nucleon in Ref. [81]. In ⁴He, for instance, the e ect in the PLC suppression model was found [81] to be an order of magnitude larger than that allowed by the data [80], and with a di erent sign for x [>] 0:65. The results therefore place rather strong constraints on the size of the medium modi cation of the structure of the nucleon, suggesting little room for large o -shell corrections, and support a conventional nuclear physics description of the ³He/³H system as a reliable starting point for nuclear structure function calculations.

F. Nuclear Density Extrapolation M odel

The nuclear density model, which has proven successful for studying the A-dependence of the EMC e ect for heavy nuclei, stems from the empirical observation that for heavy nuclei the deviation from unity in the EMC ratio R(A) is assumed to scale with nuclear density [4]:

$$\frac{R(A_1)}{R(A_2)} \frac{1}{1} = \frac{(A_1)}{(A_2)}; \qquad (38)$$

where $(A) = 3A = (4 R_A^3)$ is the mean nuclear density and $R_A^2 = (5=3)hr^2 i_A$. Whether the concept of density is physically meaningful for a few body system such as a ³He nucleus is rather questionable [82]. However, one can use the density extrapolation ansatz to investigate the range of predictions for R, and estimate the total theoretical uncertainty.

From the empirical A = 3 charge radii [83] one nds that $({}^{3}H) = ({}^{2}He)$ 140%, so that the EMC e ect in ${}^{3}H$ is predicted to be 40% bigger than in ${}^{3}He$. However, as shown in Fig. 10, assuming that R (${}^{3}He$) can be extrapolated from the measured EMC ratios for heavy nuclei such as ${}^{56}Fe$, one still nds that ratio \Re 1j < 2% for all x < 0.85. The x-dependence predicted by density extrapolation method lies approximately between that using the standard Faddeev and variational techniques for 0.5 < x < 0.85.

G. Six-Quark Clusters

W hile most of the medium modi cation of the nuclear structure function at large x can be described in terms of incoherent scattering from bound nucleons, other e ects involving explicit quark degrees of freedom have been suggested as possible sources of EM C-type modi cations. In particular, at short nucleon {nucleon separations the e ects of quark exchange could be more prominent. Corrections to the impulse approximation arising from the exchange of quarks between nucleons in A = 3 nuclei were in fact discussed in Ref. [84] (see also [85]). There the e ect on the EM C ratio, for the isospin-averaged A = 3 nucleus, was found to be comparable to that arising from binding. However, the analysis [84] did not allow for N N correlations, which are important at large m om entum (and hence large x), so that the overall EM C e ect is likely to have been overestim ated.

The e ects of quarks which are not localized to single nucleons can alternatively be parameterized in terms of multi-quark clusters, in which six (or more) quarks form color singlets inside nuclei [86]. Six-quark con gurations in the deuteron and other nuclei have been studied in a variety of observables, including nuclear electrom agnetic form factors, N N scattering, as well as the EMC e ect. To test the possible role of quark exchange on the ratio R, we consider the e ect of six-quark clusters on ³H e and ³H structure functions (contributions from nine-quark clusters are presum ably sm all com pared with those from six-quark states). A line quark clusters are presum ably sm all com ponent of the A = 3 wave function, nor its m om entum distribution, is known, one can nevertheless estim ate their potential in portance by exam ining the e ect on R for a range of parameters.

Following Ref. [86], contributions from scattering o quarks in a six-quark cluster can be approximated by an elective six-quark structure function, $F_2^{6q}(x_{6q})$, in the nucleus, where $x_{6q} = Q^2 = 2M_{6q}$ x=2. If P_{6q} is the probability of noting a six-quark cluster in the nucleus, the net election the ³He (and similarly ³H) structure function can be approximated by:

$$F_2^{^{3}He}$$
 ! (1 P_{6q}) $F_2^{^{3}He}$ + $P_{6q}F_2^{^{6}q}$; (39)

where F_2^{3He} is the incoherent nucleon contribution. Taking a typical valence-like shape for F_2^{6q} , with the large-x behavior constrained by hadron helicity counting rules, F_2^{6q} (1 x_{6q})⁹, the e ect on R is shown in Fig. 11 for $P_{6q} = 0\%$, 2% and 4%. The overall e ect is < 1% for all x < 0.85 even for the largest six-quark probability considered. For larger values of P_{6q} the deviation from unity is in fact even smaller, cancelling some of the e ects associated with nucleon o -shell dependence, for instance. We have also considered other six-quark structure functions, and while there is some sensitivity to the exact shape of F_2^{6q} , the 1% e ect on R appears to be an approximate upper limit for all x.

V. EXPERIMENTAL CONSIDERATIONS

M easurements of the nucleon structure functions have been performed at several accelerator laboratories over the past 35 years. The highest-x measurements using proton and deuteron targets were part of the historic Stanford SLAC-M IT experiments of the late 1960's and early 1970's [87]. The natural place to continue studies of the nucleon and nuclear structure functions at high x and moderate Q^2 is Je erson Lab (JLab) with its high intensity electron accelerator and large acceptance spectrom eter facilities. The proposed energy upgrade [16] of the Continuous Electron Beam Accelerator of JLab will o er a unique opportunity to perform electron deep inelastic scattering studies o the A = 3 system, as has been recently proposed [88, 89]. The proposal calls for precise measurements of the ³H e and ³H inelastic cross sections, under identical conditions, using an 11 G eV upgraded electron beam of JLab and the H allA Facility of JLab. The inelastic electron {nucleus cross section is given in terms of the unpolarized structure functions F₁ and F₂ by:

$$\frac{d^{2}}{d dE_{0}} (E_{i}; E_{i}) = \frac{4^{2} (E_{i})^{2}}{Q^{4}} \cos^{2}(E_{i}) = \frac{F_{2}^{A}(i; Q^{2})}{M_{A}} + \frac{2F_{1}^{A}(i; Q^{2})}{M_{A}} \tan^{2}(E_{i}) = 2$$
(40)

where is the ne structure constant, E is the incident electron energy, E^0 and are the scattered electron energy and angle, = E E^0 is the energy transfer, and M_A is the nuclear mass.

The structure functions F_1^A and F_2^A are connected through the ratio $R^A = \frac{A}{L} = \frac{A}{T}$ by:

$$F_{1}^{A} = \frac{F_{2}^{A} (1 + Q^{2} = {}^{2})}{2x (1 + R^{A})};$$
(41)

where $\frac{A}{L}$ and $\frac{A}{T}$ are the nuclear virtual photoabsorption cross sections for longitudinally and transversely polarized photons. The ratio R^A has been measured to be independent of the mass number A in precise SLAC and CERN measurements using hydrogen, deuterium, iron and other nuclei (for a compilation of data see Ref. [1]).

By performing the tritium and helium measurements, under identical conditions using the same incident beam and scattered electron detection system con gurations (same E , E⁰ and), and assuming that the ratio R^A is the same for both nuclei, the ratio of the inelastic cross sections for the two nuclei provides a direct measurement of the ratio of the F₂ structure functions:

$$\frac{{}^{3}{}^{H}}{}^{(E)}(E) ; E {}^{0}(i) = \frac{F_{2}^{3}{}^{H}}{F_{2}^{3}{}^{H}} (i) ; Q^{2} (i) = \frac{F_{2}^{3}{}^{H}}{F_{2}^{3}{}^{H}} (i) ; Q^{2} (i) = \frac{F_{2}^{3}{}^{H}}{F_{2}^{3}} (i) ; Q^{2} (i) = \frac{F_{2}^{3}}{F_{2}} (i) ; Q^{2} (i) = \frac{F_{$$

The key issue for this experiment will be the availability of a high density tritium target planned for the Hall A Facility of JLab [90]. Tritium targets have been used in the past to measure the elastic form factors of ³H at Saclay [91] and M II-Bates [92]. The Saclay target contained liquid ³H at 22 K and was able to tolerate beam currents up to 10 A with very well understood beam -induced density changes. The nom inaltritium density of 0.271 g/cm ³ at the operating conditions of this target was known, from actual density measurements, to 0.5%. The M II-Bates target contained ³H gas at 45 K and 15 atm, and was able to tolerate beam currents up to 2218 m g/cm² with 2% uncertainty, using the V irial form alism for hydrogen.

G iven a high density tritium target, an entire program of elastic, quasi-elastic and inelastic m easurem ents will be possible at JLab. This program can be better accomplished by building a target sim ilar to the one used at M IT -B ates (the cooling mechanism of a target sim ilar to the Saclay one would prevent coincidence measurements). The tritium density can be better determined from comparison of the elastic cross section measured with the 45 K /15 atm cell and a cell led up with tritium at higher temperatures (ideal gas of known density). Two more cells will also be necessary for the ${}^{3}\text{He}$ measurements.

The large solid angle and the wide kinem atical coverage of the proposed M edium A coeptance D evice (M AD) H all A spectrom eter [93] will facilitate precise inelastic cross section m easurements (statistical errors of 0.25%) in a large-x range as well as valuable system atics checks using reasonably short amounts of beam time. An important system atic check would be the con m ation that the ratio R is the same for ³H and ³He. The perform ance of the above spectrom eter is expected to be comparable, if not better, to that of the SLAC 8 G eV/c spectrom eter [27] that has provided precise m easurements for absolute inelastic cross sections, inelastic cross section ratios, and di erences in R for several nuclei [94, 95, 96]. The overall system atic errors for these m easurements have been typically

2%, 0.5% and 0.01%, respectively. Since the objective of the experiment is the measurem ent of cross section ratios rather than absolute cross sections, many of the experimental errors that plague absolute measurements will cancel out. The experimental uncertainties on the ratio of cross sections should be similar to those achieved by SLAC experiments E139 [94] and E140 [95, 96], which were typically around 0.5%.

Deep inelastic scattering with an upgraded 11 GeV JLab electron beam can provide measurements for the ³H and ³H e F₂ structure functions in the x range from 0.10 to 0.82. The electron scattering angle will range from 12 to 47 and the electron scattered energy from 1.0 to 6.0 GeV. It is assumed that the MAD spectrom eter system will be instrumented with a threshold gas Cerenkov counter and a segmented lead-glass calorimeter, which will provide discrimination between scattered electrons and an associated hadronic (mostly pion) background. The above two-counter combination has provided in the past a pion rejection factor of at least 10,000 to 1 [95] that has allowed inelastic cross section measurements with negligible pion contamination for cases where the ratio of pion background to electron signal (=e) was as large as 300. The expected =e ratio for this experiment has been estimated using SLAC data from measurements of photon-nucleon cross sections [97] and is less than 300. The estimated =e ratios are given in Table I along with the kinematical parameters for the proposed \core" set of measurements of the ratio $F_2^{3H} = F_2^{3He}$ up to x = 0.82.

The estimated inelastic cross sections, counting rates and the beam time required for the above measurements are given in Table II, assuming ³H and ³H e luminosities of 5 10³⁷ cm² s¹. The rates have been estimated under the assumption that ³He^{*} d⁺ p and ³H^{*} 2 d p, using values for the proton (p) and deuteron (d) inelastic cross sections and for the ratio R from the SLAC \global" analysis [3] of all available SLAC data. The rates are based on the MAD design speci cations and include an approximation of radiative e ects. It is evident from the listed rates that the proposed experiment will be able to provide very high statistics data and perform necessary systematic studies in a timely fashion.

The 11 GeV beam and the momentum and angular range of MAD will allow measurements of R in the same x range as in the SLAC experiments by means of a Rosenbluth separation versus = $[1 + 2(1 + {}^2=Q^2)\tan^2(=2)]^1$ (the degree of the longitudinal polarization of the virtual photon mediating the scattering). The R measurements will be limited by inherent system atics uncertainties rather than statistical uncertainties as in the SLAC case. It is estimated that the R measurements will require an amount of beam time comparable to the one required for the core set of measurements listed in Table II.

The $F_2^{3H} = F_2^{3He}$ ratio is expected to be dominated by experimental uncertainties that do not cancel in the inelastic cross section ratio of 3 H to 3 H e and by the theoretical uncertainty in the calculation of the ratio R. A ssum ing that the target densities can be known to the 0.5% level and that the relative di erence in the 3 H and 3 H e radiative corrections would be 0.5% as in Refs. [94, 95], the total experimental error in the the inelastic cross section ratio of 3 H to 3 H e should be 1.0%. Such an error is comparable to a realistic maximum theoretical uncertainty (1% in the vicinity of x = 0.8) in the calculation of the ratio R.

The quality of the expected $F_2^n = F_2^p$ extracted values is shown in Fig. 12. The two sets of data in this F igure represent the extrem e possible values for the ratio $F_2^n = F_2^p$ (see F ig. 1) and are indicative of the present uncertainties in the nuclear corrections in the extraction of $F_2^n = F_2^p$ from proton and deuterium inelastic scattering data. The shaded band represents the projected uncertainty (one standard deviation error band) of the proposed JLab m easurement. The band assumes a 1% overall system atic experimental error in the measurement of the $^{^{3}H} = ^{^{3}He}$ ratio and a theoretical uncertainty in R that increases linearly from 0% at x = 0 to 1% at x = 0.82. The central value of the projected JLab band has been arbitrarily chosen, for this comparison purpose, to follow the trend obtained in the relativistic analysis of nuclear binding and Ferm im otion of R ef. [6] (see F ig. 1). It is evident that the proposed measurement will be able to unquestionably distinguish between the present com – peting extractions of the $F_2^n = F_2^p$ ratio from proton and deuterium inelastic measurements,

and determ ine its value with an unprecedented precision in an almost model-independent way.

A secondary goal of this proposed experiment would be the precise determ ination of the EMC e ect in ³H and ³He. At the present time, the available SLAC and CERN data allow for two equally compatible parametrizations [94] of the EMC e ect, within the achieved experimental uncertainties. In the rst parametrization the EMC e ect is parametrized versus the mass number A, and in the second one versus the nuclear density, . While the two parametrizations are indistinguishable for heavy nuclei, they predict quite distinct patterns for A = 3. The expected precision (1%) of this experiment for the $F_2^{^{3}H} = F_2^{^{3}He}$ ratio should easily allow to distinguish between the two competing parametrizations. The proposed measurements should bring a closure to the EMC e ect parametrization issue and provide crucial input for a more complete explanation of the origin of the EMC e ect.

VI. CONCLUSION

We have presented a comprehensive analysis of deep inelastic scattering from ${}^{3}\text{H}$ e and ${}^{3}\text{H}$ nuclei, focusing in particular on the extraction of the free neutron structure function at large x. We have demonstrated the electiveness of using the mirror symmetry of A = 3 nuclei to extract the ratio of the neutron to proton structure functions, $F_{2}^{n}=F_{2}^{p}$, free of nuclear elects to < 1{2% for all x < 0.8. This is comparable with the expected experimental errors for the simultaneous measurement of ${}^{3}\text{H}$ e and ${}^{3}\text{H}$ D IS cross sections at an energy-upgraded Je erson Lab, for instance.

The major theoretical uncertainty involved in the extraction is that associated with the nuclear wave functions of ³H e and ³H. We have examined two independent methods of calculating the nuclear spectral function, namely by solving the Faddeev equations, and using a variational approach, for a range of two-body interactions. The resulting structure function ratios have been studied as a function of x and Q² for various input nucleon structure function parameterizations. By utilizing an iterative procedure, the dependence of the extracted F_2^n on input parameterizations can be electively removed altogether. We not this procedure converges quite rapidly, requiring only 3 iterations.

We have also considered explicit charge symmetry breaking e ects in the nuclear wave functions, and e ects associated with the medium modi cation of the bound nucleon structure functions, as well as corrections to the impulse approximation arising from non-nucleonic degrees of freedom such as six-quark clusters. In all cases consistent with existing nuclear phenomenology we not that the nuclear e ects in the ratio R of ³He to ³H EMC ratios cancel to within 1{2% at the relevant kinematics, making this an extremely robust method with which to extract the free neutron structure function, and thus settle a \text-book" issue which has eluded a de nitive resolution for nearly three decades.

Once the $F_2^n = F_2^p$ ratio is determined, one can combine the free proton and deuteron data to obtain the size of the EMC e ect in the deuteron, which remains a source of controversy, via:

$$R (d) = \frac{F_2^{d}}{F_2^{p} (1 + F_2^{n} = F_2^{p} j_{xtr})};$$
(43)

where $F_2^n = F_2^p j_{\text{str}}$ is the neutron to proton ratio extracted from Eq. (4).

W hile the ratio R is not very sensitive to nuclear dynam ics in the A = 3 system, m easurem ent of the absolute ${}^{3}\text{H}$ e to ${}^{3}\text{H}$ cross sections will, on the other hand, enable one to

discrim inate between di erent models. In particular, it will allow the completion of the empirical study of nuclear e ects in deep inelastic scattering over the full range of mass numbers.

A cknow ledgm ents

This work was supported by the Australian Research Council, the U S.D epartm ent of Energy contract D E -A C 05-84ER 40150, under which the Southeastern Universities Research A sociation (SURA) operates the Thom as Je erson National A coelerator Facility (Je erson Lab), the U S.D epartm ent of Energy contract D E -FG 02-01ER 41200, and the U S.N ational Science Foundation grant PHY -0072384.

- [1] DF.Geesam an, K.Saito and AW.Thomas, Ann.Rev.Nucl.Part.Sci. 45, 337 (1995).
- [2] J.J.Aubert et al., PhysLett. 123B, 275 (1983).
- [3] L.W. .W hitlow et al, Phys. Lett. B 282, 475 (1992).
- [4] LL.Frankfurt and M.J.Strikm an, Phys. Rep. 160, 235 (1988).
- [5] S.Liutiand F.Gross, Phys. Lett. B 356, 157 (1995).
- [6] W.Melnitchouk and A.W. Thomas, Phys. Lett. B 377, 11 (1996).
- [7] W .Melnitchouk, J.Speth and A.W. Thom as, Phys.Lett.B 435, 420 (1998).
- [8] P. Souder, in Proceedings of the W orkshop on CEBAF at Higher Energies CEBAF, New port News, 1994; R. Michaels, in Physics and Instrumentation with 6-12 GeV Beams, Je erson Lab, 1998, p. 347.
- [9] W .Melnitchouk and J.C. Peng, Phys. Lett. B 400, 220 (1997).
- [10] C.Adb et al, Eur. Phys. J.C 13, 609 (2000); J. Breitweg et al., Eur. Phys. J.C 12, 411 (2000).
- [11] Je erson Lab experiment E03-012, H. Fenker, C. Keppel, S. Kuhn and W. Melnitchouk, spokespersons.
- [12] L.L.Frankfurt and M.J.Strikm an, Phys. Rep. 76, 215 (1981); S.Simula, Phys. Lett. B 387, 245 (1996); W. Melnitchouk, M. Sargsian and M.J.Strikm an, Z.Phys. A 359, 99 (1997).
- [13] G.G. Petratos et al., in Proceedings of the W orkshop on Experiments with Tritium at JLab, Je erson Lab, New port News, 1999.
- [14] IR. Afnan, F. Bissey, J. Gom ez, A.T. Katram atou, W. Melnitchouk, G.G. Petratos and A.W. Thomas, Phys. Lett. B 493, 36 (2000).
- [15] W. Melnitchouk and A.W. Thomas, in Testing QCD through Spin Observables in Nuclear Targets, University of Virginia, April 2002, nucl-th/0207056.
- [16] The Science D riving the 12 GeV Upgrade, ed.L.C ardm an et al., Je erson Lab, 2001.
- [17] K.Ackersta et al., Phys. Lett. B 475, 386 (2000).
- [18] R P. Feynman, Photon Hadron Interactions (Benjamin, Reading, Massachusetts, 1972).
- [19] F E.C lose, Phys. Lett. 43 B, 422 (1973).
- [20] F E.C lose and A W .Thom as, Phys. Lett. B 212, 227 (1988).
- [21] R.Carlitz, Phys.Lett. 58 B, 345 (1975).
- [22] N. Isgur, Phys. Rev. D 59, 034013 (1999).
- [23] G R. Farrar and D R. Jackson, Phys. Rev. Lett. 35, 1416 (1975).

- [24] W .Melnitchouk, Phys. Rev. Lett. 86, 35 (2001).
- [25] FE.Close and W.Melnitchouk, JLAB-THY-03-04; OUTP-03-03P.
- [26] A.Bodek and JL.Ritchie, Phys. Rev. D 23, 1070 (1981); D 24, 1400 (1981).
- [27] A.Bodek et al, Phys. Rev. D 20, 1471 (1979)
- [28] S.Platchkov et al., Nucl. Phys. A 510, 740 (1990).
- [29] C.Adb et al, Z.Phys.C 74, 191 (1997); J.Breitweg et al, Z.Phys.C 74, 207 (1997).
- [30] S.Kuhlmann, H.L.Laiand W.K.Tung, Phys.Lett. B 409, 271 (1997).
- [31] W .M elnitchouk and A W .Thom as, Phys.Lett.B 414, 134 (1997); F M .Ste ens, W .M elnitchouk and A W .Thom as, Eur. Phys.J.C 11, 673 (1999).
- [32] S.Kuhlmann et al, Phys.Lett.B 476, 291 (2000).
- [33] W .Melnitchouk, A.W. Schreiber and A.W. Thomas, Phys. Rev. D 49, 1183 (1994).
- [34] T.Uchiyam a and K.Saito, Phys. Rev.C 38, 2245 (1988).
- [35] F.Gross and S.Liuti, Phys.Rev.C 45, 1374 (1992).
- [36] S.A. Kulagin, W. Melnitchouk, G. Piller and W. Weise, Phys. Rev. C 52, 932 (1995).
- [37] F.Bissey, V.Guzey, M.J.Strikm an and A.W. Thom as, Phys. Rev. C 65, 064317 (2002).
- [38] W .M elnitchouk, G.Piller and A W .Thom as, Phys.Lett. B 346, 165 (1995), Phys.Rev.C 54, 894 (1996).
- [39] W .Mehitchouk, A W .Schreiber and A W .Thom as, Phys.Lett. B 335, 11 (1994).
- [40] R L. Ja e, in Relativistic Dynamics and Quark-Nuclear Physics, eds. M B. Johnson and A. Pickleseim er (W iley, New York, 1985); H. Jung and G A. M iller, Phys. Lett. B 200, 351 (1988); U.O elfke and P J. Sauer, Nucl. Phys. A 518, 593 (1990); P.J. Mulders, A W . Schreiber and H. Meyer, Nucl. Phys. A 549, 498 (1992).
- [41] G.Piller and W.Weise, Phys.Rep. 330, 1 (2000).
- [42] L.P. Kaptari, A.J. Titov, E.L. Bratkovskaya and A.Yu. Um nikov, Nucl. Phys. A 512, 684 (1990).
- [43] W .M elnitchouk and A W .Thom as, Phys. Rev. D 47, 3783 (1993); Phys. Lett. B 317, 437 (1993).
- [44] G B.W est, Phys.Lett. 37 B, 509 (1971); W B.Atwood and G B.W est, Phys.Rev.D 7, 773 (1973).
- [45] C.Cio degli Atti and S.Liuti, Phys. Rev. C 41, 1100 (1990); Phys. Rev. C 44, R1269 (1991).
- [46] SA.Kulagin, G.Piller and W.Weise, Phys. Rev. C 50, 1154 (1994).
- [47] F.Bissey, A.W. Thom as and IR. A fnan, Phys. Rev. C 64, 024004 (2001).
- [48] C.Cio degliAtti, E.Pace and G.Salme, Phys.Rev.C 21, 805 (1980).
- [49] C.Cio degliAtti, E.Pace and G.Salme, Phys.Lett. 141 B, 14 (1984).
- [50] L.D. Faddeev, M athem atical A spects of the Three-Body Problem (D aniel D avey and Co., Inc., New York, 1965).
- [51] G L. Payne, JL. Friar, B F. G ibson and IR. A fnan, Phys. Rev. C 22, 823 (1980).
- [52] E.W. Schmid and H.Ziegelm ann, The Quantum Mechanical Three-Body Problem (Pergam on Press, 1974).
- [53] IR.Afnan and N.D.Birrell, Phys.Rev.C 16,823 (1977).
- [54] J.S. Levinger, \The Two and Three Body Problem ", in Springer Tract in Modern Physics Vol.71 (Springer-Verlag, 1974).
- [55] M ore accurately, ' is defined by the equation $j' = G_0 V j i$, where V is the potential between particles and and $G_0 = (E + H_0)^{-1}$.
- [56] W C. Parke, Y. Koike, D. R. Lehm an and L.C. Maxim on, Few Body Syst. 11, 89 (1991).

- [57] IR.Afnan and AW. Thom as, Phys. Rev. C 10, 109 (1974).
- [58] IR. A fnan and AW. Thom as, \Fundam entals of Three-Body Scattering Theory", in Modern Three-Hadron Physics (Springer-Verlag, 1977).
- [59] J.Haidenbauer and W.Plessas, Phys.Rev.C 30, 1822 (1984).
- [60] T.Y. Saito and I.R. A fnan, Few Body Syst. 18, 101 (1995).
- [61] R.V.Reid, Ann.Phys. (NY) 50, 411 (1968).
- [62] Y.Yam aguchi and Y.Yam aguchi, Phys.Rev. 95, 1635 (1954).
- [63] The notation adopted in Sect. IIIB 2 di ers slightly from that used in the Faddeev approach in Sect. IIIB 1, but is consistent with that used in the literature for variational calculations.
- [64] P.Nunberg, D. Prosperiand E. Pace, Nucl. Phys. A 285, 58 (1977).
- [65] C.Cio degliAtti, S.Simula, L.L.Frankfurt and M.I.Strikman, Phys. Rev.C 44, R7 (1991);
 C.Cio degliAtti and S.Simula, Phys. Rev.C 53, 1689 (1996).
- [66] G B.W est, Phys.Rep. 18, 263 (1975).
- [67] H L.Laietal, Eur.Phys.J.C 12, 375 (2000).
- [68] W e also om it possible three-body forces since these are expected to have a negligible e ect on R .
- [69] C.Cio degliAtti, D.B.Day and S.Liuti, Phys. Rev.C 46, 1045 (1992).
- [70] A.Donnachie and P.V.Landsho, Z.Phys.C 61, 139 (1994).
- [71] P.Am audruz et al., Nucl. Phys. B 371, 3 (1992); M.V irchaux and A.M ilsztajn, Phys. Lett. B 274, 221 (1992).
- [72] S.I.Alekhin, S.A. Kulagin and S. Liuti, in preparation.
- [73] M.Gluck, E.Reya and A.Vogt, Eur. Phys. J.C 5, 461 (1998).
- [74] S.J. Brodsky, M. Burkardt and I. Schmidt, Nucl. Phys. B 441, 197 (1995).
- [75] E. Pace, G. Salm e and S. Scopetta, Nucl. Phys. A 689, 453 (2001); E. Pace, G. Salm e, S. Scopetta and A. Kievsky, Phys. Rev. C 64, 055203 (2001).
- [76] A.Yu.Umnikov, F.C.Khanna and L.P.Kaptari, Z.Phys.A 348, 211 (1994); A.Hocker and V.Kartvelishvili, Nucl. Instrum. Meth.A 372, 469 (1996).
- [77] M M. Sargsian, S. Simula and M. J. Strikman, Phys. Rev. C 66, 024001 (2002).
- [78] S.A.Kulagin, Nucl. Phys. A 640, 435 (1998).
- [79] L.L.Frankfurt and M.J.Strikm an, Nucl. Phys. B 250, 1585 (1985).
- [80] S.D ieterich et al, Phys.Lett.B 500, 47 (2001); R.Ransom e, Nucl. Phys.A 699, 360 (2002).
- [81] W .Melnitchouk, K. Tsushima, A. W. Thomas, Eur. Phys. J.A 14, 105 (2002).
- [82] W. Mehitchouk, F. Bissey, IR. A fnan and A W. Thomas, Phys. Rev. Lett. 84, 5455 (2000).
- [83] C W . de Jager, H. de Vries and C. de Vries, Atom. Data Nucl. Data Tabl. 14, 479 (1974).
- [84] P.Hoodbhoy and R.L.Ja e, Phys. Rev. D 35, 113 (1987).
- [85] M.Betz, G.Krein and T.A.J.Maris, Nucl. Phys. A 437, 509 (1985).
- [86] P.J.M ulders and A.W. Thom as, Phys. Rev. Lett. 52, 1199 (1984); M. Sato, S.Coon, H. Pimer and J. Vary, Phys. Rev. C 33, 1062 (1986); K E. Lassila and U.P. Sukhatme, Phys. Lett. B 209, 343 (1988).
- [87] J.I. Friedman, H.W. Kendall, R.E. Taylor, Nobel Lectures in Physics 1990, Rev. M od. Phys 63, 573 (1991).
- [88] G.G. Petratos et al., M easurement of the $F_2^n = F_2^p$ and d=u Ratios in Deep Inelastic Scattering o ³H and ³He, nucl-ex/0010011, in Proceedings of International W orkshop on Nucleon Structure in High x-B prken Region (HiX 2000), Temple University, Philadelphia, 2000.
- [89] G G. Petratos et al., M easurement of the $F_2^n = F_2^p$ and d=u Ratios in Deep Inelastic Scattering o ³H and ³He, Je erson Lab 12 GeV W hite Paper Proposal, JLab PAC 18, July 2000.

- [90] R D. Ransom e, A ³H Target at Je erson Lab, in Proceedings of International W orkshop on Nucleon Structure in High x-B jorken Region (HiX 2000), Temple University, Philadelphia, 2000.
- [91] A.Am roun et al, Nucl. Phys. A 579, 596 (1994).
- [92] D.Beck et al, Nucl. Instr. Meth. in Phys. Res. A 277, 323 (1989).
- [93] J.J.LeR ose and P.Brinza, in Proceedings of International W orkshop on the Nucleon Structure in the High-x Region, Temple University, Philadelphia, 2000.
- [94] J.Gom ez et al, Phys.Rev.D 49, 4348 (1994).
- [95] S.Dasu et al, Phys. Rev. D 49, 5641 (1994).
- [96] L.H. Tao et al, Z. Phys. C 70, 387 (1996).
- [97] D E.W iser, Ph.D. Thesis, University of W isconsin (1977).

x	W ² [(GeV/c) ²]	Q ² [(G eV /c) ²]	E ⁰ (GeV)	(deg)	=e
0.82	4.0	13.8	2.00	46.6	52
0.77	4.7	12.9	2.10	43.8	43
0.72	5.5	11.9	2.20	41.0	36
0.67	62	10.9	2.35	37.8	27
0.62	6.9	9.8	2.55	34.4	19
0.57	7.6	8.9	2.65	32.1	19
0.52	8.3	8.1	2.75	29.9	18
0.47	9.0	7.2	2.85	27.7	19
0.42	9.6	6.3	3.00	25.2	18
0.37	10.2	5.5	3.10	23.1	19
0.32	10.7	4.6	3.30	20.6	18
0.27	11.2	3.8	3.50	18.1	18
0.22	11.6	3.0	3.65	15.8	19

TABLE I:K inem atics of the proposed JLab experim ent [88, 89] on the m easurem ent of the $F_2^n = F_2^p$ ratio using ³H and ³H e targets for an incident electron energy of 11 G eV (see text). The parameter W² is the invariant m ass of the nalhadronic state. The last column is the estimated ratio of the pion background to the scattered electron signal.

x	ЗН е	ЗН	³ HeF	late	³ H R	ate	³ HeTime	³ H Time
	(nb/sr/GeV)	(nb/sr/GeV)	(E vent	cs/h)	(E vent	cs/h)	(h)	(h)
0.82	0.0146	0.0117	1.55	10	1.25	10	10.3	12.8
0.77	0.0308	0.0240	3.55	10	2.77	10	4.5	5.8
0.72	0.0639	0.0491	8.01	10	6.16	10	2.0	2.6
0.67	0.130	0.0996	1.80	1ð	1.38	1ð	0.9	1.2
0.62	0,261	0.202	4.02	1ð	3.12	1ð	0.5	0.5
0.57	0.463	0.364	7.76	1ð	6.10	1ð	0.5	0.5
0.52	0.801	0.639	1.43	10	1.14	10	0.5	0.5
0.47	1.35	1.10	2.51	10	2.04	10	0.5	0.5
0.42	2.35	1.95	4.58	10	3.80	10	0.5	0.5
0.37	3.89	3.30	7.84	10	6.65	10	0.5	0.5
0.32	7.00	6.07	1.50	10	1.30	10	0.5	0.5
0.27	12.8	11.3	2.91	10	2.58	10	0.5	0.5
0.22	23.3	21.1	5.53	10	5.01	10	0.5	0.5

TABLE II: Estimated values of the ${}^{3}\text{H}e$ and ${}^{3}\text{H}$ inelastic cross sections for the kinematics of Table I, expected scattered electron counting rates using JLab HallA planned facilities (see text), and required amounts of beam time for 0.25% cross section statistical uncertainties.

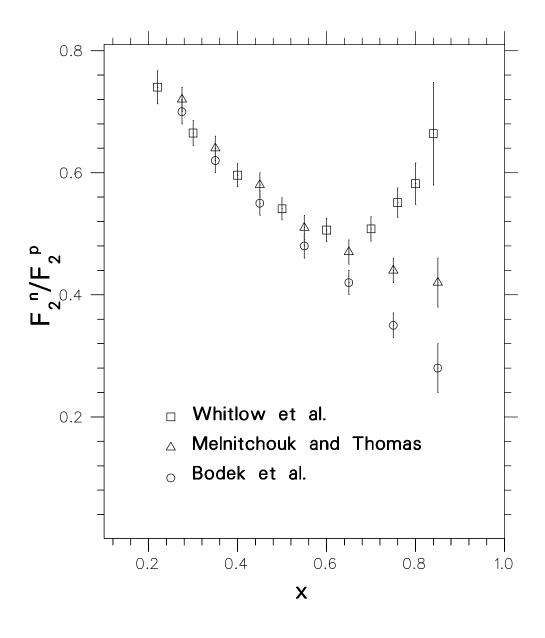


FIG. 1: Neutron to proton ratio, extracted from inclusive proton and deuteron inelastic data, correcting for the e ects of Ferm im otion and nuclear binding (M elnitchouk & Thom as [6]), Ferm i m otion only (Bodek et al. [27]), and using the density extrapolation m odel (W hitlow et al. [3]).

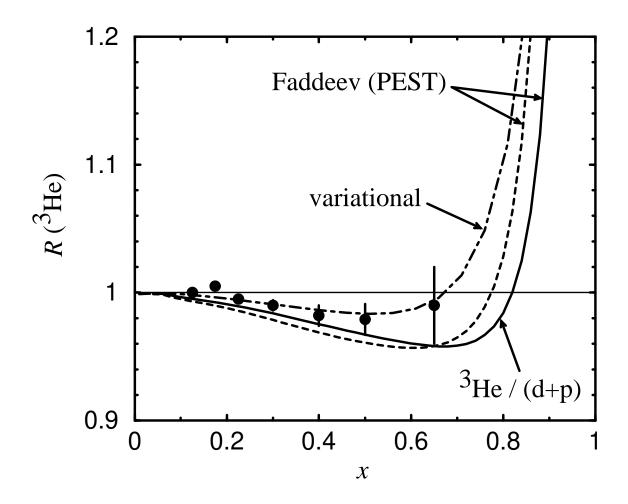


FIG.2: Nuclear EMC ratio in ³He using the Faddeev (with the PEST potential) and variational (RSC) wave functions, compared with HERMES data [17] for $({}^{3}\text{He})=((d) + (p))$. The solid curve corresponds to $F_{2}^{{}^{3}\text{He}}=(F_{2}^{d} + F_{2}^{p})$, while the dashed and dot-dashed assume no EMC e ect in the deuteron.

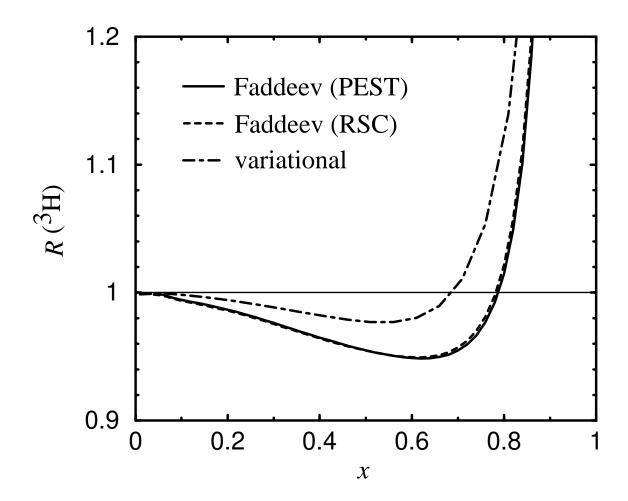


FIG.3: Nuclear EMC ratio in 3 H using the Faddeev (with PEST and RSC potentials) and variational (RSC) wave functions.

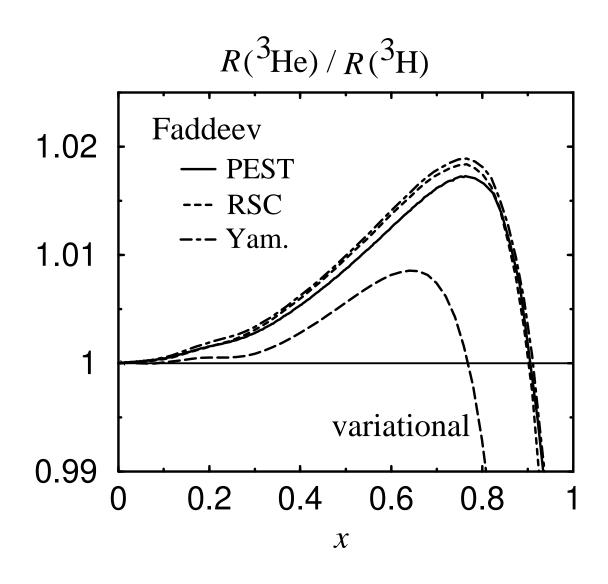


FIG. 4: Ratio R of nuclear EMC ratios for ${}^{3}\text{H}\,\text{e}$ and ${}^{3}\text{H}$ nuclei, with the nucleon momentum distribution calculated from the Faddeev (PEST, RSC, Yam aguchi) and variational (RSC) wave functions.

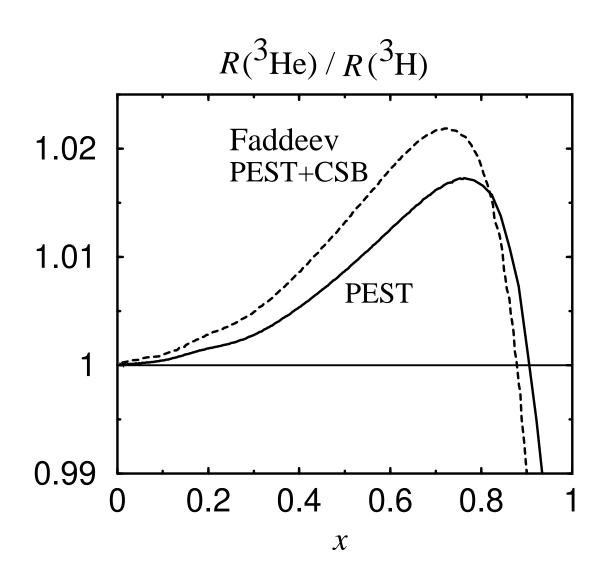


FIG.5: Ratio of nuclear EMC ratios for ${}^{3}\text{H} \text{ e and } {}^{3}\text{H}$ for the Faddeev (PEST) wave function, with (dashed) and without (solid) charge symmetry breaking (CSB) e ects.

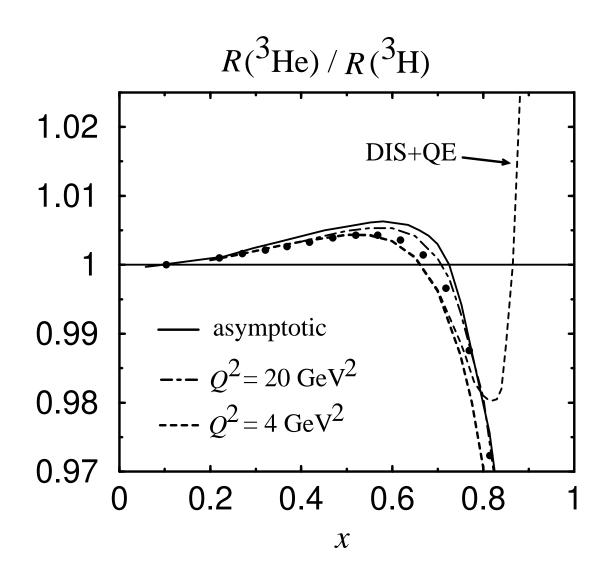


FIG.6: Q^2 dependence of the ratio R of ³H e and ³H nuclear EMC ratios, for the variational wave functions with the RSC potential. Results using the full Q^2 dependence in Eq. (5) at $Q^2 = 4 \text{ GeV}^2$ (dashed) and $Q^2 = 20 \text{ GeV}^2$ (dot-dashed) are compared with the asymptotic prediction (solid), and at varying Q^2 (led circles) ranging from $Q^2 = 3 \text{ GeV}^2$ for the lowest x bin to $Q^2 = 14 \text{ GeV}^2$ at the highest. The e ect of the quasi-elastic contribution (DIS+QE) at $Q^2 = 4 \text{ GeV}^2$ is also indicated.

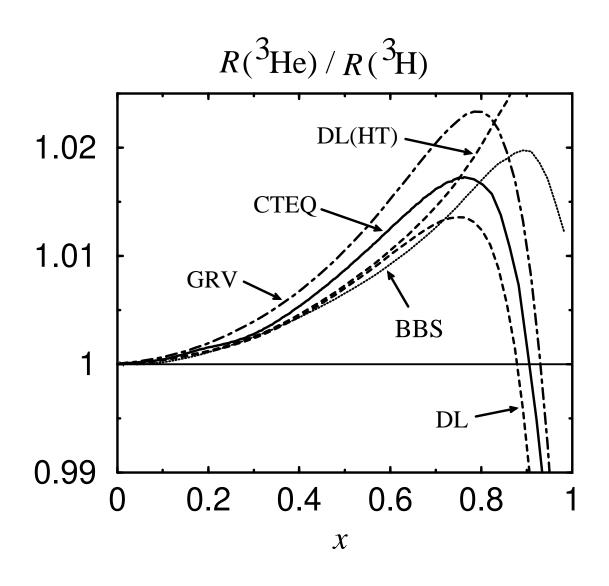


FIG.7: Ratio of nuclear EMC ratios for ${}^{3}\text{H}$ e and ${}^{3}\text{H}$ with the the Faddeev (PEST) wave functions, for various nucleon structure function parameterizations: CTEQ [67], GRV [73], BBS [74], and D onnachie-Landsho (DL) [70] with leading twist only, and with higher twist (HT) correction (dot-dashed).

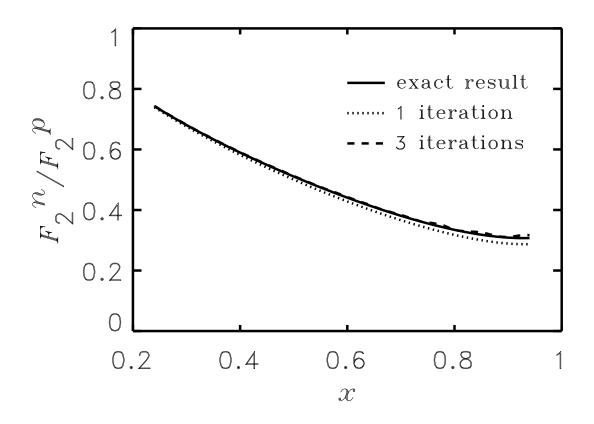


FIG. 8: Neutron to proton structure function ratio extracted from the $F_2^{^{3}He} = F_2^{^{3}H}$ ratio via the iteration procedure. The input is $F_2^{n} = F_2^{p} = 1$, and the ratio after 3 iterations is indistinguishable from the exact result.

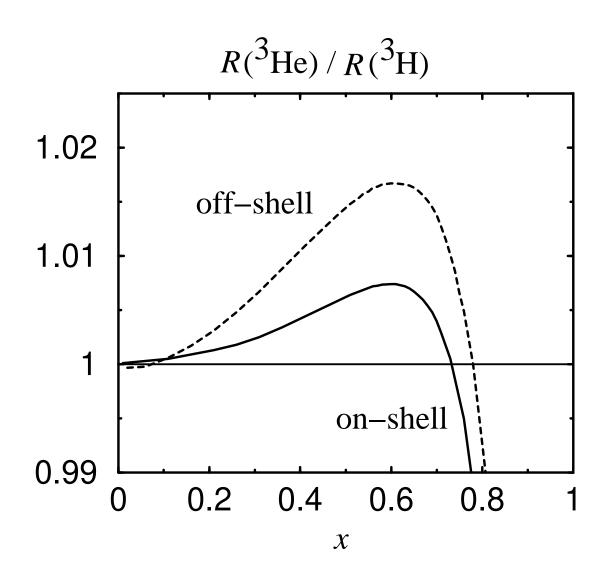


FIG.9: Ratio R of nuclear EMC ratios for ${}^{3}\text{H}e$ and ${}^{3}\text{H}$ nuclei, with (dashed) and without (solid) nucleon o -shell corrections [35] (see text), for the variational (RSC) wave function.

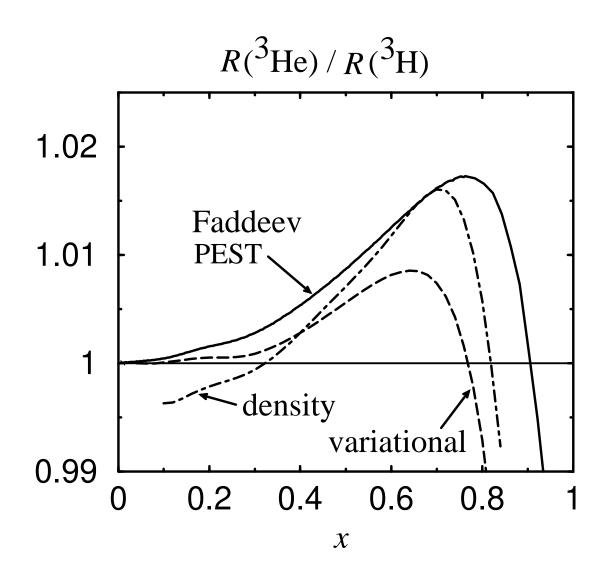


FIG.10: Ratio of nuclear EMC ratios for ${}^{3}\text{H}$ e and ${}^{3}\text{H}$ for the density extrapolation m odel, com pared with the standard Faddeev (PEST) and variational (RSC) wave functions.

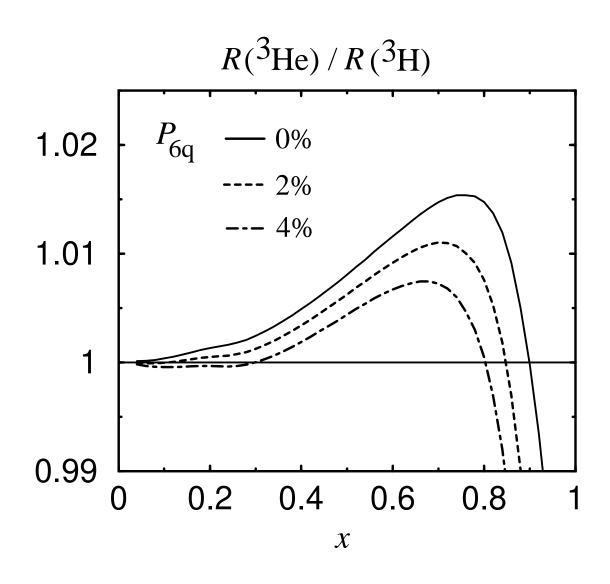


FIG.11: Ratio of nuclear EMC ratios for ${}^{3}\text{H}$ e and ${}^{3}\text{H}$ for the Faddeev (PEST) wave function, with $P_{6q} = 0\%$, 2% and 4% six-quark con gurations in the A = 3 wave function.

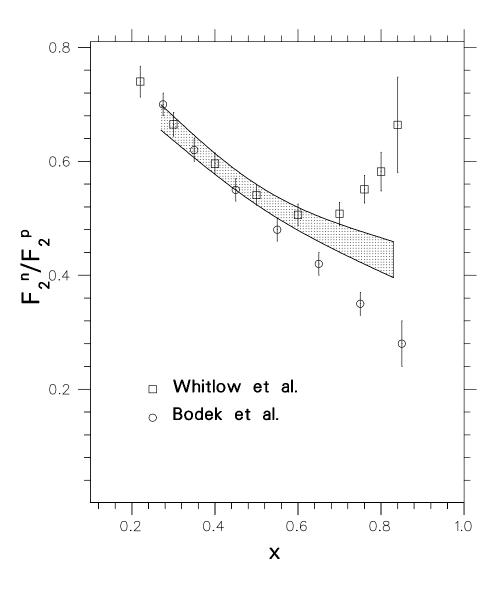


FIG.12: Two diverging extractions [3, 27] (see text and Fig.1) of the ratio $F_2^n = F_2^p$ from the same SLAC data on inelastic proton and deuteron scattering. The shaded band represents a one standard deviation error band for the proposed ³H and ³He JLab experiment [88, 89]. The central values of the band are chosen arbitrarily to follow the trend of the analysis of the same data by M elnitchouk and Thom as [6].