Generalized PSK in Space Time Coding^{*}

Guangyue Han

Department of Mathematics University of Notre Dame Notre Dame, IN 46556.

e-mail: Han.13@nd.edu *URL:* http://www.nd.edu/~eecoding/

January 14, 2003

Abstract

A wireless communication system using multiple antennas promises reliable transmission under Rayleigh flat fading assumptions. Design criteria and practical schemes have been presented for both coherent and non-coherent communication channels. In this paper we generalize one dimensional phase shift keying (PSK) signals and introduce space time constellations from generalized phase shift keying (GPSK) signals based on the complex and real orthogonal designs. The resulting space time constellations reallocate the energy for each transmitting antenna and feature good diversity products, consequently their performances are better than some of the existing comparable codes. Moreover since the maximum likelihood (ML) decoding of our proposed codes can be decomposed to one dimensional PSK signal demodulation, the ML decoding of our codes can be implemented in a very efficient way.

Index Terms-space-time coding, multiple antennas, orthogonal designs, diversity, phase shift keying

1 Introduction and Model

Multiple antenna communication systems have been actively studied recently [1, 5, 6, 9]. By exploiting the temporal and spatial diversity at both transmitter side and receiver side, such kind of systems can increase the channel capacity compared to single antenna communication systems, consequently promising more reliable data transmission for high rate applications.

We investigate a communication system under Rayleigh flat fading assumptions and we further assume fading is quasi-static over a time period of length T. Denote by M or Nthe number of transmitting or receiving antennas, respectively. Let ρ represent the expected

^{*}The author is supported in part by NSF grants DMS-00-72383 and CCR-02-05310 and by a fellowship from the Center of Applied Mathematics at the University of Notre Dame.

signal-to-noise ratio (SNR) at each receiving antenna. For the system above, the basic equation between the received signal R, which is a $T \times N$ matrix, and the transmitted signal Φ , which is chosen from a $T \times M$ matrix constellation $\mathcal{V} = \{\Phi_1, \Phi_2, \dots, \Phi_L\}$ (*L* is the constellation size), is given through:

$$R = \sqrt{\frac{\rho}{M}} \Phi H + W,$$

where the $M \times N$ matrix H accounts for the multiplicative complex Gaussian fading coefficients and the $T \times N$ matrix W accounts for the additive white Gaussian noise. The entries $h_{m,n}$ of the matrix H as well as the entries $w_{t,n}$ of the matrix W are assumed to have a statistically independent complex normal distribution $\mathcal{CN}(0,1)$. One can verify that the transmission rate is determined by L and T:

$$\mathbf{R} = \frac{\log_2(L)}{T}.$$

When the fading coefficients are unknown to the transmitter however known to the receiver, it is proven [2, 10] that the channel capacity will increase linearly with $\min\{M, N\}$. Since H is known to the receiver, for a received signal R the maximum likelihood (ML) decoder will take the following evaluation to resolve the most likely sent signal (codeword):

$$\hat{\Phi} = \arg\min_{\Phi\in\mathcal{V}} \left\| R - \sqrt{\frac{\rho}{M}} \Phi H \right\|,$$

where $\|\cdot\|$ represents Frobenius norm. Let $P_{\Phi_l,\Phi_{l'}}$ denote the probability that ML decoder is mistaking Φ_l for $\Phi_{l'}$. The upper bound of this error probability has been derived in [9]:

$$P_{\Phi_l,\Phi_{l'}} \le \frac{1}{2} \prod_{m=1}^{M} \left[1 + \frac{\rho T}{4M} \delta_m^2 (\Phi_l - \Phi_{l'}) \right]^{-N}.$$

Through the analysis of the above upper bound, design criteria for designing codes for the coherent channel with ideal channel state information (CSI) are proposed in [9]:

The Rank Criterion: In order to achieve the maximum diversity MN, the matrix $B(\Phi_l, \Phi'_l) = \Phi_l - \Phi_{l'}$ has to have full rank for any codewords Φ_l and $\Phi_{l'}$. If $B(\Phi_l, \Phi_{l'})$ has minimum rank r over the set of two tuples of distinct codewords, then a diversity rM is achieved.

The Determinant Criterion: Suppose that a diversity benefit of rM is our target. The minimum of rth roots of the sum of determinants of all $r \times r$ principal cofactors of $A(\Phi_l, \Phi_{l'}) = B(\Phi_l, \Phi_{l'})B^*(\Phi_l, \Phi_{l'})$ taken over all pairs of distinct codewords Φ_l and $\Phi_{l'}$ corresponds to the coding advantage, where r is the rank of $A(\Phi_l, \Phi_{l'})$.

Note that for the case when T = M and full diversity is achieved, the above design criteria can be simplified as follows:

Construct a constellation of matrix $\mathcal{V} = \{\Phi_1, \Phi_2, \cdots, \Phi_L\}$ such that the diversity product [5]

$$\prod \mathcal{V} = \min_{l \neq l'} \frac{1}{2} |\det(\Phi_l - \Phi_{l'})|^{1/M}$$

is as large as possible.

Orthogonal designs have been investigated for the constellation construction for coherent channels. Using a complex orthogonal design, Alamouti [1] proposed a very simple transmitter diversity scheme with 2 transmitting antennas. A very interesting coding scheme from the real orthogonal designs is presented in [8]. Applying the similar idea as in [1], the authors also explain how the symmetric structure of the orthogonal design codes leads to a much simpler decoding algorithm. However no explicit constellations have been studied in details in these work.

For a slow fading channel, for instance a fixed wireless communication system, the coherent assumption is reasonable because the transmitter can send pilot signals which allow the receiver to estimate the fading coefficients accurately. However in certain situations, due to the difficulty of measuring the fading coefficients under the practical communication environment (for instance the limited resources or a fast fading link) the above coherent model would be questionable. Because of this, researchers put their efforts into the case when the channel is non-coherent, i.e., the CSI is not known by either the transmitter or the receiver.

In [6], Hochwald and Marzetta study unitary space-time modulation for a non-coherent channel. We will use the same notations as in the coherent case, so the basic equation will be still the same:

$$R = \sqrt{\frac{\rho}{M}} \Phi H + W,$$

however in non-coherent scenarios it is assumed that the receiver does not know the exact values of the entries of H (other than their statistical distribution). Another difference is that the signal constellation $\mathcal{V} := \{\Phi_1, \Phi_2, \cdots, \Phi_L\}$ has unitary constraints: $\Phi_k^* \Phi_k = I_M$ for $k = 1, 2, \cdots, L$. The last equation simply states that the columns of Φ_k form a "unitary frame", i.e., the column vectors all have unit length in the complex vector space \mathbb{C}^T and the vectors are pairwise orthogonal. The scaled matrices $\sqrt{T}\Phi_k$, represent the codewords used during the transmission.

The decoding task asks for the computation of the most likely sent codeword $\overline{\Phi}$ given the received signal R. Under the assumption of above model the ML decoder will have to compute:

$$\hat{\Phi} = \arg \max_{\Phi \in \{\Phi_1, \Phi_2, \cdots, \Phi_L\}} \|R^* \Phi\|$$

for each received signal R (see [6]).

It has been shown in [6] that the pairwise probability of mistaking Φ_l for $\Phi_{l'}$ using ML decoding satisfies:

$$P_{\Phi_l,\Phi_{l'}} \le \frac{1}{2} \prod_{m=1}^{M} \left[1 + \frac{(\rho T/M)^2 (1 - \delta_m^2(\Phi_l^* \Phi_{l'}))}{4(1 + \rho T/M)} \right]^{-N},$$

where $\delta_m(\Phi_l^* \Phi_{l'})$ is the *m*-th singular value of $\Phi_l^* \Phi_{l'}$. An important special case occurs when T = 2M. In this situation it is customary to represent the unitary matrix Φ_k in the form:

$$\Phi_k = \frac{\sqrt{2}}{2} \begin{pmatrix} I_M \\ \Psi_k \end{pmatrix}. \tag{1.1}$$

Note that by the definition of Φ_k the matrix Ψ_k is a $M \times M$ unitary matrix. In most of the literature mentioned above researchers focus their attention on constellations having the

special form (1.1). A differential modulation scheme is discussed in [5] and this special form is used. In this scheme, one does not send the identity matrix (the upper part of the signal) every time. Instead of sending

$$\begin{pmatrix} I_M \\ \Psi_1 \end{pmatrix}, \begin{pmatrix} I_M \\ \Psi_2 \end{pmatrix}, \begin{pmatrix} I_M \\ \Psi_3 \end{pmatrix}, \cdots,$$

one sends

$$I_M, \Psi_1, \Psi_2\Psi_1, \Psi_3\Psi_2\Psi_1, \cdots$$

This increases the transmission rate by a factor of 2 to:

$$\mathbf{R} = \frac{\log_2(L)}{M} = 2\frac{\log_2(L)}{T}.$$

Let Ψ_{τ} and R_{τ} denote the sent and received signals at time τ respectively, the ML decoder of the above differential space time modulation scheme will have to compute:

$$\hat{\Psi}_{\tau} = \arg\min_{\Psi\in\mathcal{V}} \|R_{\tau} - \Psi R_{\tau-1}\|.$$

For the constellations with the special form (1.1), the pairwise error probability satisfies:

$$P_{\Phi_l,\Phi_{l'}} \le \frac{1}{2} \prod_{m=1}^{M} \left[1 + \frac{\rho^2 \delta_m^2 (\Psi_l - \Psi_{l'})}{4(1+2\rho)} \right]^{-N}.$$
 (1.2)

As explained in [5], at high SNR scenarios the right side of the above inequality is governed by the diversity product:

$$\prod \mathcal{V} = \min_{l \neq l'} \frac{1}{2} |\det(\Psi_l - \Psi_{l'})|^{1/M}.$$

So the unitary differential modulation design criterion for a non-coherent channel is to choose a constellation \mathcal{V} such that $\prod \mathcal{V}$ is as large as possible. We call a constellation \mathcal{V} fully diverse if $\prod \mathcal{V} > 0$.

Interestingly enough the normalized complex orthogonal design Alamouti codes and real orthogonal design codes can be used in non-coherent scenarios too. Our work will be mainly about non-coherent channels, however without any doubts the resulting codes can be used for coherent channels too. In this paper we will show how to construct space time codes from these schemes using generalized phase shift keying (GPSK) signals. Our results can be applied to generalized orthogonal design in [7].

This paper is organized as follows: in Section 2, three series of 2 dimensional GPSK constellations from complex orthogonal designs will be presented. An algebraic calculation will show that they have larger diversity products than the original orthogonal design constellations. As a consequence of larger diversity, the ML decoding of a GPSK constellation gives better performance. In Section 3, we explicitly construct GPSK constellations from the real orthogonal designs. Fast decoding algorithms for the proposed constellations will be presented in Section 2 and Section 3. Finally in Section 4 we will give the conclusions and some future work.

2 GPSK Constellations from the Complex Orthogonal Design

A very simple yet interesting complex orthogonal scheme is described in [1]. We will consider the normalized version of this proposed code, i.e., every element of this code is a matrix given by

$$\mathcal{O}(a,b) = \frac{1}{\sqrt{2}} \begin{pmatrix} a & b \\ -b^* & a^* \end{pmatrix}$$

where $|a|^2 = |b|^2 = 1$. Observe that $\mathcal{O}(a, b)$ is a unitary matrix and a constellation $\mathcal{O}(n)$ with size $L = n^2$ is obtained by letting a and b range over the set of n-th roots of unity

$$\vartheta = \{1, e^{2\pi i/n}, \cdots, e^{2\pi i(n-1)/n}\},\$$

namely the entries of the matrix are chosen from scaled one dimensional PSK signal set ϑ . This would be the most commonly implemented Alamouti's scheme. The diversity product of the constellation $\mathcal{O}(n)$ is

$$\prod \mathcal{O}(n) = \frac{\sqrt{2}}{2} \sin \frac{\pi}{n}$$

Note that $\mathcal{O}(n)$ is similar to ϑ in the sense that all the elements in $\mathcal{O}(n)$ have unit energy and every pair of elements differ only by the phases. $\mathcal{O}(n)$ is a subset of the special unitary group

$$SU(2) = \left\{ \begin{pmatrix} a & b \\ -b^* & a^* \end{pmatrix} ||a|^2 + |b|^2 = 1 \right\}.$$

In this section we will present three series of unitary constellations as finite subsets of SU(2).

The basic principle to decode the constellation $\mathcal{O}(n)$ has been discussed in [10]. We are going to describe this decoding process in another way with more details and generalize it to our constellations. Consider a non-coherent wireless communication system modulated by $\mathcal{O}(n)$ with 2 transmitting antennas and N receiving antennas and assume the differential unitary space time modulation [5] is used. Let X and Y denote the received matrices at time block τ and $\tau + 1$, respectively, then the ML decoder will perform the following decoding task

$$(\hat{a}, \hat{b}) = \arg\min_{a,b\in\vartheta} \left\| Y - \frac{1}{\sqrt{2}} \begin{pmatrix} a & b \\ -b^* & a^* \end{pmatrix} X \right\|^2.$$

With simple matrix manipulations, one can check that

=

$$(\hat{a}, \hat{b}) = \arg\min_{a,b\in\vartheta} \sum_{i=1}^{N} \left\| \begin{pmatrix} Y_{1i} \\ Y_{2i} \end{pmatrix} - \frac{1}{\sqrt{2}} \begin{pmatrix} a & b \\ -b^{*} & a^{*} \end{pmatrix} \begin{pmatrix} X_{1i} \\ X_{2i} \end{pmatrix} \right\|^{2}$$

$$= \arg\min_{a,b\in\vartheta} \sum_{i=1}^{N} \left\| \begin{pmatrix} Y_{1i} \\ Y_{2i}^{*} \end{pmatrix} - \frac{1}{\sqrt{2}} \begin{pmatrix} X_{1i} & X_{2i} \\ X_{2i}^{*} & -X_{1i}^{*} \end{pmatrix} \begin{pmatrix} a \\ b \end{pmatrix} \right\|^{2}$$

$$= \arg\min_{a,b\in\vartheta} \sum_{i=1}^{N} \frac{2}{|X_{1i}|^{2} + |X_{2i}|^{2}} \left\| \frac{1}{\sqrt{2}} \begin{pmatrix} X_{1i} & X_{2i} \\ X_{2i}^{*} & -X_{1i}^{*} \end{pmatrix} \begin{pmatrix} Y_{1i} \\ Y_{2i}^{*} \end{pmatrix} - \frac{1}{2} (|X_{1i}|^{2} + |X_{2i}|^{2}) \begin{pmatrix} a \\ b \end{pmatrix} \right\|^{2}$$

$$= \arg\min_{a,b\in\vartheta} \sum_{i=1}^{N} \frac{2}{|X_{1i}|^2 + |X_{2i}|^2} \left(\left| \frac{1}{\sqrt{2}} X_{1i}^* Y_{1i} + \frac{1}{\sqrt{2}} X_{2i} Y_{2i}^* - \frac{1}{2} (|X_{1i}|^2 + |X_{2i}|^2) a \right|^2 + \left| \frac{1}{\sqrt{2}} X_{2i}^* Y_{1i} + \frac{1}{\sqrt{2}} X_{1i} Y_{2i}^* - \frac{1}{2} (|X_{1i}|^2 + |X_{2i}|^2) b \right|^2 \right).$$

Further algebraic simplifications show that ML decoding is very simple:

$$(\hat{a}, \hat{b}) = \arg\max_{a,b\in\vartheta} \left(Re(a\sum_{i=1}^{N} \bar{Z}_i) + Re(b\sum_{i=1}^{N} \bar{W}_i) \right),$$
(2.1)

where $Z_i = X_{1i}^* Y_{1i} + X_{2i} Y_{2i}^*$ and $W_i = X_{2i}^* Y_{1i} + X_{1i} Y_{2i}^*$. Since *a* and *b* are independent of each other (*a* and *b* can be chosen freely in the set ϑ), the evaluations above amount to

$$\hat{a} = \arg\max_{a\in\vartheta} Re(a\sum_{i=1}^{n} \bar{Z}_i),$$

and

$$\hat{b} = \arg \max_{b \in \vartheta} Re(b \sum_{i=1}^{n} \bar{W}_i).$$

Rewrite a as $a = e^{2\pi j i/n}$ and b as $b = e^{2\pi k i/n}$ and let

$$\lfloor r \rceil = \lfloor r + 1/2 \rfloor,$$

i.e., $\lfloor r \rfloor$ denotes the smaller of the closest integers to r. The ML decoder will take the following simple form:

$$\hat{j} = \left\lfloor \frac{n \arg Z}{2\pi} \right\rceil, \qquad \hat{k} = \left\lfloor \frac{n \arg W}{2\pi} \right\rceil, \qquad (2.2)$$

where $Z = \sum_{i=1}^{n} Z_i$ and $W = \sum_{i=1}^{n} W_i$.

Assume that a communication channel is modulated by one dimensional PSK signals ϑ . Let $a = e^{2\pi l/n} \in \vartheta$ denote the sent signal at one time and Z denote the corresponding corrupted signal. The ML decoding will look for the closest signal $\hat{a} = e^{2\pi \hat{j}/n}$ to a in the signal set ϑ , i.e.,

$$\hat{j} = \left\lfloor \frac{n \arg Z}{2\pi} \right\rceil.$$
(2.3)

Compare Formula (2.2) and Formula (2.3), one can conclude that the decoding of space time code $\mathcal{O}(n)$ is decomposable and can be implemented by taking one dimensional PSK demodulation twice. The normalized Alamouti codes $\mathcal{O}(n)$'s admit very simple decoding algorithms, since roughly only 4N complex multiplications and 4N complex additions are needed. We are going to introduce other complex orthogonal codes using generalized PSK (GPSK) signals in the sequel. Instead of allocating the same energy to every transmitting antenna, we attempt to exploit the transmit diversity and optimize the power allocation. Compared to $\mathcal{O}(n)$, these codes have larger diversity, which promise good performances with ML decoding. Due to the symmetry from GPSK signals, these codes are also decomposable, therefore fast decoding algorithms can be also applied to these codes. In the following three subsections we present the constructions of these three series of constellations.

2.1 Construction 1

Let n be an even number and let $0 < r < \frac{\sqrt{2}}{2}$ be the root of the following equation

$$\left(\frac{\sqrt{2}}{2} - r\right)^2 + \left(\frac{\sqrt{2}}{2} - \sqrt{1 - r^2}\right)^2 = 4r^2 \sin^2 \frac{2\pi}{n}.$$
(2.4)

Consider the following sets of the scaled one dimensional PSK signals:

$$A_1(n) = \left\{ \sqrt{2}/2e^{i\frac{2\pi}{n}k} | k = 0, 1, \cdots, n-1 \right\},$$
$$A_2(n) = \left\{ re^{i\frac{4\pi}{n}k} | k = 0, 1, \cdots, \frac{n}{2} - 1 \right\},$$
$$A_3(n) = \left\{ \sqrt{1 - r^2} e^{i\frac{2\pi}{n}k} | k = 0, 1, \cdots, n-1 \right\}.$$

Consider the following subsets of SU(2):

$$C_1(n) = \left\{ \begin{pmatrix} a & b \\ -\bar{b} & \bar{a} \end{pmatrix} | a \in A_1(n), b \in A_1(n) \right\},$$
$$C_2(n) = \left\{ \begin{pmatrix} a & b \\ -\bar{b} & \bar{a} \end{pmatrix} | a \in A_2(n), b \in A_3(n) \right\},$$
$$C_3(n) = \left\{ \begin{pmatrix} a & b \\ -\bar{b} & \bar{a} \end{pmatrix} | a \in A_3(n), b \in A_2(n) \right\}.$$

Theorem 2.1. Let

$$\mathcal{V}_1(n) := C_1(n) \bigcup C_2(n) \bigcup C_3(n),$$

 $\mathcal{V}_1(n)$ is a fully diverse constellation of $2n^2$ elements with diversity product:

$$\prod \mathcal{V}_1(n) = \min\left\{\frac{\sqrt{2}}{2}\sin\frac{\pi}{n}, \frac{1}{2}\sqrt{(\frac{\sqrt{2}}{2}-r)^2 + (\frac{\sqrt{2}}{2}-\sqrt{1-r^2})^2}\right\}.$$

Proof. Take two elements $A \in C_i$ and $B \in C_j$. Without loss of generality, we further assume $i \leq j$. If $A, B \in C_1(n)$, then

$$|\det(A - B)| \ge (\sqrt{2}\sin\frac{\pi}{n})^2 = 2\sin^2\frac{\pi}{n}.$$

If $A \in C_1(n), B \in C_2(n)$ or $A \in C_1(n), B \in C_3(n)$ then

$$|\det(A-B)| \ge (\frac{\sqrt{2}}{2}-r)^2 + (\frac{\sqrt{2}}{2}-\sqrt{1-r^2})^2 = 2 - \sqrt{2}r - \sqrt{2}\sqrt{1-r^2}.$$

If $A \in C_2(n)$ and $B \in C_3(n)$ then

$$|\det(A - B)| \ge 2(\sqrt{1 - r^2} - r)^2.$$

If $A, B \in C_3(n)$ or $A, B \in C_2(n)$ then

$$|\det(A-B)| \ge (2r\sin\frac{2\pi}{n})^2.$$

Use the fact that r is the root of Equation (2.4) and compare the lower bounds of the diversity product in all the above cases, the claim in the theorem can be established.

The following table shows how the diversity product of $\mathcal{V}_1(n)$ compares with the diversity product of $\mathcal{O}(n)$ when $n \leq 12$.

n	r	$\frac{\sqrt{2}}{2}\sin\frac{\pi}{n} = \prod \mathcal{O}(n)$	$\frac{1}{2}\sqrt{(\frac{\sqrt{2}}{2}-r)^2+(\frac{\sqrt{2}}{2}-\sqrt{1-r^2})^2}$	$\prod \mathcal{V}_1(n)$
4	0.259	0.5	0.259	0.259
6	0.284	0.353	0.246	0.246
8	0.321	0.271	0.227	0.227
10	0.360	0.219	0.209	0.209
12	0.386	0.183	0.193	0.183

Corollary 2.2. For $n \geq 12$,

$$\prod \mathcal{V}_1(n) = \frac{\sqrt{2}}{2} \sin \frac{\pi}{n}.$$

Proof. For $n \ge 12$,

$$\frac{1}{2}\sqrt{(\frac{\sqrt{2}}{2}-r)^2 + (\frac{\sqrt{2}}{2}-\sqrt{1-r^2})^2} = r\sin\frac{2\pi}{n} = 2r\sin\frac{\pi}{n}\cos\frac{\pi}{n} \ge 2 \times 0.386\cos\frac{\pi}{12}\sin\frac{\pi}{n}$$
$$\ge \frac{\sqrt{2}}{2}\sin\frac{\pi}{n}.$$

Consequently we have

$$\prod \mathcal{V}_1(n) = \min\left\{\frac{\sqrt{2}}{2}\sin\frac{\pi}{n}, \frac{1}{2}\sqrt{(\frac{\sqrt{2}}{2}-r)^2 + (\frac{\sqrt{2}}{2}-\sqrt{1-r^2})^2}\right\} = \frac{\sqrt{2}}{2}\sin\frac{\pi}{n}.$$

The above corollary indicates that for $n \geq 12$, the GPSK constellation $\mathcal{V}_1(n)$ has the same diversity product as the orthogonal constellation $\mathcal{O}(n)$, while it has twice as many elements: $\mathcal{V}_1(n)$ has $2n^2$ elements whereas $\mathcal{O}(n)$ has n^2 elements.

Similar to the case for $\mathcal{O}(n)$, the ML decoding of $\mathcal{V}_1(n)$ boils down to Formula (2.1). However we can not separate the estimation of a, b using the simple Formula (2.2), because generally a and b are not independent anymore. If we restrict the decoding evaluation in a particular $C_i(n)$, then $\arg(a)$ and $\arg(b)$ can be chosen freely. Namely within the restricted searching area $C_i(n)$, a and b are independent of each other. Assume the originally sent codeword falls in $C_1(n)$, one can use Formula (2.2) to resolve a candidate (\hat{a}_1, \hat{b}_1) :

$$\hat{j} = \left\lfloor \frac{n \arg Z}{2\pi} \right\rfloor, \qquad \hat{k} = \left\lfloor \frac{n \arg W}{2\pi} \right\rfloor.$$

Similarly we can have candidates (\hat{a}_i, \hat{b}_i) for $C_i(n)$, where i = 2, 3. The final ML decoder will resolve the most likely sent codeword:

$$(\hat{a}, \hat{b}) = \arg \max_{\hat{a}_i, \hat{b}_i} \left(Re(a\bar{Z}) + Re(b\bar{W}) \right).$$

Again we conclude that the decoding of $\mathcal{V}_1(n)$ is decomposable and therefore $\mathcal{V}_1(n)$ admits a simple decoding. The above evaluations require roughly 4N complex multiplications and 4N complex additions, therefore the decoding of the GPSK constellation $\mathcal{V}_1(n)$ has the same complexity as that of $\mathcal{O}(n)$.

2.2 Construction 2

Let n = 2m and consider the following sets consisting of scaled one dimensional PSK signals:

$$A_{1}(n) = \left\{ re^{i\frac{2\pi}{m}j} | j = 0, 1, \cdots, m-1 \right\},$$

$$A_{2}(n) = \left\{ \sqrt{1 - r^{2}} e^{i(\frac{2\pi}{m}j + \frac{\pi}{m})} | j = 0, 1, \cdots, m-1 \right\},$$

$$A_{3}(n) = \left\{ \sqrt{1 - r^{2}} e^{i\frac{2\pi}{m}j} | j = 0, 1, \cdots, m-1 \right\},$$

$$A_{4}(n) = \left\{ re^{i(\frac{2\pi}{m}j + \frac{\pi}{m})} | j = 0, 1, \cdots, m-1 \right\},$$

where

$$r = \frac{1}{\sqrt{2\sin^2 \frac{\pi}{m} + 2\sqrt{2}\sin \frac{\pi}{m} + 2}}.$$

Based on the above signal sets, construct the following subsets of SU(2):

$$C_1(n) = \left\{ \begin{pmatrix} a & b \\ -\bar{b} & \bar{a} \end{pmatrix} | a \in A_1(n), b \in A_2(n) \right\},$$

$$C_2(n) = \left\{ \begin{pmatrix} a & b \\ -\bar{b} & \bar{a} \end{pmatrix} | a \in A_2(n), b \in A_1(n) \right\},$$

$$C_3(n) = \left\{ \begin{pmatrix} a & b \\ -\bar{b} & \bar{a} \end{pmatrix} | a \in A_3(n), b \in A_4(n) \right\},$$

$$C_4(n) = \left\{ \begin{pmatrix} a & b \\ -\bar{b} & \bar{a} \end{pmatrix} | a \in A_4(n), b \in A_3(n) \right\}.$$

Theorem 2.3. Let

$$\mathcal{V}_2(n) := C_1(n) \bigcup C_2(n) \bigcup C_3(n) \bigcup C_4(n),$$

 $\mathcal{V}_2(n)$ is a fully diverse constellation of n^2 elements with diversity product

$$\prod \mathcal{V}_2(n) = \min\left\{r\sin\frac{2\pi}{n}, \sin\frac{\pi}{n}\right\}.$$

Proof. Take two elements $A \in C_i(n)$ and $B \in C_j(n)$. Without loss of generality, we can further assume $i \leq j$. If i = j, we have

$$|\det(A-B)| \ge |re^{i\frac{2\pi}{m}k} - re^{i\frac{2\pi}{m}(k+1)}|^2 = 4r^2 \sin^2 \frac{\pi}{m}$$

If $A \in C_1(n), B \in C_2(n)$ or $A \in C_3(n), B \in C_4(n)$, one can check that

$$|\det(A-B)| \ge 2|re^{i\frac{2\pi}{m}k} - \sqrt{1-r^2}e^{i(\frac{2\pi}{m}k+\frac{\pi}{m})}| = 2(1-2\sqrt{1-r^2}r\cos\frac{\pi}{m}).$$

Similarly if $A \in C_1(n)$, $B \in C_3(n)$ or $A \in C_2(n)$, $B \in C_4(n)$,

$$|\det(A - B)| \ge 2(\sqrt{1 - r^2} - r)^2 = 2(1 - 2\sqrt{1 - r^2}r).$$

If $A \in C_1(n)$, $B \in C_4(n)$ or $A \in C_2(n)$, $B \in C_3(n)$,

$$|\det(A-B)| \ge |re^{i\frac{2\pi k}{m}k} - re^{i\frac{2\pi k}{m} + \frac{\pi}{m}}|^2 + |\sqrt{1-r^2}e^{i\frac{2\pi k}{m}k} - \sqrt{1-r^2}e^{i\frac{2\pi k}{m} + \frac{\pi}{m}}|^2 = 4\sin^2\frac{\pi}{2m}$$

It follows from the definition of r that

$$2(1 - 2\sqrt{1 - r^2}r) = 4r^2 \sin^2 \frac{\pi}{m},$$

and naturally we will have

$$2(1 - 2\sqrt{1 - r^2}r\cos\frac{\pi}{m}) \ge 2(1 - 2\sqrt{1 - r^2}r).$$

Compare the lower bounds in all the cases and take the minimum of them, we establish the claim in the theorem. $\hfill \Box$

The following table shows how the diversity product of $\mathcal{V}_2(n)$ compares with that of $\mathcal{O}(n)$ when $n \leq 14$.

n	r	$r \sin \frac{2\pi}{n}$	$\sin \frac{\pi}{n}$	$\prod \mathcal{V}_2(n)$	$\prod \mathcal{O}(n)$
4	0.383	0.383	0.707	0.383	0.5
6	0.410	0.355	0.500	0.355	0.354
8	0.447	0.316	0.355	0.316	0.271
10	0.479	0.282	0.309	0.282	0.219
12	0.505	0.253	0.259	0.253	0.183
14	0.527	0.229	0.222	0.222	0.157

Corollary 2.4. For $n \ge 14$,

$$\prod \mathcal{V}_2(n) = \sin \frac{\pi}{n}$$

Proof. According to the definition of r,

$$2(1 - 2\sqrt{1 - r^2}r) = 4r^2 \sin^2 \frac{\pi}{m}$$

One can also check that

=

$$4r^{2}\sin^{2}\frac{\pi}{m} = 16r^{2}\sin^{2}\frac{\pi}{2m}\cos^{2}\frac{\pi}{2m} = 4r^{2}\cos^{2}\frac{\pi}{2m}(4\sin^{2}\frac{\pi}{2m})$$
$$= \frac{4\cos^{2}\frac{\pi}{2m}}{2\sin^{2}\frac{\pi}{m} + 2\sqrt{2}\sin\frac{\pi}{m} + 2}(4\sin^{2}\frac{\pi}{2m}) \ge \frac{4\cos^{2}\frac{\pi}{14}}{2\sin^{2}\frac{\pi}{7} + 2\sqrt{2}\sin\frac{\pi}{7} + 2}(4\sin^{2}\frac{\pi}{2m}) \ge 4\sin^{2}\frac{\pi}{2m}.$$

Consequently one concludes that

$$\prod \mathcal{V}_2(n) = \min\left\{r\sin\frac{\pi}{m}, \sin\frac{\pi}{2m}\right\} = \sin\frac{\pi}{n}.$$

For $n \geq 14$, the constellation $\mathcal{V}_2(n)$ has as many elements as the constellation $\mathcal{O}(n)$, however its diversity product is larger than that of $\mathcal{O}(n)$ by a factor of $\sqrt{2}$, i.e., $\prod \mathcal{V}_2(n) = \sqrt{2} \prod \mathcal{O}(n)$. The corollary indicates that we could allocate different power to the transmitting antennas to achieve more reliable transmission, while still keeping the total energy. Similar to the case for $\mathcal{V}_1(n)$, one can apply exactly the same algorithm to achieve the ML decoding for $\mathcal{V}_2(n)$. It can be easily seen that these two algorithms have the same complexity.

2.3 Construction 3

We will take further efforts to explore the subsets of SU(2). In the following we are going to describe a series of unitary constellation $\mathcal{V}_3(n)$. For the sample program implemented to construct $\mathcal{V}_3(n)$, we refer to [3]. Now for given integers n > 0 and $0 \le k \le n$, we define

$$N_{0} = 1, N_{k} = \frac{\pi}{\left[\arccos \frac{\sin \frac{\pi}{4n}}{\cos \frac{(n-k)\pi}{2n}} \right]}, k = 1, 2, \cdots, n,$$
$$M_{k} = \frac{\pi}{\left[\arccos \frac{\sin \frac{\pi}{4n}}{\sin \frac{(n-k)\pi}{2n}} \right]}, k = 0, 1, \cdots, n-1, M_{n} = 1,$$
$$C_{k}(n) = \left\{ \left(\begin{array}{c} a_{k,j} & b_{k,l} \\ -\bar{b}_{k,l} & \bar{a}_{k,j} \end{array} \right) | a_{k,j} = \cos \frac{(n-k)\pi}{2n} e^{i\frac{2j\pi}{N_{k}}}, b_{k,l} = \sin \frac{(n-k)\pi}{2n} e^{i\frac{2l\pi}{M_{k}}} \right\}$$

Theorem 2.5. Let

$$\mathcal{V}_3(n) = \bigcup_{k=0}^n C_k(n),$$

 $\mathcal{V}_3(n)$ is a fully diverse constellation of $\sum_{k=0}^n M_k N_k$ elements with diversity product

$$\prod \mathcal{V}_3(n) = \sin \frac{\pi}{4n}.$$

Proof. Pick two distinct elements $A, B \in \mathcal{V}$,

$$A = \begin{pmatrix} a & b \\ -\bar{b} & \bar{a} \end{pmatrix}, \qquad \qquad B = \begin{pmatrix} c & d \\ -\bar{d} & \bar{c} \end{pmatrix}.$$

One can verify that

$$|\det(A - B)| = \det(A - B) = |a - c|^2 + |b - d|^2.$$

So if $|a| \neq |c|$, then we have

$$|\det(A-B)| = |a-c|^2 + |b-d|^2 \ge (|a|-|c|)^2 + (|b|-|d|)^2 \ge 2 - 2\cos\frac{\pi}{2n},$$

and it can be verified that the equality holds if there is a $k \in \{0, 1, \dots, n\}$ such that $A \in C_k(n)$ and $B \in C_{k+1}(n)$ or alternatively $B \in C_k(n)$ and $A \in C_{k+1}(n)$. In the case that |a| = |c|, we will have

$$|\det(A-B)| = |a-c|^2 + |b-d|^2 \ge \max\{|a-c|^2, |b-d|^2\} \ge 2 - 2\cos\frac{\pi}{2n}.$$

Therefore for all the cases, we have

$$|\det(A-B)| \ge 2 - 2\cos\frac{\pi}{2n}.$$

One checks that the lower bound for each case can be reached. So for constellation $\mathcal{V}_3(n)$, it follows that

$$\prod \mathcal{V}_3(n) = \frac{1}{2} (2 - 2\cos\frac{\pi}{2n})^{\frac{1}{2}} = \sin\frac{\pi}{4n}.$$

Corollary 2.6. When $n \to \infty$, $\mathcal{V}_3(n)$ will have have $O(n^3)$ elements and have the diversity product $O(\frac{1}{n})$.

Proof. For $k = 1, 2, \dots, n$,

$$N_k = \frac{\pi}{\left\lfloor \arcsin\frac{\sin\frac{\pi}{4n}}{\cos\frac{(n-k)\pi}{2n}} \right\rfloor} \le \frac{\pi}{\left\lfloor \arcsin\sin\frac{\pi}{4n} \right\rfloor} \le 4n.$$

Similarly for $k = 0, 1, \dots, n-1$,

$$M_k = \frac{\pi}{\left\lfloor \arcsin\frac{\sin\frac{\pi}{4n}}{\sin\frac{(n-k)\pi}{2n}} \right\rfloor} \le \frac{\pi}{\left\lfloor \arcsin\frac{\pi}{4n} \right\rfloor} \le 4n.$$

Hence we derive an asymptotic upper bound for the cardinality of $\mathcal{V}_3(n)$,

$$|\mathcal{V}_3(n)| = \sum_{k=0}^n |C_k(n)| = \sum_{k=0}^n M_k N_k \le 2n + 16(n-1)n^2 \le O(n^3).$$

In the following we are going to derive an asymptotic lower bound for $|\mathcal{V}_3(n)|$. First pick two real numbers α, β such that

$$0 < \alpha < \beta < 1.$$

For k such that $\alpha n < k < \beta n$ (such k always exists when n is large enough), we have

$$N_k = \frac{\pi}{\left\lfloor \arcsin\frac{\sin\frac{\pi}{4n}}{\cos\frac{(n-k)\pi}{2n}} \right\rfloor} \ge \frac{\pi}{\left\lfloor \arcsin\frac{\sin\frac{\pi}{4n}}{\cos\frac{(1-\alpha)\pi}{2}} \right\rfloor}$$

Utilizing the fact that

 $\sin x \sim x \sim \arcsin x,$

when x is close to 0. When n is large enough, one derives

$$N_k \ge 4\cos\frac{(1-\alpha)\pi}{2}n.$$

Similarly

$$M_k \ge 4\sin\frac{(1-\beta)\pi}{2}n.$$

Therefore we have an asymptotic lower bound for the cardinality of $\mathcal{V}_3(n)$,

$$|\mathcal{V}_3(n)| \ge \sum_{\alpha n < k < \beta n} M_k * N_k \ge 16(\beta - \alpha) \sin \frac{(1 - \beta)\pi}{2} \cos \frac{(1 - \alpha)\pi}{2} n^3 \ge O(n^3).$$

Combining the upper bound and lower bound, we conclude that $\mathcal{V}_3(n)$ has $O(n^3)$ elements with diversity product $\sin(\pi/(4n)) = O(1/n)$.

This corollary indicates that asymptotically $\mathcal{V}_3(n)$ will have much better diversity product compared to $\mathcal{O}(n), \mathcal{V}_1(n), \mathcal{V}_2(n)$, because the other three constellations asymptotically will have $O(n^2)$ elements and have diversity product $O(\frac{1}{n})$. Observe that SU(2) in fact can be viewed as 3 dimensional unit sphere. Finding a constellation with the optimal diversity product can be converted to a sphere packing problem on this unit sphere. For *n* points on a 3 dimensional unit sphere, the largest minimum distance one can hope for is asymptotically $O(1/n^{1/3})$. Therefore when *n* becomes large, asymptotically $\mathcal{V}_3(n)$ is the best constellation over all the subsets of SU(2). Table 1 shows the diversity product of constellation $\mathcal{V}_3(n)$.

The ML decoding of $\mathcal{V}_3(n)$ is also decomposable and it roughly requires 4N + 2n complex multiplications and 4N + 2n complex additions, therefore asymptotically it requires $O(N) + O(L^{1/3})$ complex multiplications and additions. One can see from Table 1 that for reasonably small values of n the constellation size grows rapidly. For example when the constellation size L is already huge (10770), n is still reasonably small (13). So even if we are dealing with a high rate constellation, the decoding process of $\mathcal{V}_3(n)$ is still very simple.

n	size	diversity product
3	124	0.259
4	293	0.195
5	582	0.156
6	974	0.131
7	1640	0.112
8	2438	0.098
9	3510	0.087
10	4898	0.078
11	6516	0.071
12	8433	0.065
13	10770	0.060

Table 1: the diversity product of $\mathcal{V}_3(n)$

We compare different codes from GPSK signals with transmission rate around 4.5 in Figure 1. One can see that $\mathcal{V}_3(5)$ outperforms other constellations even with the highest transmission rate. Of course the decoding of $\mathcal{V}_3(5)$ is a little more complex than other constellations, however the sacrifice in decoding efficiency is worthwhile for the remarkably gained performance.

We compare the GPSK constellations with the Cayley codes [4] in Figure 2. One can see that $\mathcal{V}_1(44)$ with transmission rate R = 5.9594 has already a gain of about 2db compared to the Cayley code, and the performances of $\mathcal{V}_3(9)$ with R = 5.8886 and $\mathcal{V}_3(10)$ with R = 6.1290are even more remarkable. Note that all the GPSK constellations admit the presented simple decoding alrogithms. $\mathcal{V}_1(44)$ or $\mathcal{V}_2(64)$ only needs about 8 complex multiplications and 8 complex additions to decode one codeword, $\mathcal{V}_3(9)$ or $\mathcal{V}_3(10)$ needs about 28 complex multiplications and 28 complex additions to decode.

3 GPSK Constellations from the Real Orthogonal Designs

In [8] space-time block coding has been discussed for coherent channels. The authors classify all the real orthogonal designs and show that orthogonal design codes only exist for 2, 4 or 8 dimension. We show that the normalized version of the real orthogonal codes can be used in unitary space time modulation for non-coherent scenarios too. We are going to present explicit implementations of the real orthogonal designs, which feature simple decoding algorithms. For simplicity we describe our idea using a 4 dimensional real orthogonal design:

$$S = \begin{pmatrix} s_1 & s_2 & s_3 & s_4 \\ -s_2 & s_1 & -s_4 & s_3 \\ -s_3 & s_4 & s_1 & -s_2 \\ -s_4 & -s_3 & s_2 & s_1 \end{pmatrix}.$$
 (3.1)

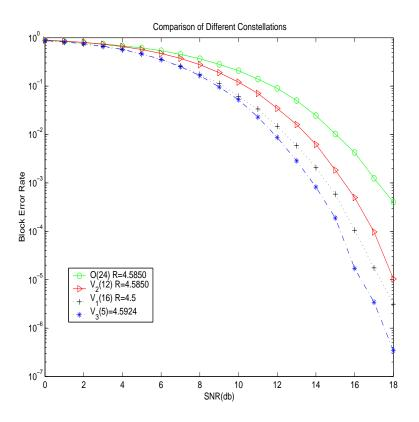


Figure 1: Performance of different codes from GPSK signals, M=2, N=12

One natural idea is to transform a 2 dimensional complex orthogonal code $\mathcal{O}(n)$ to a 4 dimensional real orthogonal code. Recall that $\mathcal{O}(n)$ is a set of matrices

$$\mathcal{O}(a,b) = \frac{1}{\sqrt{2}} \left(\begin{array}{cc} a & b \\ -b^* & a^* \end{array} \right)$$

with a, b ranging over $\vartheta = \{1, e^{2\pi i/n}, \dots, e^{2\pi i(n-1)/n}\}$. Let $s_1 = Re(a), s_2 = Im(a), s_3 = Re(b), s_4 = Im(b)$, we will have a 4 dimensional real orthogonal code with the same diversity product as $\mathcal{O}(n)$.

This code also features a simple decoding algorithm. The simple decoding of real orthogonal design codes has been explained in [8], in the following we will discuss the decoding process in more details such that it can be generalized to our constellations straightforwardly. First we introduce some notations to be used. The superscript T will be the notation for a matrix transpose. For two vectors F and G, let $F \cdot G$ denote the dot product of F and G. For a vector F, F_j denotes the j-th element of F. For a matrix F, F_j denotes the j-th column vector. Let B be the mapping

$$B(x_1, x_2, x_3, x_4) = \begin{pmatrix} x_1 & x_2 & x_3 & x_4 \\ x_2 & -x_1 & x_4 & -x_3 \\ x_3 & -x_4 & -x_1 & x_2 \\ x_4 & x_3 & -x_2 & -x_1 \end{pmatrix},$$

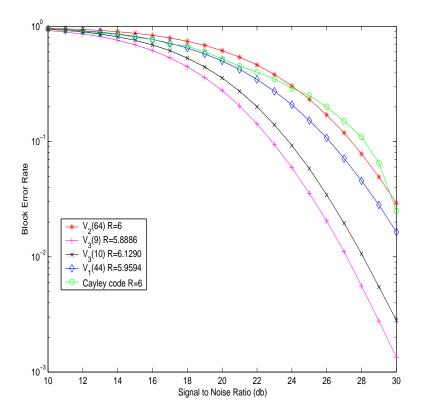


Figure 2: Performances of GPSK constellations and a Cayley code, M=2, N=2

immediately one checks that

$$S\begin{pmatrix}x_1\\x_2\\x_3\\x_4\end{pmatrix} = B(x_1, x_2, x_3, x_4)\begin{pmatrix}s_1\\s_2\\s_3\\s_4\end{pmatrix}.$$
(3.2)

Assume that the differential unitary space time modulation is used for a wireless communication system with M transmitting antennas and N receiving antennas. Let X, Y denote the received $M \times N$ matrices at time block $\tau - 1$ and τ , respectively. The ML decoder will make the following estimation:

$$\hat{S} = \arg\min_{S} \|Y - SX\|^2.$$

We separate X, Y into the real parts and the imaginary parts with

$$X = F + iG, \qquad Y = P + iQ,$$

then we have

$$\hat{S} = \arg\min_{S} \left(\|P - SF\|^2 + \|Q - SG\|^2 \right) = \arg\min_{S} \left(\sum_{j=1}^{N} \|P_j - SF_j\|^2 + \sum_{j=1}^{N} \|Q_j - SG_j\|^2 \right).$$

Utilize Equation (3.2), we have

$$\hat{S} = \arg\min_{s_1, s_2, s_3, s_4} \left(\sum_{j=1}^{N} \left\| P_j - B(F_j) \begin{pmatrix} s_1 \\ s_2 \\ s_3 \\ s_4 \end{pmatrix} \right\|^2 + \sum_{j=1}^{N} \left\| Q_j - B(G_j) \begin{pmatrix} s_1 \\ s_2 \\ s_3 \\ s_4 \end{pmatrix} \right\|^2 \right).$$

Since $B(F_j), B(G_j)$ are orthogonal matrices, simple algebraic manipulations will lead the above evaluation to

$$\arg\min_{s_1, s_2, s_3, s_4} \left(\sum_{j=1}^N \frac{1}{|F_j|^2} \left\| B^T(F_j) P_j - |F_j|^2 \begin{pmatrix} s_1 \\ s_2 \\ s_3 \\ s_4 \end{pmatrix} \right\|^2 + \sum_{j=1}^N \frac{1}{|G_j|^2} \left\| B^T(G_j) Q_j - |G_j|^2 \begin{pmatrix} s_1 \\ s_2 \\ s_3 \\ s_4 \end{pmatrix} \right\|^2 \right)$$
$$= \arg\max_{s_1, s_2, s_3, s_4} (s_1, s_2, s_3, s_4) \cdot \left(\sum_{j=1}^N B^T(F_j) P_j + \sum_{j=1}^N B^T(G_j) Q_j \right) = \arg\max_{s_j} \sum_{j=1}^N s_j U_j,$$

where $U_j = \sum_{j=1}^{N} B^T(F_j) P_j + \sum_{j=1}^{N} B^T(G_j) Q_j$. Since the construction of our code is based on $\mathcal{O}(n)$ as described above, one can check that (s_1, s_2) in fact is independent of (s_3, s_4) . Rewrite $s_1 + is_2 = \frac{1}{\sqrt{2}} e^{2k\pi i/n}$ and $s_3 + is_4 = \frac{1}{\sqrt{2}} e^{2l\pi i/n}$, then from

$$\hat{S} = \arg \max_{s_1, s_2, s_3, s_4} \left((s_1, s_2) \cdot (U_1, U_2)^T + (s_3, s_4) \cdot (U_3, U_4)^T \right),$$

we conclude that the ML decoding of this GPSK constellation is decomposable and can be boiled down to the following simple form:

$$\hat{k} = \left\lfloor \frac{2\pi \arg(U_1 + iU_2)}{n} \right\rceil, \qquad \hat{l} = \left\lfloor \frac{2\pi \arg(U_3 + iU_4)}{n} \right\rfloor.$$

Generally speaking the use of the proposed codes above for a wireless communication system with M transmitting antennas and N receiving antennas will take $8M^2N$ real multiplications and $8M^2N$ real additions to decode one codeword, which is very simple.

Apparently we can apply the same idea for $\mathcal{V}_i(n)$ (i = 1, 2, 3) to construct GPSK real orthogonal constellations. The ML decoder of the corresponding codes will take similar approaches as in the $\mathcal{O}(n)$ case, except that one should notice that (s_1, s_2) is not independent oof (s_3, s_4) anymore. In this case one can restrict the searching area to be the subsets $C_i(n)$ "locally" and apply the similar techniques as we did in the complex orthogonal design case to achieve the ML decoding, then the corresponding codes will admit simple decoding algorithms too. Also we conclude that codes from $\mathcal{V}_1(n)$ or $\mathcal{V}_2(n)$ are of the same complexity as codes from $\mathcal{O}(n)$. For the codes from $\mathcal{V}_3(n)$, the complexity is increased for high transmission rates, however they will have more pronounced performances.

In the sequel we are going to present a series of 8 dimensional GPSK real orthogonal

constellation $\mathcal{V}_4(n)$. Consider the 8 dimensional orthogonal design:

$$\begin{pmatrix} s_{1} & s_{2} & s_{3} & s_{4} & s_{5} & s_{6} & s_{7} & s_{8} \\ -s_{2} & s_{1} & s_{4} & -s_{3} & s_{6} & -s_{5} & -s_{8} & s_{7} \\ -s_{3} & -s_{4} & s_{1} & s_{2} & s_{7} & s_{8} & -s_{5} & -s_{6} \\ -s_{4} & s_{3} & -s_{2} & s_{1} & s_{8} & -s_{7} & s_{6} & -s_{5} \\ -s_{5} & -s_{6} & -s_{7} & -s_{8} & s_{1} & s_{2} & s_{3} & s_{4} \\ -s_{6} & s_{5} & -s_{8} & s_{7} & -s_{2} & s_{1} & -s_{4} & s_{3} \\ -s_{7} & s_{8} & s_{5} & -s_{6} & -s_{3} & s_{4} & s_{1} & -s_{2} \\ -s_{8} & -s_{7} & s_{6} & s_{5} & -s_{4} & -s_{3} & s_{2} & s_{1} \end{pmatrix}.$$

$$(3.3)$$

Similar to the 4 dimensional real orthogonal constellation case, one can obtain 8 dimensional unitary codes by transforming $V(n) \times W(n)$, where V or W denotes any one of $\mathcal{O}, \mathcal{V}_1, \mathcal{V}_2, \mathcal{V}_3$ and \times denotes the Cartesian product. For this implementation, s_i can be assigned to be the scaled version of the real or imaginary part of "a" or "b" as in 4 dimensional case. However as in the complex orthogonal case $\mathcal{V}_3(n)$ motivates us to explore more densely packed constellations.

The problem of constructing an 8 dimensional real orthogonal code with the maximal diversity product is equivalent to the packing problem on a 7 dimensional unit sphere. Therefore any currently existing results in packing problem on a 7 dimensional unit sphere can be "borrowed" for the real orthogonal code construction. However decoding such codes using exhaustive search will be unpractical for high transmission rates. In the sequel we are going to present a series of 8 dimensional GPSK orthogonal codes $\mathcal{V}_4(n)$ featuring simple decoding algorithms.

The basic idea is that instead of considering the problem of packing the real vector $\mathbf{s} = (s_1, s_2, \dots, s_8)$ on a unit sphere, we consider the problem of packing the complex vector $\mathbf{z} = (z_1, z_2, z_3, z_4)$ with constraints $\sum_{j=1}^{4} |z_j|^2 = 1$, where $z_j = s_{2j-1} + is_{2j}$. Since the distance of two complex vectors satisfies

$$\sum_{j=1}^{4} |z_j - w_j|^2 \ge \sum_{j=1}^{4} (|z_j| - |w_j|)^2,$$

we can pack the amplitude vector $(|z_1|, |z_2|, |z_3|, |z_4|)$ first, then pack the argument vector $(\arg(z_1), \arg(z_2), \arg(z_3), \arg(z_4))$. To explain this implementation in more details, we represent z using the polar coordinates:

$$z_1 = \cos \theta_1 e^{i\gamma_1},$$

$$z_2 = \sin \theta_1 \cos \theta_2 e^{i\gamma_2},$$

$$z_3 = \sin \theta_1 \sin \theta_2 \cos \theta_3 e^{i\gamma_3},$$

$$z_4 = \sin \theta_1 \sin \theta_2 \sin \theta_3 e^{i\gamma_4}.$$

Let θ_j run over $m_j + 1$ evenly distributed discrete values from 0 to $\pi/2$:

$$\theta_j \in \{k \frac{\pi}{2m_j} | k = 0, 1, \cdots, m_j\},\$$

and let γ_j run over n_j evenly distributed discrete values from 0 to 2π :

$$\gamma_j \in \{k \frac{2\pi}{n_j} | k = 0, 1, \cdots, n_j - 1\}.$$

Now we have a finite set of complex vectors.

Let $\mathbf{v} = (v_1, v_2, v_3, v_4)$ and $\mathbf{w} = (w_1, w_2, w_3, w_4)$ be two distinct resulting complex vectors. If $|v_1| \neq |w_1|$, one can check that

$$|\mathbf{v} - \mathbf{w}|^2 \ge 4\sin^2(\pi/(4m_1))$$

If $|v_1| = |w_1|$ but $|v_2| \neq |w_2|$, we will have

$$|\mathbf{v} - \mathbf{w}|^2 \ge 4(1 - |v_1|^2)\sin^2(\pi/(4m_2)).$$

In the case that $|v_1| = |w_1|$ and $|v_2| = |w_2|$ but $|v_3| \neq |w_3|$, similar algebraic calculations will give a lower bound

$$|\mathbf{v} - \mathbf{w}|^2 \ge 4(1 - |v_1|^2 - |v_2|^2)\sin^2(\pi/(4m_3)).$$

We further consider the case $|v_j| = |w_j|$ for j = 1, 2, 3, 4. In this case, if $v_j \neq w_j$ for some j, we can have

$$\mathbf{v} - \mathbf{w}|^2 \ge 4|v_j|^2 \sin^2(\pi/n_j).$$

It is easy to check that the lower bound can be reached for some special pair of z, w in all the cases. Based on the 8 dimensional real orthogonal design (3.3), assign $s_{2j-1} = Re(z_j)$ and $s_{2j} = Im(z_j)$ for j = 1, 2, 3, 4. Now we have a finite unitary constellation whose diversity product is

$$\min_{\mathbf{v},\mathbf{w}} \sqrt{|\mathbf{v}-\mathbf{w}|}/2.$$

However if we choose m_j, n_j arbitrarily, often we will end up having a constellation with a small diversity. In the sequel we are going to add suitable constraints to the choices of m_j and n_j to guarantee that we have a large diversity product. We present the algorithm step by step. For the sample program of this algorithm, we refer to [3].

Algorithm to Construct $\mathcal{V}_4(n)$: (given the input n)

- 1. Fix $m_1 = n$ and let θ_1 run over n + 1 even distributed discrete values from 0 to $\pi/2$ (consequently $|z_1|$ runs over n + 1 discrete values from 0 to 1).
- 2. For any fixed $|z_1|$, take m_2 to be the largest integer such that

$$4(1 - |z_1|^2)\sin^2(\pi/(4m_2)) \ge 4\sin^2(\pi/(4n)).$$

Let θ_2 run over $m_2 + 1$ evenly distributed discrete values from 0 to $\pi/2$.

3. For any fixed $|z_1|, |z_2|$, take m_3 to be the largest integer such that

$$4(1 - |z_1|^2 - |z_2|^2)\sin^2(\pi/(4m_3)) \ge 4\sin^2(\pi/(4n)).$$

Let θ_3 run over $m_3 + 1$ evenly distributed discrete values from 0 to $\pi/2$.

4. For any fixed $|z_1|, |z_2|, |z_3|$, take n_j to be the largest integer such that

$$4|z_j|^2 \sin^2(\pi/n_j) \ge 4 \sin^2(\pi/(4n)).$$

Let γ_j run over n_j evenly distributed discrete values from 0 to 2π .

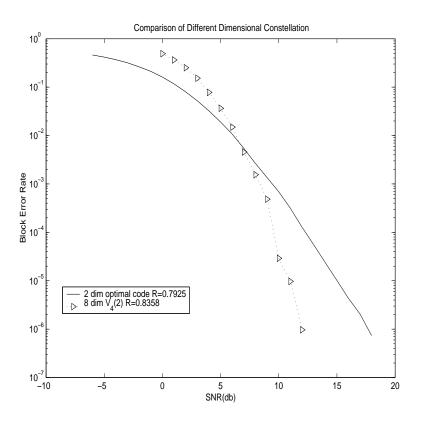


Figure 3: Performances of a GPSK constellation and a code with optimal diversity product, N=2

5. The steps above result in a finite set of complex vectors $\mathbf{z} = (z_1, z_2, z_3, z_4)$. Based on the 8 dimensional real orthogonal design (3.3), assign $s_{2j-1} = Re(z_j)$ and $s_{2j} = Im(z_j)$ with j = 1, 2, 3, 4. Now we have a fully diverse unitary constellation with diversity product $\sin(\pi/(4n))$.

We call this constellation $\mathcal{V}_4(n)$. Recall that for the packing problem with n points on a 7 dimensional unit sphere, asymptotically the largest minimum distance one can hope for is $O(1/n^7)$. The following theorem indicates that asymptotically $\mathcal{V}_4(n)$ are the best constellations from 8 dimensional real orthogonal designs. Although the proof of this theorem is quite tedious, the basic idea is very similar to Corollary 2.6, thus we skip the proof.

Theorem 3.1. $\mathcal{V}_4(n)$ is a fully diverse constellation with diversity product $\sin(\pi/(4n))$. When $n \to \infty$, $\mathcal{V}_4(n)$ will have have $O(n^7)$ elements and have the diversity product O(1/n).

Applying the same analysis for the constellation $\mathcal{V}_3(n)$, we conclude $\mathcal{V}_4(n)$ is also decomposable and the decoding complexity for one codeword will be $O(N) + O(L^{3/7})$. In Figure 3 we compare the performance of $\mathcal{V}_4(2)$ of 103 elements with a 2 dimensional constellation of 3 elements:

$$\{I_2, A, B\}$$

where $A = \text{diag}(e^{i2\pi/3}, e^{i2\pi/3})$ and $B = A^2$. It is well known that this 2 dimensional constellation has the optimal diversity product over all the 2 dimensional unitary constellations with 3 elements. Since a large number of transmitting antennas guarantee that the full diversity at the transmitter side can be utilized more efficiently (see Inequality 1.2), it is not too surprising to see that the 8 dimensional GPSK constellation performs better at high SNR region. The figure shows that from 6db, 8 dimensional constellation begins to outperform the 2 dimensional one. Around Block Error Rate (BLER) of 10^{-6} , the performance gain is about 5db, which is very pronounced considering the decoding of $\mathcal{V}_4(2)$ is relatively easy.

4 Conclusions and Future Work

The complex and real orthogonal coding schemes admit simple decoding algorithms. Based on these schemes, we generalize one dimensional PSK signals and explicitly construct GPSK unitary space time constellations. These constellations can be viewed as higher dimensional generalizations of one dimensional PSK signals and theoretical analysis shows that their decoding procedures are decomposable, i.e., the demodulation of these codes can be boiled down to one dimensional PSK demodulation. Therefore our constellations have very simple decoding procedures. For some of the resulting codes (for example, $\mathcal{V}_1(n), \mathcal{V}_2(n)$), the complexity of ML decoding does not even depend on the transmission rate. We reallocate the power among the antennas (meanwhile keeping the total energy) to optimize the diversity product. Numerical experiments show that our codes perform better than some of the currently existing comparable ones. For the sample programs regarding how to construct the proposed constellations, we refer to [3].

The theoretical analysis [8] shows that the complex and real orthogonal design constellations only exist on 2, 4 or 8 dimension. Based on these schemes we only propose 2, 4 and 8 dimensional GPSK constellations. We are trying to generalize the idea of decomposable GPSK constellations for any dimension. Constellations with simple decoding algorithms based on the generalized orthogonal designs [7] are under investigations.

Acknowledgement

The author thanks J. Rosenthal and V. Tarokh for the helpful discussions and their insightful suggestions.

References

- S. M. Alamouti. A simple transmitter diversity scheme for wireless communications. IEEE J. Selected Areas of Commun., pages 1451–1458, October 1998.
- [2] G. J. Foschini. Layered space-time architecture for wireless communication in a fading environment when using multi-element antennas. *Bell Labs Tech. J.*, 1(2):41–59, 1996.
- [3] G. Han and J. Rosenthal. A website of unitary space time constellations with large diversity. http://www.nd.edu/~eecoding/space-time/.
- [4] B. Hassibi and B. M. Hochwald. Cayley differential unitary space-time codes. *IEEE Trans. Inform. Theory*, 48(6):1485–1503, 2002. Special issue on Shannon theory: per-spective, trends, and applications.

- [5] B. Hochwald and W. Sweldens. Differential unitary space-time modulation. *IEEE Trans. Comm.*, pages 2041–2052, December 2000.
- [6] B. M. Hochwald and T. L. Marzetta. Unitary space-time modulation for multipleantenna communications in Rayleigh flat fading. *IEEE Trans. Inform. Theory*, 46(2):543–564, 2000.
- [7] H. Jafarkhani and V. Tarokh. Multiple transmit antenna differential detection from generalized orthogonal designs. *IEEE Trans. Inform. Theory*, 47(6):2626–2631, 2001.
- [8] V. Tarokh, H. Jafarkhani, and A. R. Calderbank. Space-time block codes from orthogonal designs. *IEEE Trans. Inform. Theory*, 45(5):1456–1467, 1999.
- [9] V. Tarokh, N. Seshadri, and A. R. Calderbank. Space-time codes for high data rate wireless communication: performance criterion and code construction. *IEEE Trans. Inform. Theory*, 44(2):744–765, 1998.
- [10] I. E. Telatar. Capacity of multi-antenna Gaussian channels. European Trans. Telecommun., pages 585–595, 1999.