UMDGR-98-23 hep-th/9709166

# Lattice B lack H oles

Steven Corley<sup>1</sup> and Ted Jacobson<sup>2</sup> Department of Physics, University of Maryland College Park, MD 20742-4111, USA

#### Abstract

W e study the Hawking process on lattices falling into static black holes. The motivation is to understand how the outgoing modes and Hawking radiation can arise in a setting with a strict short distance cuto in the free-fall frame. We employ two-dimensional free scalar eld theory. For a falling lattice with a discrete tim e-translation sym metry we use analytical methods to establish that, for Killing fre-1=3 quency ! and surface gravity satisfying 1 in lattice units, the continuum Hawking spectrum is recovered. The low frequency outgoing modes arise from exotic ingoing modes with large proper wavevectors that \refract" o the horizon. In this model with time translation symmetry the proper lattice spacing goes to zero at spatial in nity. W e also consider instead falling lattices whose proper lattice spacing is constant at in nity and therefore grows with time at any nite radius. This violation of time translation symmetry is visible only at wavelengths comparable to the lattice spacing, and it is responsible for transmuting ingoing high Killing frequency modes into low frequency outgoing modes.

<sup>&</sup>lt;sup>1</sup>E-m ail: corley@physics.um d.edu

<sup>&</sup>lt;sup>2</sup>E-m ail: jacobson@ physics.um d.edu

### 1 Introduction

As eld modes emerge from the vicinity of the horizon they are in nitely redshifted. In ordinary eld theory there is an in nite density of states at the horizon to supply the outgoing modes. How do these outgoing modes arise if the short distance physics supports no in nite density of states? And how does the short distance physics a ect the Hawking radiation in these modes? By insisting on a fully sensible resolution of the apparent con ict between black holes and short distance niteness we hope that some deep lessons can be learned. That is the underlying motivation for the present work.

One way to avoid an in nite density of states is to have some physical cuto at short distances, related to a fundam ental graininess of spacetim e.<sup>3</sup> A nalogies with condensed matter systems such as uids, crystals, Ferm i liquids, etc. suggest that in this case the long wavelength collective modes which are described by eld theory will propagate with a dispersion relation that deviates from the linear, Lorentz-invariant form at high frequencies. A number of (two dimensional) linear eld theory models with such behavior have now been studied [1, 2, 3, 4]. It turns out that the Hawking radiation is extrem ely insensitive to the short distance physics, as long as neither the black hole tem perature nor the frequency at which the spectrum is exam ined is too close to the scale of the new physics.<sup>4</sup> W hat is striking is that this is so even though the behavior of the eld modes is rather bizarre: the outgoing modes that carry the Hawking radiation arise from exotic ingoing modes that bounce o the horizon.<sup>5</sup>

 $<sup>^3</sup> String theory provides a di erent way, in which the states are less localizable than in ordinary eld theory.$ 

<sup>&</sup>lt;sup>4</sup>The ultra low frequency part of the spectrum, which has not yet been computed, might turn out to be non-therm al.

<sup>&</sup>lt;sup>5</sup>This is what happens in the case where the group velocity is sublum inal at high frequencies. In the superlum inal case the outgoing modes arise from superlum inalm odes that emerge from behind the horizon. Ultimately these modes come from the singularity (for a neutral black hole), so it is not so clear one can make sense of this case. How ever, U nruh [5] and C orley [6] have recently show n that if one simply imposes a vacuum boundary condition on these modes behind the horizon the usual Haw king radiation outside the black hole is recovered. A black hole with an inner horizon (such as a charged one) behaves very di erently in the superlum inal case how ever. The ergoregion inside the black hole is unstable to self-am plifying Hawking radiation [7].

A lthough these models do provide a mechanism for generating the outgoing modes without an in nite density of states at the horizon, they still behave unphysically: wavepackets cannot be propagated backwards in time all the way out to \in nity" (i.e. the asymptotic region far from the black hole). For example, using Unruh's dispersion relation [1], which has a group velocity that drops monotonically to zero at in nite wavevector, the wavevector diverges as the wavepacket goes (backwards in time) farther from the black hole. So, in this case, the in nite redshift is just moved to a new location. Evidently the theory is pushed into the trans-P lanckian regime after all. To make sense of or at least to sensibly model the true origin of the outgoing m odes, it therefore seem s necessary to work with a theory that has a well-behaved physical cuto . A simple way to implement such a cuto is to discretize space, and work with a lattice theory preserving continuity in time. This is roughly similar to what is happening in a condensed matter system, but we can preserve strict linearity for the lattice eld theory and still model the key e ect of the cuto .

In this paper we study two lattice models of this nature obtained by discretizing the spatial coordinate in a freely falling coordinate system. (If instead a static coordinate is discretized then the lattice points have diverging acceleration as the horizon is approached, and their worldlines are spacelike inside the horizon. This leads to pathological behavior of the eld.) If there really is a cuto in some preferred frame, then that fram e should presum ably fall from the \cosm ic" rest frame at in nity in towards a black hole. This would be like Unruh's sonic analog of a black hole [8, 1, 9] or the helium - 3 texture analog [10], where the short distance cuto is provided by the atom ic structure of the uid which is freely owing across the phonon or other quasiparticle horizon.

One particular choice of discretization has the feature that a discrete rem nant of tim e translation invariance survives. This makes the model easier to study analytically, and we exploit this to show here in Sections 2{5 that in a leading approximation the black hole radiates thermally at the Hawking temperature. The same result was found previously by Unruh [11] using numerical evolution of the lattice eld equation. Unfortunately, however, this particular lattice model is still not satisfactory as a model of physics with a fundamental cuto, because the proper lattice spacing goes to zero at in nity!

It is easy to avoid the vanishing lattice spacing by discretizing instead

a spatial coordinate which m easures proper length on some initial spacelike surface all the way out to in nity. However, since we also want the lattice points to fall freely into the black hole, this results in a lattice spacing that grows in time, as shown in Section 6. The growth of the lattice spacing suggests that we have still not found a satisfactory model with a short distance cuto . (An alternative which avoids this problem will be discussed at the end of this paper.) However, it is rather instructive to understand the physics of this model with the growing lattice spacing. In this model time translation symmetry is violated for short wavelength modes but not for long wavelengths. In fact, the K illing energy of an outgoing mode can be much lower than that of the ingoing mode that gave rise to it. This is essential to producing the outgoing long wavelength modes in this model since a long wavelength ingoing mode will of course sail across the horizon into the black hole rather than converting to an outgoing mode. This echanism is studied in Section 6 with the help of the eikonal approximation.

We adopt units in which h = c = 1, where is the coordinate lattice spacing, and we use the \tim elike" metric signature.

# 2 Falling lattice m odels

Our goal is now to \latticize" the theory of a scalar eld propagating in a static black hole spacetime. For each spherical harmonic, the physics reduces to a two-dimensional problem in the time-radius subspace. The short distance phenomena we wish to study have nothing to do with the scattering of modes o of the angular momentum barrier, so nothing essential is lost in dropping the angular dependence and studying instead the physics in a two dimensional black hole spacetime.

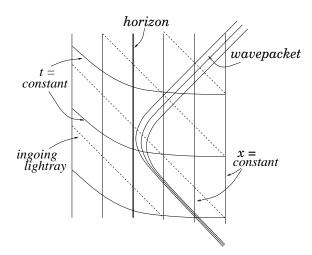
We begin with a generic static two dimensional spacetime, and choose coordinates so that the line element takes the form

$$ds^{2} = dt^{2} \quad (dx \quad v(x)dt^{2}):$$
 (1)

The curves of constant x are orbits of the K illing eld  $= @_t$ . The curves with dx = v(x)dt are geodesics which are at rest with respect to the K illing eld where v(x) = 0, and the proper time along these geodesics is t. The constant t time-slices are orthogonal to these geodesics, and the proper distance along

these time-slices is x. In appendix A we explain why such a coordinate system can always be chosen.

To represent a black hole spacetime with an asymptotically at region at x ! 1, we choose v(x) to be a negative, monotonically increasing, function with v(1) = 0. The event horizon is located where the K illing vector becomes lightlike, i.e. where v(x) = 1. For the Schwarzschild black hole this coordinate system corresponds to the Painleve-Gullstrand coordinates[12, 13], with x r and v(x) = 2GM = x. A sketch of the relation between these coordinates and the ingoing Eddington-F inkelstein null coordinate v is given in gure 1. (The wavepacket trajectory is discussed in section 4.)



F igure 1: Painleve-Gullstrand coordinates and ingoing light rays. The trajectory of a wavepacket that is outgoing with low wavevector at late times is sketched.

A new coordinate y that is constant on the free-fallworldlines dx = v(x)dt is defined by

$$y = t \frac{dx}{v(x)}$$
: (2)

This yields the line element

$$ds^2 = dt^2 \quad v^2(x)dy^2 \tag{3}$$

where x is now a function of t y obtained by solving (2) for x. In these

coordinates the K illing vector is given by

$$= \mathfrak{Q}_{t} + \mathfrak{Q}_{v} : \tag{4}$$

The action for a real scalar eld in these coordinates is

$$S = \frac{1}{2}^{2} dt dy g @ @ (5)$$

$$= \frac{1}{2}^{2} dtdy jr(x) j(\theta_{t})^{2} \frac{1}{jr(x) j}(\theta_{y})^{2}$$
(6)

and the equation of motion is

We could now alter the theory to include high frequency dispersion by replacing  $@_y$  by F  $(@_y) = @_y + a@_y^3 + ::: in the action (6). This is similar to what was done in the models already studied [1, 2, 3], the only dimense being that there it was <math>@_x$  that was replaced by F  $(@_x)$ . Since  $@_y = v(x)@_x$ , these two modications are essentially the same near the horizon where v(x) = 1, and in fact they are quite similar in all regions where v(x) is of order unity. It is only asymptotically, where v(x) goes to zero, that their behavior should dimensive with respect to proper distance on a constant t surface everywhere. Now how ever we want to discretize the spatial coordinate and, as explained in the introduction, we do not want to discretize the free-fall coordinate y.

One possible spatial discretization of the action is<sup>6</sup>

$$S = \frac{1}{2} \sum_{m}^{X} dt \quad j_{m} (t) j(\theta_{t m} (t))^{2} \quad \frac{(D_{m} (t))^{2}}{j_{m+1} (t) + v_{m} (t) j=2}$$
(8)

where D is the forward di erencing operator D  $_{m}$  (t)  $\coloneqq$  ( $_{m+1}$  (t)  $_{m}$  (t))=, is the lattice spacing in the y coordinate, and  $v_{m}$  (t)  $\coloneqq$  v (x (t  $_{m}$  )). In the remainder of this paper we shall work in units of the lattice coordinate

<sup>&</sup>lt;sup>6</sup>For later convenience in the W KB approximation we take the average of  $v_{m+1}$  and  $v_m$  in the second term in the action.

spacing, so that = 1. Varying the action (8) gives the equation of motion for  $_{m}$  (t),

$$(v_m (t) e_{t m} (t)) \quad D \quad \frac{D_{m 1} (t)}{(v_m (t) + v_{m 1} (t)) = 2} = 0;$$
(9)

This lattice action has a discrete symmetry

$$(t;m)! (t+1;m+1)$$
 (10)

which is the rem nant of the K illing symmetry generated by (4). The meaning of this is that shifting forwards in time by one unit at xed static coordinate x is just enough time for the next lattice point to fall from x(t;y + 1) to x(t;y). This symmetry will be heavily exploited in the following analysis.<sup>7</sup>

Note that the y coordinate is in nitely bunched up as v ! 0 (see (3)), which occurs at in nity for a black hole type metric. Therefore the uniform discretization  $y_m = m$  yields a proper lattice spacing that goes to zero at in nity. This is undesirable from a physical point of view, but it is a convenient choice m athem atically, since unlike other discretizations it preserves the symmetry (10). A lso, as long as we do not try to evolve the scalar eld m odes all the way to in nity, the decreasing proper lattice spacing is benign and has no e ect on the physics of the H awking process. However, since our goal is to understand how the outgoing m odes can be accounted for in a theory that has a \reasonable" short distance cuto , we shall return to this issue in Section 6.

The lattice m odel de ned by (8) was studied num erically by Unruh [11]. He found by propagating wavepackets backward in time that the outgoing m odes come from exotic ingoing m odes and, if these ingoing m odes are in their ground states, then the outgoing m odes are therm ally occupied at the Hawking temperature. In the next three sections we use analytic m ethods to understand the propagation of these wavepackets and the com putation of the ux of radiation from the black hole. Our results are in agreement with Unruh's num erical results.

 $<sup>^{7}</sup>$ The existence of this discrete rem nant of the K illing sym m etry was pointed out to us by W  $\mathcal{G}$ .Unruh. In Sections 6 and 7 we study a sim ilarm odel in which a reparam etrization of y is discretized and no discrete sym m etry survives.

### 3 Lattice dispersion relation

D ue to the sym m etry (10) of the lattice action (8) there exist m ode solutions of the form

$$_{m}$$
 (t) = e<sup>i!t</sup>f (m t): (11)

Under the discrete symmetry (10) the mode (11) changes by a phase factor as  $_{m}$  (t) ! e <sup>i!</sup>  $_{m}$  (t). This identies ! as the Killing frequency which is defined modulo 2 n and is conserved.

To derive the dispersion relation we plug the ansatz

$$_{m}$$
 (t) = e  ${}^{i!t}e^{ik(m t)} = e^{i(!+k)t}e^{ikm}$  (12)

into the equation of motion (9) and treat  $v_m$  (t) as a constant. The result is

$$jvj(! + k) = 2 sin (k=2)$$
: (13)

The free-fall frequency, i.e. the frequency measured along the free-fall lines of constant y, is de ned by  $Q_t = i!$ . The form of the modes (12) then shows that

$$! = ! + k$$
: (14)

To understand what range of ! and k are considered distinct, note that the m odes de ned by (12) are invariant under the simultaneous shifts

$$k ! k + 2n$$
 (15)

for any integer n. Thus we can transform any (!;k) pair into an equivalent pair (! ${}^{0}$ ;k ${}^{0}$ ) where k ${}^{0}$  lies within a xed range of length 2 (the standard choice being  $< k^{0} <$ ). The value of ! ${}^{0}$  is unconstrained with this range of k ${}^{0}$ . One choice of fundam ental dom ain of (!;k) pairs is therefore given by

$$< k < ; 1 < ! < 1 :$$
 (17)

C onversely, we could just as well use the above transform ation to force  $!^{0}$  to lie within a xed range of length 2 leaving  $k^{0}$  arbitrary.

The dispersion relation (13) has a useful graphical representation (see Fig. 2): On a graph with abscissa k, the straight line with slope jvj and k-intercept ! intersects the curve  $2 \sin(k=2)$  at a k that is a solution or

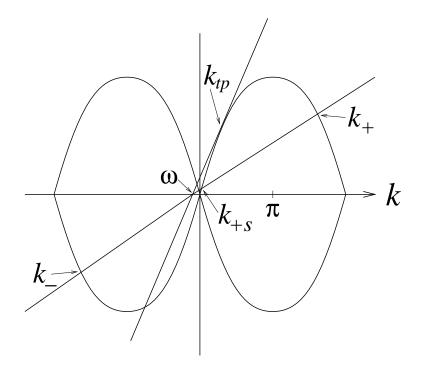


Figure 2: G raphical representation of the dispersion relation (13).

\root" of the dispersion relation. A wavepacket constructed from modes of the form (11) with K illing frequency near ! will propagate through the lattice spacetime with conserved K illing frequency. This propagation can be represented graphically in the W KB approximation by following a point on the dispersion curve. Since the K illing frequency is conserved, the k-intercept of the straight line is xed, while the slope jv(x) jof the straight line changes according to where the wavepacket is located. The direction of motion with respect to the static position coordinate = y t = m t is determined by the group velocity d =dt which is given by

$$v_g = d! = dk = \frac{\cos(k=2)}{iy_j}$$
 1: (18)

Therefore the sign of the group velocity is the sign of the di erence between the slope of the sin curve at the intersection point and the slope of the straight line. The group velocity in terms of y is dy=dt =  $\cos(k=2)=jyj$ which is always less than the speed of light according to the line element (3).

# 4 Origin of the outgoing modes

In this section we argue using the dispersion relation that outgoing low wavevectorwavepackets indeed originate as ingoing high wavevectorwavepackets which \bounce" o of the horizon. A spacetime diagram of the process is sketched in Figure 1.

To see where the outgoing m odes com e from, consider a late-time, positive K illing frequency, outgoing packet centered on a small positive wavevector  $k_{+s}$ . This wavepacket is represented on the dispersion curve in Fig. 2 as the point labeled  $k_{+s}$ . Following this back in time using the graphical method described in the previous section we nd that it moves up the dispersion curve until it reaches the tangency point  $k_{to}$  at which the group velocity (18) vanishes. This is the turning point, where the WKB approximation fails. If 1, the straight line is extremely close to the sine curve form any k values. This means that when the wavepacket is close to the horizon it is really a superposition of m any k values, including negative ones. The amplitude of the negative wavevector piece, which determ ines the H awking radiation, is of != ) where is the surface gravity of the horizon. The positive order exp ( and negative wavevector pieces both propagate back away from the horizon, evolving into the modes  $k_{+}$  and k respectively.<sup>8</sup> Thus we see that the outgoing positive K illing frequency modes com e from ingoing large wavevector modes which \bounce" o the horizon. This continuous evolution from one type of modes to another is called mode conversion. The same phenom enon occurs in the continuum models in which the high frequency dispersion is put into the theory by adding higher spatial derivative terms to the action.

Now let us compute the values of the wavevectors k and  $k_{+s}$  corresponding to a xed frequency ! as jvj! 0 at in nity. From the dispersion relation (13) or Fig. 2, one sees that all three wavevectors  $k_{+s}$ ; k, and  $k_{+}$  converge to zero modulo 2 n independent of the value of !. This rather strange result

<sup>&</sup>lt;sup>8</sup>O ther modes get excited as well, but only slightly. From \re ecting" o the background curvature a small negative wavevector piece will arise. This will have extrem ely smallam plitude how ever, for the following reason. There is no scattering at all for a massless scalar eld in the continuum due to conform al invariance of the action. On the lattice this symmetry will remain approximately for wavelengths much longer than the lattice spacing, and short wavelength modes will not see the curvature. As v(t m) becomes smaller, there are also more wavevector roots to the dispersion relation with jkj > 2which are also presum ably excited slightly by scattering.

follows because the continuum metric has the form  $ds^2 = dt^2$  $v^2 dy^2$ , and so the y-lattice spacing goes to zero as v goes to zero. Therefore any m ode of nite proper wavelength will have in nite coordinate wavelength and zero coordinate wavevector. To resolve these modes we can look at their proper wavevectors  $k_{p} = k = y j$  instead of the coordinate wavevectors. For the  $k_{+s}$ wavevector, as v ! 0 we may approximate  $2 \sin (k=2)$ k in the dispersion relation (13) (with the plus sign), which yields k ' jvj!, so the proper wavevector goes to just !. For the k wavevectors, we rst use the sym metry relation (15,16) to shift the coordinate wavevectors (and therefore also the frequency !) so that they converge to zero as v ! 0, and then use the sm all k approximation in the dispersion relation to obtain the proper wavevectors  $k_{n}$ : = (! 2). Therefore the late time, long wavelength, outgoing Hawking particle arises from a pair of short but nite proper wavelength ingoing modes. It follows from the discussion below (18) that, at spatial in nity, the group velocity for these wavevectors is equal to the speed of light.

In the next section we compute the amplitudes of the  $k_+$  and k pieces of the ingoing wavepacket. C nucial to the validity of the approximation used in this calculation is the maximum value of the wavevectors in the wavepacket solution near the horizon. We can estimate this maximum by a simple calculation using the dispersion relation. The classical turning point is located where the straight line of gure 2 is tangent to the sine curve, labeled  $k_{tp}$  in the gure. A lthough the wavepacket tunnels beyond the classical turning point, it is not propagating there, so its shortest wavelength near the horizon should be roughly given by the wavelength at the classical turning point. The wavevector at this point satis es the dispersion relation (13) (with the plus sign) and the relation

$$j_{yj} = cos(k=2)$$
 (19)

expressing equality of the slopes of the two curves. If ! 1 (which is the case of interest when the surface gravity 1), then Fig. 2 shows clearly that k 1 as well. Using small k approximations in (13) and (19) respectively and solving for k yields

$$k_{tp}$$
 (12!)<sup>1=3</sup> 1; (20)

consistent with our approxim ations.

This very important result states that although the scale of the new physics is the lattice spacing (= 1), the e exts of the new physics occur long

before that scale is ever reached. W ith the ordinary wave equation the maxin um wavevector near the horizon is in nite due to the in nite blueshift (actually it is nite but trans-Planckian if the black hole is formed by collapse). One might have expected that on the lattice  $k_{tp}$  would be of order the inverse lattice spacing <sup>1</sup> but (20) shows that this is not the case (although <sup>1</sup> does occur far from the horizon see for example the roots  $k_{+}$  and <sup>k</sup> in Fig. 2 and the accompanying discussion). This fact which is also true in continuum models with high frequency dispersion was not noticed in earlier work on dispersive models. As long as ! 1 (20) shows that the physics near the horizon that determines the Hawking ux depends only on the low order terms in k. This result is absolutely essential for the validity of the approximation used in the next section.

In Section 6 we will discuss ways to avoid the problem of vanishing lattice spacing at in nity. This problem plays no role in the calculation of the rate of particle production however, so we will now explain how this rate can be obtained in a leading order approximation.

# 5 Hawking radiation

The lattice theory can be quantized in strict analogy with the quantization of linear eld theory in curved spacetime so we will not spell it out here. A di erence peculiar to the lattice theory (or dispersive continuum eld theories) is that the local notion of the ground state (or vacuum) is not Lorentz invariant but refers to the preferred free-fall frame. In a region where the function v(x) is constant or is approximately constant on the scale of the relevant wavelengths the line element (3) is at and the action (8) is that of a chain of identical masses coupled by identical springs. The ground state of this system is just the usual ground state of the norm alm odes, i.e., it is annihilated by annihilation operators for com plex solutions to the oscillator equation with time dependence of the form exp( i! t) with positive ! , that is, positive free-fall frequency (14). This is the free-fall vacuum.

Given this initial vacuum state we would like to compute the particle ux seen by an observer sitting at a xed location (xed x coordinate) far outside the black hole. The natural notion of particle for such an observer coincides with that de ned by K illing frequency, therefore we shall compute the num ber expectation value for an outgoing positive K illing frequency packet in a state which at some initial time is the free-fall vacuum. The standard method of computing this[14] is to propagate the outgoing packet backward in time to the hypersurface where the vacuum state is de ned. The norm of the negative free-fall frequency part of this packet is then (m inus) the number expectation value. The norm referred to here is given by

and is the sum over a constant t surface of the t-component of the current associated with phase invariance of the action (8) (generalized to complex elds).

Severalm ethods can be used to compute the rate of Hawking radiation. One approach is to evolve a wavepacket backwards in time by numerical solution of the lattice wave equation (9), as was done by Unruh[11]. Alternatively, since the problem has time translation symmetry, one can just work with modes of de nite K illing frequency. This is the approach we take here. The outgoing wavepacket is composed of wavevectors around  $k_{+s}$  (and has positive K illing frequency) and arises from a pair of packets composed of wavevectors around  $k_{+s}$  (and has positive K illing frequency). U sing the arguments in [3], modi ed to the lattice model, it is straightforward to show that, for an outgoing packet narrow ly peaked about the frequency !, the number expectation value is

$$N(!) = \frac{j(k(!) + !)v_{g}(k(!))c(!)^{2}j}{j(k_{+s}(!) + !)v_{g}(k_{+s}(!))c_{+s}(!)^{2}j}$$
(22)

where c  $(c_{+s})$  is the constant coe cient of the k  $(k_{+s})$  mode located far outside the black hole (where v(x) is essentially constant). We now turn to the computation o these coe cients.

#### 5.1 M ode equation

The mode solutions to the lattice wave equation (9) are of the form (11), (11)

$$_{m}$$
 (t) = e<sup>i!t</sup>f (m t); (23)

where ! is the conserved K illing frequency. P lugging this into the equation of m otion (9) produces a delay-di erential equation (DDE),

$$v() f^{(0)}() + i2! f^{(0)}() = !f() + v^{(0)}() (f^{(0)}() + i! f())$$

$$\frac{2(f(1) f(1))}{(v(1)+v(1))} + \frac{2(f(1) f(1+1))}{(v(1)+v(1+1))} = 0;$$
(24)

where we have de ned the new variable = (m t), and v() = v(x()). A wavepacket that is outgoing at late times is composed of mode solutions that decay inside the horizon (see [3] for a discussion of the analogous boundary condition in a dispersive continuum model). We therefore need to solve (24) subject to this boundary condition.

The DDE (24) can be solved num erically, how ever it is more instructive, and su cient for our purposes, to nd an approxim ate analytic solution. We use the same analytical techniques as used in [6]. We rst nd an approxim ate solution (satisfying the above boundary condition) in a neighborhood of the horizon by the method of Laplace transforms, and then extend this solution far outside the black hole by matching to the WKB approximation. The mode coe cients  $c_i$  can then be read o directly.

#### 5.2 Near horizon approximation

To solve the mode equation (24) near the horizon we  $\mbox{ rst}$  approximate v ( ) as

where is the surface gravity of the black hole, and neglect all terms of order  $(\hat{f} \cdot T)$  his requires that we stay close enough to the horizon that 1.

Next we \bcalize" the DDE by rst Taylor expanding f ( 1);v( 1), etc., and then truncating the expansions. W hich terms to keep can be estimated as follows. The Taylor expansions produce the equation

$$0 = v() f^{(0)}() + i2! f^{(0)}() + i2! f^{(0)}() + v^{(0)}() + i! f^{(0)}() + \frac{f^{(0)}()}{v^{(0)}} + \frac{f^{(0)}()}{12v()} + \frac{f^{(0)}()}{12v^{(0)}} + \frac{f^{(0)}()}{12v^{(0)$$

where we have grouped together term s in the expansion according to the total number of derivatives. The ellipses that appear inside parentheses denote other term swith a total of four derivatives and the other ellipses denote term s with six or more derivatives per term (only even numbers of derivatives occur in the expansion). Truncating the equation to second order in derivatives produces the ordinary wave equation. This is not su cient for us because arbitrarily short wavelengths appear in the ordinary wave equation solution for the outgoing m odes, so we m ust keep at least som e of the higher derivative term s.

Let us de ne an e ective local wavevector k() by  $f^{0}()=f()=ik()$ . D ropping the  $f^{(vi)}$  () term compared to the  $f^{(iv)}$  () term is accurate provided that k() = 1 in the near horizon region j = 1. We can estim ate k ( ) from the dispersion relation in the near horizon approximation just as we did in section (4). Outside the classical turning point (where  $!^{2=3}=$  ), but still in a region where 1= , all relevant wavevectors to are realand the largest wavevector behaves as k ( ) , and therefore satis es †k () j 1. For j j< to, the relevant wavevector becom es com plex and has a magnitude k() j  $\frac{1}{2}$ , therefore k() j 1 provided we only consider K illing frequencies satisfying !<sup>1=3</sup> 1. Even deeper inside the horizon <  $_{\rm p}$ , the wavevector is approximately imaginary with where 1= magnitude again given by k() j j and therefore k() j 1. Ignoring sixth and higher order derivatives in the equation (26) therefore requires that <u>1=3</u> 1.

To further simplify the equation, note that the ratio of the f  $^{\rm (iv)}$  term to the f  $^{\rm (0)}$  term is

$$\frac{f^{(iv)}()}{f^{(0)}()v^{2}()} \qquad \frac{k()}{k} \qquad (27)$$

From above we know that<sup>9</sup> k()  $> !^{1=3}$ , so we will have k() jprovided that ! <sup>3</sup>. As long as ! is not ultra sm all therefore we need only keep the fourth order derivative term <sup>10</sup> in the expansion (26). We therefore arrive at the ordinary dimension (ODE)

$$\frac{1}{12}f^{(iv)} 2 f^{0} 2(i!) f^{1} i! (i!) f 0: (28)$$

W e show below by explicit calculation that the solution to (28) of interest to us is consistent with the approxim ations m ade above and therefore that this truncation of the m ode equation is valid.

<sup>&</sup>lt;sup>9</sup>A ctually the wavevector of the outgoing wavepacket is smaller than this. For the outgoing packet though, all higher order derivative terms are negligible outside the classical turning point.

 $<sup>^{10}</sup>$ W e could in principle keep the third order derivative term as well and therefore enlarge the range of validity of our approximations in !, however for simplicity we work with the simpler equation.

The ODE (28) is the same as that considered in [6] (except for the coe - cient of the f<sup>(iv)</sup> term) where it was solved by the method of Laplace transform s with the same boundary conditions as discussed above. We therefore refer the reader to [6] for the details of this computation. U sing the saddle point approximation to evaluate the Laplace transform for 1, we nd that the solution satisfying the given boundary conditions can be expressed as

$$f() = f_{+}() + f() + f_{+s}()$$
(29)

where

$$f_{+}()$$
 in  $e^{\frac{3}{2}(2)}$   $3=4$   $i!=(2)$  exp  $i\frac{2p}{3}$   $3=2$  (30)

f () 
$$Ne^{!=(2)} \xrightarrow{3=4} i!=(2) exp = \frac{2p}{3} \frac{2}{24} = 3=2$$
 (31)

$$f_{+s}()$$
  $2e^{!=}\sinh(!=)(i!=)^{i!=}$  (32)

and

$$N := e^{i^{-4}} \frac{p}{2} (6)^{1-4} \frac{p}{24} = 1 \quad (33)$$

To check the validity of our localization procedure, note for example that

$$\frac{f_{+}^{0}()}{f_{+}()} = \frac{3}{4} + i\frac{!}{2} - \frac{1}{4} - i\frac{q}{24} - \frac{1}{24} - \frac{q}{24} - \frac{1}{24} - \frac{1}{2$$

The absolute values of the two terms on the right-hand-side of (34) are both much less than one provided we restrict to the range

which was already assumed in making the saddle point approximation (29) and the near horizon approximation (25). Expression (34) is also in agreement with our earlier estimates of  $f^0($  ) obtained by estimating the position dependent wavevector k(). Similar relations hold for the f () and  $f_{t,s}($ ) modes as well.

### 5.3 M atch to the far zone

The next step is to propagate the mode (29) away from the horizon to the constant v() region. This is accomplished by computing approximate solutions to the non-localDDE (24) by the WKB method. (Since the wavevectors

grow to order unity as v() goes to zero, we must use the full non-local DDE at this stage.) Some details of this computation are given in appendix B. The result is that there exist three di erent W KB solutions which, when evaluated near (but not too near) the horizon, take the same functional forms as the Laplace transform solutions given by (30,31,32). An appropriate linear combination of these W KB solutions can therefore be matched to the near horizon solution (29) yielding

$$f() = \frac{P}{2} (e^{3!=(2)} f_{+}^{WKB} () + e^{!=} f^{WKB} ()) + 2e^{!=} \sinh \frac{!}{1-1} f_{+s}^{WKB} ():$$
(36)

Since the W KB approximation holds far outside the horizon, we are free to evaluate the solution there, and thus read on the constant coercients of the modes exp (ik) with  $k = k_{+s}; k_{+}; k$  in the constant v(x) region. These coercients are simply given by the coercients of the W KB solutions in (36) except that  $f^{W \ K \ B}$  also contain the amplitude factors (! 2)<sup>1=2</sup> respectively (see the appendix B).

#### 5.4 K inem atic factors

The only remaining ingredient in evaluating the number expectation value (22) is to compute the kinematic factors (k (!) + !) and group velocity  $v_g$  for each wavevector. From the dispersion relation (13) (with the plus sign for the roots  $k_{+s}$ ;  $k_{+}$ ;  $k_{-s}$  corresponding to A, D and E respectively in Fig. 2) and the expression for the group velocity given by (18) it is straightforward to show that

$$(k(!) + !)v_{g}(!) = \frac{\cos(k=2) \quad j \cdot j}{j \cdot j = 2} \sin(k=2):$$
(37)

P lugging in the small jujexpressions for the k and  $k_{+s}$  wavevectors computed in Section 4, we nd that (37) reduces to (! 2)=jujfor the k root and !=jujfor the  $k_{+s}$  root. Putting all these results together we nd for the number expectation value (22)

N (!) = 
$$\frac{1}{e^{!=T_{H}}}$$
 (38)

where  $T_H = -2$  is the Hawking temperature. Therefore we see that to leading order in the lattice spacing the particle ux is therm alat the Hawking temperature in agreement with the ordinary wave equation.

This derivation is valid as long as (i)  $!^{1=3}$  1 and (ii) the W KB approximation can be used to connect the far zone with the zone 1 near the horizon. This last condition should be satistical as long as ! is not extremely small compared to , although we shall not attempt to write out the general conditions here (which are possibly more restrictive than the  $!^{1=3}$  condition already given).

# 6 Models with nite lattice spacing at spatial in nity

O ne way to avoid the problem of vanishing lattice spacing at in nity is to simply not let v(x) go to zero at in nity. It might seem that we have no freedom to make this choice, since the asymptotic form of the metric is determined by the black hole. However, we need not use a free-fall coordinate that is at rest at in nity. Instead, the coordinate lines can be chosen moving uniform ly toward the black hole at in nity. In appendix A it is shown that, in terms of the proper time  $t^0$  along the congruence of infalling geodesics of energy E > 1 and the proper distance  $x^0$  along the spacelike slices orthogonal to these geodesics, the line element takes the form  $dt^{02}$  ( $dx^0 = \frac{v}{2} (x^0) dt^0$ )<sup>2</sup> for some function  $v_E$ . Note that this is the same form as (1), with a di erent function  $v_E \notin v$  which, in particular, does not vanish at in nity:  $v_E$  (1) =

 $(E^2 \quad 1)^{l=2}$ . Proceeding as before one then arrives at the new line element (3), but with v replaced by  $v_E$ . With this choice the preferred frame is not asymptotically at rest with respect to the black hole. A lthough this certainly solves the problem from a mathematical point of view, it is not physically satisfactory. Our \in" vacuum boundary condition depends on the choice of the preferred frame, and it just doesn't make much sense to rely on the assumption that the black hole is moving relative to the vacuum.

A more satisfactory resolution would be to choose the discretization such that the lattice spacing is a xed proper distance on som e initial slice. If we then let the lattice points fall into the black hole, the proper lattice spacing will not remain constant on the surfaces of equal proper time. Nevertheless, such a lattice will be perfectly well behaved at in nity, and the time dependence will be invisible to long wavelength modes that do not \see" the lattice at all. A lthough they are not ultimately satisfactory, we think it is instructive to understand the physics of such models with growing lattice spacing. We now describe a class of such models.

It is only necessary to reparam etrize the y coordinate (2) before discretizing. To this end, we de ne a new coordinate z by

$$W(z) = y = t \int_{x_{h}}^{z_{x}} dx^{0} = v(x^{0}); \qquad (39)$$

where  $x_h$  is the value of x at the event horizon, i.e.,  $v(x_h) = 1$ . The original x coordinate measures proper length on a constant t surface in the metric (1), so we choose z to agree with x at t = 0. This implies

$$W(z) := \int_{x_h}^{Z_z} dx^0 = v(x^0): \qquad (40)$$

In term s of the function  ${\tt W}$  , the dening relation for z can be written as

$$W(z) = t + W(x);$$
 (41)

which can be solved for x(t;z) as

$$x = W^{-1} (W (z) t)$$
: (42)

In the coordinates (t;z) the line element (1) becomes

$$ds^{2} = dt^{2} \qquad \frac{v(x)}{v(z)}^{2} dz^{2};$$
 (43)

where x (t; z) is the function de ned by (42). In these coordinates the K illing vector (which is  $Q_t$  in the (t; x) coordinates and  $Q_t + Q_y$  in the (t; y) coordinates (4)) is given by

$$= \mathfrak{Q}_{\mathsf{t}} \quad \mathsf{v}(\mathsf{z})\mathfrak{Q}: \tag{44}$$

W hen  $\mathbb{Q}_z$  is modiled in the action, either by higher derivatives or discretization, the presence of the factor v(z) in (44) will prevent the survival of the symmetry generated by . Not even a discrete remnant of the symmetry survives in the discrete case.

At any nite t, the the spatial scale factor v(x)=v(z) goes to unity as z goes to in nity, as long as v(x) goes to a constant (including zero) at in nity. Thus, the coordinate z always measures proper distance su ciently far from the black hole. A long a line of xed z, v(x)=v(z) grows as a function of t as the horizon is approached, since x is getting sm aller and we are assuming jv(x)jgrows as x decreases. That is, the proper spacing of the z coordinate grows with t because of the relative acceleration of the free-fall worldlines.

At the horizon  $v(x_h) = 1, W(x_h) = 0$ , and therefore  $z = W^{-1}(t)$ . This yields the form of the line element evaluated at the horizon:

$$ds^{2} j_{\text{horizon}} = dt^{2} \quad v W \quad {}^{1} (t) \quad {}^{i_{2}} dz^{2}$$
(45)

Let us now consider two examples to see what this coordinate change yields. First, consider the Schwarzschild line element, for which  $v(x) = (2 \ x)^{1=2}$ , where is the surface gravity 1=4GM. In this case the line element (43) becomes

$$ds^{2} = dt^{2}$$
 1  $\frac{3t}{2(2 z^{3})^{1=2}}^{!} dz^{2};$  (46)

and at the horizon this reduces to

$$ds^2 j_{\text{horizon}} = dt^2 (1 + 3 t)^{23} dz^2$$
: (47)

For num erical calculation, it would be more convenient to have v(x) go to zero more quickly than  $x^{1=2}$ , so let us also consider the exponential velocity  $v(x) = \exp(x)$ . In this case the line element (43) becomes

$$ds^2 = dt^2$$
 1  $te^{z} dz^2$ ; (48)

and at the horizon this reduces to

$$ds^2 j_{horizon} = dt^2 (1 + t)^2 dz^2$$
: (49)

D iscretizing the z coordinate will yield a new lattice theory in which the proper lattice spacing is constant at in nity, so it is possible to propagate wavepackets in a sensible way all the way out to where v(z) = 0. Therefore the ingoing waves that produce the outgoing waves must originate at in nity

as combinations of the standard at space lattice modes. No exotic low frequency modes are available in this case. The low frequency ingoing waves behave like ordinary continuum ingoing waves which sail right across the horizon. They will not bounce o the horizon. So where can a low frequency outgoing mode come from ?

The lack of even a discrete time translation symmetry seems to provide the answer. When a low frequency outgoing wavepacket is propagated back close to the horizon, it gets blueshifted. Eventually its wavevector gets so large that it can sense the lack of time translation invariance in the lattice theory. At that point, there is no longer any reason for its K illing frequency to be conserved. U sing an eikonal approximation we will show in the next section that the K illing frequency is indeed shifted so that, when the wavepacket propagates backwards in time back out to in nity, it arrives with a large wavevector, on the order of the lattice spacing, and a correspondingly large K illing frequency. At this stage we have no solid proof that waves on the z-lattice will behave in the way indicated by the eikonal approximation. It should be possible to adapt U nruh's numerical computation on the y-lattice to see what in fact happens on the z-lattice.

### 7 Origin of the outgoing modes revisited

In deriving the eikonal approximation we forget that the space is discrete and just make the substitution  $Q_z ! \exp(Q_z) = 1$  in the continuum action in (t; z) coordinates (in units of the lattice spacing):

$$S = \frac{1}{2}^{Z} dtdz \quad \frac{1}{p - \frac{1}{g^{rz}}} (\theta_{t})^{2} \quad \frac{p - \frac{1}{g^{rz}}}{g^{rz}} (e^{\theta_{z}} - 1)^{2}$$
(50)

This leads to an in nite order PDE to which the standard eikonal or geom etrical optics approximation can be applied. One assumes that the wavelength and period of the wave are short compared with the length and time scales on which the background is varying and slowly changing on their own scales. This is reasonable form uch of the trajectory of the wavepackets we are interested in, but the latter condition fails at the turning point near the horizon. Nevertheless, the results obtained in this way seem reasonable and we would be surprised if a lattice calculation failed to con im the general picture provided by this approximation. M aking this approximation, and assuming a wave of the form

$$\exp\left( i! t\right) \exp\left(ikz\right); \tag{51}$$

we arrive at the dispersion relation

$$!^{2} = d^{z}(t;z) (F(k))^{2};$$
 (52)

where the function F (k) is given by

$$F(k) = 2 \sin(k=2)$$
 (53)

and, using (43),

$$g^{z}(t;z) = [v(z)=v(x(t;z))]^{2}$$
: (54)

Note that now ! (rather than ! ) stands for the free-fall frequency.

The eikonal approximation in this case amounts to Hamilton's equations for the phase space variables (z;k) with the Hamiltonian

$$H = \overset{p}{\underline{g}^{z}} F(k):$$
 (55)

The free-fall frequency is just ! = H, so the sign of this frequency is the sign of F (k). On the lattice, wavevectors di ering by 2 n are identied, so a complete set of k values is the interval [0;2 ). In this interval F (k) in (53) is positive, so the sign of ! is the sign of the prefactor . Instead of keeping this prefactor alternative, we can double the range of k to (2;2) and always use the + sign in the Ham iltonian (55), since F (k) = F (k) is negative when k 2 (2;0).

H am ilton's equations are

$$dz = dt = \frac{p}{g^{z}} \theta_{k}F$$
 (56)

$$dk = dt = Q_z^{P} - \underline{g}^{z} F:$$
 (57)

We have solved these equations num erically for the case of the exponential velocity function v(x) = exp(x), for which (54) yields

$$\frac{q}{g^{z}(t;z)} = 1 \quad \text{te}^{z}:$$
 (58)

W e used = 0:001 and started the trajectories at the initial position z(0) = 10;000 at t = 0. The unit here is the lattice spacing in the z-coordinate. For

each initial wavevector k (0) we obtain a trajectory (k (t); z (t)). To visualize the results, it is convenient to plot k (t) versus v (x (t)) because the value of v (x) indicates the static radial position whereas the z coordinate lines are falling. (W e could also have plotted versus x (t) itself but it is helpful to be able to see the value of v (x) on the same graph.) The results are given in F ig. 3. The equations of motion (56) and (57) are symmetric under k ! k, so the solutions for negative k's are obtained by changing the sign of k.

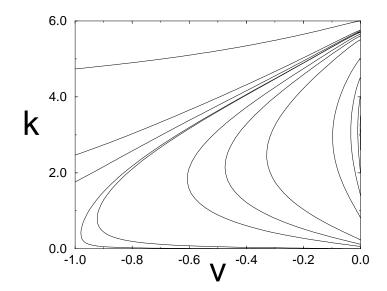


Figure 3: P lot of the wavevector trajectories as a function of the background free-fall velocity function v(x).

At spatial in nity, where v(x) = 0, the right moving modes have k 2 (0; ) and the left moving modes have k 2 (;2). Thus we send in modes with k in (;2). The ones near 2 are equivalent to ordinary small negative k modes and just cross the horizon. Since the group velocity (56) is always less than or equal to the speed of light ( $g_z (dz=dt)^2 = (\theta_k F)^2 = \cos^2(k=2)$  1), these modes can never return to the outside once having crossed the horizon. Coming down from 2, at some critical value of k there is a trajectory that asymptotes to the horizon and zero k. Below this critical k are the exotic modes that bounce o the horizon and return to spatial in nity. The crucial thing to notice here is that an exotic ingoing mode can produce a non-exotic, very low wavevector outgoing mode. This is only possible because the lattice equations violate time translation symmetry at short wavelengths, so there is no conservation of K illing frequency to prevent this from happening.

#### 8 D iscussion

It is intriguing that violation of time-translation invariance visible only at short wavelengths plays a crucial role in accounting for the outgoing modes. In our model this time-dependence is a consequence of the growing lattice spacing due to spreading of free-fall trajectories. At a more fundamental level, one expects the K illing symmetry of a black hole background to be violated by the gravitational back-reaction to the quantum uctuations of the matter elds. A vague suggestion was made in [15] that the back-reaction might evade the conservation of K illing frequency and allow the outgoing modes to originate as ingoing modes from spatial in nity. Our simple model studied here seems to lend credence to this hypothesis, although the im – plementation is still in a background eld approximation and has nothing obvious to do with the back-reaction.

It is scary to be violating tim e-translation invariance in the lattice theory. However, the characteristic tim escale is long,  $^{1}$  according to either (47) or (49) for example, and even this time dependence is invisible to wavelengths long compared with the lattice spacing. It therefore seem s that the low energy physics is immune from direct e ects of this violation of time-translation symmetry, even though the outgoing modes owe their very existence to this violation!

W e still do not have a satisfactory discretization of eld theory in a black hole background. Either our lattice spacing goes to zero at in nity, or it grows as points fall in towards the horizon. For the Schwarzschild metric, the total amount of growth during the Hawking lifetime M<sup>3</sup> is, from (47), of order M<sup>2=3</sup>. Thus if the lattice starts out with P lanck spacing, it ends up with spacing of one Angstrom after the evaporation of a solar mass black hole. But this is only the radial spacing. If the lattice points are falling on radial trajectories from radius  $r_2$  to  $r_1$  their transverse proper spacing decreases by the factor  $r_1=r_2$ .

It seems that to maintain a uniform lattice spacing in some preferred frame with a freely falling lattice of xed topology is not possible. This suggests that one should be thinking about a lattice in which points can be created or annihilated in order to keep the spacing uniform .

An expanding cosm ology provides a simpler setting than the black hole in which to contemplate the lattice question. As the universe expands, the lattice spacing will grow if the lattice points are at rest in the cosm ic rest frame. Weiss [16] confronted this issue in trying to formulate lattice eld theory in an expanding universe. He noted a very interesting point: if the couplings of an interacting eld theory are xed on the expanding lattice, then the renormalized parameters at a xed proper scale will depend strongly on the cosm ological epoch. One could of course adjust the lattice parameters as the scale factor evolves, but from a fundamental point of view that is articial. Moreover, if the lattice spacing started out in the early universe at the P lanck scale, it would quickly become too large to appear continuous at large scales. Both these problem swould be eliminated if the lattice were itself dynamical, with points being added at the right rate to keep their density constant.

A lowing the lattice topology to be dynam ical thus seems very natural. It would be interesting to see if eld theory can be sensibly formulated on dynam ical lattice models and, if so, to study the consequences for cosm ology and black hole physics.

## A cknow ledgm ents

It is a pleasure to thank W G. Unruh for discussions and for sharing the results of his num erical computations before publication. This research was supported in part by NSF grant PHY 94-13253.

### A Free-fall coordinates

In this appendix we show that in a general static two-dimensional spacetime coordinates can always be chosen (at least locally) so the line element takes the form (1). Let <sup>a</sup> be the time-translation K illing eld, let u<sup>a</sup> be the unit tangent vector to a congruence of timelike geodesics all of the same energy E and invariant under the symmetry, and let s<sup>a</sup> be the (unique up to sign) unit vector orthogonal to u<sup>a</sup>. Then u<sup>a</sup> = E <sup>1</sup> <sup>a</sup> + vs<sup>a</sup>, where v<sup>2</sup> = 1 (<sup>2</sup>=E<sup>2</sup>).

The assumed symmetry of  $u^a$  implies [;s] = 0, so there exist coordinates and x such that  $E^{-1} = (0)^a$  and  $s^a = (0)^a$ . In these coordinates the line element takes the form

$$ds^2 = (1 \quad v^2)d^2 + 2vd \, dx \, dx^2$$
 (59)

$$= d^{2} (dx v d^{2})$$
; (60)

Note that coincides with the proper time along the orbits of  $d^2$ , the lines of constant are orthogonal to these orbits, and x m easures the proper distance along these lines. Note also that, because of the symmetry, v(t;x) = v(x) depends only on the coordinate x. If is normalized at in nity we have  $v(1) = (1 \quad E^2)^{1=2}$ .

### B W K B solutions to the D D E

In this appendix we discuss the application of the W KB approximation to nding approximate solutions to the DDE (24). We assume a solution of the form  $\frac{1}{2}$ 

$$f() = \exp + i k()$$
 (61)

and substitute into the DDE (24). This results in the equation

$$v()(+ik^{0}()) \stackrel{R}{k}() 2!k()^{2}(+iv^{0}()(k()+!))$$
 (62)

$$\frac{2(\exp(i^{(1)} k(u)))}{(v(1) + v(1))} + \frac{2(1 \exp(i^{(1)} k(u)))}{(v(1) + v(1 + 1))} = 0; \quad (63)$$

W e can rewrite the exponentials in a form m ore appropriate for the WKB approximation by Taylor expanding the integrand about and then evaluating the integrals, eg.,

<sup>Z</sup> 
$$_{+1}^{k}$$
 k (u) du = k () +  $\frac{1}{2}$ k<sup>0</sup> () + : (64)

For bookkeeping purposes, it is now convenient to make the substitution !, which has the e ect of scaling  $r^{th}$  order derivatives in the equation by  $1 = {}^{n}$ . Now expand k () as

$$k() = k_0() + \frac{1}{k_1}() + ;$$
 (65)

substitute into (63), and dem and that each coe cient of the separate powers of 1= vanish. The leading order equations are

$$v^{2}()(k_{0}() + !)^{2} = (2 \sin(k_{0}() = 2))^{2}$$
 (66)

$$k_{1} = + \frac{i}{2} \frac{d}{d} \ln v() (k_{0}() + !) \frac{\sin (k_{0}())}{v()} :$$
 (67)

The rst of these equations is of course the dispersion relation (13) that we derived in Section 3, while the second produces the rst order correction to the leading order root from the dispersion relation.

To solve the dispersion relation near the horizon (where v 1) note that when ! 1 then  $2 \sin(k_0=2)$  (k  $k_0^3=24$ ). Using this approximation it is straightforward to show that the roots are

$$k_{0}, () \qquad \stackrel{q}{24(1 jv())} \frac{!v^{2}()}{2(1 jv())} \qquad (68)$$

$$k_{0;+s} = \frac{!jr()j}{1-jr()j};$$
 (69)

Substituting these into the expression for  $k_1$  above gives the  $\mbox{ rst}$  order correction term .

To match the W KB solutions given here to the Laplace transform solutions given in Section 4 we need only substitute the near horizon expansion for v() 1 + into the expressions for kand  $k_1$  and evaluate the integrals given in (61). Note that  $k_1$  will yield in general a non-trivial amplitude factor.

### References

- [1] W .G.Unruh, Phys. Rev. D 51 (1995) 2827.
- [2] R. Brout, S. Massar, R. Parentani and Ph. Spindel, Phys. Rev. D 52 (1995) 4559.
- [3] S.Corley and T.Jacobson, Phys. Rev. D 54 (1996) 1568.
- [4] B.Reznik, \O rigin of the Therm alRadiation in a Solid State Analog of a Black Hole", Los A lam os preprint LA-UR-97-1055, gr-qc/9703076.

- [5] W .G.Unruh, personal com m unication.
- [6] S.Corley, \Computing the spectrum of black hole radiation in the presence of high frequency dispersion: an analytical approach", Phys. Rev. D (to appear), hep-th/9710075.
- [7] S. Corley and T. Jacobson, \Superlum inal D ispersion and B lack Hole Radiation", in preparation.
- [8] W.G.Unruh, Phys. Rev. Lett. 46 (1981) 1351.
- [9] M. Visser, \A coustic black holes: horizons, ergospheres, and Hawking radiation", gr-qc/9712010.
- [10] T A. Jacobson and G E. Volovik, \Event horizons and ergoregions in 3He", cond-m at/9801308.
- [11] W .G.Unruh, personal com m unication.
- [12] P. Painleve, C. R. Acad. Sci. (Paris) 173, 677 (1921).
- [13] A.Gullstrand, Arkiv. Mat. Astron. Fys. 16(8), 1 (1922).
- [14] N.D.B incelland P.C.W. Davies, Quantum elds in curved space (Cam bridge University Press, Cambridge, 1982).
- [15] T.Jacobson, Phys. Rev. D 53 (1996) 7082.
- [16] N.Weiss, Phys. Rev. D 32 (1985) 3228.