Conformal Phase Transition in Gauge Theories

V. A. MIRANSKY
Institute for Theoretical Physics
252143 Kiev, Ukraine
and
Department of Physics, Nagoya University
Nagoya 464-01, Japan

Koichi Yamawaki Department of Physics, Nagoya University Nagoya 464-01, Japan

Abstract

The conception of the conformal phase transiton (CPT), which is relevant for the description of non-perturbative dynamics in gauge theories, is introduced and elaborated. The main features of such a phase transition are established. In particular, it is shown that in the CPT there is an abrupt change of the spectrum of light excitations at the critical point, though the phase transition is continuous. The structure of the effective action describing the CPT is elaborated and its connection with the dynamics of the partially conserved dilatation current is pointed out. The applications of these results to QCD, models of dynamical electroweak symmetry breaking, and to the description of the phase diagram in (3+1)-dimensional $SU(N_c)$ gauge theories are considered.

1 Introduction

The standard framework for the description of continuous phase transitions is the Landau-Ginzburg, or σ -model like, effective action [1]. In particular, in that approach, a phase transition is governed by the parameter

$$M^{(2)} \equiv \frac{d^2V}{dX^2} \mid_{X=0} , \qquad (1)$$

where V is the effective potential and X is an order parameter connected with the phase transition. When $M^{(2)} > 0$ ($M^{(2)} < 0$), the symmetric (non-symmetric) phase is realized. The value $M^{(2)} = 0$ defines the critical point.

Thus, as $M^{(2)}$ changes, one phase smoothly transforms into another. In particular, masses of light excitations are continuous (though non-analytic at the critical point) functions of such parameters as coupling constants, temperature, etc.

If $M^{(2)} \equiv 0$, the parameter $M^{(4)} \equiv \frac{d^4V}{dX^4} |_{X=0}$ plays the role of $M^{(2)}$, etc.

In this paper, we will describe a non- σ -model like, though continuous, phase transition, which is relevant for the description of non-perturbative dynamics in gauge field theories. Because, as will become clear below, this phase transition is intimately connected with a nonperturbative breakdown of the conformal symmetry, we will call it the conformal phase transition (CPT).

In a σ -model like phase transition, around the critical point $z = z_c$ (where z is a generic notation for parameters of a theory, as the coupling constant α , number of particle flavors N_f , etc), an order parameter X is

$$X = \Lambda f(z) \tag{2}$$

(Λ is an ultraviolet cutoff), where f(z) has such a non-essential singularity at $z=z_c$ that $\lim f(z)=0$ as z goes to z_c both in symmetric and non-symmetric phases. The standard form for f(z) is $f(z)\sim (z-z_c)^{\nu}$, $\nu>0$, around $z=z_c$.

The CPT is a very different continuous phase transition. We define it as a phase transition in which an order parameter X is given by Eq. (2) where f(z) has such an <u>essential</u> singularity at $z = z_c$ that while

$$\lim_{z \to z_c} f(z) = 0 \tag{3}$$

as z goes to z_c from the side of the non-symmetric phase, $\lim f(z) \neq 0$ as $z \to z_c$ from the side of the symmetric phase (where $X \equiv 0$). Notice that since the relation (3) ensures that the order parameter $X \to 0$ as $z \to z_c$, the phase transition is continuous.

¹Strictly speaking, Landau and Ginzburg considered the mean-field phase transition with $\nu = 1/2$. By a σ-model like phase transition, we understand a more general class, when fields may have anomalous dimensions [2].

There actually exist well-known models in which such a phase transition is realized. As an example of the CPT is the phase transition at $\alpha^{(0)} = 0$ ($\alpha^{(0)} = \frac{(g^{(0)})^2}{4\pi}$ is the bare coupling constant) in massless QCD with a small, say, $N_f \leq 3$, number of fermion flavors. In this case, the order parameter X, describing chiral symmetry breaking, is $X \sim \Lambda_{\rm QCD}$ and

$$X \sim \Lambda_{\rm QCD} \sim \Lambda f(\alpha^{(0)})$$
, (4)

where $f(\alpha^{(0)}) \simeq \exp\left(-\frac{1}{b\alpha^{(0)}}\right)$ (b is the first coefficient of the QCD β function). The function $f(\alpha^{(0)})$ goes to zero only if $\alpha^{(0)} \to 0$ from the side of $Re\alpha^{(0)} > 0$.

The above example is somewhat degenerate: the critical point $\alpha_c^{(0)} = 0$ is at the edge of the physical space with $\alpha^{(0)} \geq 0$. A more regular example of the CPT is given by the phase transition at $g^{(0)} = 0$ in the (1+1)-dimensional Gross-Neveu model: in that case both positive and negative values of $g^{(0)}$ are physical (see Sec.3).

There may exist more sophisticated realizations of the CPT. As will be discussed in Sec.7, an example of the CPT may be provided by the phase transition with respect to the number of fermion flavors N_f in a $SU(N_c)$ vector-like gauge theory in (3+1) dimensions, considered by Banks and Zaks long ago [3]. In that case, unlike the phase transition at $\alpha^{(0)} = 0$ in QCD, the critical value N_f^{cr} separates two physical phases, with $N_f < N_f^{cr}$ and $N_f \ge N_f^{cr}$.

There may exist other examples of the CPT. Also there may exist phase transitions in (2+1)-dimensional theories which "imitate" the CPT (see Sec.5).

The main goal of this paper is to reveal the main features of the CPT (common for its different realizations) and to apply the conception of the CPT to concrete models.

The CPT is <u>not</u> a σ -model like phase transition, though it is continuous. In particular, in the CPT, one cannot introduce the parameters $M^{(2n)} = \frac{d^{2n}V}{dX^{2n}} |_{X=0}$, $n=1,2,\cdots$, governing the phase transition. Another characteristic feature of the CPT is an abrupt change of the number of light excitations as the critical point is crossed (though the phase transition is continuous). While evident in QCD and the Gross-Neveu model, it is realized in a more subtle way in the general case. This feature implies a specific form of the effective action describing light excitations in theories with the CPT, which will be discussed in this paper.

The paper is organized as follows. In Sec.2 we consider the properties of the spectrum of light excitations around the critical point $z=z_c$ in the CPT. We show that, though the CPT is a continuous phase transition, there is an abrupt change of the spectrum of light excitations as the critical point is crossed. In Sec.3 we describe the chiral phase transition in the D-dimensional $(2 \leq D < 4)$ Nambu-Jona-Lasinio (Gross-Neveu) model. We study the CPT in the 2-dimensional Gross-Neveu model. This allows to illustrate main features of the CPT in a very clear way. In Sec.4 we study the CPT in quenched QED4, which is relevant for the study of the phase transition with respect to fermion flavors in a 4-dimensional $SU(N_c)$ gauge theory. In Sec.5 the main features of the CPT are summarized and the realization of a pseudo-CPT in QED3 is considered. In Sec.6 the structure of the effective action in theories with the CPT and the realization of the dynamics of the partially conserved dilatation current in these theories are discussed. In Sec. 7 the phase diagram with respect to the bare coupling constant $\alpha^{(0)}$ and the number of fermion flavors N_f in a $SU(N_c)$ gauge theory is considered. In particular, we suggest a modified (as compared to that suggested in Ref. [3]) phase diagram. Possibilities of the examination of this phase diagram in lattice computer simulations are discussed. In Sec.8 we summarize the main results of the paper. In the Appendix some useful relations are derived.

2 Peculiarities of the Spectrum of Light Excitations in the CPT

As was already pointed out in Introduction, in the case of the σ -model like phase transition, masses of light excitations are continuous functions of the parameters z around the critical point $z = z_c$ (though they are non-analytic at $z = z_c$). Let us show that the situation in the case of the CPT is different: there is an abrupt change of the spectrum of light excitations, as the critical point $z = z_c$ is crossed.

Let us start from a particular, and important, case of the CPT connected with dynamical chiral symmetry breaking. In this case, in the non-symmetric phase, amongst light (with masses much less than cutoff Λ) excitations, there are massless Nambu-Goldstone (NG)

bosons π , their chiral partners, σ bosons, and light (with $m_{dyn} \ll \Lambda$) fermions. The masses of σ and fermions are given by scaling relations:

$$M_{\sigma}^2 = C_{\sigma} \Lambda^2 f(z) \tag{5}$$

$$m_{dyn}^2 = C_f \Lambda^2 f(z) , \qquad (6)$$

where C_{σ} and C_f are some positive constants, and f(z) is a universal scaling function. Because of the assumption (3), M_{σ}^2 and m_{dyn}^2 are indeed much less than Λ^2 , when z is near z_c from the side of the non-symmetric phase.

Now, are there light π and σ resonances in the symmetric phase, with $m_{dyn} = 0$? Since, as was assumed, $\lim f(z) \neq 0$ as $z \to z_c$ in that phase, one should expect that there are no light resonances. Let us show that this is indeed the case.

One might think that in the symmetric phase the mass relation for π and σ is yielded by the analytic continuation of the relation (5) for M_{σ}^2 . However this is not the case. The point is that while in the non-symmetric phase, π and σ bosons are described by Bethe-Salpeter (BS) equations with a non-zero fermion mass, in the symmetric phase they are described by BS equations with $m_{dyn} \equiv 0$. Because of that, BS equations (and, more generally, all the Schwinger-Dyson equations for Green's functions) in the symmetric phase are not yielded by an analytic continuation of the equations in the non-symmetric phase.

To overcome this obstacles, we shall use the following trick. In the non-symmetric phase, besides the stable solution with $m_{dyn} \neq 0$, there is also an unstable solution with $m_{dyn} = 0$. In that solution, π and σ bosons are tachyons: $M_{\pi}^2 = M_{\sigma}^2 \equiv M_{tch}^2 < 0$. Since the replacement of $m_{dyn} \neq 0$ by $m_{dyn} = 0$ (at fixed values of the parameters z) does not change the ultraviolet properties of the theory, the scaling relation for the tachyon masses has the same form as that in Eqs. (5) and (6):

$$M_{\pi}^2 = M_{\sigma}^2 = M_{tch}^2 = -C_{tch}\Lambda^2 f(z), \quad C_{tch} > 0.$$
 (7)

Since now $m_{dyn} = 0$, the BS equations for tachyons have the same form as the BS equations for π and σ in the symmetric phase; the difference between these equations is only in the

values of z (for convenience, we shall assume that $z > z_c$ ($z < z_c$) in the non-symmetric (symmetric) phase). Then, in the symmetric phase,

$$M_{\pi}^2 = M_{\sigma}^2 = -C_{tch}\Lambda^2 f(z) \; ; C_{tch} > 0,$$
 (8)

with $z < z_c$ and C_{tch} from Eq. (7). Notice that because in the symmetric phase π and σ bosons decay to massless fermions and antifermions, M_{π}^2 and M_{σ}^2 are complex, i.e. π and σ are now resonances, if they exist at all.

Since, by definition, in the CPT, $\lim f(z) \neq 0$ as $z \to z_c - 0$, we conclude from Eq. (8) that there are no light resonances near the critical point from the side of the symmetric phase: $|M_{\pi}^2| = |M_{\sigma}^2| \sim \Lambda^2$ as $z \to z_c - 0$.

So far, for concreteness, we have considered the case of dynamical chiral symmetry breaking. But it is clear that (with minor modifications) this consideration can be extended to the general case of the CPT connected with spontaneous breakdown of other symmetries.

Notice also that the relation in Eq. (8) can be useful for general phase transitions and not just for the CPT. The point is that the scaling function f(z) can be determined from the gap equation for the order parameter $(m_{dyn}^2$, in the case of chiral symmetry) which is usually much simpler than the BS equation for massive composites. For example, an abrupt change of the spectrum at the critical point $z = z_c$ have been revealed in some models: in quenched QED4 [4, 5] and QED3 [6]. This conclusion was based on an analysis of the effective action [4] and the BS equation [5, 6], considered in a rather crude approximation. On the other hand, since the determination of the scaling function f(z) in these models is a much simpler task, this conclusion can be firmly established in the present approach (see Secs.4 and 5). Thus the present consideration yields a simple and general criterion of such a peculiar behavior of the spectrum of light excitations.

It is clear that the abrupt change of the spectrum discussed above implies rather peculiar properties of the effective action for light excitations at the critical point. Below we shall consider this problem in more detail. We shall also reveal an intimate connection between this point and the essential difference of the character of the breakdown of the conformal symmetry in different phases of theories with the CPT.

3 D-dimensional Nambu-Jona-Lasinio (Gross-Neveu) model. The CPT at D=2

In this section we consider the dynamics in the D-dimensional ($2 \le D < 4$) Nambu-Jona-Lasinio (Gross-Neveu) model and, in particular, describe the CPT in the Gross-Neveu (GN) model at D = 2. This will allow to illustrate main features of the CPT in a very clear way.

The Lagrangian density of the *D*-dimensional GN model, with the $U(1)_L \times U(1)_R$ chiral symmetry, is

$$\mathcal{L} = \frac{1}{2} \left[\bar{\psi}, (i\gamma^{\mu}\partial_{\mu})\psi \right] + \frac{G}{2} \left[(\bar{\psi}\psi)^2 + (\bar{\psi}i\gamma_5\psi)^2 \right], \tag{9}$$

where $\mu = 0, 1, \dots, D - 1$, and the fermion field carries an additional "color" index $\alpha = 1, 2, \dots, N_c$. The theory is equivalent to the theory with the Lagrangian density

$$\mathcal{L}' = \frac{1}{2} \left[\bar{\psi}, (i\gamma^{\mu}\partial_{\mu})\psi \right] - \bar{\psi}(\sigma + i\gamma_5\pi)\psi - \frac{1}{2G}(\sigma^2 + \pi^2). \tag{10}$$

The Euler-Lagrange equations for the auxiliary fields σ and π take the form of constraints:

$$\sigma = -G\bar{\psi}\psi, \pi = -G\bar{\psi}i\gamma_5\psi, \tag{11}$$

and the Lagrangian density (10) reproduces Eq. (9) upon application of the constraints (11). The effective action for the composite fields σ and π is obtained by integrating over fermions in the path integral:

$$\Gamma(\sigma, \pi) = -i \operatorname{Tr} \operatorname{Ln} \left[i \gamma^{\mu} \partial_{\mu} - (\sigma + i \gamma_{5} \pi) \right] - \frac{1}{2G} \int d^{D} x (\sigma^{2} + \pi^{2}). \tag{12}$$

The low energy dynamics are described by the path integral (with the integrand $\exp(i\Gamma)$) over the fields σ and π . As $N_c \to \infty$, the path integral is dominated by the stationary points of the action: $\frac{\delta\Gamma}{\delta\sigma} = \frac{\delta\Gamma}{\delta\pi} = 0$.

Let us look at the effective potential in this theory. It is [7]

$$V(\sigma, \pi) = \frac{4N_c \Lambda^D}{(4\pi)^{D/2} \Gamma(D/2)} \left[\left(\frac{1}{g} - \frac{1}{g_{cr}} \right) \frac{\rho^2}{2\Lambda^2} + \frac{2}{4 - D} \frac{\xi_D}{D} \left(\frac{\rho}{\Lambda} \right)^D \right] + O(\frac{\rho^4}{\Lambda^4}), \tag{13}$$

where $\rho = (\sigma^2 + \pi^2)^{1/2}$, $\xi_D = B(D/2 - 1, 3 - D/2)$, the dimensionless coupling constant g is

$$g = \frac{4N_c\Lambda^{D-2}}{(4\pi)^{D/2}\Gamma(D/2)}G,\tag{14}$$

and the critical coupling $g_{cr} = \frac{D}{2} - 1$.

At D > 2, one finds that

$$M^{(2)} \equiv \frac{d^2V}{d\rho^2} \mid_{\rho=0} \simeq \frac{4N_c \Lambda^{D-2}}{(4\pi)^{D/2} \Gamma(D/2)} \frac{g_{cr} - g}{g_{cr} g}.$$
 (15)

The sign of $M^{(2)}$ defines two different phases: $M^{(2)} > 0$ ($g < g_{cr}$) corresponds to the symmetric phase and $M^{(2)} < 0$ ($g > g_{cr}$) corresponds to the phase with spontaneous chiral symmetry breaking, $U(1)_L \times U(1)_R \to U(1)_{L+R}$. The value $M^{(2)} = 0$ defines the critical point $g = g_{cr}$.

Therefore at D > 2, a σ -model like phase transition is realized. However the case D = 2 is special: now $g_{cr} \to 0$ and $\xi_D \to \infty$ as $D \to 2$. In this case the effective potential is the well-known potential of the Gross-Neveu model [8]:

$$V(\sigma, \pi) = \frac{N_c}{2\pi g} \rho^2 - \frac{N_c \rho^2}{2\pi} \left[\ln \frac{\Lambda^2}{\rho^2} + 1 \right]. \tag{16}$$

The parameter $M^{(2)}$ is now :

$$M^{(2)} = \frac{d^2V}{d\rho^2} \mid_{\rho=0} \to +\infty.$$
 (17)

Therefore, in this model, one cannot use $M^{(2)}$ as a parameter governing the continuous phase transition at $g = g_{cr} = 0$: the phase transition is not a σ -model like phase transition in this case. Indeed, as follows from Eq. (16), the order parameter, which is a solution to the gap equation $\frac{dV}{d\rho} = 0$, is

$$\bar{\rho} = \Lambda \exp(-\frac{1}{2q}) \tag{18}$$

in this model. The function f(z), defined in Eq. (2), is now $f(g) = \exp(-\frac{1}{2g})$, i.e., z = g, and therefore the CPT takes place in this model at g = 0: f(g) goes to zero only if $g \to 0$ from the side of the non-symmetric phase.

Let us discuss this point in more detail.

At $D \ge 2$, the spectrum of the σ and π excitations in the symmetric solution, with $\bar{\rho} = 0$, is defined by the following equation (in leading order in $\frac{1}{N_c}$) [7]:

$$\left(\frac{1}{g} - \frac{1}{g_{cr}}\right)\Lambda^{D-2} + \frac{\xi_D}{2 - D/2} (-M_\pi^2)^{D/2-1} = 0.$$
 (19)

Therefore at D > 2, there are tachyons with

$$M_{\pi}^{2} = M_{\sigma}^{2} = M_{tch}^{2} = -\Lambda^{2} \left(\frac{4-D}{2\xi_{D}}\right)^{\frac{2}{D-2}} \left(\frac{g-g_{cr}}{g_{cr}g}\right)^{\frac{2}{D-2}}$$
(20)

at $g > g_{cr}$, and at $g < g_{cr}$ there are "resonances" with

$$|M_{\pi}^{2}| = |M_{\sigma}^{2}| = \Lambda^{2} \left(\frac{4-D}{2\xi_{D}}\right)^{\frac{2}{D-2}} \left(\frac{g_{cr}-g}{g_{cr}g}\right)^{\frac{2}{D-2}}, \tag{21}$$

which agrees with Eq. (8). ² Eq. (21) implies that the limit $D \to 2$ is special. One finds from Eq. (19) that at D = 2

$$M_{\pi}^{2} = M_{\sigma}^{2} = M_{tch}^{2} = -\Lambda^{2} \exp(-\frac{1}{g})$$
 (22)

at g > 0, and

$$|M_{\pi}^{2}| = |M_{\sigma}^{2}| = \Lambda^{2} \exp(\frac{1}{|g|})$$
 (23)

at g < 0, i. e., in agreement with the main feature of the CPT, there are no light resonances in the symmetric phase at D = 2.

The effective potential (16) can be rewritten as

$$V(\sigma, \pi) = \frac{N_c \rho^2}{2\pi} \left[\ln \frac{\rho^2}{\bar{\rho}^2} - 1 \right]$$
 (24)

(with $\bar{\rho}$ given by Eq. (18)) in the non-symmetric phase. That is, in this phase $V(\sigma, \pi)$ is finite in the continuum limit $\Lambda \to \infty$ after the renormalization of the coupling constant,

$$g = \frac{1}{\ln \frac{\Lambda^2}{\bar{\sigma}^2}} \tag{25}$$

(see Eq. (18)). But what is the form of the effective potential in the continuum limit in the symmetric phase, with g < 0? As Eq. (16) implies, it is infinite as $\Lambda \to \infty$: indeed at g < 0, there is no way to cancel the logarithmic divergence in V.

It is unlike the case with D > 2: in that case, using Eq. (15), the potential (13) can be put in a σ -model like form:

$$V(\sigma, \pi) = \frac{M^{(2)}}{2} \rho^2 + \frac{8N_c}{(4\pi)^{D/2} \Gamma(D/2)} \frac{\xi_D}{(4-D)D} \rho^D.$$
 (26)

²For our purposes, it is sufficient to calculate the absolute value of M_{π}^2 . Notice that, as follows from Eq. (19), narrow resonances occur near D=4: $\frac{\Gamma}{M_R}\simeq \pi \frac{4-D}{D-2}$ $(M_{\pi}=M_R-i\frac{\Gamma}{2})$.

However, since $M^{(2)} = \infty$ at D = 2, the σ -model like form for the potential is not available in the Gross-Neveu model.

What are physical reasons of such a peculiar behavior of the effective potential at D=2? Unlike the case with D>2, at D=2 the Lagrangian density (9) defines a conformal theory in the classical limit. By using the conventional approach, one can derive the following equation for the conformal anomaly in this model (see the Appendix):

$$\partial^{\mu} D_{\mu} = \theta^{\mu}_{\mu} = \frac{\pi}{2N_{c}} \beta(g) \left[(\bar{\psi}\psi)^{2} + (\bar{\psi}i\gamma_{5}\psi)^{2} \right]$$
 (27)

where D_{μ} is the dilatation current, θ^{μ}_{ν} is the energy-momentum tensor, and the β function $\beta = \frac{\partial g}{\partial \ln \Lambda}$. It is $\beta(g) = -g^2$ both in the non-symmetric and symmetric phases. While the non-symmetric phase corresponds to asymptotically free dynamics, the symmetric phase (with g < 0) defines infrared free dynamics: as $\Lambda \to \infty$, we are led to a free theory of massless fermions, which is of course conformal invariant.

On the other hand, in the non-symmetric phase the conformal symmetry is broken, even as $\Lambda \to \infty$. In particular, Eq. (24) implies that

$$\langle 0|\theta^{\mu}_{\mu}|0\rangle = 4V(\bar{\rho}) = -\frac{2N_c}{\pi}\bar{\rho}^2 \neq 0 \tag{28}$$

in leading order in $\frac{1}{N_c}$ in that phase.

The physics underlying this difference between the two phases is clear: while negative g correspond to repulsive interactions between fermions, attractive interactions at positive g lead to the formation of bound states, thus breaking the conformal symmetry.

Notice the following interesting point. As follows from Eq. (26), at D > 2 the conformal symmetry is broken by a relevant (superrenormalized) mass operator: its dynamical dimension is d = 2 at all $2 \le D \le 4$. On the other hand, at D = 2 the symmetry is broken by a marginal (renormalized) operator with the dynamical dimension d = 2. This point is reflected in that while at D = 2 the expression for the order parameter $\bar{\rho}$ has an essential singularity at the critical point $g = g_{cr} = 0$, at D > 2, the singularity at $g = g_{cr}$ in $\bar{\rho}$ is not essential: as follows from Eq. (13), the solution to the gap equation $\frac{dV}{d\rho} = 0$ is

 $\bar{\rho} \sim \Lambda (g - g_{cr})^{\frac{1}{D-2}}$ in that case. As is known, the essential singularity implies the absence of of fine tuning for bare parameters. This is another reason why the CPT is so interesting.

Thus the CPT, in accordance with its name, describes the two essentially different realizations of the conformal symmetry in the symmetric and non-symmetric phases.

If one adds a fermion mass term, $m^{(0)}\bar{\psi}\psi$, in the 2-dimensional GN model, the conformal and chiral symmetries will be of course broken in both phases. However, there remains an essential trace of the CPT also in this case: an abrupt change of the spectrum of light excitations still takes place. While now in the subcritical $(g < g_{cr} = 0)$ phase repulsive interactions between massive fermions are take place (and there are no light resonances there), in the supercritical $(g > g_{cr} = 0)$ phase the PCAC dynamics, describing interactions between fermions and light π and σ bosons, is realized. ³

Besides the point that in the 2-dimensional GN model both subcritical and supercritical phases are physical, this picture is similar to that in QCD. It is hardly surprising: in both models the dynamics in the supercritical phases are asymptotically free. We will however argue that the main features of the CPT found in the GN model will retain valid (with appropriate minor modifications) in the general case.

4 The CPT in quenched QED4

In this section we shall describe the main features of the CPT in quenched QED4. The dynamics in this model is relevant for some scenarios of dynamical electroweak symmetry breaking and has been intensively discussed in the literature (for a review see Ref. [10]). In the present paper the emphasis of the discussion will be on the points relevant for the general CPT in gauge theories.

We shall consider the ladder (rainbow) approximation in massless QED4. Since the contribution of fermion loops is omitted, the perturbative β -function equals zero in this

³We are of course aware that the exact solution in the non-symmetric phase of the 2-dimensional GN model yields a realization of the Berezinsky-Kosterlitz-Thouless(BKT) phase : though chiral symmetry is unbroken, the parameter $\bar{\rho}$ still defines the fermion dynamical mass, and the would-be NG boson π transforms into a BKT gapless excitation [9].

approximation. However, as is well known [10, 11, 12], beyond the critical value $\alpha = \alpha_c \sim 1$, there are nonperturbative divergences which break the conformal symmetry in the model. Moreover, since at $\alpha = \alpha_c$, the anomalous dimension γ_m of the chiral operators $\bar{\psi}\psi$ and $\bar{\psi}i\gamma_5\psi$ is $\gamma_m = 1$ [12, 13], the four-fermion operators $(\bar{\psi}\psi)^2$ and $\bar{\psi}i\gamma_5\psi)^2$ become (marginally) relevant: their dynamical dimension d is $d = d_c - 2\gamma_m = 4$, where $d_c = 6$ is their canonical dimension.

Therefore, it is appropriate to include these four-fermion operators in the QED action. This leads to the gauged Nambu-Jona-Lasinio model [13]:

$$\mathcal{L} = -\frac{1}{4} (F_{\mu\nu})^2 + \frac{1}{2} \left[\bar{\psi}, (i\gamma^{\mu}D_{\mu})\psi \right] + \frac{G}{2} \left[(\bar{\psi}\psi)^2 + (\bar{\psi}i\gamma_5\psi)^2 \right], \tag{29}$$

where $D_{\mu} = \partial_{\mu} - ieA_{\mu}$ (for simplicity, we consider the chiral symmetry $U_L(1) \times U_R(1)$). In this model, the gauge interactions are treated in the ladder approximation and the four-fermion interactions are treated in the Hartree-Fock (mean field) approximation.

Since the coupling constant G is dimensional, one may think that the four-fermion interactions in Eq. (29) explicitly break the conformal symmetry. The real situation is however more subtle. In Fig. 1, we show the critical line in this model [14], dividing the symmetric phase, with the unbroken $U_L(1) \times U_R(1)$, and the phase with the spontaneously broken chiral symmetry $(U_L(1) \times U_R(1) \to U_{L+R}(1))$. Each point of the critical line corresponds to a continuous phase transition. We distinguish two parts of the critical line:

$$g \equiv \frac{G\Lambda^2}{4\pi^2} = \frac{1}{4} \left[1 + \left(1 - \frac{\alpha}{\alpha_c} \right)^{1/2} \right]^2, \quad \alpha_c = \frac{\pi}{3},$$
 (30)

at $g > \frac{1}{4}$, and

$$\alpha = \alpha_c \tag{31}$$

at $g < \frac{1}{4}$. The anomalous dimension γ_m of the operators $\bar{\psi}\psi$ and $\bar{\psi}i\gamma_5\psi$ along the critical line is [15]

$$\gamma_m = 1 + \left(1 - \frac{\alpha}{\alpha_c}\right)^{1/2}.\tag{32}$$

In this approximation, the anomalous dimension of the four-fermion operator $\left[(\bar{\psi}\psi)^2 + (\bar{\psi}i\gamma_5\psi)^2\right]$ equals $2\gamma_m$. Therefore while this operator indeed breaks the conformal symmetry along the

part (30) of the critical line, it is a marginal (scale invariant) operator along the part of the critical line with $\alpha = \alpha_c$: its dynamical dimension is $d_{\bar{\psi}\psi} = 6 - 2\gamma_m = 4$ there.

Thus the part (31) of the critical line with $\alpha = \alpha_c$ is special. In this case the symmetric phase is not only chiral invariant but also conformal invariant. On the other hand, in the non-symmetric phase, both these symmetries are broken: while the chiral symmetry is broken spontaneously, the conformal symmetry is broken explicitly (see below) [13, 14].

Unlike the case of the NJL model, where the Lagrangian density (10) with the auxiliary fields σ and π was used to derive the effective action $\Gamma[\sigma,\pi]$, now we will derive another effective action: generating functional for proper vertices of the local composite operators $\bar{\psi}\psi$ and $\bar{\psi}i\gamma_5\psi$. The point is that the trick, used in Eq. (10), to introduce the fields σ and π does not work in pure QED (G=0). It is also unclear how well this effective action describes the collective excitations σ and π in the case of weakly coupling four-fermion interactions (when QED forces dominate). We shall discuss the connection between these two actions below (the effective action based on using the auxiliary fields σ and π was considered in this model in Refs. [16, 17, 7]).

Let us describe the effective action (generating functional for proper vertices) for the local composite operators $\bar{\psi}\psi$ and $\bar{\psi}i\gamma_5\psi$ in the gauged NJL model. This effective action was derived in Ref. [4]. In the present paper, we will describe in more detail those features of the action which are relevant for understanding the nature of the CPT.

The effective action is constructed in the standard way. First, one introduces a generating functional for Green's functions of the operators $\hat{\rho}_i(x)$, i = 1, 2 $(\hat{\rho}_1 = \bar{\psi}\psi, \hat{\rho}_2 = \bar{\psi}i\gamma_5\psi)$:

$$Z(\lbrace J_i \rbrace) = \exp\left[iW\left(\lbrace J_i \rbrace\right)\right]$$
$$= \int d\varphi \exp\left[i\int d^4x \{\mathcal{L}(x) + \sum_{i=1}^2 J_i(x)\hat{\rho}_i(x)\}\right], \tag{33}$$

where the φ integration is functional, $J_i(x)$ is the source for $\hat{\rho}_i(x)$, and $\mathcal{L}(x)$ is the Lagrangian density (29) (the symbol $\varphi(x)$ represents all fields of the model).

The effective action for the operators $\hat{\rho}_i(x)$ is a Legendre transform of the functional

 $W(\{J_i\})$:

$$\tilde{\Gamma}(\{\rho_i\}) = W(\{J_i\}) - \int d^4x \sum_{i=1}^2 J_i(x)\rho_i(x),$$
(34)

where $\rho_i(x) \equiv <0 |\hat{\rho}_i(x)|0>$ (we use "tilde" here in order to distinguish this effective action from that for the auxiliary fields σ and π). From Eqs. (33) and (34) one finds that the following relations are satisfied:

$$\frac{\delta W}{\delta J_i(x)} = \rho_i(x), \tag{35}$$

$$\frac{\delta \tilde{\Gamma}}{\delta \rho_i(x)} = -J_i(x). \tag{36}$$

The effective action $\tilde{\Gamma}(\{\rho_i\})$ can be expanded in powers of derivatives of the fields $\rho_i(x)$:

$$\tilde{\Gamma}(\{\rho_i\}) = \int d^4x \left[-\tilde{V}(\{\rho_i\}) + \frac{1}{2}\tilde{Z}_{ij}(\{\rho_i\}) \partial_{\mu}\rho_i \partial^{\mu}\rho_j + \dots \right]$$
(37)

where $\tilde{V}(\{\rho_i\})$ is the effective potential.

The calculation of the effective potential is reduced to finding the Legendre transform of the functional $W(\{J_i\})$ with the sources J_i independent of coordinates x. Because of chiral symmetry, W depends on the chiral invariant $\tilde{J}^2 = J_1^2 + J_2^2$. Therefore to determine the form of W, it is sufficient to consider the source term with $J_1 \neq 0$, $J_2 = 0$. Then, owing to the relation (35), one finds that

$$w(J_1) = \int^{\Sigma_0(J_1)} \langle 0|\bar{\psi}\psi|0 \rangle_J \frac{dJ}{d\Sigma_0} d\Sigma_0,$$
 (38)

where

$$W(J_1) = w(J_1) \int d^4x$$
 (39)

and $\Sigma_0 \equiv \Sigma(p^2)|_{p^2=0}$. Here $\Sigma(p^2)$ is the fermion mass function (the fermion propagator is $G(p) = (A(p^2)p^{\mu}\gamma_{\mu} - \Sigma(p^2))^{-1})$.

Since the functional $W(J_1)$ corresponds to the source term with $J_1 \neq 0, J_2 = 0$, the condensate $< 0|\bar{\psi}\psi|0>_J$ is related to the gauged NJL model with the bare mass $m^{(0)} = -J$.

Now we need to know the following information concerning the fermion propagator in rainbow QED4 (for a review see Ref. [10]). In the Landau gauge, the functions $A(p^2)$ and

 $\Sigma(p^2)$ satisfies the equations

$$A(p^2) = 1, (40)$$

$$\Sigma(p^2) = m^{(0)} + \frac{g}{\Lambda^2} \int_0^{\Lambda^2} dq^2 \frac{q^2 \Sigma(q^2)}{q^2 + \Sigma^2(q^2)} +$$

$$+\frac{3\alpha}{4\pi} \int_0^{\Lambda^2} dq^2 \frac{q^2}{q^2 + \Sigma^2(q^2)} \left[\frac{\theta(p^2 - q^2)}{p^2} + \frac{\theta(q^2 - p^2)}{q^2} \right] \Sigma(q^2), \tag{41}$$

where $g \equiv \frac{G\Lambda^2}{4\pi^2}$, Λ is an ultraviolet cutoff and $m^{(0)} \equiv -J$ is the bare mass of fermions (equation (41) is written in Euclidean space).

Differentiating Eq. (41) with respect to p^2 , one finds that $\Sigma(p^2)$ satisfies the differential equation

$$\frac{d}{dp^2} \left[p^2 \frac{d\Sigma(p^2)}{dp^2} \right] + \frac{3\alpha}{4\pi} \frac{\Sigma(p^2)}{p^2 + \Sigma^2(p^2)} = 0 \tag{42}$$

and two boundary conditions:

$$m^{(0)} \equiv -J = \left[\left(1 + \frac{4\pi g}{3\alpha} \right) p^2 \frac{d\Sigma(p^2)}{dp^2} + \Sigma(p^2) \right]_{p^2 = \Lambda^2},$$
 (43)

$$\lim_{p^2 \to 0} \left[(p^2)^2 \frac{d\Sigma(p^2)}{dp^2} \right] = 0. \tag{44}$$

Differentiating Eq. (41) with respect to p^2 at $p^2 = \Lambda^2$, we find that the chiral condensate $\langle 0|\bar{\psi}\psi|\rangle_J$ is

$$<0|\bar{\psi}\psi|0>_{J} = -\frac{1}{4\pi^{2}} \int_{0}^{\Lambda^{2}} dq^{2} \frac{q^{2}\Sigma(q^{2})}{q^{2} + \Sigma^{2}(q^{2})}$$

$$= \frac{1}{3\pi\alpha} \left((p^{2})^{2} \frac{d\Sigma}{dp^{2}} \right) \Big|_{p^{2} = \Lambda^{2}}.$$
(45)

As was mentioned above, Eqs. (40) and (41) are written in the Landau gauge. This gauge is preferable in the rainbow approximation from the viewpoint of satisfying the Ward-Takahashi identities [10]. The transformation to other gauges changes the vertex, i.e. it leads to an approximation beyond the rainbow one. However, the main results of the analysis remain essentially the same [18].

The function $\Sigma(p^2)$, satisfying Eqs. (42) - (44), has the following ultraviolet asymptotics (at $p^2 >> \Sigma_0^2 \equiv \Sigma^2(p^2)|_{p^2=0}$):

$$\Sigma(p^2) \to \tilde{A} \frac{\Sigma_0^2}{(p^2)^{1/2}} \frac{1}{\omega} \sinh \left[\omega \left(\frac{1}{2} \ln \frac{p^2}{\Sigma_0^2} + \delta \right) \right]$$
 (46)

at $\alpha < \alpha_c = \frac{\pi}{3} \left(\omega = (1 - \alpha/\alpha_c)^{1/2} \right)$,

$$\Sigma(p^2) \to \tilde{A} \frac{\Sigma_0^2}{(p^2)^{1/2}} \left(\frac{1}{2} \ln \frac{p^2}{\Sigma_0^2} + \delta \right)$$
 (47)

at $\alpha = \alpha_c$, and

$$\Sigma(p^2) \to \tilde{A} \frac{\Sigma_0^2}{(p^2)^{1/2}} \frac{1}{\tilde{\omega}} \sin \left[\tilde{\omega} \left(\frac{1}{2} \ln \frac{p^2}{\Sigma_0^2} + \delta \right) \right]$$
 (48)

at $\alpha > \alpha_c \left(\tilde{\omega} = \left(\frac{\alpha}{\alpha_c} - 1 \right)^{1/2} \right)$. Here $\tilde{A}(\alpha)$ and $\delta(\alpha)$ are known functions of α .

We will calculate the effective potential along the critical line. Our aim is to show that while along the part of the critical line (30), with $g > \frac{1}{4}$, $\alpha < \alpha_c$, the potential has the conventional, σ -model like, form, its form is rather unusual along the critical line with $\alpha = \alpha_c$, where the CPT occurs.

We begin by considering the potential along the part of the critical line (30). From Eqs. (45) and (46), we find the chiral condensate in this case:

$$<0|\bar{\psi}\psi|0>_{J_1} = \frac{\tilde{A}\Sigma_0^2\Lambda}{12\pi\alpha\omega} \left[e^{\omega\delta}(\omega-1) \left(\frac{\Lambda}{\Sigma_0}\right)^{\omega} + e^{-\omega\delta}(\omega+1) \left(\frac{\Sigma_0}{\Lambda}\right)^{\omega} \right]. \tag{49}$$

The function $\Sigma_0(J_1)$ is determined from Eq. (43) with $m^{(0)} = -J_1$. Substituting the condensate (49) in equation (38), we find:

$$w(J_1) = -\frac{\tilde{A}^2 \Sigma_0^4}{96\pi \alpha \omega^2} \left[(\omega - 1) Q^+ e^{2\omega \delta} \left(\frac{\Lambda}{\Sigma_0} \right)^{2\omega} \right]$$

$$\tilde{A}(\alpha) = 2 \left[\frac{\Gamma(1+\omega)\Gamma(1-\omega)}{\Gamma\left(\frac{3+\omega}{2}\right)\Gamma\left(\frac{3-\omega}{2}\right)\Gamma\left(\frac{1+\omega}{2}\right)\Gamma\left(\frac{1-\omega}{2}\right)} \right]^{1/2}$$

and

$$\delta(\alpha) = \frac{1}{2\omega} \ln \left[\frac{\Gamma(1+\omega)}{\Gamma(1-\omega)} \cdot \frac{\Gamma\left(\frac{3-\omega}{2}\right) \Gamma\left(\frac{1-\omega}{2}\right)}{\Gamma\left(\frac{3+\omega}{2}\right) \Gamma\left(\frac{1+\omega}{2}\right)} \right]$$

at $\alpha < \alpha_c$. At $\alpha > a_c$, ω is replaced by $i\tilde{\omega}$ in these expressions.

⁴Note that in the so-called linearized approximation [12] for the SD equation (which is a good one), the parameters \tilde{A} and δ are

$$+(\omega+1)Q^{-}e^{-2\omega\delta}\left(\frac{\Sigma_{0}}{\Lambda}\right)^{2\omega}+2(1-4g)$$
(50)

where

$$Q^{+} = \omega + 1 - \frac{4g}{\omega + 1}$$

$$Q^{-} = \frac{4g}{1 - \omega} - (1 - \omega)$$
(51)

and Σ_0 has to be considered here as a function of J_1 . Realizing the Legendre transform of $w(J_1)$, we find the effective potential:

$$\tilde{V}(\rho_1) = J_1 \rho_1 - w$$

$$= \frac{\tilde{A}^2 \Sigma_0^4}{96\pi \alpha \omega^2} \left[\left(1 - \omega^2 - 4g \frac{1 - \omega}{1 + \omega} \right) e^{2\omega \delta} \left(\frac{\Lambda}{\Sigma_0} \right)^{2\omega} + \left(1 - \omega^2 - 4g \frac{1 + \omega}{1 - \omega} \right) e^{-2\omega \delta} \left(\frac{\Sigma_0}{\Lambda} \right)^{2\omega} + 2 \left(4g - 1 - 2\omega^2 \right) \right], \tag{52}$$

where now Σ_0 has to be considered as a function of the condensate

$$\rho_1 = \langle 0|\bar{\psi}\psi|0\rangle_{J_1} \simeq \frac{\tilde{A}(\omega-1)}{12\pi\alpha\omega} e^{\omega\delta} \Lambda^{(\omega+1)} \Sigma_0^{2-\omega}.$$
 (53)

A solution $\Sigma_0 = \bar{\Sigma}_0$ to the gap equation $\frac{dV}{d\Sigma_0} = 0$ (or $\frac{dV}{d\rho_1} = 0$) defines the dynamical mass $m_{dyn} \equiv \bar{\Sigma}_0$ as a function of Λ , α and g:

$$m_{dyn}^2 \equiv \bar{\Sigma}_0^2 = \Lambda^2 e^{2\delta} \left[\left(\frac{1 - \omega}{1 + \omega} \right) \frac{g - \left(\frac{\omega + 1}{2} \right)^2}{g - \left(\frac{1 - \omega}{2} \right)^2} \right]^{1/\omega}.$$
 (54)

The limit $m_{dyn} \to 0$ defines the critical line (30): $g - \frac{(\omega+1)^2}{4} = 0$.

Let us show that the potential (52) can be rewritten as a conventional, σ -model like, potential.

It is convenient to define the renormalized fields $(\bar{\psi}\psi)_{\mu}$ and $(\bar{\psi}\gamma_5\psi)_{\mu}$ as

$$(\bar{\psi}\psi)_{\mu} = Z_m^{(\mu)}(\bar{\psi}\psi),$$

$$(\bar{\psi}i\gamma_5\psi)_{\mu} = Z_m^{(\mu)}(\bar{\psi}i\gamma_5\psi)$$
(55)

where the renormalization constant is

$$Z_m^{(\mu)} = \frac{12\pi\alpha\omega e^{-\omega\delta}}{\tilde{A}(\omega - 1)} \Lambda^{-(\omega - 1)} \mu^{\omega - 1}$$
(56)

(see Eq. (53); notice that the renormalized composite fields $(\bar{\psi}\psi)_{\mu}$ and $(\bar{\psi}i\gamma_5\psi)_{\mu}$ are defined in such a way as to have canonical dimension equal to 1). Then we find that

$$\sigma^{(\mu)} \equiv <0|(\bar{\psi}\psi)_{\mu}|0> = \mu \left(\frac{\Sigma_0}{\mu}\right)^{2-\omega} \tag{57}$$

at $\mu \ll \Lambda$ and $\Sigma_0 \ll \Lambda$.

We will express the potential (52) through the chiral invariant $\rho^{(\mu)} = ((\sigma^{(\mu)})^2 + (\pi^{(\mu)})^2)^{1/2}$ (where $\pi^{(\mu)} \equiv \langle 0 | (\bar{\psi}i\gamma_5\psi)_{\mu} | 0 \rangle$) and the mass parameter

$$M_{\mu}^{(2)} = \frac{d^2 \tilde{V}}{d\rho^{(\mu)2}} \bigg|_{\rho^{(\mu)}=0} . \tag{58}$$

It is easy to check that, along the critical line (30), the parameter $M_{\mu}^{(2)}$ is

$$M_{\mu}^{(2)} = \frac{\tilde{A}^2 \mu^2}{48\pi\alpha\omega^2} \left(\frac{1-\omega}{1+\omega}\right) \left((1+\omega)^2 - 4g\right) e^{2\omega\delta} \left(\frac{\Lambda}{\mu}\right)^{2\omega}.$$
 (59)

One can see that $M_{\mu}^{(2)} > 0$ and $M_{\mu}^{(2)} < 0$ from the side of the symmetric and non-symmetric phases, respectively. As $\Lambda \to \infty$, with $M_{\mu}^{(2)}$ being fixed, the potential (52) is

$$\tilde{V} = \frac{1}{2} M_{\mu}^{(2)} (\rho^{(\mu)})^2 + \frac{(2-\omega)\tilde{A}^2}{16\pi^2 \omega (1-\omega^2)} \mu^4 \left(\frac{\rho^{(\mu)}}{\mu}\right)^{4/(2-\omega)}.$$
 (60)

Thus, as was promised, we derived a σ -model like potential: the sign of $M_{\mu}^{(2)}$ defines two different phases, and the value $M_{\mu}^{(2)} = 0$ corresponds to the critical line with $0 < \alpha < \alpha_c = \pi/3$. Notice that the parameter $M_{\mu}^{(2)}$ appears in \tilde{V} as a result of the dynamical transmutation: in the continuum limit, $\Lambda \to \infty$, the dimensional parameter $M_{\mu}^{(2)}$ replaces the dimensionless coupling constant g.

Note also that, because the anomalous dimension γ_m of $\bar{\psi}\psi$ and $\bar{\psi}i\gamma_5\psi$ is $\gamma_m = 1 + \omega$ (see Eq. (32)), the dynamical dimension of these operators, and therefore of $\rho^{(\mu)}$, is $d_{\bar{\psi}\psi} = 3 - \gamma_m = 2 - \omega$. Therefore the second term in the potential (60) has the dynamical dimension

equal to 4, i.e. it preserves the conformal symmetry. The first, massive, term in the potential breaks this symmetry.

One can check that, taking $\mu = m_{dyn} \equiv \bar{\Sigma}_0$, the potential in the non-symmetric phase can be rewritten as

$$\tilde{V} = \frac{\tilde{A}}{16\pi^2\omega(1-\omega^2)}\bar{\Sigma}_0^4 \left[(2-\omega) \left(\frac{\rho_r}{\bar{\Sigma}_0} \right)^{4/(2-\omega)} - 2 \left(\frac{\rho_r}{\bar{\Sigma}_0} \right)^2 \right],\tag{61}$$

where $\rho_r \equiv \rho^{(\mu)}|_{\mu=\bar{\Sigma}_0}$.

As shown in Refs. [4, 17], the kinetic term and terms with a larger number of derivatives in the effective action are also finite in the continuum limit. ⁵ A heuristic explanation of this fact is simple: the most severe ultraviolet divergences always occur in the effective potential; therefore the finiteness of the potential implies the finiteness of other terms in the action. This implies that around the critical line (30), both in the symmetric and non-symmetric phase, the light excitations include, besides fermions and photon, composite σ and π particles.

Let us now turn to the part of the critical line with $\alpha = \alpha_c$, where the CPT takes place, and show that the character of the phase transition is essentially different there.

We begin by considering the critical point $(\alpha, g) = (\alpha_c, \frac{1}{4})$. Calculating the potential in the same way as the potential (52) for $\alpha < \alpha_c$, we find that at $\alpha = \alpha_c$, around $g = \frac{1}{4}$, it is

$$\tilde{V} = -\frac{\tilde{A}^2 \Sigma_0^4}{8\pi^2} \left[(4g - 1)L^2 - 8gL + 4g + \frac{3}{2} \right]$$
 (62)

where $L = \ln \left(\Lambda e^{\delta} / \Sigma_0 \right)$. The gap equation $\frac{d\tilde{V}}{d\Sigma_0} = 0$ yields the dynamical mass at $g > \frac{1}{4}$:

$$m_{dyn}^2 \equiv \bar{\Sigma}_0^2 = \Lambda^2 e^{2(\delta - 1)} \exp\left(-\frac{1}{(g - \frac{1}{4})}\right).$$
 (63)

At $\alpha = \alpha_c$, the relation between $\rho_r = \rho^{(\mu)}|_{\mu = \bar{\Sigma}_0}$ and Σ_0 is

$$\rho_r = \bar{\Sigma}_0 \left(\frac{\Sigma_0}{\bar{\Sigma}_0}\right)^2 \tag{64}$$

⁵Actually, as was shown in Ref. [17], all these terms are conformal invariant

(compare with Eq. (57); in this case the renormalization constant is $Z_m^{(\mu)} = \frac{-2\pi^2}{\tilde{A}\Lambda\mu} \left(\ln\frac{\Lambda e^{\delta}}{\mu} - 1\right)^{-1}$). Taking the continuum limit $\Lambda \to \infty$ in Eq. (62) (with $\bar{\Sigma}_0$ being fixed) we come to the expression for the potential in the non-symmetric phase:

$$\tilde{V} = \frac{\tilde{A}^2}{16\pi^2} \bar{\Sigma}_0^2 \rho_r^2 \left(\ln \frac{\rho_r^2}{\bar{\Sigma}_0^2} - 1 \right). \tag{65}$$

But what is the form of the potential (in the continuum limit) from the side of the symmetric phase? Let us show that there the potential \tilde{V} goes to infinity as $\Lambda \to \infty$. ⁶ Indeed Eq. (62) implies that to get a finite \tilde{V} as $\Lambda \to \infty$, the coupling constant g must have the behavior

$$4g - 1 \sim \frac{2}{L} > 0, (66)$$

i.e. it must go to the critical value $g_c = \frac{1}{4}$ from the side of the non-symmetric phase. In the symmetric phase the potential $\tilde{V} \to \infty$ as $\Lambda \to \infty$.

What is the physical meaning of this result? As in the case of the Gross-Neveu model, it implies that there are no composite light resonances in the symmetric phase at $\alpha = \alpha_c$, $g < g_c = \frac{1}{4}$. Indeed, the relations (8) and (63) imply that in the symmetric phase

$$|M_{\pi}^2| = |M_{\sigma}^2| \sim \Lambda^2 \exp\left(\frac{1}{\left(\frac{1}{4} - g\right)}\right) > \Lambda^2. \tag{67}$$

This conclusion correlates with the point that, unlike the case with the critical line with $\alpha < \alpha_c$, the parameter $M_{\mu}^{(2)}$ is not well defined at $(\alpha, g) = (\alpha_c, \frac{1}{4})$: it is $M_{\mu}^{(2)} \to +\infty$ and $M_{\mu}^{(2)} \to -\infty$ in the symmetric and non-symmetric phase, respectively (see Eq. (59)).

Thus the CPT takes place at $(\alpha, g) = (\alpha_c, \frac{1}{4})$.

Let us show that a similar situation takes place along the whole critical line with $\alpha = \alpha_c$, where the CPT takes place.

Around the critical line with $\alpha = \alpha_c$, the condensate $<0|\bar{\psi}\psi|0>_J$ is

$$<0|\bar{\psi}\psi|0>_{J}=-rac{\tilde{A}\Sigma_{0}^{2}\Lambda}{2\pi^{2}}\left(rac{\sinh\theta}{\omega}-\cosh\theta\right)$$
 (68)

⁶There was an attempt to make the effective potential finite at $\alpha = \alpha_c$ in the $\Lambda \to \infty$ limit [7]. This may define a different continuum theory than that discussed in this paper.

at $\alpha < \alpha_c$, (the symmetric phase), and

$$<0|\bar{\psi}\psi|0>_{J}=-rac{\tilde{A}\Sigma_{0}^{2}\Lambda}{2\pi^{2}}\left(rac{\sin\tilde{\theta}}{\tilde{\omega}}-\cos\tilde{\theta}\right)$$
 (69)

at $\alpha > \alpha_c$ (the non-symmetric phase). Here $\theta = \omega \ln \left(\Lambda e^{\delta} / \Sigma_0 \right)$ and $\tilde{\theta} = \tilde{\omega} \ln \left(\Lambda e^{\delta} / \Sigma_0 \right)$, and Eqs. (45), (46) and (48) were used in the derivation of expressions (68) and (69).

Now the effective potential can be derived in the same way as before. It is

$$\tilde{V} = \frac{\tilde{A}^2 \Sigma_0^4}{96\pi \alpha \omega^2} \left[\left(1 - \omega^2 - 4g \frac{1 - \omega}{1 + \omega} \right) \left(\frac{\Lambda e^{\delta}}{\Sigma_0} \right)^{2\omega} + \left(1 - \omega^2 - 4g \frac{1 + \omega}{1 - \omega} \right) \left(\frac{\Sigma_0}{\Lambda e^{\delta}} \right)^{2\omega} \right. \\
\left. + 4g - 1 - 2\omega^2 \right] \simeq -\frac{\tilde{A}^2 \Sigma_0^4}{24\pi \alpha} \left[\left(4g - 1 \right) L^2 - 8gL + 4g + \frac{3}{2} \right] \tag{70}$$

at $\alpha < \alpha_c$ and $\omega << 1$ $(g < \frac{1}{4})$, and

$$\tilde{V} = \frac{\tilde{A}^2 \Sigma_0^4}{48\pi \alpha \tilde{\omega}^2} \left[1 - 4g - 2\tilde{\omega}^2 - \left(1 + \tilde{\omega}^2 \right) \cos\left(2\tilde{\omega}L \right) \right. \\
\left. + 4g \cos\left(2\tilde{\omega}L - 2 \arctan \tilde{\omega} \right) \right] \tag{71}$$

at $\alpha > \alpha_c$ and $\tilde{\omega} << 1$ $(g < \frac{1}{4})$.

Notice that at $\alpha = \alpha_c = \pi/3$, the expression (70) for \tilde{V} coincides with the expression (62). Therefore we conclude that in the symmetric phase, along the whole critical line with $\alpha = \alpha_c$, the collective σ and π excitations decouple from the infrared dynamics. In this phase, the conformal dynamics of massless fermions and photons is realized.

Let us now consider the potential (71) in the non-symmetric phase. The gap equation $\frac{d\tilde{V}}{d\Sigma_0} = 0$ yields the following solutions for Σ_0 at $(1-4g) >> \tilde{\omega} << 1$:

$$\tilde{\omega}\bar{L} = \pi n - \tilde{\omega}\frac{1+4g}{1-4g} \; ; \; n = 1, 2, \dots$$
 (72)

$$\tilde{\omega}\bar{L} = \pi n + \frac{3}{2}\tilde{\omega} \; ; \; n = 1, 2, \dots$$
 (73)

where $\bar{L} = \ln \frac{\Lambda e^{\delta}}{\Sigma_0}$. One can check that while all the solutions (72) correspond to minima of \tilde{V} , the solutions (73) correspond to maxima of the potential. Actually, only the global

minimum, corresponding to n = 1, defines the stable vacuum. Therefore the dynamical mass is

$$m_{dyn}^2 \equiv \bar{\Sigma}_0^2 = \Lambda^2 \exp\left(2\delta + \frac{2(1+4g)}{1-4g}\right) \exp\left(-\frac{2\pi}{\left(\frac{\alpha}{\alpha_c} - 1\right)^{1/2}}\right). \tag{74}$$

The expression (74) is valid at $(1-4g) >> \tilde{\omega} << 1$. At $(1-4g) << \tilde{\omega} << 1$, we find from Eq. (71) that

$$m_{dyn}^2 = \Lambda^2 \exp(2\delta - 3) \exp\left(-\frac{\pi}{(\frac{\alpha}{\alpha_s} - 1)^{1/2}}\right). \tag{75}$$

In the continuum limit $\Lambda \to \infty$, with $\bar{\Sigma}_0$ being fixed (i.e., $\lim \tilde{\omega} \bar{L} \to \pi$ as $\Lambda \to \infty$ and $\tilde{\omega} \to 0$), we find the expression for \tilde{V} :

$$\tilde{V} = \frac{\tilde{A}^2 \Sigma_0^4(\rho_r)}{16\pi^2} \left[8 \left(\frac{1}{4} - g \right) \ln^2 \frac{\Sigma_0(\rho_r)}{\bar{\Sigma}_0} + 4 \ln \frac{\Sigma_0(\rho_r)}{\bar{\Sigma}_0} - 1 \right]. \tag{76}$$

Here Σ_0 is considered as a function of a renormalized field $\rho_r = (\sigma_r^2 + \pi_r^2)$ which is defined in the following way. One finds from Eq. (69) that, in the continuum limit, the condensate is:

$$<0|\bar{\psi}\psi|0>_{J}\simeq\frac{\tilde{A}\Sigma_{0}^{2}\Lambda}{\pi^{2}(4g-1)}\left(1+\frac{1-4g}{2}\ln\frac{\Sigma_{0}}{\bar{\Sigma}_{0}}\right).$$
 (77)

Therefore it is appropriate to define the renormalized fields $\langle \bar{\psi}\psi \rangle_r$ and $\langle \bar{\psi}i\gamma_5\psi \rangle_r$ with the renormalization constant

$$Z_m = \frac{\pi^2 (4g - 1)}{\tilde{A}} \Lambda^{-1} \bar{\Sigma}_0^{-1}.$$
 (78)

Then one finds that

$$\sigma_r = Z_m < 0|\bar{\psi}\psi|0>_J = \Sigma_0^2 \bar{\Sigma}_0^{-1} \left[1 + \frac{1 - 4g}{2} \ln \frac{\Sigma_0}{\bar{\Sigma}_0} \right].$$
 (79)

The function $\bar{\Sigma}_0(\rho_r)$ in Eq. (76) is defined from Eq. (79), with σ_r replaced by ρ_r .

The potential (76) describes composite σ and π particles in the non-symmetric phase.

Thus there is an abrupt change of the number of light excitations and the character of the dynamics, as the critical line is crossed, along the whole critical line with $\alpha = \alpha_c$, where the CPT takes place.

It is instructive to compare the effective action (generating functional for proper vertices of the operators $\bar{\psi}\psi$ and $\bar{\psi}i\gamma_5\psi$) considered here with the effective action Γ for auxiliary fields, whose derivation in the gauged NJL model was considered in Refs. [16, 17, 7]. The action $\Gamma(\sigma, \pi)$ is derived by rewriting the Lagrangian density (29) as

$$\mathcal{L} = -\frac{1}{4} (F_{\mu\nu})^2 + \frac{1}{2} \left[\bar{\psi}, (i\gamma^{\mu}D_{\mu})\psi \right] - \bar{\psi}(\sigma + i\gamma_5\pi)\psi - \frac{1}{2G}(\sigma^2 + \pi^2), \tag{80}$$

and then integrating out both the fermion and photon fields. In the mean field approximation, the path integral over σ and π is dominated by the stationary points of Γ : $\frac{\delta\Gamma}{\delta\pi} = \frac{\delta\Gamma}{\delta\sigma} = 0$.

It is clear, however, that the trick of introducing the fields σ and π in Eq. (80) cannot be applied to pure QED (G = 0). It is also unclear how well is the mean field approximation around the part of the critical line with $\alpha = \alpha_c$, where the QED dynamics dominate.

Comparing the expression for the potential \tilde{V} with that for the potential V, derived in Refs. [16, 17, 7], one finds that while they coincide around the part (30) of the critical line, with $\alpha < \alpha_c$ and $g > \frac{1}{4}$ (where the four-fermion interactions dominate), they are different around the critical line with $\alpha = \alpha_c$, where the CPT takes place. In particular, the counterpart of the expressions (62) and (76) for \tilde{V} are [16, 7]

$$V = -\frac{\tilde{A}^2 \Sigma_0^4}{8\pi^2} \left[\left(\frac{4g - 1}{4g} \right) L^2 - 2L + \frac{5}{2} \right], \tag{81}$$

and [17]

$$V = \frac{\tilde{A}^2 \Sigma_0^4}{16\pi^2} \left[\frac{2}{g} \left(\frac{1}{4} - g \right) \ln^2 \frac{\Sigma_0}{\bar{\Sigma}_0} + 4 \ln \frac{\Sigma_0}{\bar{\Sigma}_0} - 1 \right], \tag{82}$$

respectively. Unlike the expressions (62) and (76) for \tilde{V} , V is singular at g=0 (pure QED).

This feature of V reflects the point that at $\alpha \simeq \alpha_c$, $g < \frac{1}{4}$, when QED interactions dominate, the mean field approximation is not good enough and one has to consider quantum fluctuations of the fields σ and π . On the other hand, the generating functional $\tilde{\Gamma}$ adequately describes the dynamics along the whole critical line.

A similarity between the dynamics in quenched QED4 and D-dimensional GN model considered in Sec. 3 is evident. At $\alpha < \alpha_c = \frac{\pi}{3}$ (D > 2) a σ -model like phase transition is realized in quenched QED4 (GN model); at $\alpha = \alpha_c$ (D = 2) the CPT takes place in

these models. However, there is an essential difference between the CPT phase transitions in these two models. While in the GN model, the symmetric phase, with g < 0, is infrared free, the symmetric phase in quenched QED is a Coulomb phase, describing interactions between massless fermions and photons.

As was indicated in Sec. 3, a marginal operator is responsible for the breakdown of the conformal symmetry in the non-symmetric phase in the 2-dimensional GN model (see Eq. (27)). This leads to an essential singularity in the expression for the order parameter $\bar{\rho}$ (18). This in turn cures fine tuning problem which takes place at D > 2, where relevant (superrenormalized) operators break the conformal symmetry.

A similar situation takes place in quenched QED4. While at $\alpha < \alpha_c$, the (relevant) mass operator breaks the conformal symmetry (see Eq. (60)), at $\alpha = \alpha_c$, it is broken (in non-symmetric) phase by a marginal operator. Actually, as shown in the Appendix, the equation for the conformal anomaly has the following form at $(\alpha, g) = (\alpha_c, \frac{1}{4})$:

$$\partial^{\mu} D_{\mu} = \theta_{\mu}^{\mu} = \lim_{\Lambda \to \infty, g \to \frac{1}{4}} \frac{G}{2} \frac{\beta(g)}{g} \left[(\bar{\psi}\psi)^{2} + (\bar{\psi}i\gamma_{5}\psi)^{2} \right]$$
$$= \lim_{\Lambda \to \infty, g \to g_{c}} \lim_{\Lambda \to \infty} \frac{\beta(\alpha)}{4\alpha} F_{\mu\nu} F^{\mu\nu}, \tag{83}$$

where $\beta(g) = \frac{\partial g}{\partial \ln \Lambda} = -2(g - \frac{1}{4})^2$ is determined from Eq. (63), and $\beta(\alpha) = \frac{\partial \alpha}{\partial \ln \Lambda} = -\frac{4}{3}(\frac{\alpha}{\alpha_c} - 1)^{3/2}$ is determined from Eq. (75). As was pointed above, at $(\alpha, g) = (\alpha_c, \frac{1}{4})$ the dynamical dimension of the operator $\left[(\bar{\psi}\psi)^2 + (\bar{\psi}i\gamma_5\psi)^2\right]$ is d = 4 and, therefore, it is indeed a marginal operator (the operator $F_{\mu\nu}F^{\mu\nu}$ in Eq. (83) is also of course marginal).

At $\alpha = \alpha_c$ and $g < \frac{1}{4}$, the equation for the conformal anomaly is (see the Appendix)

$$\partial^{\mu}D_{\mu} = \theta^{\mu}_{\mu} = \lim_{\Lambda \to \infty, \alpha \to \alpha_c} \frac{\beta(\alpha)}{4\alpha} F_{\mu\nu} F^{\mu\nu} \tag{84}$$

where $\beta(\alpha) = -\frac{2}{3}(\frac{\alpha}{\alpha_c} - 1)^{3/2}$ is determined from Eq. (74). Here, again, $\partial^{\mu}D_{\mu}$ is a marginal operator. In the next section, we shall summarize the main features of the CPT. We shall also discuss the phase transition in QED3.

5 General Features of the CPT. A pseudo-CPT in QED3.

Now we are ready to summarize the main features of the CPT.

There is an abrupt change of the spectrum of light excitations, as the critical point $z = z_c$ is crossed, in the CPT. As was shown in Sec. 2, this property is general and reflects the presence of an essential singularity at $z = z_c$ in the scaling function f(z).

The CPT is (though continuous) a non- σ -model like phase transition. This implies a specific form of the effective action, in particular, the effective potential, for the light excitation near $z=z_c$. While the potential does not exist in the continuum limit in the symmetric phase, it has infrared singularities at $\rho=0$ in the non-symmetric phase (ρ is a generic notation for fields describing the light excitations). As a result, unlike the σ -model like phase transition, one cannot introduce parameters $M^{(2n)} = \frac{d^{2n}V}{d\rho^{2n}} \mid_{\rho=0}$ which would govern the phase transition: all of them are equal either to zero or to infinity.

The infrared singularities in the effective potential imply the presence of long range interactions as $\rho \to 0$. This is turn connected with an important role of the conformal symmetry in the CPT. In the examples considered in Sec. 3 and 4, while the symmetric phase is conformal invariant, there is a conformal anomaly in the non-symmetric phase: the conformal symmetry is broken by a marginal operator. The latter allows to get rid of the fine tuning problem in such a dynamics. We shall return to the problem of the effective action in the CPT in the next section.

Because of the abrupt changing the spectrum of light excitations at $z = z_c$, the very notion of the universality class for the dynamics with the CPT seems rather delicate. For example, in both GN model and QCD, at the critical point $(g = 0 \text{ and } \alpha^{(0)} = 0, \text{ respectively})$, and at finite cutoff Λ , the theories are free and their infrared dynamics are very different from the infrared dynamics in the non-symmetric phases of these theories (at g > 0 and $\alpha^{(0)} > 0$, respectively). This is a common feature of the CPT: around the critical point, the infrared dynamics in the symmetric and non-symmetric phases are very different. However, in the non-symmetric phase, the hypothesis of universality has to be applied to the region

of momenta p satisfying $\bar{\rho} << p << \Lambda$, where $\bar{\rho}$ is an order parameter. In that region, critical indices (anomalous dimensions) of both elementary and composite local operators in near-critical regions of symmetric and non-symmetric phases are nearly the same: the critical indices are continuous functions of z around $z=z_c^{-7}$. On the other hand, since the infrared dynamics (with $p \sim \bar{\rho}$ and $p << \bar{\rho}$) abruptly changes as the critical point $z=z_c$ is crossed, the low energy effective actions in the symmetric and non-symmetric phases are different.

If there is a perturbative running of the coupling in the symmetric phase, it will lead to perturbative violation of the conformal symmetry (see Sec. 7). However, this does not change the most characteristic point of the CPT: the abrupt change of the spectrum of light excitations at $z = z_c$ discussed above. The reason is that there is an additional, nonperturbative, source of the breakdown of the conformal symmetry in the non-symmetric phase, which provides the creation of light composites.

The conception of the CPT, in a slightly modified form, can be also useful for a different type of dynamics. As an example, let us consider QED3 with massless four-component fermions [19]. It is a superrenormalizable theory where ultraviolet dynamics plays rather a minor role. As was shown in Refs. [20, 21], when the number of fermion flavors N_f is less than N_{cr} , with $3 < N_{cr} < 4$, there is dynamical breakdown of the flavor $U(2N_f)$ symmetry in the model, and fermions acquire a dynamical mass ⁸:

$$m_{dyn} \sim \alpha_3 \exp\left[-\frac{2\pi}{\sqrt{N_{cr}/N_f - 1}}\right],$$
 (85)

where the coupling constant $\alpha_3 = e^2/4\pi$ is dimensional in QED3.

Though this expression resembles the expression (74) for the dynamical mass in quenched QED4, where Λ plays the role of α_3 and α plays the role of N_f , the phase transition at $N_f = N_{cr}$ is, strictly speaking, not the CPT. Indeed, because of superrenormalizability of

⁷However, because of explicit conformal symmetry breaking in the non-symmetric phase, there are additional logarithmic factors (such as $(\ln \frac{p}{\bar{a}})^c$) in Green's functions in that phase.

⁸We are aware that there is still a controversy concerning this result: some authors argue that the generation of a fermion mass occurs at all values of N_f [22]. For a recent discussion supporting the relation (85), see Ref. [23].

QED3, the ultraviolet cutoff Λ is irrelevant for the dynamics leading to relation (85). Also, since α_3 is dimensional, the conformal symmetry is broken in both symmetric $(N_f > N_{cr})$ and non-symmetric $(N_f < N_{cr})$ phases.

Nevertheless, the consideration of the spectrum of light (with $(M^2 << \alpha_3^2)$) excitations in this model can be done along the lines used in Sec. 2. In agreement with the result of Ref. [6], where the BS equation was used, one concludes that there are no light resonances (with $(M^2 << \alpha_3^2)$) in the symmetric phase of QED3 and that there is an abrupt change of the spectrum of light excitations at $N_f = N_{cr}$.

It is appropriate to call the phase transition in QED3 a pseudo-CPT: in the non-symmetric phase, at $N_f < N_{cr}$, a new, nonperturbative, source of the breakdown of the conformal symmetry occurs.

6 The Effective Action in Theories with the CPT and the Dynamics of the Partially Conserved Dilatation Current

In this section we shall discuss the properties of the effective action in theories with the CPT in more detail. In particular we shall consider a connection of the dynamics of the CPT with the hypothesis of the partially conserved dilatation current (PCDC) [24, 25, 26, 27].

The effective potentials derived in the 2-dimensional GN model (see Eqs. (16)) and (24)) and in quenched QED4 with $(\alpha, g) = (\alpha_c, \frac{1}{4})$ (see Eqs. (62) and (65)) have a similar form.

Moreover, one can show that the kinetic term and terms with higher number of derivatives in both the GN model and quenched QED4 are conformal invariant [8, 17]. In other words, the conformal anomaly comes only from the effective potential in both these models.

This point is intimately connected with the PCDC dynamics. In order to see this, let us determine the divergence of the dilatation current in these models. Eq. (24) implies that

$$\partial^{\mu}D_{\mu} = \theta^{\mu}_{\mu} = -\frac{2N_c}{\pi}\rho^2 \tag{86}$$

in the GN model, and Eq. (65) yields

$$\partial^{\mu}D_{\mu} = \theta^{\mu}_{\mu} = -\frac{\tilde{A}^2}{4\pi^2} m_{dyn}^2 \rho^2 \tag{87}$$

in quenched QED4 with $\alpha = \alpha_c$, where the CPT takes place $(m_{dyn} \equiv \bar{\Sigma}_0)$. Now, recall that the dynamical dimension d_{ρ} of the field ρ is $d_{\rho} = 1$ and $d_{\rho} = 2$ in the GN model and in quenched QED4 (with $\alpha = \alpha_c$), respectively. Therefore Eqs. (86) and (87) assure that the dynamical dimension of the operator θ^{μ}_{μ} coincides with its canonical dimension: $d_{\theta} = 2$ and $d_{\theta} = 4$ in the 2-dimensional GN model and quenched QED4, respectively. This implies the the realization of the PCDC hypothethis in these models [24, 25, 26, 27]: the operator θ^{μ}_{μ} has the correct transformation properties under dilatation transformations.

In the renormalization group language, this means that the conformal symmetry in these models is broken by marginal (renormalized) operators and not by relevant (superrenormalized) ones (irrelevant (nonrenormalized) operators contribute only small corrections in the infrared dynamics).

Though these two models are very special, one may expect that at least some features of this picture will survive in the general case of theories with the CPT. In particular, one may expect that in the general case the effective potential has the form

$$V(\rho) = C\bar{\rho}^D \left(\frac{\rho}{\bar{\rho}}\right)^{\frac{D}{d\rho}} F(\ln\frac{\rho}{\bar{\rho}}) \tag{88}$$

where C is a dimensionless constant and F(x) is a (presumably) smooth function.

The contribution of $V(\rho)$ (88) into the conformal anomaly is of the form

$$\theta^{\mu}_{\mu} \sim \bar{\rho}^{D} \left(\frac{\rho}{\bar{\rho}}\right)^{\frac{D}{d_{\rho}}} F'(\ln\frac{\rho}{\bar{\rho}}),$$
 (89)

where $F'(x) = \frac{dF}{dx}$, i.e., in the general case, logarithmic factors may destroy the covariance (with respect to dilatation transformations) of the relation for the conformal anomaly. Actually this takes place already in quenched QED4 with $\alpha = \alpha_c$ but $g < \frac{1}{4}$. Indeed, as follows from Eqs. (76) and (79), the logarithmic factors occur in the equation for the conformal anomaly in that case.

Also, one should expect that the conformal invariance of the kinetic term and terms with higher number of derivatives may also be destroyed by logarithmic terms.

It is clear that the effective action in theories with the CPT are very different from that in the 4-dimensional linear σ -model and Nambu-Jona-Lasinio model, where the conformal symmetry is broken by relevant operators and the chiral phase transition is a mean-field one.

This point can be relevant for the description of the low energy dynamics in QCD and in models of dynamical electroweak symmetry breaking. In particular, as was already pointed out in Ref. [26], the low energy dynamics are very sensitive to the value of the dynamical dimension d_{ρ} .

7 Phase Diagram in a $SU(N_c)$ Gauge Theory

In this section, we will consider the phase diagram with respect to the bare coupling constant $\alpha^{(0)}$ and the number of fermion flavors N_f in a 4-dimensional $SU(N_c)$ vector like gauge theory [3]. In particular, we will discuss a recent suggestion [5] that the phase transition with respect to N_f in that theory resembles the phase transition (with respect to the coupling constant) in quenched QED4 at $\alpha = \alpha_c$.

A starting point of the analysis of Refs. [3] and [5] is the presence of an infrared fixed point in the two-loops β function of a $SU(N_c)$ theory, when the number of fermion flavors N_f is large enough. Recall that the perturbative β function in that theory is

$$\beta(\alpha) = -b\alpha^2 - c\alpha^3 - d\alpha^4 - \cdots$$
 (90)

In the case of the N_f fermions in the fundamental representation, the first two coefficients are [28]:

$$b = \frac{1}{6\pi} (11N_c - 2N_f),$$

$$c = \frac{1}{24\pi^2} (34N_c^2 - 10N_cN_f - 3\frac{N_c^2 - 1}{N_c}N_f).$$
(91)

While these two coefficients are invariant under change of a renormalization scheme, the higher-order coefficients are scheme-dependent. Actually, there is a renormalization scheme in which all the higher-order coefficients vanish [29]. Therefore there is at least one renormalization scheme in which the two-loop β function is (perturbatively) exact. We will use such a renormalization scheme.

The theory is asymptotically free if b > 0 $(N_f < N_f^{**} \equiv \frac{11}{2}N_c)$. If b > 0 and c < 0, the β function has a zero, corresponding to a infrared-stable fixed point, at

$$\alpha = \alpha^* = -\frac{b}{c}. (92)$$

When N_f is close to $N_f^{**} = \frac{11}{2}N_c$, the ratio $|\frac{b}{c}|$, and therefore the value of α^* , is small. The value of the fixed point α^* increases with decreasing N_f , and this fixed point disappears at the value $N_f = N_f^*$, when the coefficient c becomes positive $(N_f^* \text{ is } N_f^* \simeq 8.05 \text{ for } N_c = 3)$.

It is convenient to consider N_f as a continuous parameter and to study the dynamics as N_f is varied. Note that since N_f appears analytically in the path integral of the theory, one can give a non-perturbative meaning to the theory with non-integer N_f .

Unlike ultraviolet-stable fixed points, defining dynamics at high momenta, infrared-stable fixed points (defining dynamics at low momenta) are very sensitive to nonperturbative dynamics leading to the generation of particle masses. For example, if fermions acquire a dynamical mass, they decouple from the infrared dynamics. Then, only gluons will contribute to the β function, and as a result, the perturbative infrared-stable fixed point in the β function will disappear.

Thus the crucial question is the interplay between the value α^* of the infrared-stable fixed point and the chiral dynamics.

In Fig. 2, the phase diagram suggested in Ref. [3] is shown. The authors considered the hamiltonian lattice gauge theories with Kogut-Susskind fermions. The main features of this diagram are the following. The vertical line (with $N_f < N_f^* < N_f^{**} = \frac{11N_c}{2}$) corresponds to a first-order phase transition, dividing a weak-coupling phase, possessing a continuum limit $\Lambda \to \infty$, from a strong-coupling phase. Notice that there is spontaneous chiral symmetry breaking in both these phases: the chiral order parameter jumps without vanishing at this phase transition:

Note the following points [3]:

- a) The vertical line occurs because the chiral β function is positive for large $g^{(0)}$ and negative for small $g^{(0)}$, where it coincides with the perturbative β function. Thus β function has an infrared-stable zero at some intermediate $g^{(0)}$. The line of these zero is the vertical line at which the first-order phase transition occurs (it cannot be second-order because β has no ultraviolet-stable zeroes);
- b) The number N_f refers to the number of fermion fields in the formal continuum theory which is twice the number of single component lattice fields. Therefore the minimal (non-zero) value of N_f is $N_f = 2$. The vertical line ends at this value since in pure gluodynamics there is apparently no phase transition between weak-coupling and strong-coupling phases [30].

The right-hand portion of the curve on the diagram, separating symmetric and nonsymmetric phases occurs due to the following reason. At large enough values of the coupling, spontaneous chiral symmetry breaking takes place for any number N_f of Kogut-Susskind fermions. Then the authors of Ref. [3] argue that it is not reasonable to allow spontaneous chiral symmetry breaking to persist bellow some finite $g_c^{(0)}(N_f)$. As a result they suggest the existence of that right-hand portion of the curve on the diagram, describing a chiral firstorder phase transition. The form of this curve reflects the fact that polarization screening effects become stronger with increasing N_f , and therefore the value of $g^{(0)}$, at which the first-order chiral phase transition occurs, increases with N_f . Note that it is called a bulk phase transition in the literature.

At last, the left-hand portion of the curve, separating symmetric and non-symmetric phases, coincides with the line of the infrared-stable fixed points $\alpha^*(N_f)$ in Eq. (92). It separates the symmetric, Coulomb, phase describing interactions of massless gluons and fermions, and the non-symmetric (and confinement) phase. Since it is a line of infrared-stable fixed points, it describes a first-order phase transition.

Thus, in the Banks-Zaks picture, spontaneous chiral symmetry breaking and confinement occur in the weak-coupling phase at all $N_f < N_f^{**} = \frac{11N_c}{2}$. Notice that the left-hand part of the curve in the phase diagram describes a rather unusual situation: at $N_f^* < N_f < N_f^{**}$

spontaneous chiral symmetry breaking and confinement disappear with increasing the bare coupling constant $g^{(0)}$.

As we shall show, the phase diagram changes dramatically if one adopts the suggestion of Ref. [5] concerning the dynamics of chiral symmetry breaking in this model. The suggestion is that since the value of the infrared-stable fixed point α^* is small at $N_f \simeq N_f^{**} = \frac{11N_c}{2}$, one should expect that there is a critical value of N_f , $N_f = N_f^{cr}$, above which the chiral symmetry is restored.

In order to estimate the critical value N_f^{cr} , the authors of Ref. [5] use the dynamical picture of chiral symmetry breaking corresponding to the rainbow (ladder) approximation. As in known [10], in a $SU(N_c)$ gauge theory, this picture coincides with that in quenched QED4, with the replacement the coupling constant α by $\alpha_{eff} = \frac{N_c^2 - 1}{2N_c} \alpha$.

Therefore, in this approximation, spontaneous chiral symmetry occurs when the gauge coupling exceeds a critical value $\alpha_c = \frac{2N_c}{N_c^2-1} \cdot \frac{\pi}{3}$. Then, the estimate for the critical value N_f^{cr} is

$$\alpha^*(N_f)\mid_{N_f = N_f^{cr}} = \alpha_c \tag{93}$$

where $\alpha^*(N_f)$ is $\alpha^*(N_f) = -\frac{b}{c}$ with b and c from Eq. (91).

The estimate (93) leads to the critical value

$$N_f^{cr} = N_c \left(\frac{100N_c^2 - 66}{25N_c^2 - 15} \right). {(94)}$$

For $N_c = 3$, for example, N_f^{cr} is just below 12. ⁹.

When $N_f^{cr} \leq N_f < N_f^{**} = \frac{11N_c}{2}$, the value of the infrared-stable fixed point α^* is less than the critical value α_c and there is no chiral symmetry breaking. There are two possibility: the bare coupling constant $\alpha^{(0)}$ is $\alpha^{(0)} \leq \alpha^*$ or $\alpha^{(0)} > \alpha^*$.

Let us first consider the case with $\alpha^{(0)} \leq \alpha^*$. Then, if $\alpha^{(0)} = \alpha^*$, the running gauge coupling $\alpha(\mu)$ is equal to the value α^* for all $\mu \leq \Lambda$. Then, as $\Lambda \to \infty$, one gets a conformal theory describing interactions of massless fermions and gluons.

⁹As to a justification of this approximation, a computation of the next-to-leading term in gap equation shows that it yields a correction to α_c of approximately $\epsilon = \frac{1}{6(1 - \frac{1}{N_c^2})}$ [31]. For $N_c = 3$, the factor ϵ is $\epsilon = 0.19$. Therefore, if this factor reflects the contribution of higher orders, the estimate (93) may be reliable.

On the other hand, if $\alpha^{(0)} < \alpha^*$, the running coupling $\alpha(\mu)$ changes from $\alpha(\mu) = \alpha^{(0)}$ at $\mu = \Lambda$ through $\alpha(\mu) = \alpha^*$ at $\mu = 0$. Nonperturbative effects, such as chiral symmetry breaking, are now absent, though the conformal symmetry is broken by ordinary perturbative contributions leading to running of $\alpha(\mu)$. Thus, in this case, an interacting non-Abelian Coulomb phase of massless quarks and gluons is still realized.

Let us now consider the case with $\alpha^{(0)} > \alpha^*$.

If the value of $\alpha^{(0)}$ is close to α^* , then the interactions are still weak, and chiral symmetry is unbroken. Therefore there is still an interacting Coulomb phase in this case, though, unlike the case with $\alpha^{(0)} < \alpha^*$, the running coupling decreases with μ , and $\alpha(\mu) \to \alpha^*$ as $\mu \to 0$. As $\Lambda \to \infty$, we recover the conformal theory, with $\alpha(\mu) = \alpha^*$ for all μ , discussed above.

As $\alpha^{(0)}$ becomes sufficiently large, one comes again to the first-order chiral (bulk) phase transition. The above consideration leads us to suggesting the phase diagram shown in Fig. 3.

Notice that, as before, the form of the right-hand part of the curve, describing the bulk phase transition, reflects the point that the polarization screening effects becomes stronger with increasing N_f . In particular, the rainbow approximation, used at $N_f \simeq N_f^{cr}$, ceases to be good at larger N_f .

The left-hand portion of the curve in Fig. 3 still coincides with the line of the infraredstable fixed points $\alpha^*(N_f)$ in Eq. (92). However, now it separates two symmetric (with unbroken chiral symmetry) phases, and, besides that, its lower end point is $N_f = N_f^{cr}$ and not $N_f = N_f^*$ as in Fig. 2: at $N_f < N_f^{cr}$ the infrared-stable fixed point is washed out by generating a dynamical fermion mass. These two symmetric phases are distinguished by their dynamics at short distances: while the dynamics of one phase is asymptotically free, another is not. On the other hand, their long distances dynamics, governed by the infrared-stable fixed point, are similar.

At last, the horizontal, $N_f = N_f^{cr}$, line describes the CPT-like phase transition in this

model. The relation (74) suggests the following scaling law for m_{dyn}^2 :

$$m_{dyn}^2 \sim \Lambda_{cr}^2 \exp\left(-\frac{C}{(\frac{\alpha^*(N_f)}{\alpha_c} - 1)^{1/2}}\right)$$
, (95)

where C is some constant $(C = 2\pi \text{ in Eq. } (74))$ and Λ_{cr} is a scale at which the running coupling is of order α_c .

The dynamics in a $SU(N_c)$ gauge theory with $N_f \simeq N_f^{cr}$ may be relevant for the realization of the scenario of "walking"-like technicolor for electroweak symmetry breaking [32]: the "walking" coupling constant $\alpha(\mu) \simeq \alpha^* \simeq \alpha_c$ governs the chiral symmetry breaking dynamics. In this case the effective action in quenched QED4, considered in Sec.4, should be relevant for the description of this dynamics.

Let us now turn to data of lattice computer simulations of a $SU(N_c)$ gauge theory.

Lattice computer simulations of the SU(3) theory with $N_f = 8$ and $N_f = 12$ of staggered fermions in Ref. [33] show the presence of the first-order, bulk transition separating strongand weak-coupling phases. While at $N_f = 12$ there is a clear signature of the chiral phase transition at which the order parameter jumps to zero, at $N_f = 8$ the situation is less clear. More recent, and refined, simulations of this theory with $N_f = 8$ indicates that in this case there is a first-order phase transition at which the order parameter jumps without vanishing [34].

Thus the data of both these simulations seem indicate on the presence of the vertical line (at least at $N_f \geq 8$) shown in Fig. 2 and Fig. 3. It is still impossible at present to discriminate between these two phase diagrams.

Note that since the bulk phase transition is a lattice artifact, the form of the phase diagram can depend on the type of fermions used in the simulations. The simulations of the SU(3) theory with Wilson fermions [35] show that theories which satisfy both quark confinement and spontaneous chiral symmetry breaking in the continuum limit exist only for $N_f \leq 6$. When $16 \geq N_f \geq 7$, the theory is non-trivial (interacting), however, without quark confinement. Moreover, at $N_f \geq 7$, chiral symmetry is unbroken at all values of the bare coupling $\alpha^{(0)}$.

These data seem favor the phase diagram in Fig. 3 in which the right-hand part of the curve is replaced by the horizontal line $N_f = N_f^{cr} = 7$.

It is clear that more data are needed in order to establish firmly the phase diagram in a $SU(N_c)$ gauge theory.

8 Conclusion

In this paper we introduced the conception of the conformal phase transition (CPT) which provides a useful framework for studying nonperturbative dynamics in gauge (and also other) field theories. We described the general features of this phase transition.

The CPT is intimately connected with the nonperturbative breakdown of the conformal symmetry, in particular, with the PCDC dynamics. In the non-symmetric phase the conformal symmetry is broken by marginal operators. This in turn yields a constraint on the form of the effective action in theories with the CPT.

In all the examples of the CPT considered in this paper, the conformal symmetry was explicitly broken by the conformal anomaly in the phase with spontaneous chiral symmetry breaking. Is it possible to realize dynamics with both chiral and conformal symmetries being broken spontaneously? Although at present this question is still open, we would like to note that long ago arguments had been given against the realization of such a possibility [36]

The conception of the CPT can be useful for strong-coupling gauge theories, in particular, for QCD and models of dynamical electroweak symmetry breaking. In connection with that, we note that the effective action considered in Sec. 6 may be relevant for the description of σ meson $(f^0(400-1200))$ [37, 38]. If it is rather light (with $M_{\sigma} \simeq 600$ MeV) as some authors conclude [38], it can dominate in the matrix elements of the operator θ^{μ}_{μ} in low energy dynamics, i. e., it can be considered as a massive dilaton, as was already suggested some time ago [24, 26] ¹⁰.

It is also clear that the conception of PCDC and massive dilaton can be useful for the description of the dynamics of composite Higgs boson.

¹⁰For a recent application of this conception in nuclear physics, see Ref. [39].

Another application of the CPT (or pseudo-CPT) may be connected with non-perturbative dynamics in condensed matter. Here we only mention the dynamics of non-fermi liquid which might be relevant for high-temperature surperconductivity: some authors have suggested that QED3 may serve as an effective theory of such a dynamics [40].

There has been recently a breakthrough in understanding non-perturbative infrared dynamics in supersymmetric (SUSY) theories (for a review see Ref. [41]). It would be worth considering the realization of the CPT, if any, in SUSY theories, thus possibly establishing a connection between SUSY and non-SUSY dynamics.

Acknowledgments

V.A.M. thanks V. P. Gusynin and I. A. Shovkovy for useful discussions. He wishes to acknowledge the JSPS (Japan Society for the Promotion of Science) for its support during his stay at Nagoya University. This work is supported in part by a Grant-in Aid for Scientific Research from the Ministry of Education, Science and Culture (No. 08640365).

Appendix

In this Appendix the relation for the conformal anomaly is derived.

Since the relation for the conformal anomaly is an operator one, one can consider its realization for any matrix element.

We will consider the vacuum expectation value $\langle 0|\theta_{\mu}^{\mu}|0\rangle^{11}$. Then, because of the Lorentz invariance, $\langle 0|\theta_{\mu}^{\mu}|0\rangle = 4\langle 0|\theta_{0}^{0}|0\rangle = 4\epsilon_{V}$, where ϵ_{V} is the vacuum energy density. It has the form:

$$\epsilon_V = \Lambda^4 f(\{g_i^{(0)}\}),$$
(A.1)

where f is some function of dimensionless coupling constants $g_i^{(0)}$. Let us assume that the

¹¹We define θ^{μ}_{μ} as $(\theta^{\mu}_{\mu})_{can} - \langle 0|(\theta^{\mu}_{\mu})_{can}|0\rangle_{0}$, where $(\theta^{\mu}_{\mu})_{can}$ is the canonical expression for the trace of the energy-momentum tensor and $\langle 0|(\theta^{\mu}_{\mu})_{can}|0\rangle_{0}$ is its vacuum expectation value in the perturbative (massless) vacuum. For the models in question, this definition guarantees the finiteness of $\langle 0|\theta^{\mu}_{\mu}|0\rangle$ in the continuum limit, after renormalizations of coupling constants.

renormalization of $g_i^{(0)}$ leads to a finite ϵ_V in the continuum limit. This implies that

$$\frac{d\epsilon_V}{d\ln\Lambda} = 4\epsilon_V + \Lambda^4 \sum_i \frac{\partial f}{\partial g_i^{(0)}} \beta_i(\{g_i^{(0)}\}) = 0, \tag{A.2}$$

where $\beta_i = \frac{\partial g_i^{(0)}}{\partial \ln \Lambda}$. Therefore

$$\langle 0|\theta_{\mu}^{\mu}|0\rangle = 4\epsilon_{V} = -\Lambda^{4} \sum_{i} \frac{\partial f}{\partial g_{i}^{(0)}} \beta_{i}(\{g_{i}^{(0)}\}) = -\sum_{i} \frac{\partial \epsilon_{V}}{\partial g_{i}^{(0)}} \beta_{i}(\{g_{i}^{(0)}\}). \tag{A.3}$$

Then, using the path integral representation for ϵ_V , we obtain the relations for the conformal anomaly considered in Secs. 3 and 4.

References

- L. D. Landau, Phys. Z. Sowjet. 11 (1937)26; V. L. Ginzburg and L. D. Landau, JETP 20 (1950)1064; J. Zinn Justin, "Quantum Field Theory and Critical Phenomena" (Clarendon Press, Oxford, (1989)).
- [2] K. G. Wilson, Phys. Rev. B4 (1971)3174; K. G. Wilson and J. B. Kogut, Phys. Rep. 12 (1974)75.
- [3] T. Banks and A. Zaks, Nucl. Phys. **B196** (1982)189.
- [4] V. A. Miransky, Int. J. Mod. Phys. A8 (1993)135.
- [5] T. Appelquist, J. Terning, and L. C. R. Wijewardhana, Phys. Rev. Lett. 77 (1996)1214.
- [6] T. Appelquist, J. Terning, and L. C. R. Wijewardhana, Phys. Rev. Lett. 75 (1995)2081.
- [7] K.-I. Kondo, M. Tanabashi, and K. Yamawaki, Prog. Theor. Phys. 89 (1993)1249.
- [8] D. Gross and A. Neveu, Phys. Rev. **D10** (1974)3235.
- [9] E. Witten, Nucl. Phys. B145 (1978)110.

- [10] Dynamical Symmetry Breaking, Proceedings of the 1991 Nagoya Spring School, ed. K. Yamawaki (World Scientific Co, Singapore, 1992); V. A. Miransky, Dynamical Symmetry Breaking in Quantum Field Theories (World Scientific Co, Singapore, 1993).
- [11] T. Maskawa and H. Nakajima, Prog. Theor. Phys. 52 (1974)1326; P. I. Fomin and V. A. Miransky, Phys. Lett. B64 (1976)166; R. Fukuda and T. Kugo, Nucl. Phys. B117 (1976)250.
- [12] P. I. Fomin, V. P. Gusynin, V. A. Miransky, and Yu. A. Sitenko, Rivista del Nuovo Cimento, 6 N5 (1983)1; V. A. Miransky, Nuovo Cimento, 90A (1985)149.
- [13] W. A. Bardeen, C. N. Leung, and S. T. Love, Phys. Rev. Lett. 56 (1986)1230; C. N. Leung, S. T. Love, and W. A. Bardeen, Nucl. Phys. B273 (1986)649.
- [14] K.-I. Kondo, H. Mino, and K. Yamawaki, Phys. Rev. D39 (1989)2430; T. Appelquist, M. Soldate, T. Takeuchi, and L. C. R. Wijewardhana, In Proceedings of John Hopkins Workshop On Current Problems in Particle Theory, eds. G. Domokos and S. Kovesi-Domokos (World Scientific Co, Singapore, 1988).
- [15] V. A. Miransky and K. Yamawaki, Mod. Phys. Lett. A4 (1989)129.
- [16] W. A. Bardeen and S. T. Love, Phys. Rev. D45 (1992)4672; W. A. Bardeen, S. T. Love, and V. A. Miransky, Phys. Rev. D42 (1990)3514.
- [17] V. P. Gusynin and V. A. Miransky, Mod. Phys. Lett. A6 (1991)2443; Sov. Phys. JETP 74 (1992)216.
- [18] T. Appelquist, U. Mahanta, D.Nash, and L. C. R. Wijewardhana, Phys. Rev. D43 (1991)646; D. C. Curtis and M. R. Pennington, Phys. Rev. D48 (1993)4933; D. Atkinson, J. C. R. Bloch, V. P. Gusynin, M. R. Pennington, and M. Reenders, Phys. Lett. B329 (1994)117; Z. Dong, H. Munczek, and C. Roberts, Phys. Lett. B333 (1994)536.
- [19] R. Pisarski, Phys. Rev. **D29** (1984)2423; T. Appelquist, M. Bowick. D. Karabali, and
 L. C. R. Wijewardhana, Phys. Rev. **D33** (1986)3704.

- [20] T. Appelquist, D. Nash, and L. C. R. Wijewardhana, Phys. Rev. Lett. 60 (1988)2575;
 D. Nash, Phys. Rev. Lett. 62 (1989)3024.
- [21] E. Dagotto, J. B. Kogut, and A. Kocić, Phys. Rev. Lett. 62 (1989) 1083; E. Dagotto,
 A. Kocić, and J. B. Kogut, Nucl. Phys. B344 (1990)279; S. Hands and J. B. Kogut,
 Nucl. Phys. B335 (1990)455.
- [22] M. R. Pennington and D. Walsh, Phys. Lett. B253 (1991)246; D. C. Curtis, M. R. Pennington, and D. Walsh, Phys. Lett. B295 (1992)313; R. Pisarski, Phys. Rev. D44 (1991)1866.
- [23] V. P. Gusynin, A. H. Hams, and M. Reenders, Phys. Rev. **D53** (1996)2227; P. Maris, Phys. Rev. **D54** (1996)4049.
- [24] R. J. Crewther, Phys. Rev. Lett. 28 (1972)1421; M. S. Chanowitz and J. Ellis, Phys. Rev. D7 (1973)2490.
- [25] J. Schechter, Phys. Rev. D21 (1980)3393; A. A. Migdal and M. A. Shifman, Phys. Lett. B114 (1982)445.
- [26] V. A. Miransky and V. P. Gusynin, Prog. Theor. Phys. 81 (1989)426; V. A. Miransky and M. D. Scadron, Sov. J. Nucl. Phys. 49 (1989)922.
- [27] S. Shuto, M. Tanabashi, and K. Yamawaki, In Proceedings of 1989 Workshop on Dynamical Symmetry Breaking, Nagoya, 1989 (Department of Physics, Nagoya University, Nagoya, 1989).
- [28] D. R. T. Jones, Nucl. Phys. B75 (1974)531; W. E. Caswell, Phys. Rev. Lett. 33 (1974)244.
- [29] G. 't Hooft, In Recent Developments in Gauge Theories, NATO Advanced Study Inst. Ser. B, v. 59, eds. G. 't Hooft et al. (Plenum Press, New York, 1980).
- [30] G. Bhanot and M. Creutz, Phys. Rev. **D24** (1981)3212.

- [31] T. Appelquist, K. Lane, and U. Mahanta, Phys. Rev. Lett. 61 (1988)1553.
- [32] B. Holdom, Phys. Rev. D24 (1981)1441; Phys. Lett. B150 (1985)301; K. Yamawaki, M. Bando, and K. Matumoto, Phys. Rev. Lett. 56(1986)1335; T. Akiba and T. Yanagida, Phys. Lett. B169 (1986)308; T. Appelquist, D. Karabali, and L. C. R. Wijewardhana, Phys. Rev. Lett. 57 (1986)957.
- [33] J. B. Kogut and D. R. Sinclair, Nucl. Phys. **B295** [FS 21] (1988)465.
- [34] F. R. Brown, H. Chen, N. H. Christ, Z. Dong, R. D. Mawhinney, W. Shafer, and A. Vaccarino, Phys. Rev. D46 (1992)5655.
- [35] Y. Iwasaki, K. Kanaya, S. Sakai, and T. Yoshié, Phys. Rev. Lett. 69 (1992)21; Y. Iwasaki, K. Kanaya, S. Kaya, S. Sakai, and T. Yoshié, Tsukuba Preprint UTHEP-342, 1996; hep-lat/9608125.
- [36] R. Jackiw, Phys. Rev. D3 (1971)1347; ibid. D3 (1971)1356; V. P. Gusynin, V. A. Kushnir, and V. A. Miransky, Phys. Lett. B213 (1988)177.
- [37] R. M. Barnett et al., (Particle Data Group), Phys. Rev. D54 (1996)1.
- [38] N. A. Törnqvist and M. Roos, Phys. Rev. Lett. 76 (1996)1575; M. Harada, F. Sannino, and J. Schechter, Phys. Rev. D54 (1996)1991; S. Ishida et al., Prog. Theor. Phys. 95 (1996)745.
- [39] R. J. Furnstahl, H.-B. Tang, and B. D. Serot, Phys. Rev. C52 (1995)1368.
- [40] A. Kovner and B. Rosenstein, Phys.Rev. B42 (1990)4748; N. Dorey and N. E. Mavromatos, Nucl. Phys. B368 (1992)614; I. J. R. Aitchison and N. E. Mavromatos, Phys. Rev. B53 (1996)9321.
- [41] K. Intriligator and N. Seiberg, Nucl. Phys. B (Proc. Suppl.) ${\bf 45B\&C}$ (1996)1.

Figure Captions

Figure 1. The phase diagram in the gauged NJL model. The marks S and A denote symmetric and asymmetric phases, respectively.

Figure 2. The phase diagram in a $SU(N_c)$ gauge model suggested by Banks and Zaks. The marks S and A denote symmetric and asymmetric phases, respectively.

Figure 3. The modified phase diagram in a $SU(N_c)$ gauge model discussed in the text. The marks S and A denote symmetric and asymmetric phases, respectively.

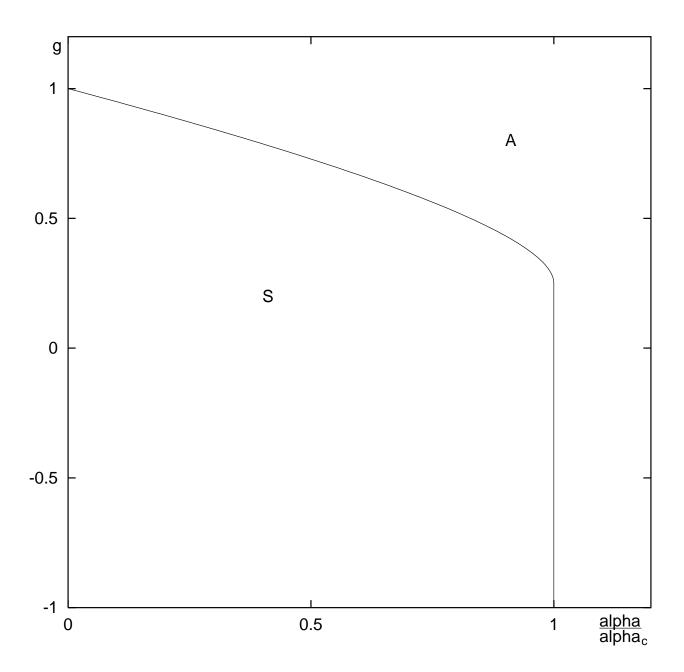


Figure 1

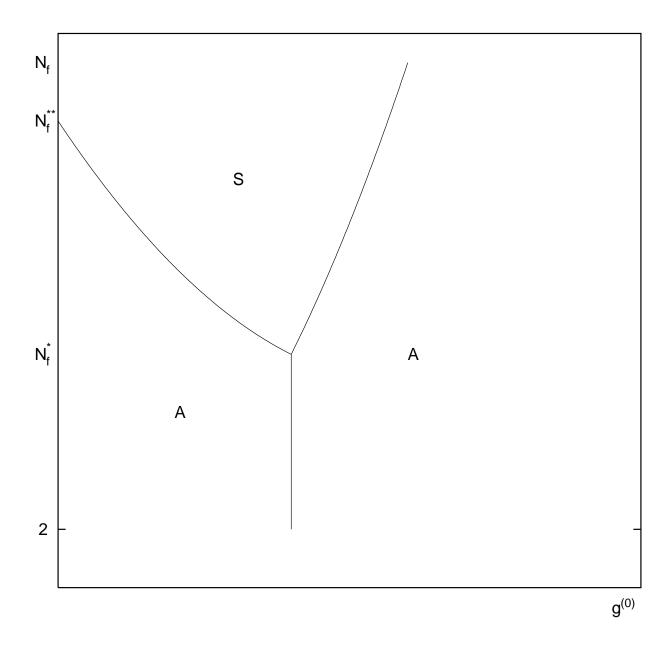


Figure 2

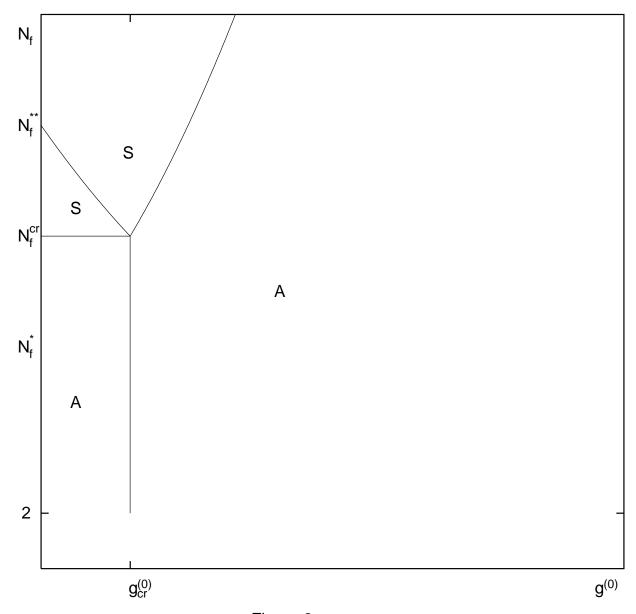


Figure 3