# A D iagram atic A nalysis of D uality in Supersymmetric G auge Theories

Nick Evans

Sbane Physics Laboratory, Yale University, New Haven, CT 06520, USA and Department of Physics, Boston University, Boston, MA 02215, USA

nick@physics.bu.edu

Martin Schmaltz

Department of Physics, Boston University, Boston, MA 02215, USA schmaltz@abel.bu.edu

August, 1996

#### A bstract

We introduce a diagram atic notation for supersymmetric gauge theories. The notation is a tool for exploring duality and helps to present the eld content of more complicated models in a simple visual way. We introduce the notation with a few examples from the literature. The power of the form alism allow sus to study new models with gauge group (SU (N ))<sup>k</sup> and their duals. Amongst these are models which, contrary to a naive analysis, possess no conform alphase.

#### 1 Introduction

Following the initial work of Seiberg on supersymmetric QCD (SQCD) [1] many examples of duality in supersymmetric N = 1 eld theories have been discovered. More recently, various groups have studied more complicated models with several gauge and global symmetries and large numbers of elds [2, 3]. The commonly used notation showing tables of elds and representations often proves to be very cumbersom e. We propose a diagram atical notation that shows how the elds of the theory under consideration transforms under gauge and global symmetries.

The notation is based on a notation introduced by Georgi [4] for the study of nonsupersymmetric strongly coupled gauge theories (also used in the models of [5]). In supersymmetric theories the exact results on the infrared spectrum of strongly coupled theories are particularly easily displayed using our \D uality D iagrams". Seiberg's dualities have a particularly transparent realization in this notation. A simple set of \D uality R ules" which would be am enable to implementation on a computer enable one to derive dualities of more complicated product group theories. The proposed notation can be used for SU, SP, and SO theories with matter in the fundam ental and tensor representations. W e will concentrate mainly on SU theories with fundam ental and illustrative example. The next simplest model involves two SU gauge groups and has been previously studied in [3]. W e reanalyze this model in section 2.2 as an example of the diagram atic notation.

In section 4, we use our notation to study new models with matter transforming under an (SU (N))<sup>k</sup> gauge group. When all possible Yukawa interactions consistent with the gauge symmetry are included the model has an SU (F)<sup>k</sup> global symmetry. We nd a dual description in terms of an SU ((F N))<sup>k</sup> gauge theory and a similar superpotential. For F 2N the original theory is infrared free, whereas for F 2N the dual is free in the infrared. The theory therefore has no conform alphase. At the special point F = 2N the two descriptions coincide as required for consistency. The dual theory allows one to completely understand the infrared dynamics of the very complicated strongly coupled electric theory for N + 1 < F < 2N . We also discuss the model without Yukawa couplings which does have a conform alphase.

F inally, we present D uality D iagram s for theories with tensors and with SO and SP gauge groups.

## 2 SQCD with Duality Diagram s

We introduce our notation using the \classic" example of N = 1 SQCD and its dual discovered by Seiberg [1]. In SQCD, the electric theory, is an SU (N) gauge theory with F avors of \quarks" in the fundam ental and antifundam ental representations of the gauge group. Thus the global sym metries of the theory include two factors of

SU (F) acting on the quarks and antiquarks. The tree level superpotential is taken to vanish. Frequently, the eld content and symmetries of supersymmetric theories are displayed using tables of Young tableaux. For example, the table for SQCD is

eld	SU (N)	SU (F)	SU(F)
Q			1
Q		1	

(2.1)

In the following we will frequently use such tables to explain our notation and demonstrate it's convenience. In our diagram atical notation we denote gauge groups by boxes with the size of the gauge group stated inside the box  $\boxed{N}$ . Non-A belian global  $\setminus$  avor" symmetries are represented by the number of avors F. Fields are represented by lines connecting the gauge and global symmetries. For example, the quarks of SQ CD are denoted by a line connecting the box for SU (N) with the F of the avor group. A rrow s on the ends of each line distinguish representations and their complex conjugates, fundam entals have incoming arrow s whereas anti-fundam entals are denoted with outgoing arrow s.

The diagram for SQCD is then



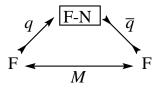
where the quark and antiquark elds are labeled Q and  $\overline{Q}$ , respectively. From the direction of the arrows one sees that Q transforms as a fundam ental under both the SU (N) gauge group and the SU (F) global symmetry group. The  $\overline{Q}$  is an antifundam ental under SU (N) and a fundam ental under SU (F).

A coording to Seiberg's conjecture, when F N + 2, this theory is dual to an SU (F N) gauge theory with F avors of dual quarks q and  $\overline{q}$  and a gauge singlet eld M which corresponds to the bound state  $Q\overline{Q}$  of the original theory. The \m eson" M is coupled via a tree level superpotential W = qM  $\overline{q}$ . In terms of Young tableaux, this is

eld	SU (F	N)	SU(F)	SU(F)
q				1
q			1	
М	1			

(2.3)

The diagram corresponding to this table is easily constructed. There is a box for the gauge sym m etry and two F's for the avor sym m etries. Then there are two lines connecting the gauge and avor sym m etries corresponding to q and  $\overline{q}$ . Finally, there is the m eson line, M, connecting the two avor groups. The diagram is



(2.4)

Note the orientation of the arrows: the arrows corresponding to the global groups' representations on the two quark and antiquark lines are now reversed, the arrows for the gauge sym metry remain the same. The arrows for the representation of the meson eld under the global groups are pointing in the direction in which those arrows for the elds Q and  $\overline{Q}$  were pointing in the original model.

We can now identify a set of \D uality Rules" which enable us to write down the dual diagram starting from the diagram for the electric theory. First, the global sym – metries of the model are left unchanged whilst the gauge symmetry being \dualized" is replaced with an as yet unknown dual gauge group. The lines corresponding to the dual quarks q and  $\overline{q}$  are obtained by copying the lines corresponding to the original quarks Q and  $\overline{Q}$  but reversing the arrows for the global groups. There is a meson eld M in the dual for every pair of in- and out-going arrows of the gauge group. Here there is one incom ing arrow from Q and one outgoing from  $\overline{Q}$ . The meson line directly connects the two groups on which the Q and  $\overline{Q}$  lines ended. The orientation of the arrows on M are identical to the orientation of the arrows on the quark lines in the orginalm odel. This rule is easy to understand by remembering that M is the operator map of the composite gauge invariant  $Q\overline{Q}$ .

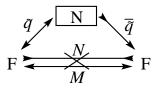
Finally, the size of the dual gauge group is obtained by matching the anomalies on the global groups. Before dualizing there were N fundamentals for each of the global groups, now there are F fundamentals corresponding to the meson M. Thus we need F N antifundamentals from the dual quarks. The anomaly matching condition can be summarized as a simple rule: the number of arrows entering any group minus the number of arrows sentering any group minus the number of arrows sentering any group minus the notation is a simple book keeping device for the non-abelian symmetries' anomalies but the U (1) symmetries are less transparent, one might want to keep track of them by indicating the charges on the lines in the diagram. However, the orginal analysis of Seiberg [1] guarantees that the U (1) anomalies match between the electric and dual theories.

It is also possible to identify a rule that determ ines the superpotential of the dual theory from the diagram. W henever a closed cycle of lines, with the arrows on the lines oriented in such a way that all the indices can be contracted (i.e. one arrow has to be going into a group while the other one going out), is generated in a diagram, then the symmetries allow a superpotential term to be written. The contraction of indices that corresponds to the ow of arrows is that using  $\frac{i}{j}$  tensors. In the absence of the superpotential term, the global symmetries of the dual theory would be much larger. In particular, the global symmetries of the meson eld would not have to be

the sam e as the dual quarks'. The superpotential term is required to break unwanted global sym m etries whenever there is a closed cycle of lines.

A new situation arises when we \dualize" our last dual again. W e get an SU (N) theory with new quarks and a meson N = qq and a term in the superpotential coupling the new quarks to the meson. The superpotential term inherited from the rst dual maps onto a mass term for M and N. The complete superpotential is then W = N (M eqg). A fler integrating out the massive elds with their equations of motion we recover the original theory of SQCD with vanishing superpotential. For details see [1].

In our diagram atic notation all this is very simple. We \dualize" the SU (F N) gauge group by inverting the outside arrows on the quark lines and draw the new meson eld N with the arrows given by the direction of the arrows of the quarks q and q.



(2.5)

Note that the lines corresponding to the mesons M and N are parallel with opposite arrows. This indicates that the symmetries allow (and require) a mass term for these two elds. Thus, these elds are not present in the infrared and should be integrated out. We denote the mass term by crossing out the two lines. Note that after removing the massive elds we recover the original diagram (2.2) with no superpotential because there is no closed cycle in the diagram. In the following section we study duals with more complicated superpotentials involving non-renorm alizable terms as well. We will see that the notation keeps track of these as well.

Let us sum marize the \D uality R ules" in a few steps:

the global symmetries of the model are unchanged, whilst the gauge group is replaced by a dual gauge group

\dualize" the quark lines by reversing the arrows on the global groups

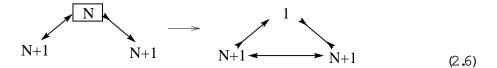
draw a meson line corresponding to every pair of in-and out-going lines through the gauge group. The arrows on the meson line indicating its representations under the global groups are identical to the arrows on the orginal quark lines

determ ine the size of the dual gauge group by matching the anomalies of the global groups

each closed cycle of lines with m atching arrows corresponds to a superpotential term

parallel lines with opposite arrows correspond to massive elds and should be \integrated out" by simply dropping them

A soliscussed above, when F falls below N + 2 the theory does not have a dual. Seiberg has again provided the correct low energy description of these theories[6]. Duality D iagram sm ay also be used for these cases though the notation become smore opaque with decreasing F. For F = N + 1, the correct low energy theory contains the usual m esons and fundamental baryon and anti-baryon super elds that transform under the global symmetry groups as the dual quarks did for larger F. The D uality R ules apply as before except that the dual gauge group is replaced by a global U (1). The superpotential term bM  $\bar{b}$  is generated, and hence the meson and baryon elds form a triangle on the D uality D iagram. In addition, there is also the \instanton term " det M ) which is not encoded in the diagram in any apparent manner, and has to be remembered separately.



For F = N, there are again mesons transforming under the global groups but the baryon elds are now singlets under all non-abelian groups. There is a quantum constraint detM  $B\overline{B} = {}^{2F}$  on the moduli space. We indicate the baryons and their constraint by drawing them as two dots over the corresponding meson line

$$N \longleftrightarrow N \longrightarrow N \longrightarrow N \longrightarrow N (2.7)$$

For F < N, the theory has no stable vacuum [7], thus there is no dual diagram to draw. For F = 0, the pure glue theory con nes with no massless degrees of freedom. In the diagram one just erases the gauge group.

2.2 Example: SU(N) SU(M)

A med with this set of rules let us now work through a non-trivial example rst studied in  $\beta$ ]. It is a theory with two SU gauge groups, various fundam entals and no superpotential. We rst de ne the theory with the use of our diagram s and then, for comparison, also give the corresponding table of Young tableaux.

$$F \xrightarrow{d} N \xrightarrow{b} M$$
(2.8)

In the table the st two groups are the gauge sym metries, the other three are global

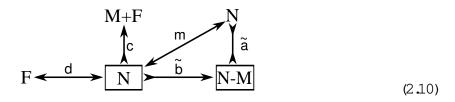
Field	SU (N)	SU (M)	SU(F)	SU (M + F)	SU (N)
а	1		1	1	
b			1	1	1
С		1	1		1
d		1		1	1

(2.9)

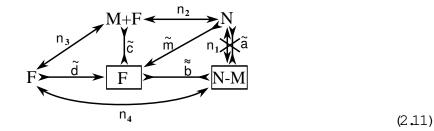
W e will construct duals to this theory by dualizing the two gauge groups one at a time while treating the other as a global \spectator" of the duality transform ation. The justi cation for doing so relies on holom orphy of the infrared superpotential, W, as a function of param eters of the theory. The supersymmetric vacua are determined by solving V =  $\frac{1}{2}W = d^2 = 0$ . If such a vacuum exists in a patch of parameter space, then a corresponding vacuum exists for all values of parameters (except possibly some discrete points, such as = 0). This follows because for a vacuum to be lifted at som e critical parameter value would require non-holom orphic behavior as V would have to jump from zero. Therefore, there are no phase transitions, and the moduli space of vacua is independent of the param eters of the theory. This allows one to take the scale of one of the gauge groups to be very large com pared to all the other scales. Then all other gauge interactions can be treated as sm all perturbations. Thus one can give a dual description of this theory by just dualizing the gauge group with the large scale, treating the others as spectators. It then follows from our holom orphy argum ent that the duality must also hold when the scale of the dualized gauge group is not large compared to other scales in the problem. The global anom alies of the duals obtained in this way are guaranteed to match because the global groups are subgroups of the global sym m etry group of SQCD. For explicit consistency checks on dualities of product group theories see [3].

The conjecture which we want to verify is that when one alternatingly dualizes the gauge groups of our example ve times, one obtains the original group back [3]. We impose the constraint M 1 < N < F + M + 1 because the duals which we will encounter along the way only exist for this range of F, M, and N. These duality transform ations can be performed using tables of Young tableaux, but the tables involved are large and the process is cumbersom e. Instead, we are going to perform all the transform ations using diagram s and the D uality Rules. The e ort is considerably less. For comparison we give the tables and superpotentials for each of the duals in an appendix.

First, we dualize the SU (M) gauge group. Following our rules, we add a meson eld corresponding to the gauge invariant made from a quark and an antiquark of the SU (M). Then we dualize the two quark lines by reversing the outside arrows. The



Note that there is a closed cycle with a corresponding superpotential term W = m ab. Dualizing the SU (N) we arrive at

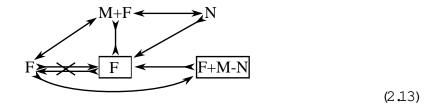


In this step fourmeson elds had to be added corresponding to the four possible ways of pairing up the two ingoing and two outgoing arrows of the SU (N) gauge group. This created four new closed cycles with four corresponding superpotential term s.

$$W = n_1 \mathbf{a} + n_1 \mathbf{b} \mathbf{n} + n_2 \mathbf{e} \mathbf{n} + n_3 \mathbf{e} \mathbf{a} + n_4 \mathbf{a} \mathbf{b} \mathbf{b}$$
: (2.12)

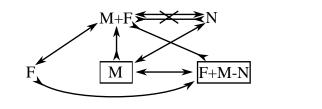
Note that the Yukawa coupling that was present from the previous step has been turned into a mass term because two of the elds were replaced by a composite meson. Integrating out the massive elds yields the theory with  $n_1$  and a dropped and replaced by their equations of motion in the superpotential. In the following steps, we will not explicitly write down superpotentials since the diagram atic notation autom atically keeps track of them. If in doubt, the reader can con m this from the appendix where we give the complete superpotentials.

We now dualize the SU (N  $\,$  M ) and obtain

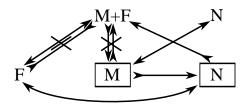


Note that integrating out the massive elds in this step generates a four-cycle in the diagram which corresponds to a quartic term in the superpotential. Dualizing SU (F)

we nd



And nally dualizing SU (F + M N)



(2.15)

(2.14)

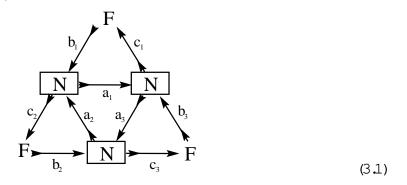
we return to the original theory except that the SU (M) gauge group has been replaced by its complex conjugate, and the two gauge groups changed places. Integrating out all the massive elds in the last duality step has set the superpotential to zero, as required.

## 3 Loop M odels

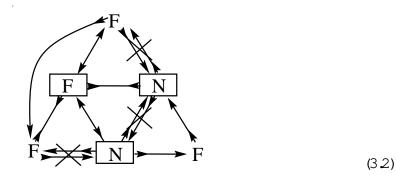
To demonstrate the power of the D uality D iagram swe next turn to the more complicated examples of diagram swith \loops" of matter elds and gauge groups which have not been studied before. The models we consider have k SU (N) gauge groups, k SU (M) global groups and 3k chiral super elds. These models turn out to be of interest in their own right since they do not possess a conform all phase. This is in contrast to the nave expectation that as long as one chooses avors and colors such that all gauge groups taken individually would be at a perturbative xed point, then the whole theory should be at a perturbative (conform all) xed point. In our model this kind of reasoning fails dram atically.

# 3.1 The Triangle, k = 3

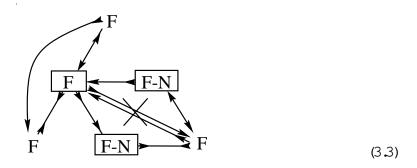
The simplest non-trivial example has k = 3. The model is then



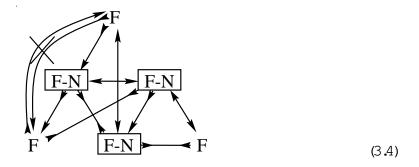
W e include all four Yukawa couplings com patible with the sym m etries (one associated with each triangle in the diagram). Dualizing one of the gauge groups leads to



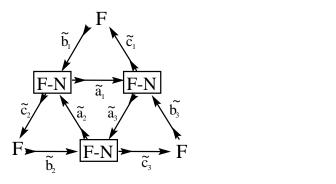
Next, dualizing the two remaining SU (N) gauge groups in one step, we nd



F inally, dualizing the SU (F) gauge group gives



This dual has the same form as the orginal theory. To make this explicit we rst interchange the two gauge groups on the right of the diagram and then complex conjugate them.



(3.5)

The dual and the electric theory are identical except that the dual gauge group is SU (F  $\sim$  N)<sup>3</sup> instead of SU (N)<sup>3</sup>.

Our orginal model is in a weakly coupled \free electric" phase when it's number of avors (F + N) is greater or equal than three times the number of colors N, that is when F 2N. Similarly, the dual magnetic theory is in it's \free magnetic" phase when F 2N. At F = 2N it appears that we have two dimensions of the same theory. Clearly, this would be a contradiction. However, everything is consistent, because for F = 2N the theory and its dual are identical.

Thus we have an infrared free description for any F = N + 2. This result is somewhat surprising since other exactly solved supersymmetric theories have a conform al  $\window"$  for a certain range of avors. For example, SQCD has a conform alphase for 3=2N < F < 3N in which neither the electric theory nor its dual are free in the infrared.

If we did not have our dual description we might have been tempted to argue that there should be such an interacting perturbative xed point in the large N and F lim it for F just below 2N. Then each of the gauge groups taken individually would be at a perturbative Banks-Zaks xed point[8]. However, it does not follow that the theory as a whole is perturbative in this description as well. The problem is that all

of the chiral super elds obtain negative anom alous dimensions through the action of the gauge groups. A ssum ing that the theory is at a non-trivial xed point implies that the anom alous dimension of a composite chiral operator is equal to the sum of the anom alous dimensions of its constituents (this follows from the superconform alR – symmetry [1]), and thus the dimensions of the Yukawa couplings are less than three, rendering the Yukawa couplings relevant. Therefore the Yukawa couplings are large in the infrared and a perturbative analysis like the one we attempted is invalid.

A single group in the model discussed here can be placed in an approximate conformal phase by taking its scale much greater than those of the other two groups. However, eventually the other two groups become strong at low energies and contribute to anom alous dimensions of the elds which appear in the beta function of the original group. This can be seen in the duals of the theory where dualizing one group leads to a change in the number of avors of the other groups. The gauge and Yukawa couplings interfere so that the model does not have a non-trivial xed point in the infrared.

A nother indication that the theory is not at a conform all xed point, comes from the fact that for F  $\leftarrow$  2N the superpotential couplings break all non-anom alous Rsymmetries. Thus there is no candidate for the anomaly free superconform al Rsymmetry which is part of the superconform all algebra<sup>1</sup>.

Even though the construction of the dual via a series of elementary dualities guarantees consistency at each step, it is interesting to perform some consistency checks on the nal dual. In addition to the non-abelian SU (F) avor symmetries, the theory also possesses three non-anom alous U (1) symmetries. As a rst consistency check, we nd that all global anom alies m atch. Furthermore, we can de ne a m ap identifying each non-vanishing gauge-invariant operator of the original theory with a partner in the dual. For the meson elds this operator map is trivial, mapping the mesons  $b_1c_2; b_2c_3; b_3c_1$  onto  $b_1c_2; b_2c_3; b_3c_1$  onto  $b_1c_2; b_2c_3; b_3c_1$  onto  $b_1c_2; b_2c_3; b_3c_1$  onto avors in one of the theories. Let us, for example, add m ass terms for one set of avors in the electric theory. The superpotential is then

$$W = a_1 a_2 a_3 + \sum_{i=1}^{X^3} a_i b_i c_i + b_1 c_2 + b_2 c_3 + b_3 c_1;$$
(3.6)

where the avor indices are sum m ed over in the  $a_i b_i c_i$  term s, whereas the m ass term s are only for the F 'th avors. The equations of motion for the massive elds yield two di erent branches of vacua. The \m ass branch" with vanishing vacuum expectation values for the massive  $b_i$  and  $c_i$  simply reduces the number of avors by one and leaves the gauge groups unchanged. The other branch, the \H iggs branch", has expectation values  $h_1 a_2 a_3 i = 1$  and non-zero expectation values for the  $b_i$  and  $c_i$ . In this branch, the gauge groups are broken to SU (N 1) and the number of avors is reduced to

<sup>&</sup>lt;sup>1</sup>This argument is not completely rigorous because the superconformal R-symmetry might be an accidental symmetry of the infrared.

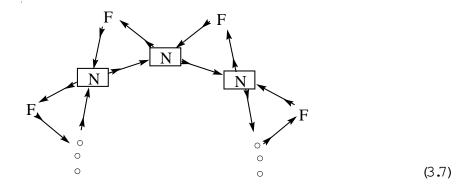
F 1. It is interesting to see how this is realized in the dual. The mass term s sim ply map onto corresponding mass term  $s B_1 e_2 + B_2 e_3 + B_3 e_1$ . A gain, there are two branches. But the correspondence between the branches in the two descriptions is non-trivial: the \m ass branch" of the electric theory is mapped onto the \H iggs branch" of the magnetic theory and vice versa. This non-trivial mapping is required to preserve the duality N \$ N = F N and F \$  $F^P = F$  under the mass perturbation.

We conclude this section by brie y stating results for the theories with F < N + 2 which are very similar to results in SQCD with the corresponding numbers avors[6]. For F = N + 1, the dual has no gauge group and the theory is conning. In the infrared the theory is described by mesons and baryons interacting via a conning superpotential. The diagram s then don't enable one to keep track of the determinant terms in the superpotential. This is analogous to SQCD with F = N + 1. For F = N, the theory connes with chiral symmetry breaking, again the discussion is very similar to SQCD with  $F = N \cdot F$  in ally, for F < N, nonperturbatively generated superpotentials lift the potential at the origin. The vacuum is stabilized by our Yukawa couplings, and we not supersymmetric vacua at non-zero expectation values for the elds. The remaining unbroken gauge groups SU (N F) lead to gaugino condensation.

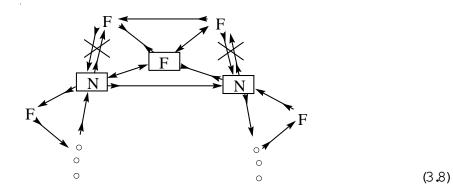
## 3.2 Loops with k 3

The model may be extended to include k SU (N) gauge groups in the bop and k SU (F) global groups in the same pattern as the model above. We again include Yukawa interactions for all the super elds transform ing under the global symmetry groups. The Yukawa interaction for the central bop of the model in (3.1) is now replaced by a (non-renorm alizable) dimension k operator involving each of the elds in the bop.

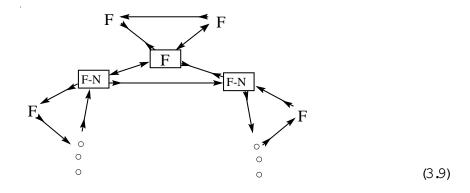
We now present a simple inductive proof to show that these models also have duals of the same loop form but with dual gauge group SU (N F). The case k = 3provides the rst step for our induction. A ssum e that the case k 1 has been proven. Now, consider a segment of the loop of the k'th model



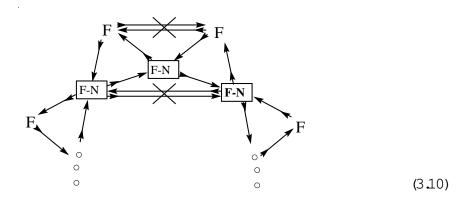
W e begin by dualizing an SU (N) gauge group



The resulting dual has the form of a loop model with  $k = 1 \text{ SU} (\mathbb{N})$  gauge groups but where one SU (F) global group is the dual gauge group just produced. In addition, there are some super elds that do not interact with the rest of the loop. Then, treating the SU (F) as a \spectator", we can apply the dual for k = 1 and obtain



Now dualizing the SU (F) group gives



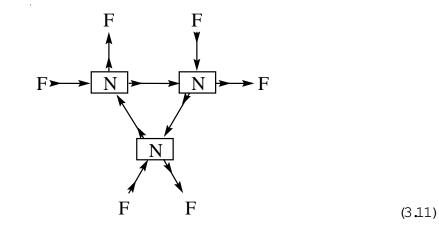
and we see that the k'th loop has a dual of the form advertised. In total, to reach this dual description it takes 2(k = 1) separate steps of dualizing subgroups. The

larger k loop m odels also have the property that the electric description is infrared-free for F 2N, whereas the m agnetic description is free for F 2N. They have no conform alphase.

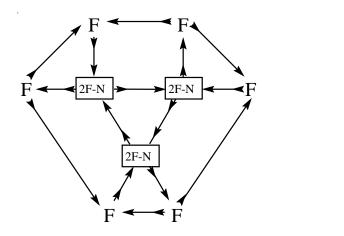
The case k = 2 is special, since the \Yukawa coupling" for the central loop is now a mass term. On integrating out the massive multiplets the Yukawa terms of the elds transforming under the global groups generate a quartic interaction involving the remaining elds. The two gauge groups may then be dualized, and the two resulting mesons obtain masses from the operator map of the quartic term. The dual with gauge groups SU (F N) is similar to the original theory again. However, the range of avors for which the two descriptions are free di er from the k > 2 cases. The electric theory is free for F 3N whereas the magnetic theory is free for F 3=2N. For 3=2N < F < 3N the theory ows to an interacting xed point in the infrared.

### 3.3 Related Models

The models and their duals take a di erent form if we remove the Yukawa couplings between the super elds transforming under the global groups. Removing these interactions increases the global symmetry of the model which then takes the form (for k = 3)



The model is again brought to an interesting dualby dualizing the subgroups  $2 (k \ 1)$  times. This dual has k SU ( $(k \ 1)F$  N) gauge groups, 2k SU (F) global groups,



(3.12)

Unlike its sister (3.1) this model does have a conform alphase for 2N = 3 < F < 2N. In the general case, the conform alrange extends from F = 2N down to F = 2N = (2k - 3). A gain, this is dimension what one would have expected from treating each of the gauge groups separately. Then one would have falsely concluded that the conform alrange is N = 2 < F < 2N.

#### 4 Duality Diagram s for SO and Sp groups and tensors

So far, we have presented our notation only for SU groups with m atter transform ing in the fundam ental and antifundam ental representations. The notation is easily extended to deal with SO and Sp gauge groups. We simply append an index indicating the di erent groups. For an Sp(2N) gauge group<sup>2</sup> we write  $2N_{Sp}$ , and a global SO (F) symmetry would be denoted as  $F_{SO}$ . Since the representations of Sp and SO are (pseudo)real we do not need to put any arrows on the ends of lines connected to these groups. For example, a eld transform ing as a fundam ental under an SO (N) gauge group and a fundam ental under a global SU (F) would be  $N_{SO}$  ! F. Som et im es, to avoid confusion, it might be useful to use a subscript to denote SU groups as well.

W hen working with these groups one often encounters elds transform ing as symm etric and antisym m etric two-index tensors. To denote them we also use lines but we put circles with their cubic anom aly coe cient on the lines. The cubic anom aly is su ciently unique to distinguish alm ost all tensor representations. In those cases where it is not su cient (for example Sp and SO gauge groups with only (pseudo) real representations where these indices all vanish) the Young tableaux m ay be used instead to denote the representation. This enables one to quickly calculate the cubic anom alies associated with any of the non-abelian groups in the diagram. For example,

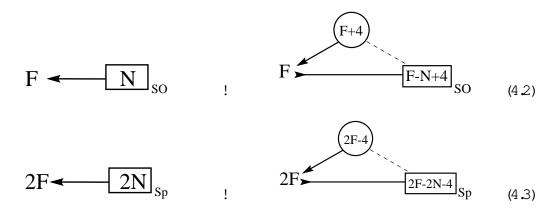
 $<sup>^{2}</sup>$  In our convention, Sp(2N) is the group whose fundam ental representation is 2N dimensional. In the literature, this group is sometimes referred to as Sp(N).

a eld transform ing as an antisym metric two index tensor under a gauged SU (N + 4) would be

$$N \longrightarrow N+4$$
 (4.1)

To retain the connection between superpotential terms and closed loops in more complicated models is di cult. One possibility is to introduce an extra bit of notation for higher dimension representations. Every time a meson which is a higher dimension representation of a global group is generated by a duality transformation a dotted line may be included linking it to the gauge group that conned its constituents. The dotted line now closes a cycle indicating a superpotential term involving the meson and the other elds in the loop, though the precise form of the superpotential term is not explicit from the diagram. It may be necessary to keep track of the superpotential separately.

In this notation, the duals for SO and Sp gauge theories with fundam entals [9], respectively, are given by



A cknow ledgm ents

W e would like to thank A.C ohen and D.K aplan for helpful discussions, and C.C saki and W. Skiba for comments on the manuscript. We also thank the A spen Center for Theoretical Physics where this work was initiated. This work was supported in part by the Department of Energy under contracts # DE-FG 02-91ER 40676, # DE-FG 02-91ERU 3075 and # DE-AC 02-76ER 03069 and by the National Science Foundation grant # PHY 89-04035.

## A Tables for the SU (N) SU (M) M odel

In this appendix, we give tables of representations and superpotentials for the m odel given in section 2.2. We denote elds that have been \dualized" once by a tilde, and elds that have been dualized i times by an upper index <sup>(i)</sup>. A fter each duality step we list the full particle content and superpotentials including all elds, followed by the superpotential obtained by integrating out the massive elds.

Field	SU (N)	SU (M)	SU (F)	SU (M + F)	SU (N)
a	1		1	1	
b			1	1	1
С		1	1		1
d		1		1	1

W = 0

(A.1)

(A 2)

Field	SU (N)	SU(NM)	SU (F)	SU (M + F)	SU (N)
â	1		1	1	
b			1	1	1
С		1	1		1
d		1		1	1
m		1	1	1	

W = m ab

(A.4)

(A.5)

(A. .3)

Field	SU (F)	SU(NM)	SU (F)	SU (M + F)	SU (N)	
a	1		1	1		
b <sup>(2)</sup>		Ē	1	1	1	
Q		1	1		1	
đ		1		1	1	
m		1	1	1		
$n_1$	1		1	1		
n <sub>2</sub>	1	1	1			
n <sub>3</sub>	1	1			1	
n <sub>4</sub>	1			1	1	

$$W = n_1 a + n_1 b^{(2)} m + n_2 m + n_3 c d + n_4 d b^{(2)}$$

$$n_2 m_1 + n_3 cd + n_4 db^{(2)}$$
 (A.6)

!

Field	SU (M)	SU (N)	SU(F)	SU (M + F)	SU (N)	
b <sup>(5)</sup>			1	1	1	
c <sup>(2)</sup>		1	1		1	
m <sup>(2)</sup>		1	1	1		
n <sub>3</sub>	1	1			1	(A .11)
n <sub>4</sub> <sup>(2)</sup>	1			1	1	
¢⊉	1		1		1	
r1	1	1			1	
r <sub>2</sub>		1	1		1	
	$W = r_1 r_2$	$r_{13} + r_2 c^{(2)}$	+ $r_1 n_4^{(2)} q$	$z_2 + r_2 b^{(5)} q_2$	! 0	(A .12)

$W = q_1 n_2 + q_2 n_3 n_4 + q_1 c^{(2)} m^{(2)} + q_2 b^{(4)} c^{(2)}$	! $q_2 n_3 n_4 + q_2 b^{(4)} c^{(2)}$ (A 10)
---	--

Field	SU (M )	SU(F + M N)	SU (F)	SU (M + F)	SU (N)
b <sup>(4)</sup>			1	1	1
c <sup>(2)</sup>		1	1		1
m <sup>(2)</sup>		1	1	1	
n <sub>2</sub>	1	1	1		
n <sub>3</sub>	1	1			1
$n_4$	1			1	1
$q_{l}$	1	1	1		
$q_2$	1		1		1

(A.9)

Field	SU(F)	SU (F + M N)	SU(F)	SU (M + F)	SU (N)		
b <sup>(3)</sup>		Ē	1	1	1		
c		1	1		1		
đ		1		1	1		
m		1	1	1		(A.7)	
n <sub>2</sub>	1	1	1				
n <sub>3</sub>	1	1			1		
$r_4$	1			1	1		
р		1		1	1		
W	$W = pd + n_2 m + n_3 ed + pb^{(3)} n_4 \qquad ! \qquad n_2 m + n_3 eb^{(3)} n_4 \qquad (A + B)^{(3)} n_4 \qquad (A + B)^{(3)$						

18

#### References

- [1] N. Seiberg, Nucl. Phys. B 435, 129 (1995), hep-th/9411149.
- [2] E. Poppitz, Y. Shadmi, and S. Trivedi, EFI-96-24, hep-th/9606184; M. Luty, M. Schmaltz, and J. Teming, UM D-PP-96-71, hep-th/9603034; P. Pouliot, RU-95-66, hep-th/9510148; K. Intriligator, R. Leigh, and M. Strassler, RU-95-38, hep-th/9506148; C. Csaki, L. Randall, W. Skiba, R. Leigh, M II - CTP-2543, hepth/9607021.
- [3] E. Poppitz, Y. Shadmi, and S. Trivedi, EFI-96-15, hep-th/9605113.
- [4] H.Georgi, Nucl. Phys. B 266, 274 (1986).
- [5] R S. Chivukula and H. Georgi, Phys. Lett. B 188 (1987) 1987; R S. Chivukula, H. Georgi, and L. Randall, Nucl. Phys. B 292 (1987) 93; H. Georgi, Nucl. phys. B 416 (1994) 699; L. Randall, Nucl. Phys. B 403 (1993) 122; S F. K ing, Phys. Rev.D 45 (1992) 990; T. Appelquist and N. Evans, Phys. Rev.D 53 (1996) 2789, hep-ph/9509270.
- [6] N. Seiberg, Phys. Rev. D 49, 6857 (1994), hep-th/9402044.
- [7] I.A eck, M.D ine, and N. Seiberg, Nucl. Phys. B 241, 493 (1984); Nucl. Phys. B 256, 557 (1985).
- [8] T.Banks and A.Zaks, Nucl. Phys. B 196, 189 (1982).
- [9] K. Intriligator and N. Seiberg, Nucl. Phys. B 444, 125 (1995), hep-th/9503179;
   K. Intriligator and P. Pouliot, Phys. Lett. 353B, 471 (1995), hep-th/9505006.