Comment on 4D Lorentz invariance violations in the brane-world

H orace Stoica Laboratory for Nuclear Studies C omell University, Ithaca, NY 14853 e-mail: fhs3@mail.hs.comell.edu (N ovem ber 28, 2021)

# Abstract

The brane-world scenario o ers the possibility for signals to travel outside our visible universe and reenter it. We nd the condition for a signal emitted from the brane to return to the brane. We study the propagation of such signals and show that, as seen by a 4D observer, these signals arrive earlier than light traveling along the brane. We also study the horizon problem and nd that, while the bulk signals can travel far enough to hom ogenize the visible universe, it is unlikely that they have a signi cant e ect since they are redshifted in the gravitational eld of the bulk black hole.

## I. IN TRODUCTION

The brane-world scenario o erspossible solutions to the hierarchy problem [1] and it predicts new e ects, like modi cations of Newton's force law at short distances [2], modi cations of the cosm obgical evolution at early times  $\beta\{8\}$  and the existence of \faster-than-light" gravitational signals [9{13]. The last e ect is due to the fact that, while the Standard M odel elds (namely the photons) are con ned to live only inside the brane world-volum e, gravity can see the whole higher-dimensional space-time. Consequently, a \shorter" path that leaves the brane, propagates through the bulk, and re-enters the brane later may exist for gravitons.

This e ect was pointed out in Ref. [14], where the authors argued that all points in the visible universe can be connected in an arbitrarily short amount of time. The e ect was also used in Ref. [15] to give a solution to the horizon problem without using in ation. In Ref. [16] the author argues that how ever, closed time-like curves do not form, and therefore causality is maintained. The causal structure and the horizon problem in the absence of in ation are also studied in Ref. [17], and the holographic interpretation of the Lorentz invariance violations is given in Ref. [18].

Since the 5D space-time is usually chosen to be AdS-Schwarzschild (AdSS) or AdS-Reissner-Nordstrom (AdS-RN) in order to localize gravity and reproduce Newton's law in the brane, the 5D metric has the general form of Ref. [19]:

$$ds^{2} = f(r) dt^{2} + r^{2} d_{k}^{2} + \frac{dr^{2}}{f(r)}$$
(1)

The 4D universe is seen as a 3-brane moving through this background. Since there is no preferred orientation of the brane, there is no reason to expect Lorentz invariance on the brane. The problem is addressed in R ef. [20]. The proper time of a 4D observer (as a function of the 5th dimension) changes di erently than the scale factor of the space coordinates. Consequently, the elective speed of light changes as a function of the position along the 5th dimension, and it is possible that, in a given coordinate time interval, a gravitational wave signal traveling outside our visible universe will move over larger distances than light wave signals traveling inside the visible universe. The same election along the standard model particles if they are assumed to be localized modes of bulk leds, the particles being allowed to tunnel" into the bulk (see R ef. [9,21]).

In Ref. [12] the authors use the more general AdS-RN bulk and they consider only at 3-dimensional spatial slices of the visible universe. Additionally they impose the existence of an event horizon in the bulk, and these constraints require the existence of exotic matter on the brane.

In the present work we discuss the conditions under which the geodesics will return to the brane and we estim ate the relative advance of the gravitational signal with respect to the light signal traveling along the brane. We will consider more generic situations, without constraining the curvature to be zero, but assume that the cosm ic scale factor of the universe is large at present. The static and the expanding cases will be treated separately since we will see that we cannot take the lim it H ! 0 in the expanding case. The analysis of the 5D null geodesics is essentially that of R ef. [13], (see R ef. [17] for a m one com plete analysis including time-like and space-like geodesics) but in addition we explicitly impose the condition that the geodesics return to the brane. Only then such apparent Lorentz invariance violations can be detected by a brane observer. We also use the analogy with the bending of light in 4D Schwarzschild spacetime, to study the bending of \gravitational rays" around the bulk black hole. Since an expanding universe is not described by a M inkowskim etric, therefore, Lorenz invariance is already broken by the expansion of the universe. We should rather call such e ects \causality violations". However, as explained in Ref. [9], the 4D e ective action for a eld that can propagate through the bulk is not Lorentz invariant, so we call such e ects Lorentz invariance violations.

W e also address the question whether such apparently superlum inal signals can solve the horizon problem in the absence of in ation.

We nd that for both the static and the expanding universes the gravitational wave traveling through the bulk reaches a brane observer before a light wave emitted from the same source as the gravitational wave, but traveling along the brane. A loo if our brane separates two di erent A dSS spaces, there will be two di erent gravitational waves traveling through the two bulks, each reaching a brane observer at di erent times, both before a light wave traveling along the brane. Regarding the horizon problem, we nd that it is possible for the bulk signals to travel far enough to hom ogenize the universe we see today. However, the signals are redshifted by the gravitational eld of the bulk black hole, and it is unlikely that they will carry enough energy back to the brane to have a signi cant e ect on hom ogenizing the universe.

#### II.BULK NULL GEODESICS

#### A.Validity of the light-ray approxim ation

The light-ray approximation used to calculate the advance of the bulk gravitational waves with respect to the electrom agnetic signal traveling along the brane is valid only if the wavelength of the graviton is much smaller than the curvature radius of the AdSS  $bulk^1$ :

1=1. If the wavelength is comparable or larger than the the AdSS curvature radius, then we should study uctuations around the AdSS background, describing the propagation of a gravitational wave. The elective 4D cosm ological constant is given by:

$$_{\text{eff}} = \frac{\frac{2}{\text{brane}}}{4} \frac{1}{1^2}$$
(2)

If the brane tension is of the order of 1 TeV then the bulk cosm ological constant must be of the same order of magnitude in order to give the small observed 4D cosm ological constant. Consequently the calculation of the advance of the gravitational signal is valid only for gravitons with energies of the order of 1 TeV, in possible to observe with LIGO.

## B.G eodesic equations

We study the propagation of a signal through the AdSS bulk, with the aim to nd which geodesics will have the brane and re-intersect it. For simplicity we rst study the stationary brane: the position of the brane along the 5th dimension simultaneously satis es H  $(r_b) = 0$  and H- $(r_b) = 0$  (see appendix A). We use the setup of Ref. [9] in which the brane separates two (not necessarily identical) AdSS spaces described by the metric Eq.(1). The function f (r) has the general form of Ref. [19]<sup>2</sup>

$$f(r) = k + \frac{r^2}{l^2} + \frac{r^2}{r^2}$$
 (3)

W e will see that the existence of Killing vectors makes (at least for the moment) the explicit form of f (r) irrelevant.

We are interested in nding the null geodesics of the AdSS space-time. We will allow only 3 coordinates to change, namely, t, r and . Depending on the curvature of the 3D spatial sections, this metric is of one of the following three form s:

$$d_{k}^{2} = d^{2} + h() d^{2} + \sin^{2} d^{2}$$

$$\stackrel{8}{\gtrless} \sin^{2}() k = +1$$

$$h() = \stackrel{2}{\swarrow} k = 0$$

$$\stackrel{3}{\gtrless} \sinh^{2}() k = -1$$
(4)

<sup>&</sup>lt;sup>1</sup>I thank E.E.F lanagan for pointing out the lim its of the approximation.

<sup>&</sup>lt;sup>2</sup> As already mentioned, other authors [12,22] use the more general AdS-RN space time for which the function f (r) has one extra term : f (r) =  $k + \frac{r^2}{r^2} = \frac{Q^2}{r^4}$ 

Since we keep and constant, the explicit form of h () is irrelevant. W ith this restriction the metric for which we want to nd the geodesics is:

$$ds^{2} = f(r) dt^{2} + r^{2} d^{2} + \frac{dr^{2}}{f(r)}$$
(5)

W e notice that, up to specifying the explicit form of f(r), this metric is identical with the 4D Schwarzschild metric with the restriction d = 0.

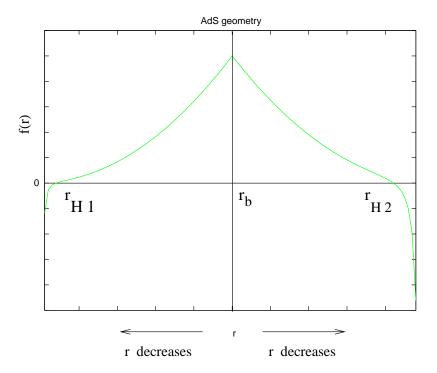


FIG .1 The picture shows the warp factor as a function of the radial coordinate. The brane is a dom ain wallplaced at  $r_b$ , separating two (generically di erent) AdSS spaces with horizons at  $r_{\rm H~1}$  and  $r_{\rm H~2}$ , so signals can travel outside the brane through either space.

W e could now proceed by writing the geodesic equations,

$$\frac{\partial^2 x}{\partial^2} + \frac{\partial x}{\partial^2} \frac{\partial x}{\partial^2} = 0$$
(6)

but we can use the fact that ctitious space-time described by the metric (5) possesses the Killing vector elds:  $\frac{\theta}{\theta t}$ ,  $\frac{\theta}{\theta}$ . We obtain two prime integrals:

$$\frac{\frac{\theta}{\theta t}}{\frac{\theta}{\theta t}} = \frac{\frac{\theta}{\theta} x}{\frac{\theta}{\theta}} = \frac{\theta}{\theta} = \frac{\theta}{\theta} = \frac{\theta}{\theta}$$
(7)

$$\frac{\theta}{\theta} \qquad \frac{\theta x}{\theta} \qquad g = \text{const:} ! \quad r^2 \frac{\theta r}{\theta} = P$$
(8)

One may argue that the original metric does not possess the Killing vector eld  $\frac{d}{d}$ , but the same results can be obtained by integrating the geodesic equations. The geodesic equations for the t and coordinates are:

$$\frac{d^{2}t}{d^{2}} + \frac{1}{f(r)}\frac{\partial f(r)}{\partial r}\frac{\partial t}{\partial \theta}\frac{\partial r}{\partial \theta} = 0$$
(9)

$$\frac{d^2}{d^2} + \frac{2}{r \theta} \frac{\theta r}{\theta} \frac{\theta}{\theta} = 0$$
(10)

They can be written in the form :

$$\frac{1}{r^2} \frac{\theta}{\theta} r^2 \frac{\theta}{\theta} = 0 = r^2 \frac{\theta}{\theta} = 0 = r^2 \frac{\theta}{\theta} = 0 = 0$$
(11)

$$\frac{1}{f(r)}\frac{\theta}{\theta} f(r)\frac{\theta t}{\theta} = 0 = f(r)\frac{\theta t}{\theta} = const:$$
(12)

which coincides with the previous result. Using these two prime integrals and the fact that the tangent vector to the geodesic is a null vector:

$$f(r) \frac{\theta t}{\theta} + r^{2} d \frac{\theta}{\theta} + \frac{r^{2}}{f(r)} \frac{\theta}{\theta} = 0$$
(13)

we obtain the following prime integrals that allow us to discuss the properties of the geodesics.

$$\frac{\partial t}{\partial t} = \frac{E}{f(r)}$$
(14)

$$\frac{\theta}{\theta} = \frac{P}{r^2}$$
(15)

$$\frac{\theta r}{\theta} = E - 1 - \frac{P^2}{E^2} \frac{f(r)}{r^2}$$
(16)

U sing the analogy with the bending of light calculations, in FIG 2 we represent as an angular variable. Since in the present setup (see Ref. [9]) the coordinate r decreases on either side of the brane, we are only interested in geodesics that are contained in the space delimited by the brane and the horizon, as illustrated in FIG 1.

We can now proceed to analyze the propagation of the bulk null signals and nd out how they are perceived by a brane observer. More precisely we want to nd which geodesics can start on the brane, travel through the bulk, and re-intersect the brane. Then we nd the separation of the two events (em ission, re-entry) as seen by a brane observer.

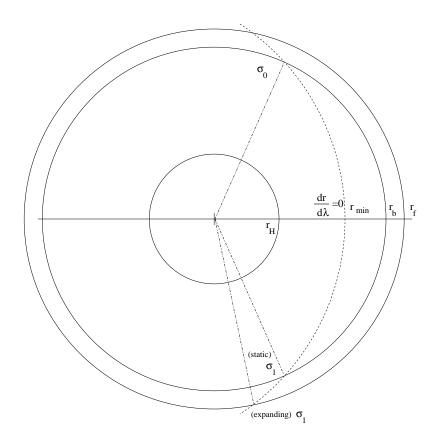


FIG 2 The brane is located at  $r = r_b$  for the static case, or moves from  $r_b$  to  $r_f$  in the expanding case. The geodesics that re-intersect the brane must satisfy the condition  $r_H < r_m$  in,  $r_H$  being the radius of the AdSS horizon, and  $r_m$  in the location of the turning point.

## III. BRANE RE-INTERSECTING GEODESICS

We now want to nd those geodesics that will be emitted from the brane, travel through the bulk and re-intersect the brane. Since the r coordinate decreases on both sides of the brane, the geodesics will rst m ove toward decreasing r so in Eq.(16) we have to choose the  $\-$ " sign. The brane is either located at a xed r, or m oving toward larger r (corresponding to an expanding universe), so in order for the geodesics to re-intersect the brane they have to reach a turning point after which they m ove toward increasing r. The m ovem ent toward increasing r corresponds to the  $\+$  " sign in Eq.(16) so in order to switch between the initial  $\-$ " sign to the  $\+$  " sign, @r=@ m ust be zero at the turning point. M oreover, the turning point m ust be outside the horizon of the bulk black hole, since it will take null signals an in nite coordinate time to reach the horizon, so these signals do not re-intersect the brane.

We will study the zeroes of the function: F (r) = 1  $\frac{P^2}{E^2} \frac{f(r)}{r^2}$  since these zeroes give the location of the turning point of the bulk null geodesics. The equation becomes:

$$1 \quad \frac{P^2}{E^2} \quad \frac{1}{l^2} + \frac{k}{r^2} \quad \frac{1}{r^4} = 0 \tag{17}$$

First, the locations of the AdSS horizons are given by the zeroes of the function  $f(r) = k + r^2 = l^2$  =  $r^2$ . The solutions are:

$$\frac{1}{r_{\rm H}^2} = \frac{k}{2} \frac{q}{k^2 + 4\frac{1}{1^2}}$$
(18)

If such a horizon exists, the brane is located in the region where f (r) > 0. We can see the location of the zeroes of f (r) in FIG 3. Unless < 0 there is only one horizon corresponding to the \+ " solution (the \-" solution corresponds to  $r_{\rm H}^2$  < 0). The zeroes of F (r) are given by:

$$\frac{1}{r_{m in}^2} = \frac{k \frac{k^2 + 4 \frac{1}{l^2} \frac{E^2}{P^2}}{2}}{2}$$
(19)

Wewill now discuss each signature of and k. All cases are illustrated in FIG 3.

> 0;k > 0 In this case there is only one horizon corresponding to the \+ " solution. Depending on the value of P<sup>2</sup>=E<sup>2</sup>, F (r) can have two zeros outside the horizon, in which case the geodesic corresponding to the particular value of P<sup>2</sup>=E<sup>2</sup> will return at the outer one (the \+ " solution). If the two zeroes merge we will see that the corresponding geodesic will not return to the brane. There will also be geodesics that do not return to the brane, because for small enough P<sup>2</sup>=E<sup>2</sup>, F (r) will have no zeroes. F (r) will have no zeroes if it is positive at its minimum. This gives the condition:  $P^{2}=E^{2}$  1= (1=1 + k<sup>2</sup>=4)

> 0;k < 0 There is one horizon corresponding to the \+ " solution. The geodesics either have no turning point, or are not emitted at all. We can indicate of P<sup>2</sup>=E<sup>2</sup> such that F (r) has a zero, but if  $r_{m in}$  satisfies the condition,  $r_{H} < r_{m in} < r_{b}$ , then F (r) will be negative at  $r_{b}$ , meaning that the geodesics corresponding to the values of P<sup>2</sup>=E<sup>2</sup> do not intersect the brane at all.

< 0; k > 0 There is no horizon in this case, only a naked singularity at r = 0. In this case all geodesics will have a turning point.

< 0; k < 0 D epending on the values of , k and l, there can be two horizons, one horizon, or no horizon. Let us look at the solution Eq.(18) and rewrite it in terms of the absolute values of and k.

$$\frac{1}{r_{\rm H}^2} = \frac{\frac{j_{\rm Kj}}{k^2} + \frac{q_{\rm L}^2}{4_{\rm L^2}^2}}{2}$$
(20)

Solutions exist only if  $j = k^2 l^2 = 4$ . Strict inequality corresponds to the existence of two horizons, only the outer one (the + " solution) being of interest to us.

- { If  $j > k^2 l^2=4$ , there is a naked singularity at r = 0 and all the geodesics will have a turning point.
- { If  $j j = k^2 l^2 = 4$  the two horizons merge and are located at  $r_H = \frac{q}{2j j = kj}$ . If 1 ( $P^2 = E^2$ ) 1=1<sup>2</sup> 0, there will be one turning point located behind the horizon, so no geodesic returns. If 1 ( $P^2 = E^2$ ) 1=1<sup>2</sup> < 0 there will be two turning points, one outside and one inside the horizon. However, if we have  $r_H < r_{m in}$ , then F ( $r_b$ ) < 0, so the corresponding geodesics do not intersect the brane at all.

{ If  $j < k^2 l^2 = 4$  there will be two horizons. F (r) will have one or two zeros, depending on the value of  $P^2 = E^2$ . For r! = 0, F(r) is dominated by  $(\mathbb{P}^2 = \mathbb{E}^2)$  (j j=r<sup>4</sup>)  $(P^2=E^2)$  1=1<sup>2</sup> which can be positive or which is negative, and for r! 1 by 1 negative. The function has an extrem um at  $r^2 = 2j = kj$ . The second derivative  $(P^2=E^2)$   $k_j^3=j_j^2$ , so the extrem um evaluated at the extrem um is equal to  $(\mathbb{P}^2 = \mathbb{E}^2) = 1 = 1^2 > 0$  the geodesics will not is a maximum. We thus nd: If 1 return to the brane since the turning point is located behind the outer horizon.  $(P^2=E^2)$  1=1<sup>2</sup> < 0, depending on the value of  $P^2=E^2$ , there will be two If 1 turning points, one turning point, or no turning points depending on whether  $(P^2 = E^2)$  (1=1<sup>2</sup>)  $k^2=4$  j j is positive, zero, or negative. If there is only one 1 turning point, then the maximum of F (r) is equal to zero, so F ( $r_{\rm b}$ ) < 0: the corresponding geodesic does not intersect the brane. If there are two turning points, one can be outside the horizon, but if  $r_{m in}$  of the outer turning point satis es  $r_{H} < r_{m in} < r_{b}$ , then F  $(r_{b}) < 0$  so the corresponding geodesic does not intersect the brane at all.

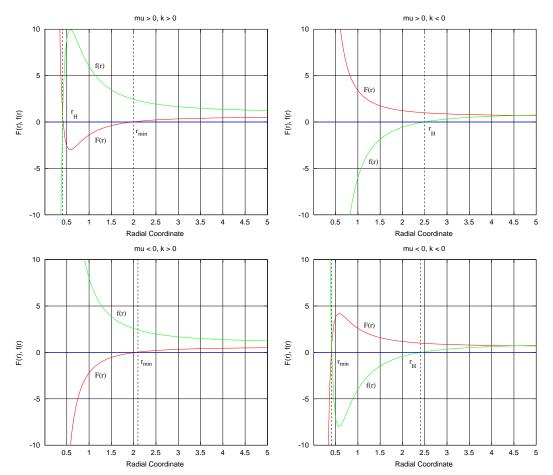


FIG 3 The positions of the horizons are given by the zeros of f(r), and the positions of the turning points by the zeros of F(r). Their locations are marked by vertical dashed lines. The functions f(r) and F(r) are plotted for all possible signatures of and k.

#### IV.STATIC BRANE

W e will now assume that the function F (r) has a zero close to  $r_b$ , such that:

$$\frac{\mathbf{j}\mathbf{r}_{b}}{\mathbf{r}_{b}} = \frac{\mathbf{r}_{m \text{ in }}\mathbf{j}}{\mathbf{r}_{b}} = 1$$
(21)

In this case we will expand the function F (r) around this zero:

F (r) = [F (r<sub>m in</sub>) = 0] + 
$$\frac{dF}{dr}_{r=r_{m in}}$$
 r +  $\frac{1}{2} \frac{d^2 F}{dr^2}_{r=r_{m in}}$  (r)<sup>2</sup> + 0 r<sup>3</sup> (22)

Using the equations Eq.(14, 15, 16) we can eliminate the a ne parameter and obtain:

$$dt = \frac{dr}{f(r) + \frac{q}{F(r)}}; d = \frac{P}{E} \frac{dr}{q + \frac{dr}{F(r)}}$$
(23)

Writing  $r = r_{m in} + r$  the coordinate time and distance it takes a signal to leave and re-entry the brane is given by the sum of two integrals:

$$t; = \int_{r_{b}}^{Z} \int_{r_{m in}}^{r_{m in}} dt; + \int_{r_{m in}}^{Z} dt; \qquad (24)$$

Since we chose the brane to be static,  $r_f = r_b$ :

$$t = 2 \int_{0}^{Z_{r_{b}} r_{m in}} \frac{d(r)}{f(r_{m in} + r)} \frac{f(r_{m in} + r)}{F(r_{m in} + r)}$$
(25)

$$= 2 \frac{P}{E} \sum_{0}^{Z} \frac{r_{b} r_{m in}}{(r_{m in} + r)^{2}} \frac{d(r)}{F(r_{m in} + r)}$$
(26)

Substituting in the above equations the series expansion Eq.(22) we observe that the integrals are convergent if  $\frac{dF}{dr}_{r=r_{m in}} \notin 0$ , but are divergent if  $\frac{dF}{dr}_{r=r_{m in}} = 0$ . In this case it will take an in nite time for the signals to return (see appendix B). For the case  $\frac{dF}{dr}_{r=r_{m in}} \notin 0$  we see from Eq.(16) that F (r) is positive between  $r_{m in}$  and  $r_{b}$  and since F ( $r_{m in}$ ) = 0 we must have  $\frac{dF}{dr}_{r=r_{m in}} > 0$ . The function f (r) has zeroes only at the location of the AdSS horizons, so f ( $r_{m in}$ ) > 0 W e can now use the expansion Eq.(22) and keep only the leading order term when calculating t and .

$$t = 2 \int_{0}^{Z} \frac{r_{b} r_{m in}}{f(r_{m in})} \frac{d(r)}{F^{0}(r_{m in})} = \frac{4^{p} \frac{r_{b}}{r_{b}} \frac{r_{m in}}{r_{m in}}}{f(r_{m in})}$$
(27)

$$= 2 \frac{P}{E} \frac{\sum_{r_{b}} r_{m in}}{0} \frac{d(r)}{(r_{m in})^{2}} \frac{\frac{d(r)}{F^{0}(r_{m in})}}{F^{0}(r_{m in})} = \frac{4P}{E} \frac{4P}{(r_{m in})^{2}} \frac{4P}{F^{0}(r_{m in})}$$
(28)

The induced metric on the brane will be:

$$ds_{b}^{2} = f(r_{b}) dt^{2} + r_{b}^{2} d^{2}$$
(29)

Notice that we kept the bulk coordinates to express distances on the brane, even though they are not the natural coordinates for the brane observer, since it will be easier to nd the separation of the emission and the re-entry. The coe cients of the metric are constant, consequently the separation of the emission and re-entry will be:

$$s^{2} = f(r_{b}) t^{2} + r_{b}^{2}$$
<sup>2</sup> (30)

Using the above results for t and we want to nd whether s  $^2 > 0$  or s $^2 < 0$ . For calculational convenience we will work with the ratio s $^2=r_b^2$   $^2$ .

$$\frac{s^{2}}{r_{b}^{2}} = 1 \frac{f(r_{b})}{r_{b}^{2}} \frac{t}{r_{b}^{2}}^{2} = 1 \frac{f(r_{b})}{r_{b}^{2}} \frac{\frac{f(r_{b})}{r_{b}^{2}} \frac{f(r_{b})}{r_{b}^{2}} \frac{\frac{p^{1}}{f(r_{m in})^{2}} \frac{p^{1}}{F^{0}(r_{m in})}^{2}}{\frac{p}{E} \frac{p}{(r_{m in})^{2}} \frac{p^{1}}{F^{0}(r_{m in})}^{2}} = 1 \frac{f(r_{b})}{r_{b}^{2}} \frac{F^{2}}{P^{2}} \frac{r_{m in}^{4}}{f^{2}(r_{m in})}$$
(31)

W e use the fact that

$$F(\mathbf{r}_{m \text{ in}}) = 1 \qquad \frac{P^2}{E^2} \frac{f(\mathbf{r}_{m \text{ in}})}{\mathbf{r}_{m \text{ in}}^2} = 0 =) \qquad \frac{\mathbf{r}_{m \text{ in}}^2}{f(\mathbf{r}_{m \text{ in}})} = \frac{P^2}{E^2}$$
(32)

to obtain:

$$\frac{s^{2}}{r_{b}^{2}} = 1 \quad \frac{f(r_{b})}{r_{b}^{2}} \frac{E^{2}}{P^{2}} \frac{P^{4}}{E^{4}} = 1 \quad \frac{f(r_{b})}{r_{b}^{2}} \frac{P^{2}}{E^{2}} = F(r_{b}) > 0$$
(33)

We obtained that  $s^2 > 0$ , consequently the brane observer will see the two events as spatially separated, so the bulk signal travels faster than light on the brane.

We now try to express the ratio  $\frac{s^2}{r_b^2}$  in terms of the scale factor of the visible universe,  $r_b$ , and the physical distance separating the two events as seen by a brane observer. Using the solution (28), and expressing P<sup>2</sup>=E<sup>2</sup> in terms of  $r_{m in}$ , we obtain:

$$= \frac{4^{p} \overline{r_{b} r_{m in}}}{r_{m in}} \frac{4^{p} \overline{r_{b} r_{m in}}}{\frac{2f(r_{m in})}{r_{m in}}} f^{0}(r_{m in})$$
(34)

We see that we can now express  $r_{m in}$  in term s of  $r_{b}$ , so we can express the relative advance of the gravitational signal in terms of the physical separation of the emission and re-entry points on the brane,  $r_{b}$ , and the parameters of the AdSS bulk, namely, k, l and . Using Eq.(33) and the fact that F ( $r_{m in}$ ) = 0, we obtain:

$$\frac{s^{2}}{r_{b}^{2}} = F^{0}(r_{m in})(r_{b} r_{m in}) + O(r_{b} r_{m in})^{2}$$
(35)

Now we can further use the fact that  $r_b = r_{m in}$  is a small quantity and write:

$$F^{0}(\mathbf{r}_{m in}) = F^{0}(\mathbf{r}_{b}) + F^{0}(\mathbf{r}_{b}) (\mathbf{r}_{b} - \mathbf{r}_{m in}) + O (\mathbf{r}_{b} - \mathbf{r}_{m in})^{2}$$
(36)

so we obtain (up to corrections of order 0  $(r_b - r_{min})^2$ )

$$\frac{s^{2}}{r_{b}^{2}} = F^{0}(r_{b})(r_{b} - r_{m in}) = \frac{2}{r_{b}} = \frac{f^{0}(r_{b})}{f(r_{b})}!(r_{b} - r_{m in})$$
(37)

We now use Eq.(34) and again the fact that  $r_{b} = r_{m in}$  is a sm all quantity:

$$= \frac{4^{p} \overline{r_{b}} + \frac{r_{m in}}{r_{m in}}}{r_{m in} f(r_{m in}) + \frac{2}{r_{m in}} + \frac{f^{0}(r_{m in})}{f(r_{m in})}} - \frac{4^{p} \overline{r_{b}} + \frac{r_{m in}}{r_{b}}}{r_{b} f(r_{b}) + \frac{2}{r_{b}} + \frac{f^{0}(r_{b})}{f(r_{b})}}$$
(38)

W e obtain:

$$r_{\rm b}$$
  $r_{\rm m in} = -\frac{2}{4} r_{\rm b}^2 f(r_{\rm b}) - \frac{2}{r_{\rm b}} - \frac{f^0(r_{\rm b})}{f(r_{\rm b})}^2$  (39)

and the nal form for the relative advance of the gravitational signal with respect to the light signal along the brane:

$$\frac{s^{2}}{r_{b}^{2}} = \frac{1}{16} f(r_{b}) + \frac{2}{r_{b}} + \frac{f^{0}(r_{b})}{f(r_{b})} + \frac{2}{2} (L)^{2}$$
(40)

where  $L = r_b$  is the physical separation between the emission and re-entry points of the gravitational signal.

### V.EXPANDING BRANE

We will now consider the case where the 4D Hubble constant is non-zero. We obtain a non-zero 4D Hubble constant by allowing the brane to move along the 5th dimension,  $r_b = r_b$  (t). We want to nd the proper time of an observer moving with the brane. We therefore choose an observer whose world-line is described by ; ; = const:. Following Ref. [13] we express the proper time of the brane in terms of the 5D coordinate time.

$$ds_{\text{brane}}^{2} = d^{2} = f(\mathbf{x}_{b}(t)) dt^{2} + \frac{dr_{b}^{2}}{f(\mathbf{x}_{b}(t))} = f(\mathbf{x}_{b}(t)) dt^{2} + \frac{\mathbf{x}_{b}^{2} d^{2}}{f(\mathbf{x}_{b}(t))}$$
(41)

where the dot represents the derivative taken with respect to the proper time of the brane

. The induced metric on the brane becomes:

$$ds_{brane}^{2} = d^{2} + r_{b}^{2} () d_{k}^{2}$$
(42)

so the Hubble constant seen by a brane observer is:  $H = \underline{n}_b = \underline{n}_b$ . We can now use Eq.(41) to express  $dr_b = dt$  as a function of  $H = \underline{n}_b = \underline{n}_b$ .

$$f(\mathbf{r}_{b}(\mathbf{t})) dt^{2} = d^{2} 1 + \frac{\mathbf{r}_{b}^{2}}{f(\mathbf{r}_{b}(\mathbf{t}))}^{!} = d^{2} 1 + \frac{H^{2}\mathbf{r}_{b}^{2}}{f(\mathbf{r}_{b}(\mathbf{t}))}^{!}$$
(43)

$$\frac{dr_{b}}{dt} = \frac{dr_{b}}{d}\frac{d}{dt} = \frac{r_{b}}{r_{b}}\frac{d}{t} = \frac{r_{b}}{r_{b}}\frac{\frac{f(r_{b})}{r_{b}}}{1 + \frac{H^{2}r_{b}^{2}}{f(r_{b})}} = H r_{b}\frac{v_{u}}{r_{b}}\frac{\frac{f(r_{b})}{r_{b}}}{1 + \frac{H^{2}r_{b}^{2}}{f(r_{b})}} = \frac{H r_{b}f(r_{b})}{\frac{f(r_{b}) + H^{2}r_{b}^{2}}}$$
(44)

We can now compare the movement of the brane with the movement of bulk null signals so that we can identify the signals that will re-entry the brane. For these signals, since the 4D metric is no longer time-independent, we will calculate the coordinate distance traveled by a null signal along the brane, and compare it with the coordinate distance along the brane traveled by the bulk signal.

$$brane null = \frac{Z_{r_{final}}}{r_{in itial}} \frac{d}{r_{b}} \left( \right) = \frac{Z_{r_{final}}}{r_{in itial}} \frac{dr_{b}}{H_{b}^{2}}$$
(45)

W e will assume that the Hubble constant is (approximately) a true constant, namely that  $r_b$  is su ciently large that between the emission and re-entry of the bulk signal the amount of brane expansion satis es the condition:

$$\frac{r_{\rm b}}{r_{\rm b}} = 1 \tag{46}$$

A loo for large  $r_b$  the function f (r) =  $k + \frac{r^2}{l^2} = \frac{r^2}{r^2}$  is dominated by the term proportional to  $r^2$ , so that for the motion of the brane we obtain the equation:

$$\frac{dr_{b}}{dt} = q \frac{H r_{b} f (r_{b})}{f (r_{b}) + H^{2} r_{b}^{2}} \qquad \frac{r \frac{H r_{b}^{3}}{1^{2}}}{H^{2} + \frac{1}{1^{2}} r_{b}^{2}} = \frac{p H r_{b}^{2}}{1 (1 + H^{2})^{2}}$$
(47)

The resulting equation for the evolution of the position of the brane is easy to integrate:

$$\frac{dr_{b}}{r_{b}^{2}} = \frac{H}{1} \frac{p}{1 + H^{2} l^{2}} = ) \quad \frac{1}{r_{0}} \quad \frac{1}{r_{f}} = \frac{H}{1} \frac{p}{1 + H^{2} l^{2}}$$
(48)

The equation of motion for null signals through the bulk is given by:

$$\frac{\mathrm{d}\mathbf{r}}{\mathrm{d}\mathbf{t}} = \mathbf{f} (\mathbf{r}) \frac{\mathbf{q}}{\mathbf{F}} (\mathbf{r}) \tag{49}$$

Initially r w ill decrease to  $r_{m in}$  (F ( $r_{m in}$ ) = 0), so we will have to use the \-" solution. A fler reaching  $r_{m in}$ , r w ill increase, so we will have to consider the \+ " solution. W e will continue to use the the expansion around  $r_{m in}$ , so we can use the previous result Eq.(27):

$$t = \frac{2^{p} \frac{r_{0}}{r_{0}} \frac{r_{m in}}{r_{m in}}}{f(r_{m in}) \frac{r_{0}}{F^{0}(r_{m in})} + \frac{2^{p} \frac{r_{f}}{r_{f}} \frac{r_{m in}}{r_{f}}}{f(r_{m in}) \frac{r_{0}}{F^{0}(r_{m in})}}$$
(50)

where  $r_f$  is the r-coordinate where the bulk signal re-enters the brane. The time coordinate for the re-entry of the bulk signal is the intersection of the trajectories described by the equations Eq.(47) and Eq.(49), having the initial conditions  $r_b$  (0) =  $r_0$  and r (0) =  $r_0$ . So we will set  $r_f$  to be the same in both Eq.(48) and Eq.(50) and solve for t. We use the fact that the relative increase in  $r_b$  is small to linearize Eq.(47).

$$\frac{1}{r_0} - \frac{1}{r_f} - \frac{r_f}{r_0^2} = \frac{H}{1} p \frac{t}{1 + H^2 l^2}$$
(51)

At the same time we rewrite Eq.(50) in the form :

$${}^{q} \frac{1}{r_{f}} \frac{r_{m in}}{r_{m in}} = \frac{f (r_{m in})^{q} \overline{F^{0} (r_{m in})} t}{2} \frac{p}{r_{0}} \frac{1}{r_{m in}}$$
(52)

so we obtain:

$$r_{f} \quad r_{\theta} = {}^{\theta} \frac{f(r_{m in})^{q} \overline{F^{0}(r_{m in})} t}{2} \quad p \frac{1}{r_{0}} \frac{1}{r_{m in}} A \quad (r_{\theta} \quad r_{m in}) = \frac{f(r_{m in})^{q} \overline{F^{0}(r_{m in})} t}{2} \quad \theta \frac{f(r_{m in})^{q} \overline{F^{0}(r_{m in})} t}{2} \quad p \frac{1}{r_{0}} \frac{1}{r_{m in}} A = r_{0}^{2} \frac{H}{1} \frac{P}{1 + H^{2} I^{2}}$$
(53)

so we obtain the re-entry time for the bulk signal:

$$t = \frac{4^{p} \frac{r_{0}}{r_{0}} \frac{r_{m in}}{F^{0}(r_{m in})} + \frac{4r_{0}^{2}H}{f^{2}(r_{m in})F^{0}(r_{m in}) \frac{1}{1 + H^{2}l^{2}}}$$
(54)

The solution can be seen in the picture below :

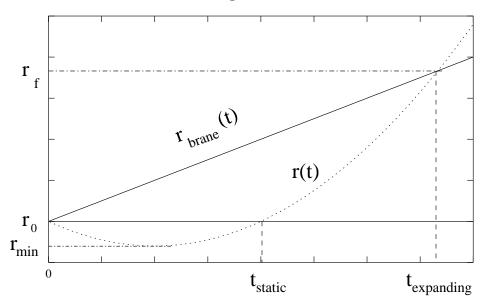


FIG 4 The intersection of the two trajectories r (t) and  $r_{brane}$  (t) is the re-entry time for the bulk signal. We observe that for H = 0 we reproduce the result from the static case.  $t_{static}$  and  $t_{expanding}$  are the re-entry times for the static and the expanding cases.

We now go back and calculate for the brane signal and for the bulk signal. A gain, we assume that H const: and that r is large so that the relative expansion of the brane is small,  $r_b=r_b$  1, and f (r)  $r^2=l^2$ . For the brane null signal we have:

$$_{\text{brane null}} = \frac{Z_{r_{f}}}{r_{0}} \frac{dr_{b}}{H r_{b}^{2}} = \frac{1}{H} \frac{1}{r_{0}} \frac{1}{r_{f}}^{2}$$
(55)

We use now Eq.(48) to obtain:

$$\text{brane null} = \frac{Z_{r_f}}{r_0} \frac{dr_b}{H r_b^2} = \frac{1}{H} \frac{1}{r_0} = \frac{1}{r_f} = \frac{1}{H} \frac{H}{1} \frac{p}{1 + H^2 l^2} = \frac{1}{P} \frac{1}{1 + H^2 l^2} \frac{1}{l} t \qquad (56)$$

For the bulk null signal we have:

$${}_{\text{bulk null}} = \frac{P}{E} \frac{\sum_{r_{\text{min}}} \frac{d(r)}{(r_{\text{min}})^2} \frac{d(r)}{F^0(r_{\text{min}})} - r}{(r_{\text{min}})^2 + \frac{P}{E}} \frac{\sum_{r_{\text{min}}} \frac{d(r)}{(r_{\text{min}})^2} \frac{d(r)}{F^0(r_{\text{min}})} - r}{(r_{\text{min}})^2 + \frac{P}{E}} \frac{\frac{d(r)}{(r_{\text{min}})^2} \frac{d(r)}{F^0(r_{\text{min}})} - r}{(r_{\text{min}})^2 + \frac{P}{E}} \frac{d(r)}{(r_{\text{min}})^2} \frac{d(r)}{(r_{\text{min}})^2} \frac{d(r)}{F^0(r_{\text{min}})} - r}{(r_{\text{min}})^2 + \frac{P}{E}} \frac{d(r)}{(r_{\text{min}})^2} \frac{d(r)}{(r_{\text{min}})$$

Using the fact that  $P^2=E^2 = (r_{m in})^2 = f(r_{m in})$ , and the approximation  $f(r) = r^2 = l^2$  we obtain:

$$_{\text{bulk null}} = \frac{1}{1} t$$
 (58)

.\_ . .

C om paring this result with the one from Eq.(56) we obtain immediately that:

so the bulk signal will appear as superlum inal to the brane observer. We see now why we should consider the static and expanding brane cases separately; taking the lim it H ! 0 in Eq.(56) would give  $_{\text{brane null}} = _{\text{bulk null}}$ , but the lim it is meaningless since  $_{\text{brane null}}$  given by Eq.(56) naively diverges. We should take into account that as H ! 0 then  $r_{\rm f}$  !  $r_0$  and the combination 1=H (1= $r_0$  1= $r_{\rm f}$ ) is nite.

### VI.THE HORIZON PROBLEM

W e want to address the question whether the apparently superlum inal signals can solve the horizon problem in the absence of in ation. In ationary models assume that the universe starts in a radiation-dom inated phase during which it can become hom ogeneous, followed by the in ationary phase, when the com oving horizon, de ned as 1=H R (), shrinks by a factor of at least  $e^{55}$ . A fler the end of in ation, the com oving horizon increases again, but regions that were causally disconnected during in ation bok identical (on su ciently large scales) because they were in causal contact before the in ationary epoch.

In order for the bulk signals to hom ogenize the universe on com oving scales that become visible today, the signals should bridge distances much larger than the size of the horizon at the moment of emission. Moreover, we expect such signals to be emitted when the tem – perature was larger than 1T eV and re-enter the visible universe before the recombination epoch. The reason is that once structure (galaxy clusters) forms, such signals should have little e ect on hom ogenizing the universe, as the re-entry of a bulk signal should manifest itself as a sch of energy coming from the decay of an invisible particle. It is hard to imagine how such processes can generate a hom ogeneous universe without wiping out any structure already formed. Therefore we consider only signals emitted when T 1T eV and re-enter the universe the latest when T 0.2eV, corresponding to the recombination epoch.

However, when the tem perature is T 1 TeV the universe is radiation-dom inated and expands rapidly, and in our model the expansion is described by the movem ent of the brane

away from the bulk black hole. The signals are emitted from the brane close to the bulk black hole and will re-enter the brane farther away from it, so they are red-shifted in the gravitational eld of the bulk black hole. Moreover the signals are emitted from a moving brane, so we should take into account the additional Doppler shift.

We now address the question whether it is possible for bulk signals to travel far enough to hom ogenize the visible universe. In order to do so we analyze the travelof a signal moving at the speed of light along the brane. The signal was em itted when the tem perature was

1 TeV, and we want to d the comoving distance it travels until the present epoch. If there is no in ation, there are two relevant parts of the journey: In the distance the universe is radiation-dom inated, and after matter-radiation decoupling the universe becomes matter-dom inated. For the radiation-dom inated universe the energy density decreases with the expansion like  $1=R^4$  while for the matter-dom inated era  $1=R^3$ .

For a null signal traveling along the brane have:

$$ds^{2} = d^{2} + R^{2} () d^{2} = 0 =) d = \frac{d}{R} () = \frac{dR}{HR^{2}} ()$$
 (60)

The Hubble constant is given by:

$$H^{2} = \frac{8 G}{3} = \frac{1 = R^{4} ; \text{ radiation dom inated universe}}{1 = R^{3} ; \text{ m atter dom inated universe}}$$
(61)

so that we obtain the com oving distance traveled in term s of the scale factor of the universe (or redshift):

$$_{0} = \begin{cases} 8 & \frac{P \cdot R \cdot R_{0}}{R} \\ p \cdot \frac{R}{R} \cdot \frac{G}{P} \cdot \frac{R \cdot R_{0}}{R_{0}} \\ P \cdot \frac{R}{R} \cdot \frac{G}{R} \cdot \frac{R \cdot R_{0}}{R_{0}} \\ \frac{P \cdot R}{R} \cdot \frac{G}{R} \cdot \frac{R \cdot R_{0}}{R_{0}} \end{cases} ; m \text{ atter dom inated universe}$$
(62)

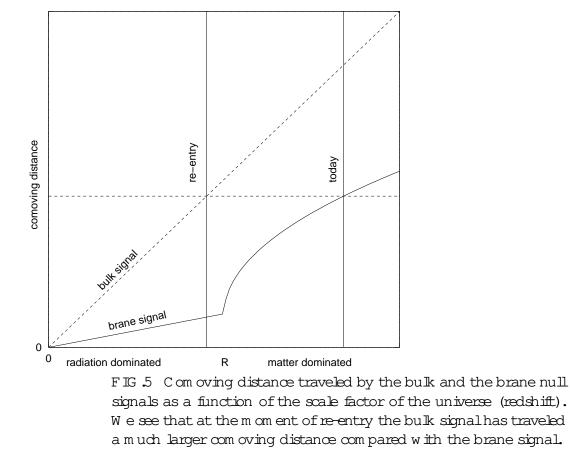
The decoupling of radiation from m atter occurs at a redshift of  $10^3$ , while the em ission of the signal occurs at a redshift of  $10^{16}$ , corresponding to a temperature of 1T eV. Therefore m ost of the com oving distance traveled by the null signal along the brane com es from the matter-dom inated era. At the same time, the bulk signal must travel at least the same com oving distance and re-enter the brane before decoupling, namely at a redshift >  $10^3$ . The equation describing the movem ent of the bulk signal is:

$$d = \frac{P}{E} \frac{dr}{F(r)}$$
(63)

and for large values of R the com oving distance traveled by the bulk signal is:

$$_{0} = \frac{R}{q} \frac{R}{\frac{E^{2}}{P^{2}} \frac{1}{1^{2}}}$$
(64)

W e see that for the radiation dom inated universe both com oving distances depend linearly on the scale factor, while for the matter-dom inated universe the bulk signal can travel \faster" than the signal traveling along the brane. We can always choose E = P such that the denom inator of Eq.(64) is small and the com oving distance traveled by the bulk signal exceeds the one traveled by the brane signal by a large factor. It is therefore possible for the bulk signal to travel the com oving distance required to hom ogenize the visible universe. However, we must still address the question whether the signal will deposit a sizable amount of energy on the brane upon re-entry.



### A.Red-shift of the bulk signal

In order to study the emission and re-entry of the signal we use the equation of motion of the brane and the equation of motion of the bulk signal:

$$\frac{\mathrm{d}\mathbf{r}_{\mathrm{b}}}{\mathrm{d}\mathbf{t}} = \frac{\mathrm{H} \mathbf{r}_{\mathrm{b}} \mathbf{f} (\mathbf{r}_{\mathrm{b}})}{\frac{\mathrm{f} (\mathbf{r}_{\mathrm{b}}) + \mathrm{H}^{2} \mathbf{r}_{\mathrm{b}}^{2}} ; \frac{\mathrm{d}\mathbf{r}}{\mathrm{d}\mathbf{t}} = \mathbf{f} (\mathbf{r})^{\mathrm{q}} \overline{\mathbf{F} (\mathbf{r})}$$
(65)

The signal is emitted when the brane is located at  $r_{em}$  and re-enters (it is absorbed) when the brane is located at  $r_{ab}$ . We integrate the above equations:

$$t_{ab} \quad t_{m} = \frac{Z_{r_{ab}}}{r_{em}} \frac{q}{f(r_{b}) + H^{2}r_{b}^{2}}{H(r_{b})} dr_{b}$$
(66)

$$t_{ab} \quad t_{m} = \frac{{}^{Z} {}^{r_{m in}}}{r_{em}} \frac{dr}{f(r) F(r)} + \frac{{}^{Z} {}^{r_{ab}}}{r_{m in} f(r) F(r)} \frac{dr}{q}$$
(67)

We now consider two signals emitted along the same trajectory at a short time interval one after the other, more precisely, at moments  $t_{em}$  and  $t_{em} + t_{em}$ . We want to nd the time

interval between the re-entry of the two signals, so we denote the re-entry m om ents by  $t_{ab}$  and  $t_{ab} + t_{ab}$ . We can use any one of Eq.(66,67), but we prefer Eq.(67) because the D oppler e ect m entioned before is readily visible.

$$(t_{ab} + t_{ab}) \quad (t_{em} + t_{em}) = \begin{pmatrix} Z & r_{m in} \\ r_{em} + r_{em} & \frac{dr}{f(r) F(r)} + \begin{pmatrix} Z & r_{ab} + r_{ab} \\ r_{ab} + r_{ab} & \frac{dr}{f(r) F(r)} \end{pmatrix}$$
(68)

Subtracting Eq.(67) from Eq.(68), we obtain:

$$t_{ab} \qquad t_{m} = \frac{r_{em}}{f(r_{em}) + r_{em}} + \frac{r_{ab}}{f(r_{ab}) + r_{ab}}$$
(69)

We can understand the meaning of the above equation by looking at FIG.(2). The induced metric on the brane is  $ds^2 = d^2 + R^2$  ()  $d^2$  and since the brane expands, in the 5D description it moves towards increasing R, i.e. away from the black hole. The signal is rst emitted towards the bulk black hole, and in the direction opposite to the movement of the brane. This results in the rst red-shift term in Eq.(68). When the signal re-enters the brane, both the brane and the signalm ove towards increasing R, which results in the second red-shift term.

We now want to relate  $t_{ab}$ ,  $t_{em}$  and  $r_{ab}$ ,  $r_{em}$  with the proper time of a brane observer. By doing so we get an estimate of the red-shift of the signal as seen by a brane observer. The coordinate time, t, and the proper time of a brane observer, , are related by:

$$dt = d \stackrel{V_{u}}{t} \frac{1}{f(r_{b})} 1 + \frac{H^{2}r_{b}^{2}}{f(r_{b})}$$
(70)

We can use the denition of the Hubble constant to relate  $r_{ab}$ ,  $r_{em}$ , with the proper time of a brane observer.

$$H = \frac{1}{R}\frac{dR}{d} = ) \quad r_{em} = H_{em} r_{em} \quad em \quad ; \quad r_{ab} = H_{ab}r_{ab} \quad ab \quad (71)$$

W e now use these results in Eq.(69) and obtain:

$$\frac{d_{ab}}{d_{em}} = \frac{r}{\frac{1}{\frac{1}{f(r_{em})}} \frac{1}{1 + \frac{H_{em}^2 r_{em}^2}{f(r_{em})}} + \frac{H_{em} r_{em}}{\frac{1}{f(r_{em})} \frac{r_{em}}{F(r_{em})}}}{\frac{1}{\frac{1}{f(r_{ab})}} \frac{1}{1 + \frac{H_{ab}^2 r_{ab}^2}{f(r_{ab})}} - \frac{H_{ab} r_{ab}}{\frac{1}{f(r_{ab})} \frac{r_{ab}}{F(r_{ab})}}$$
(72)

We see that in the absence of expansion (H = 0), we obtain the usual result for the red-shift of a signal in the gravitational eld of a black hole:

$$\frac{d_{ab}}{d_{em}} = \frac{\overset{V}{\overset{U}{t}}}{\overset{T}{f}} \frac{f(r_{ab})}{f(r_{em})}$$
(73)

A sum ing that both  $r_{em}$  and  $r_{ab}$  are large compared with the radius of the bulk black hole such that f (r)  $r^2 = l^2$ , and that the expansion rate is small compared to the radial speed of light we obtain:

$$\frac{d_{ab}}{d_{em}} = \frac{r_{ab}}{r_{em}}$$
(74)

namely, the bulk signal is red-shifted exactly like radiation on the brane.<sup>3</sup>

The typical energy of the bulk signals at emission is the temperature of the radiation on the brane, so at the moment of re-entry the signal must have an energy equal to the new temperature of the radiation. The Doppler e ect only increases the redshift of the bulk signal. The energy of the signal re-entering the brane being sm aller than the typical energy of a CM B photon, we will need large numbers of bulk signals, comparable to the number of photons in the CM B, in order to hom ogenize the universe. In such a situation a dangerously large amount of energy will leak into the bulk, possibly changing the result of nucleosynthesis. We therefore expect that the only contribution of the bulk signals is a deform ation of the black-body spectrum of the Cosm ic M icrow ave Background.

#### VII.ACKNOW LEDGMENTS

I thank Henry Tye, Ira W asserman, Eanna Flanagan, Csaba Csaki, Nick Jones, K Narayan, Etienne Racine, Saswat Sarangi and Anupam M azum dar for discussions. This research is partially supported by NSF.

# APPENDIX A: STATIC BRANE SOLUTIONS

We now look for solutions of the equations H = 0 and H = 0. We use the general solution for H found in Ref. [7] (See also Ref. [8]). The relevant equation is:

$$H^{2} = \frac{2}{4} \frac{1}{2} \frac{1}{l^{2}} + \frac{1}{l^{2}} + \frac{1}{4^{2}} \frac{1}{l^{2}} \frac{1}{l^{2}} \frac{1}{l^{2}} + \frac{1}{k} \frac{1}{l^{2}} \frac{1}{l^{2}} + \frac{1}{k} \frac{1}{l^{2}} + \frac{1}{k} \frac{1}{l^{2}} + \frac{1}{k} \frac{1}{l^{2}} \frac{1}{l^{2}} \frac{1}{l^{2}} + \frac{1}{k} \frac{1}{k^{2}} \frac{1}{l^{2}} \frac{1}{l^{2}$$

For the symmetric case  $l_{+} = l_{+} + l_{+} = l_{+}$ , the equation simpli es to:

$$H^{2} = \frac{2}{4} + \frac{1}{1^{2}} + \frac{1}{r^{2}} + \frac{1}{r^{4}} + \frac{1}{r^{4}}$$
 (A 2)

In this case the conditions H = 0 and H = 0 will give the constraints:

$$r_{b}^{2} = \frac{k}{2}$$
 and  $\frac{2}{4} = \frac{1}{2} = \frac{k^{2}}{4} = 0$  (A.3)

<sup>&</sup>lt;sup>3</sup>W e would expect this result if we use the holographic description for the brane-world. The bulk signals are seen as excitations of som e brane CFT, and the energy of the excitations red-shifts the sam e way as radiation on the brane.

Since we want to avoid the presence of naked singularities in the bulk, we consider only solutions with > 0, which will restrict us to k < 0. In order to avoid this constraint we will allow for + 6, while keeping  $l_{+} = 1$  for calculational convenience. In this case there will be two "superlum inal" bulk signals, one through each AdSS space, arriving at the brane at di erent times since + 6. The dependence of the Hubble constant on the scale factor of the visible universe:

$$H^{2} = \frac{2}{4} + \frac{1}{1^{2}} + \frac{k}{r^{2}} + \frac{+}{2r^{4}} + \frac{1}{r^{8}} + \frac{1}{4^{2}} + \frac{1}{2} (4)$$
(A4)

is given in FIG.5. We see that with the exception of the case  $_{avg} = (+ + )=2 < 0$ , k > 0, when there is no extrem um for H (r), we can adjust the parameters , k, l, +, , so that the extrem um occurs for H (r) = 0.

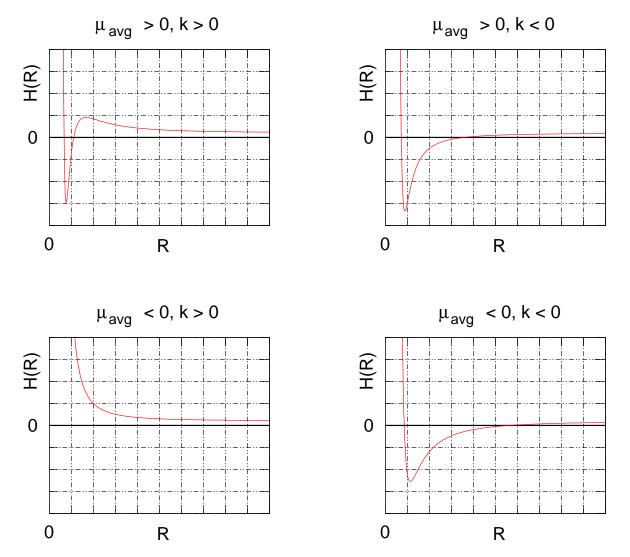


FIG.6 The dependence of the Hubble constant on the scale factor (redshift) for di erent signs of the curvature and black hole mass

### APPENDIX B:NON-RETURNING GEODESICS

We saw that geodesics for which F  $(r_{m \text{ in}}) = 0$  and  $\frac{dF}{dr}_{r=r_{m \text{ in}}} = 0$  will not return to the brane. We show here that this condition is satisfied only for a particular geodesic: the condition  $\frac{dF}{dr}_{r=r_{m \text{ in}}} = 0$  xes the value of  $r_{m \text{ in}}$  as a function of the curvature and bulk black hole m ass:

$$r_{m in}^2 = \frac{2}{k}$$
 (B1)

Substituting this result in the equation  $F(r_{m in}) = 0$ , we obtain:

F 
$$(r_{m in}) = 1$$
  $\frac{P^2}{E^2}$   $\frac{1}{1^2}$   $\frac{k^2}{4} = 0$  (B2)

.

which xes the value of the parameter  $P^2 = E^2$  characterizing the geodesic. We see that this condition selects a single geodesic, and in general this condition is not satisfied. Consequently, most of the geodesics will return to the brane.

# REFERENCES

- [1] L.Randalland R.Sundrum, A Large Mass Hierarchy from a SmallExtra D in ension, Phys.Rev.Lett.83 (1999) 4690, hep-ph/9905221.
- [2] L.Randalland R. Sundrum, An Alternative to Compactication, Phys. Rev. Lett. 83, 3370 (1999), hep-th/9906064.
- [3] C. Csaki, M. Graesser, C. Kolda and J. Teming, Cosmology of One Extra D in ension with Localized Gravity, Phys. Lett. B 462 (1999) 34, hep-ph/9906513.
- [4] P. B inetruy, C. De ayet and D. Langlois, Non-conventional cosm ology from a braneuniverse, Nucl. Phys. B 565 (2000) 269, hep-th/9905012.
- [5] E.E.Flanagan, S.H.H.Tye and I.W asserm an, Cosm ological Expansion in the Randall-Sundrum Brane W orld Scenario, Phys. Rev. D 62 (2000) 044039, hep-ph/9910498.
- [6] P. B inetruy, C. De ayet, U. Ellwanger and D. Langlois, Brane cosm ological evolution in a bulk with cosm ological constant, Phys. Lett. B 477 (2000) 285, hep-th/9910219.
- [7] H. Stoica, S.-H. H. Tye and I. W asserman, Cosmology in the Randall-Sundrum Brane
   W orld Scenario, Phys. Lett. B 482, (2000) 205-212, hep-th/0004126.
- [8] P.Bowcock, C.Charm ousis and R.G regory, Generalbrane cosm ologies and their global spacetime structure, Class. Quant. Grav. 17, (2000) 4745-4764, hep-th/0007177.
- [9] P. Kraus, Dynamics of Anti-de Sitter Domain Walls JHEP 9912, (1999) 011, hepth/9910149.
- [10] C.Grojean, F.Quevedo, G.Tasinato and I.Zavala, Branes on Charged Dilatonic Backgrounds: Self-Tuning, Lorentz Violations and Cosm ology, JHEP 0108, (2001) 005, hep-th/0106120.
- [11] C. Csaki, J. Erlich and C. Grojean, The Cosm ological Constant Problem in Brane{ Worlds and Gravitational Lorentz V iolations, gr-qc/0105114.
- [12] C.Csaki, J.Erlich and C.Grojean, GravitationalLorentz V iolations and A djustment of the Cosm ologicalConstant in A symmetrically W arped Spacetimes, Nucl. Phys. B 604, (2001) 312-342, hep-th/0012143.
- [13] R.R.Caldwell and D.Langlois, Shortcuts in the fth dimension, Phys. Lett. B 511, (2001) 129-135, gr-qc/0103070.
- [14] G.Kalbern ann and H.Halevi, Neamess through an extra dimension, gr-qc/9810083.
- [15] D. J. H. Chung and K. Freese, Can Geodesics in Extra D in ensions Solve the Cosmological Horizon Problem ?, Phys. Rev. D 62, (2000) 063513, hep-ph/9910235.
- [16] G.Kalbermann, Communication through an extra dimension, Int. J.M od. Phys. A 15, (2000) 3197, gr-qc/9910063.
- [17] H. Ishihara, Causality of the brane universe, Phys. Rev. Lett. 86, (2001) 381, grqc/0007070.
- [18] P.C rem inelli, Holography of asymmetrically warped space-times, hep-th/0111107.
- [19] D. Birmingham, Topological Black Holes in Anti-de Sitter Space, Class. Quant. Grav. 16, (1999) 1197, hep-th/9808032.
- [20] D.J.H.Chung, E.W.Kolb and A.Riotto, Extra dimensions present a new atness problem, hep-ph/0008126.
- [21] S.L.D ubovsky, Tunneling into Extra D in ension and H igh-Energy V iolation of Lorentz Invariance, hep-th/0103205.
- [22] C. Csaki, A sym m etrically W arped Spacetimes, hep-th/0110269.