Therm odynam ic Bethe ansatz for generalized extensive statistics

AndreiG.Bytsko

Steklov M athem atics Institute Fontanka 27, St.P etersburg, 191011, Russia

Abstract

W e investigate properties of the entropy density related to a generalized extensive statistics and derive the therm odynam ic Bethe ansatz equation for a system of relativistic particles obeying such a statistics. W e investigate the conform al lim it of such a system . W e also derive a generalized Y -system . The G entile interm ediate statistics and the statistics of -ons are considered in detail. In particular, we observe that certain therm odynam ic quantities for the G entile statistics m a prize those for the H aldane-W u statistics. Speci cally, for the e ective central charges related to a ne Toda m odels we obtain nontrivial inequalities in term s of dilogarithm s.

bytsko@pdm i.ras.ru

Research supported in part by INTAS grant 99-01459 and by RFFI grant 99-01-00101

1 Introduction

A though all experim entally observed particles are either bosons or ferm ions, the general principles of quantum mechanics do not prohibit existence of particles obeying other types of statistics [1]. The motivation to consider an exotic statistics is that it may provide an e ective description of the dynamics of particles if their interaction is so strong that the available occupancy for a given state depends on the number of particles already present in the state [2]. An exotic statistics can also arise if particles possess a hidden internal degree of freedom that is invisible in the Ham iltonian but that can become dynam ically relevant. Finally, an exotic statistics can emerge in description of physical models in one or two spatial dimensions. The reason is that in this case the multi-particle wave function is not necessarily even or odd and particles (anyons) may obey a fractional statistics [3]. M oreover, in low-dimensional theories the exchange statistics of the elds present in a Ham iltonian is not directly related to the exclusion statistics of the corresponding particles. For instance, although particles in the one-dimensional real coupling a ne Toda eld theories (ATFT) are bosons, one has to impose the Pauliprinciple on theirm om enta in the therm odynam ic Bethe ansatz analysis in order to obtain correct values of corresponding central charges [4]. A nother example is the conformal eld theory, where quasi-particle spectra can be constructed with use of an exotic exclusion statistics [5].

The rst attempt to introduce an exotic statistics is attributed to G.Gentile [6], who proposed an interm ediate statistics, in which at most G indistinguishable particles can occupy a given state. This interm ediate statistics interpolates between ferm ions and bosons, that are recovered for G = 1 and G = 1. A decade after G entile's work H S.G reen introduced the paraferm i statistics [7] that also xes maxim alloccupancy for a given state. Since then, various aspects of systems governed by the G entile or paraferm i statistics were discussed in the literature, among them possible applications to the elementary particles theory [8] and to the quark con nem ent problem in the QCD [9].

M any authors discussed them odynam ic properties of an ideal gas obeying the G entile or paraferm i statistics [6, 10, 11]. In the present paper we will study the therm odynam ic lim it of one-dimensional relativistic integrable eld models governed by a G entile-like statistics. M ore precisely, the main purpose of this manuscript is to implement system atically a generalized extensive exclusion statistics into the therm odynam ic Bethe ansatz (TBA) analysis of system s where the interaction of particles is relativistic, short-range and characterized by a factorizable scattering matrix.

The TBA was originally developed in the sem inal papers by Yang and Yang [12] for treating a one-dimensional ideal gas. In later works [13, 14] this technique was adopted to one-dimensional relativistic models. The boundary condition for a many-particle wave function leads to what is commonly referred to as the Bethe ansatz equation, that provides the quantization condition for possible momenta of the system. The TBA constitutes an interface between massive integrable models and conform all eld theories. From the TBA one can extract inform ation about the ultraviolet lim it of the underlying massive model, in particular, nd the corresponding (elective) central charge.

In the derivation of the TBA equation the underlying exclusion statistics is usually taken to be either of bosonic or ferm ionic type [4, 12, 13]. In the present paper the TBA equation will be derived and studied for signi cantly more general situation. Namely, let W (N;n) denote the total dimension of the H ilbert space for a system of n indistinguishable particles that can occupy N di erent states in the Fock-space. A ssume that there exists a function such that its N -th power is a generating function for the dimensions W (N;n), i.e.

$$(f(t))^{N} = \bigcup_{k=0}^{X} W(N;k) t^{k} :$$
 (1)

In the statistical mechanics, if the variable t is understood as fugacity, the sum on the right hand side is the grand partition function of the system. The property of a grand partition function to be an N -th power of a function independent of N is called extensivity. A swe are going to demonstrate below, this property allow sus to develop the TBA analysis for a rather general choice of f (t). Let us stress that for the purpose of deriving the TBA equation even asymptotical extensivity su ces, i.e., equation (1) should hold in the large N lim it.

Of course, if the explicit form of f(t) is known, we can use it to simplify the general formulae. For instance, an instructive example is the Gentile statistics of order G which is de ned by the following choice of f(t):

$$f_{G}(t) = 1 + t + t^{2} + \dots + t^{G}$$
: (2)

For G = 1 and G = 1 this statistics describes ordinary ferm ions and bosons, respectively. A lthough f_G (t) is the simplest non-trivial choice of f (t), it has all features of a generalized extensive statistics. Therefore, the G entile statistics will be ourm ain working example below.

The paper is organized as follows. In Section 2 we describe possible types of a generalized extensive statistics and study properties of the corresponding entropy densities in the them odynam ic limit. The Gentile statistics and the -ons statistics are discussed in this context. In Section 3 we compare properties of the Gentile statistics and the Haldane-Wu statistics. In Section 4 we derive the therm odynam ic Bethe ansatz equation and the nitesize scaling function for a relativistic multi-particle system in which statistical interaction is governed by a generalized extensive statistics. In Section 5 we derive the Y-system related to such a generalized statistics. In Section 6 we study the ultraviolet limit of the generalized TBA equation and obtain an expression for the corresponding elective central charge. In Section 7 we compute nite-size scaling functions and central charges related to some a ne Todam odels for the Gentile statistics and the -ons statistics and compare them with their counterparts for the Haldane-Wu statistics. O ur conclusions are stated in Section 8.

2 Types of extensive statistics and entropy density

Consider a system of n indistinguishable particles that can occupy N di erent states in the Fock-space. A ssum e that the particles obey the G entile statistics of order G, i.e., that each state can be occupied by at most G particles (with G being a positive integer number). There are several combinatorial ways to compute the total dimension of the H ilbert space for such a system. For instance, we rst choose m_1 states which are occupied by at least one particle, then among these m_1 states we choose m_2 m states which are occupied by at least dimension of the H ilbert space for such a system. This way of counting yields the following expression for the total dimension of the H ilbert space

$$W_{G}(N;n) = C_{N}^{m_{1}} C_{m_{1}}^{m_{2}} ::: C_{m_{G}}^{m_{G}} C_{m_{1}}^{n} ::: m_{G} i ; (3)$$

where $C_k^m = k \models (m ! (k m) !)$ are binomial coe cients (and $C_k^m = 0$ if m > k or if m < 0). Now, let us compute N -th power of the polynomial f_G (t) de ned in (2). Thanks to the obvious recursive relation f_G (t) = 1 + t f_{G_1} (t), we can do this by G consecutive applications of the binomial formula. Then it is easy to see that N -th power of f_G (t) is a generating function for the dimensions W $_G$ (N;n), i.e.

$$(f_{G}(t))^{N} = \int_{n=0}^{K^{N}} W_{G}(N;n) t^{n} :$$
(4)

Thus, the Gentile statistics is a particular case of an extensive statistics.

Let us stress that the order G of the G entile statistics must be a positive integer. A though we could try to extend it to other values by form all replacement of (2) with

$$f_{G}(t) = \frac{1 t^{G+1}}{1 t};$$
 (5)

the resulting function $f_{\scriptscriptstyle G}$ (t) will not satisfy the important positivity property (see below).

Consider now a more general system of n indistinguishable particles that possesses, at least for large N , the extensivity property (1) with

$$f(t) = \sum_{k=0}^{X^{d}} P_{k} t^{k};$$
 (6)

where d can be a nite positive number or in nity. The Taylor coe cients \mathbb{R} are fractional dimensions of levels in a single-state H ilbert subspace and can be regarded as probabilities of occupation of the given state by k particles (see related discussions in [15, 16, 17]). The total dimension of the single-state subspace is f (1). It is natural to require positivity of the quantities P_k :

$$P_0 = 1$$
 and P_k 0 for k 1: (7)

The rst condition here implies that the vacuum is realized with probability one independently of the size N of the system. Furtherm ore, we assume that the series (6) converges in the complex plane for 0 $j_{2}j < R$, where R 1. This implies that f (t) belongs to one of the following types:

I:
$$d < 1$$
; $R = 1$;
II: $d = 1$; $R = 1$;
IIIa: $d = 1$; $I < R < 1$;
IIIb: $d = 1$; $0 < R$ 1:
(8)

The types I, II, and III consist of nite degree polynom ials, analytic functions with in nite Taylor series, and m erom orphic functions, respectively. For example, a nite order G entile statistics belongs to the type I, the Boltzm ann statistics (f (t) = exp t) belongs to the type II, and the bosonic statistics (f (t) = (1 t)¹) is of the type IIIb. The reason we divided the type III into two subtypes will become clear below.

Let us remark that, in addition to (7), one may require that $P_1 = 1$ with the motivation that the statistics should not be deformed if only one particle is present in the system. A lthough all the concrete cases which we consider below do full lith is requirement, it does not seem to be crucial for the general considerations.

The entropy of the system under consideration is $S = k \ln W$ (N;n), where k is the Boltzm ann constant. We need to compute the entropy in the therm odynamic limit, i.e.,

when N ! 1 and n=N is xed. The extensivity property (1) allows us to express W (N;n) as the following contour integral

$$W(N;n) = \frac{1}{2i} \int_{\frac{1}{2}}^{I} dz (f(z))^{N} z^{n-1} = \frac{1}{2i} \int_{\frac{1}{2}}^{I} \frac{dz}{z} \exp f N (\ln f(z) - \ln z) g; \quad (9)$$

where < R, and we denoted = n=N. Now we can do not a symptotic expression for the entropy in the therm odynamic limit by application of the saddle point method to the integral (9). The saddle point of the exponent in (9), denote it x, is found as the positive root of the equation (prime stands for a derivative)

$$x f^{0}(t) j_{=x} = f(x)$$
: (10)

Choosing = x in (9), so that the saddle point belongs to the integration contour, we apply the standard result (see, e.g., [18]) for the Laplace integral:

$$W(N; N) = \frac{\exp f N (\ln f(x) - \ln x)g}{q - \frac{q}{2 - N h (x)}} \frac{1}{x} + O(1=N) \quad \text{as } N! 1; \quad (11)$$

where h (t) = $f^{(0)}(t) = (f(t)) + (1) = t^2$. For any f (t) satisfying (7) and x obeying (10) we have h (x) > 0 due to the H adam and theorem [18, 19]. From (11) we obtain the entropy density s() for a given value of

$$\lim_{N ! 1} \frac{1}{N} \ln W (N; N) s() = \ln f(x) \ln x;$$
(12)

where x is positive and satis es (10).

Two remarks are in order here. Strictly speaking, if f(t) is degenerated, i.e., if there exists integer p > 1 such that $f(t) = {P \atop k} P_{pk} t^{pk}$, then the above derivation modilles since f(t) has p saddle points. However, the corresponding physical interpretation is simply that particles can be added only in p-tuples. Therefore, it is natural to introduce cluster variables $t^0 = pt$, $n^0 = pn$, etc. In terms of these new variables form ulae (9)-(11) remain valid.

M one in portant rem ark is that for deriving (12) the property P_k 0 is crucial. In general, without the positivity property (9) does not have a real and uniform in limit. M oreover, if we allow f (t) to have negative Taylor ∞ e cients, then som e W (N;n) in the expansion of $(f(t))^N$ may also be negative. This leads to an immediate problem with the de nition of the entropy as a logarithm of W (N;n). However, if the rst negative ∞ e cient in the expansion of $(f(t))^N$ appears only at su ciently large power n_0 (of order 0 (N)), then f (t) violating the positivity condition can still have well de ned entropy density for certain range of . For instance, such is the case of the H aldane-W u statistics with statistical interaction g (see Section 3), where n_0 N =g. However, in the present paper we will restrict our consideration, for simplicity, only to partition function strictly obeying the positivity condition.

The entropy density is a key quantity for developing the TBA analysis. From the definition of it is clear that 0 d for f(t) of the type I and 0 1 for the other types. Form ally this follows from equation (10) which shows that varies from (x = 0) to (x = R). Moreover, (x) is a strictly increasing function because $0_x = x h (x) > 0$ for x > 0.

Since f (t) is regular at zero, it is easy to see that $\ln x$ tends to zero for sm all . Together with the condition $P_0 = 1$ this yields s(0) = 0. In order to analyze further behaviour of s(),

we employ (10) and derive from (12) that

$$0 \, s() = \ln x \, (13)$$

Since $Q_x > 0$, we conclude that $Q^2 s() < 0$, that is s() is a convex up function. Furtherm ore, (13) in plies that m ax $s() = \ln f$ (m inf1; Rg). Note, how ever, that s() is not guaranteed to be positive for the whole range of . M ore precisely, s() m ay have one root at the interval (1) < (R). Indeed, for f (t) of the type I we derive from (10) and (12) that

$$s(d) = \ln P_d :$$
(14)

That is, s() is non-negative everywhere at 0 d only if the last Taylor coe cient P_d is greater or equal to one. For the other types of f (t) we have the following properties

$$s(1) = 1$$
 for type IIIb; (15)

$$s(1) = 1$$
 for types II and IIIa: (16)

Indeed, in the rst case x R 1, hence, according to (13), s() is strictly increasing. In the second case we have s(1) = $\ln f(1)$ $R_1 \atop (1) d \ln x$. The integral here apparently diverges since it exceeds $R_1 \atop (R_0) d \ln R_0$, where we can choose any R_0 such that $1 < R_0 < R$.

Investigation of them odynam ic properties of models in which the entropy density becomes negative is rather problem atic. Therefore eqs. (14)-(16) suggest that we should restrict the choice of f (t) to the type I with P_d 1 (the Gentile-like statistics) and to the type IIIb (the bose-like statistics). However, let us notice that in the TBA fram ework the variable x depends on the rapidity . For some relativistic models with factorizable scattering the typical picture [4] is that x () falls o as j jgrows (for instance, x () = expf m r cosh g for the trivial S-m atrix). In this case x () < x (0) and we can consider f (t) of the types II and IIIa if s () remains non-negative for (x (0)).

In the context of this discussion it is instructive to consider the so-called -ons [20, 11]. These are particles with statistics interpolating between ferm ions (= 1) and bosons (= 1) in the following simple way

$$(x) = \frac{x}{1+x}$$
: (17)

Solving equation (10) for this choice of it is easy to nd the corresponding single-state partition function:

$$f(t) = (1 + t)^{1=} = 1 + t + \sum_{k=2}^{X} [k \ 1] \frac{t^{k}}{k!};$$
(18)

where $[k] = {}^{Q} {}^{k}_{m=1} (1 \text{ m})$. For > 0 the positivity condition (7) is full led only if = 1=d, with d positive integer. In this case f (t) is of the type I, the corresponding maximal occupancy is = d. Since $\ln P_d < 0$ for d > 1, the entropy density becomes negative for certain range of . The case of = 0 describes the Boltzmann statistics. Here f (t) = expt belongs to the type II and s() is negative for > e. Finally, for < 0 the positivity condition (7) is always fulled and f (t) is of the type IIIa or IIIb depending on the value of .

Returning to the G entile statistics, we can sum marize the properties of the corresponding entropy density s_{g} () as follows (see Fig. 1 for illustration). s_{g} () is a convex up function de ned for 0 G and vanishing at the end points of this interval. It attains the maximum at = G=2:

$$s_{G} (G=2) = \ln (G+1)$$
: (19)

Furtherm ore, $s_{\scriptscriptstyle G}$ () possesses the following symmetry

$$s_{G}(G) = s_{G}()$$
: (20)

This is a consequence of the equality $W_G (N;GN n) = W_G (N;n)$ which, in turn, follows from the relation (4).

3 Comparison with Haldane-Wu statistics

It is interesting to compare therm odynamic properties of a system of particles obeying the G entile statistics with those of a system obeying the so-called Haldane-W u statistics. For the latter, the total dimension of the Hilbert space is postulated to be [21]

$$\hat{W}_{g}(N;n) = \frac{(N + (1 - g)n + g - 1)!}{n!(N - gn + g - 1)!} :$$
(21)

This expression interpolates between the bosonic (g = 0) and the ferm ionic (g = 1) statistics. Introduction of such an interpolating statistics was motivated by Haldane's generalization [2] of the Pauli exclusion principle to the form

$$D = n = g:$$
 (22)

Here D is the number of available states (holes) before the n-th particle has been added to the system. The parameter g is called the statistical interaction. Properties of an ideal gas obeying the Haldane-W u statistics were actively discussed in the literature [15, 21, 22]. The corresponding TBA equation for relativistic integrable models was obtained in [23] and investigated in [23, 24].

A direct comparison of the quantities W_G (N;n) and $\hat{W_g}$ (N;n) is problem atic if the system contains a nite number of particles. Indeed, form ula (3) has a bulky form for generic G (i.e., for 2 G < 1). Moreover, it requires additional conventions to make exact sense of expression (21) for generic g (i.e., for 0 < g < 1). A ctually, there exists no prescription for counting of states on the microscopical level that would lead to (21) (see related discussions in [15, 16, 17]). To overcome these di culties we can compare the two statistics in the them odynam ic lim it. M ore precisely, let us compare the entropy density s_G () with its counterpart \hat{s}_g () lim $_{N + 1} \frac{1}{N} \ln \hat{W_g}$ (N; N) that is readily derived from (21) with the help of the Stirling form ula

$$\hat{s}_{q}() = (1 + (1 g)) \ln (1 + (1 g)) \ln (1 g) \ln (1 g):$$
 (23)

Let us notice that the H aldane W u statistics is extensive but the corresponding function $f_g(t)$ does not satisfy the positivity property (7). Indeed, we can reconstruct $f_g(t)$ rst as a function of by the following formula

$$f() = \exp f s()$$
 @ $s() g;$ (24)

that follows from (12) and (13). For \hat{s}_q () given by (23) this yields

$$f_{g}() = \frac{1 + (1 \quad g)}{1 \quad g};$$
 (25)

which is a well-de ned function. But reexpressing it in terms of t with the help of (10) we will always obtain a function that breaks the positivity property (7). For instance, for g = 1=2 we nd (which coincides with the result of [15]) $f_g(t) = 1 + t^2 = 2 + t^2 = 1 + t^2 = 4 = 1 + t + t^2 = 2 + t^3 = 8$ $t^5 = 128 + :::$. However, the rst negative term in expansion of the N - th power of this series appears for n = 2N + 3. This implies that in the large N limit therm odynamic quantities are well-de ned for 2.

For our purposes we can regard (23) as a denition of the Haldane-Wu statistics. Then we have a nite maximal occupancy N =g for a given number of particles N simply because $\$_g()$ is dened for 0 1=g. Furthermore, $\$_g()$ is a convex up function vanishing at the end points of this interval. Thus, we see that properties of the entropy density $\$_g()$ are similar to those of a type I extensive statistics and, specifically, to those of the Gentile statistics. Therefore, it is natural to ask how much the behaviour of $\$_g()$ difference in $\$_g()$ if g = 1=G (when the corresponding maximal occupancies coincide).

First, notice that the function $\hat{s}_{1=G}$ () cannot coincide with s_G () identically for generic G since \hat{s}_g () does not possess a symmetry like (20) if $g \in 0;1$. Next, we can compare the mid-point value $\hat{s}_{1=G}$ (G=2) = $\frac{G+1}{2} \ln (G + 1) - \frac{G}{2} \ln G$ with the corresponding value of s_G () given by (19). Taking into account the inequalities

tht> (t 1) h (t+1) for t>1;
tht< (t 1) h (t+1) for
$$0 < t < 1;$$
 (26)

we establish that $s_G (G=2) > s_{1=G} (G=2)$ for G > 1. A ctually, num erical computations for various values of G > 1 show that $s_G ()$ majorizes $s_{1=G} ()$ everywhere at 0 < < G,

$$s_{G}() > \hat{s}_{1=G}()$$
 for $G > 1$: (27)

For illustration, the case of G = 2 is presented in Fig.1.

Thus, we see that for generic G the di erence between $\$_{=G}$ () and s_{G} () is not sm all if is not close to = 0 or = G. It is instructive to compare these functions also near the end points (in particular, this will provide an additional support to the assertion (27)).

In a vicinity of = 0 equation (10) is solved as $x = + (2_{G,1} - 1)^2 + 0(^3)$, and we nd that $g() = (1 - \ln) + (1 = 2_{G,1})^2 + 0(^3)$, where m, n stands for the K ronecker symbol. C omparing this expansion with $g() = (1 - \ln) + (1 = 2 - g)^2 + 0(^3)$ which follows from (23), we infer that for small functions g() and g() and g() take close values (up to the order 2) for any choice of G and g. A ctually, employing (10), it is easy to derive the follow ing expansion for the entropy density of an arbitrary extensive statistics with f(t) satisfying (7):

$$s() = (P_1 \ln) + O(^2);$$
 (28)

Thus, for small in the therm odynam ic limit, the Haldane-W u and G entile statistics are close not only to each other but to any extensive statistics for which two rst Taylor coe cients of f (t) are $P_0 = P_1 = 1$. For instance, for small the Haldane-W u and G entile statistics are close also to the statistics of -ons (18).

Consider now = G for small positive . Then, employing (28) and the symmetry (20), we derive: s_{g} (G) = (1 ln) + O (²). On the other hand, setting = 1=g in (23), we obtain \hat{s}_{g} (1=g) = (1 2 lng ln)g + O (²). We see that in a vicinity of = G the di erence between s_{g} () and $\hat{s}_{1=G}$ () is not even of restorder in but of order ln (so that the corresponding plots are visibly di erent here, see Fig. 1).

Sum m arizing, it appears plausible that the G entile statistics of order G > 1 m a prizes the H aldane-W u statistics with parameter g = 1=G and these statistics are not close except for sm all values of = n=N.

4 Therm odynam ic Bethe ansatz equation

Now we will consider a relativistic multi-particle system of l di erent species of particles con ned to a nite region of the size L.W e denote by p the number of particles and by N_a the dimension of the Fock-space related to the species a. In the therm odynamic limit both the dimensions of the Fock-space and the size L of the region were the system is con ned approach in nity but the ratios n_a =L remain nite [12]. For the fraction of particles with rapidities between =2 and + =2 it is convenient to introduce densities

$$N_a = _a() L; n_a = {r \atop a}() L:$$
 (29)

As usual, the rapidity parameterizes the two-momentum P = m (cosh ; sinh) and the total energy of the system is given by

$$E \begin{bmatrix} r \end{bmatrix} = L \qquad X^{1} \stackrel{Z}{\underset{a=1}{\overset{r}{a}}} d \stackrel{r}{\underset{a}{\overset{r}{a}}} () m_{a} \cosh ; \qquad (30)$$

A coording to (29) the variable in (12) is now related to the particle densities

$$a() = {r \atop a}() = {a \atop a}():$$
 (31)

Thus, we can express the entropy as the following functional

$$S[; r] = kL \begin{bmatrix} X^{1} & Z_{1} \\ & & \\ a=1 \end{bmatrix} d_{a}() S(a) = kL \begin{bmatrix} X^{1} & Z_{1} \\ & & \\ a=1 \end{bmatrix} d_{a}() \ln f_{a}(x_{a}()) = r_{a}() \ln x_{a}() g;$$
(32)

where each x_a () satis es (10) and hence it is a function of r_a^r () = $_a$ (). The subscript of f_a means that di erent species may have di erent single-state partition functions.

In the form ulation of the TBA equation for ordinary statistics it is common to introduce the so-called pseudo-energies $_{a}()$ such that bosonic (upper sign) and ferm ionic (low er sign) distributions are $_{a}^{r}() = _{a}() = (\exp(_{a}()) 1)^{1}$. In view of (10), it is natural to de ne the pseudo-energies for an arbitrary extensive statistics as follow s

$$a() = \ln x_a();$$
 (33)

so that $r_a^r() = r_a() = 0$ () in $f_a(e^{-a()})$. For instance, the distribution for the Gentile statistics acquires the following form in term softhe pseudo-energies (with a slightly di erent meaning it was introduced by Gentile [6] for an ideal gas)

$$\frac{r}{a}() = \frac{P_{G_a}(k) \exp f(G_a - k) - k}{P_{G_a}(k) - k} = \frac{P_{G_a}(k) - k}{P_{G_a}(k) - k} = \frac{P_{G_a}$$

A coording to the fundam ental principles of therm odynam ics the equilibrium state of a system is found by m inim izing the free energy F. Hence, keeping the tem perature constant

we obtain the equilibrium condition by minimizing F [; r] = E [r] TS [; r] with respect to $\frac{r}{a}$. The equilibrium condition reads

$$\frac{F}{r} = \frac{E}{r} \qquad T \frac{S}{r} \qquad T \frac{X^{\perp}}{b} \frac{S}{b} \frac{b}{r} = 0:$$
(35)

The adm issible momenta in the system are restricted by the boundary conditions. To derive the corresponding quantization equations one takes a particle in the multi-particle wave function on a trip through the whole system [12, 13]. The particle will scatter with all other particles, which yields the following set of equations determining admissible rapidities

$$\exp(iLm_{i}sinh_{i}) S_{ij}(i_{j}) = i; \quad i = 1; \dots; N; \quad (36)$$

where $N = {P \atop a} N_a$, and $S_{ij}()$ is a two-particle scattering matrix. The constant phases $_i$ on the rhs. of (36) may depend on the particle's species; for our purposes their exact values are irrelevant. Taking the logarithm ic derivative of (36) and employing densities as in (29), we obtain

$$m_{a}\cosh + 2 \begin{pmatrix} x^{1} \\ ab \end{pmatrix} \begin{pmatrix} r \\ b \end{pmatrix} () = 2 \\ ab \end{pmatrix} () = 2$$
 (37)

Here $(u \ v)()$ $1=(2)^{R} d^{0}u()^{0}v()^{0}$ stands for the convolution and we introduced as usual the notation $'_{ab}() = i0 (\ln S_{ab}())$.

Employing equations (10), (12) and (31), we compute variations of the entropy (32):

$$S = {}_{a}^{r} = \ln x_{a}(); \qquad S = {}_{a} = \ln f_{a}(x_{a}()): \qquad (38)$$

Substitution of these relations into the equilibrium condition (35) together with (37) yields the desired therm odynam ic B ethe ansatz equations for a system in which statistical interaction between particles of a th species is described by a single-state partition function f_a ,

$$\frac{1}{kT}m_{a}\cosh = \ln x_{a}() + \sum_{b=1}^{X^{1}} ('_{ab} \ln f_{b}(x_{b}))() :$$
(39)

In general, this set of integral equations cannot be solved analytically. However, one can try to solve these TBA equations num erically with the help of the iteration m ethod (as we will do for some examples in Section 7). For the ordinary statistics and the Haldane-Wu case it is known that such an iterative procedure converges provided that $'_{ab}()$ falls o su ciently fast. The most complete proof of this assertion is presented in [24, 25] and is based on the xed point theorem. Presum ably this proof extends to the case of (39) (although some further restrictions on $f_a(t)$ may be required), but we will not discuss this here. Let us notice only that if (39) can be solved iteratively and $'_{ab}()$ is symmetric in (which is always the case for a unitary S-matrix), then $x_a()$ is also symmetric in .

W e now substitute the expressions for the total energy (30) and the entropy (32) together with equations (37) and (39) back into the expression for the free energy, and obtain

$$F(T) = \frac{LkT}{2} \sum_{a=1}^{X^{1}} m_{a}^{Z_{1}} d\cosh \ln f_{a}(x_{a}()):$$
(40)

The relation between the free energy and the nite-size scaling function is well-known to be $c(T) = 6F(T)=(LT^2)$ [26]. As usual we introduce a variable r = 1=T and set now the Boltzm ann constant to be one. Then the nite-size scaling function acquires the form

$$c(\mathbf{r}) = \sum_{a=1}^{X^{1}} \frac{6m_{a}r^{Z_{1}}}{2} d \cosh \ln f_{a}(x_{a}(t)):$$
(41)

Here we assumed that $x_a() = x_a()$. Once more for f(t) = 1 + t and f(t) = 1 = (1 + t) we recover the well-known expressions for the fermionic and bosonic scaling functions.

It is instructive to compare the above TBA equation (39) and the nite-size scaling function (41) with those for the Haldane-W u statistics [23]:

$$\frac{1}{kT}m_{a}\cosh = \ln(1 + y_{a}()) + \sum_{b=1}^{X^{1}} (a_{b} \ln(1 + y_{b}^{1}))(); \qquad (42)$$

$$c_{g}(\mathbf{r}) = \sum_{a=1}^{X^{1}} \frac{6m_{a}r}{2} \int_{0}^{Z_{1}} d \cosh \ln(1 + y_{a}^{1}(t)) :$$
(43)

Here $_{ab}() = \prime_{ab}() 2 g_{ab}()$, and g is a matrix which appears on the rhs.of (22) if we consider a system of several species. A swas discussed in [23], the TBA equation (42) leads to an equivalence principle: two systems having the same mass spectra and identical quantities

 $_{ab}$ () are therm odynam ically equivalent (as seen from (43), their nite-size scaling functions coincide). Our TBA equation (39) does not possess such a feature. More precisely, for (39) there exists now ay to compensate a di erence in statistics by a change of $'_{ab}$ () independent of the explicit form of the S-m atrix.

5 Y-system s

For some class of models it is possible to carry out certain manipulations on the TBA equations such that the original integral TBA equations acquire the form of a set of functional equations in new variables Y_a [14]. These functional equations (commonly referred to as Y-systems) have the further virtue that unlike the original TBA equations they do not involve the mass spectrum. In the Y-variables certain periodicities in the rapidities are exhibited more clearly. These periodicities may then be utilized in order to express the quantity Y_a () as a Fourier series, which in turn is useful to not solution of the TBA equations and expand the scaling function as a power series in the scaling parameter r. We will now demonstrate that similar equations may be derived for a multi-particle system in which the dynamical scattering is governed by the scattering matrix related to the ADE-a ne Toda eld theories and the statistical interaction is of a general type considered above.

Consider the m inim alpart (i.e., independent of the coupling constant) of the scattering m atrix of the ADE - a ne Toda eld theories. A swas shown in [27], upon appropriate choice of CDD - am biguities, these S-m atrices satisfy the identity

$$'_{ab} + \frac{i}{h} + '_{ab} \qquad \frac{i}{h} = \sum_{c=1}^{X^{1}} I_{ac}'_{cb}(c) = 2 I_{ab}(c);$$
 (44)

where h denotes the Coxeter number, 1 the rank and I the incidence matrix of the corresponding Lie algebra. It is then straightforward to derive the Y-system "

$$Y_{a} + \frac{i}{h} Y_{a} \frac{i}{h} = \sum_{b=1}^{Y^{\perp}} z_{b}(Y_{b}())^{I_{ab}};$$
 (45)

where Y_a () = x_a^{1} () and

$$z_{a}(t) = tf_{a}(t^{1})$$
: (46)

Equations (45) follow upon rst adding (39) at $+\frac{i}{h}$ and $\frac{i}{h}$ and subtracting I times (39) at from the sum. Thereafter we employ the fact [28] that the masses of an ADE a neToda eld theory are proportional to the Perron-Frobenius vector of the corresponding Cartan matrix, i.e., ${}_{b}C_{ab}m_{b} = 4\sin^{2}(=(2h))m_{a}$. Then, with the help of (44), equations (45) follow.

In comparison with (39) equations (45) have already the virtue that they are simple functional equations and do not involve the mass spectrum. For the G entile statistics we have $z(t) = t + 1 + t^{-1} + \cdots + t^{-1} = 0$. In particular, for G = 1 we have z(Y) = 1 + Y and recover the known ferm ionic Y-system. The bosonic case (G = 1) corresponds to $z(Y) = Y^2 = (Y - 1)$. And the case of G = 2 seems to be particularly interesting since here $z(Y) = 1 + Y + Y^{-1}$ possesses an additional symmetry $z(Y) = z(Y^{-1})$ or, equivalently, z(a(y)) = z(a(y)).

6 Ultraviolet lim it

In the small r lim it the scaling function c(r) becomes the end of a conformal male difference of a conformal editheory [26] which describes the ultraviolet lim it of a given massive model. That is, $\lim_{r! 0} c(r) = c_e \quad c \quad 24h^0$, where c is the conformal anomaly and h^0 is the lowest conformal weight in the corresponding conformal editheory.

In order to evaluate c(r) in the r! 0 lim it we substitute the derivative of (39) into (41), replacing in both equations $\cosh by \frac{1}{2}e$. Then we integrate the resulting equation by parts, assuming that $'_{ab}()$ is symmetric and falls o su ciently fast (typically, $'_{ab}() = 0$ (e) as ! 1). Next we substitute back equation (39). Finally we change variables from to x(), taking into account that x(1) = 0 (as follows from (39)), and again integrate by parts. All this yields

$$c_{e} = \frac{6}{2} \sum_{a=1}^{X^{1}} c_{a}; \qquad (47)$$

$$c_{a} = \frac{1}{2} \ln x_{a} \ln f_{a}(x_{a}) + \int_{0}^{2} \frac{x_{a}}{t} \ln f_{a}(t) :$$
(48)

Here we denoted $x_a = 0$. These quantities can be determined from the constant TBA equations that follow from (39) when r! 0 (this derivation requires that x_a () become constant in a region of of order lnr when r is small; see more detailed explanations in [4, 25])

$$\ln x_{a} = \sum_{b=1}^{X^{1}} N_{ab} \ln f_{b}(x_{b}); \quad a = 1; ...; 1;$$
(49)

where 2 N_{ab} = $\frac{R_1}{1} d'_{ab}$ ().

As a simple example we consider the statistics of -ons (18), assuming for simplicity that is the same for all species (generalization to di erent _a is obvious). Here the integral in

(48) can be computed explicitly in terms of the Euler dilogarithm which is defined for t 1 as $\text{Li}_2(t) = \begin{bmatrix} P \\ k & 1 \end{bmatrix} t^k = k^2$. We have

$$\int_{0}^{L} \frac{dt}{t} \ln f(t) = \frac{1}{2} \int_{0}^{L} \frac{dt}{t} \ln (1 + t) = \frac{1}{2} \frac{x^{2}}{k^{2}} \frac{(x)^{k}}{k^{2}} = \frac{1}{2} \operatorname{Li}_{2}(x)$$

and hence

$$c_{a} = -\frac{1}{2} \operatorname{Li}_{2} (x_{a}) - \frac{1}{2} \ln x_{a} \ln (1 + x_{a}); \qquad (50)$$

where x_a satis es (49). Since $L_{\frac{1}{2}}(t) = \frac{1}{2}L_{\frac{1}{2}}(t^2)$ $L_{\frac{1}{2}}(t)$, we can rewrite (50) for positive employing the Rogers dilogarithm which is dened as $L(t) = L_{\frac{1}{2}}(t) + \frac{1}{2} \ln t \ln (1 t)$ for 0 t 1. Then, using the Abel identity $L(t^2) = 2L(t) - 2L(\frac{t}{1+t})$, we obtain

$$c_a = \frac{1}{L} \frac{x_a}{1 + x_a} + \frac{1}{2} \ln \ln (1 + x_a)$$
: (51)

Notice that this expression does not diverge for small ; $\lim_{a \to 0} c_a = x_a (1 \frac{1}{2} \ln x_a)$ is the value corresponding to the Boltzm ann statistics.

C onsider now the G entile statistics, assuming that the order G is the same for all species. In this case we also can compute the integral in (48) explicitly:

$$\sum_{0}^{Z} \frac{dt}{t} \ln f_{G}(t) = \sum_{0}^{Z} \frac{dt}{t} \ln \frac{1}{1} \frac{t^{G+1}}{t} = \frac{x^{1}}{k^{2}} \frac{1}{x^{k}} \frac{x^{k(G+1)}}{G+1} = Li_{2}(x) \frac{Li_{2}(x^{(G+1)})}{G+1};$$

and we see that for the G entile statistics expression (48) acquires the following nice form involving only the R ogers dilogarithm s:

$$c_a = L(x_a) - \frac{1}{G+1}L x_a^{G+1}$$
: (52)

Introducing, in agreement with (33), the constants $_a = \ln x_a$, we obtain from (52) for G = 1 and G = 1

$$c_a = L (e^{a})$$
 and $c_a = L (e^{a}) \frac{1}{2}L (e^{2a})$: (53)

These are the well-known values for the bosonic and ferm ionic statistics [4]. Notice that in the latter case one usually derives $c_a = L(\frac{1}{1+e^a})$. This is equivalent to our form ula (53) due to the Abel identity. In fact, the Abel identity can be used in a similar way for any G of the form $G = 2^m$ 1. In this case we can rewrite (52) as follows

$$c_{a} = \frac{x^{n}}{\sum_{k=1}^{k-1} 2^{k-1}} L \frac{(x_{a})^{2^{k-1}}}{1 + (x_{a})^{2^{k-1}}}$$
(54)

In this form c_a is a manifestly positive and monotonic function of x_a (the dilogarithm L (t) grows monotonically for 0 t 1). Actually, this property holds not only for the G entile statistics but in general case as well. To prove this statem ent we take a derivative of (48) and use (10) and the formula (12) for the entropy density. This yields

$$\varrho_{x_a} c_a = \frac{s(a(x_a))}{2x_a};$$
(55)

A swe discussed in Section 2, we should consider only such models where s((x)) > 0. In this case the rhs. of (55) is positive. Hence, c_a is always a monotonically increasing function of x_a (and therefore a monotonically decreasing function of a). Moreover, taking into account (7), we infer from (48) that $c_a(0) = 0$, thus we also proved positivity of $c_a(x_a)$. Since these properties are crucial for a physical interpretation of c_a , let us underline that they hold only if the rst condition in (7) is full led. Let us notice also that the properties of c together with (49) in ply that for any model such that $N_{ab} = 0$ (which is the case, for instance, for all the ADE-a ne Toda models [4]) the value of c_a does not exceed that of the corresponding free model (where all $N_{ab} = 0$ and consequently all $x_a = 1$). Hence, (48) evaluated for $x_a = 1$ yields the upper bound on c_a ,

$$c_{a} = \int_{0}^{2} \frac{dt}{t} \ln f_{a}(t)$$
 (56)

Notice, however, that for a statistics of the type IIIb with R < 1 we have $x_a < 1$, so that in this case the upper bound on c_a will be lower than (56). From a physical point of view this implies that such a statistics cannot emerge in models with weak interaction and, in particular, in a free model.

It was argued in [4] that the quantity $\frac{6}{2}c_a$ (for the ordinary statistics) can be interpreted as a massless degree of freedom associated to the a-th species in the massive model. The properties of c_a which we proved above show that the interpretation of $\frac{6}{2}c_a$ can be extended to the case of a generalized extensive statistics as well. In this context, it is important to remark that for the ordinary statistics (actually, for the G entile statistics of any order) we have $\frac{6}{2}c_a$ 1 as follows from (52) (recall that L (1) = L i₂ (1) = 2=6) if all N ab are nonnegative. However, for a general statistics the upper bound (56) on $\frac{6}{2}c_a$ depends on the choice of f_a and may not equal to one. For instance, taking f_a (t) = (1 t) ^m with m > 1, we obtain $\frac{6}{2}c_a = m$ for the corresponding free theory. In such a case, the massless degree of freedom of the corresponding free particle exceeds that of a free boson. This can possibly imply that we have to restrict the choice of statistics to such f_a that $c_a = \frac{2}{6}$.

7 Examples related to a ne Toda models

7.1 Ising and K lein-G ordon m odels

The most simple examples which illustrate the features outlined above more concretely are the Ising model (A₁-m in in all ne Toda eld theory) with S() = 1 and the K lein-G ordon model with S() = 1: In both cases equation (39) is solved trivially, $x() = \exp f$ m cosh g. Then for the G entile statistics (2) we can compute the entire scaling function (41):

$$c_{G}(\mathbf{r}) = \frac{6rm}{2} \int_{0}^{Z_{1}} d\cosh \ln(1 e^{(G+1)rm\cosh}) \ln(1 e^{rm\cosh})$$

$$= \frac{6rm}{2} \int_{k=1}^{X^{1}} \frac{1}{k} K_{1}(krm) K_{1}((G+1)krm); \qquad (57)$$

where K_1 (t) is the modi ed Bessel function. We depict g (r) in Fig.2, referring to them by a slight abuse of notation as A_1 . One observes that the di erence in statistics a ects most severely the ultraviolet region. The scaling functions for di erent G converge relatively fast towards each other in the infrared regime. These appear to be common features of a general deform ed statistics. As seen from Fig.2, the behaviour of $c_{\rm g}$ (r) in the ultraviolet region (there is no rst order term in the small r expansion of $c_{\rm g}$ (r)) is similar for any nite G to that of the ferm ionic scaling function and is dimension the bosonic case (where the rst order term is present). To explain this we observe that, as follows from (57),

$$c_{G}(r) = q_{D}(r) - \frac{1}{G+1}q_{D}((G+1)r);$$
 (58)

where $q_b(r)$ is the bosonic scaling function. Now it is obvious that the storder term s on the rhs.of (58) cancel each other for any size G.

The well-known property of the asymptotic behaviour of the modi ed Bessel function, $\lim_{t \to 0} tK_1(t) = 1$, allow s us to derive from (57)

$$c_{\rm g}^{\rm e} = \lim_{r! \ 0} c_{\rm g} (r) = \frac{6}{2} \sum_{k=1}^{\rm X^{\rm d}} \frac{1}{k^2} 1 \frac{1}{G+1} = \frac{G}{G+1};$$
(59)

which is in agreement with (52) since $x_a = 1$ now. It is worth noticing that c_g^e can be idential of for every positive integer G as the electrive central charge of a minimal conformal model M (s;t) (such that st = 6(G + 1)). In particular, G = 1;2;3;4 correspond to the M (3;4), M (2;9), M (3;8), M (5;6) minimal models, respectively.

For the -ons (18) the scaling function related to the A_1 -m odels can also be computed:

$$c(\mathbf{r}) = \frac{6rm}{2} \int_{0}^{2} d\cosh \ln(1 + e^{rm\cosh}) = \frac{6rm}{2} \frac{k^{2}}{k=1} \frac{1}{k} (0)^{k-1} K_{1}(krm):$$
(60)

U sing again the asymptotic behaviour of the modil ed Bessel function, we obtain $\hat{c} = \lim_{r! 0} c(r) = -\frac{6}{2} \operatorname{Li}_2($) in agreement with (50). Here, unlike in the Gentile case, it is not easy to see whether the elective central charge \hat{c} has rational value for a given . As we discussed in Section 2, positive is to be of the form = 1=d with d positive integer. It appears then that the only d leading to rational value of c^e is d = 1.0 n the other hand, varies continuously in the range 1 0, so that any rational value of c^e not exceeding $\frac{6}{2}$ occurs here. For the Boltzm ann statistics $c_0^e = \frac{6}{2}$ is irrational. Finally, < 1 is the case of a type IIIb statistics with R < 1, which, as we discussed above, cannot emerge in a free m odel.

7.2 Scaling Potts and Yang-Lee models

Next we consider the scaling Potts model, which was studied previously in the TBA fram ework for the ferm ionic statistics in [13] and for the Haldane-W u statistics in [23]. The two particles in the model are conjugate to each other and consequently their masses are the same, $m_1 = m_2 = m$. The conjugate particle occurs as a bound state when two particles of the same species scatter. The S-m atrix of the scaling Potts model equals the m inim al S-m atrix of the A₂-a ne Toda eld theory. The corresponding quantities '_{ab}() that enter the TBA equation are given by

$$'_{11}() = '_{22}() = \frac{p_{\overline{3}}}{2\cosh + 1}$$
 and $'_{12}() = \frac{p_{\overline{3}}}{1 + 2\cosh + 1}$ (61)

Consider the scaling Potts model with both species of particles obeying the Gentile statistics of the same order G. In this case the Z_2 -symmetry of the model is preserved so

that $x_1() = x_2()$ x() and (39) reduces to a single integral equation. It appears to be impossible to nd an analytic solution x() to this equation, but it is straightforward to solve it num erically. Taking $x^{[0]}() = \exp f$ rm cosh g as the rst approximation, we can iterate (39) as follows

$$\ln x^{[n+1]}() = \operatorname{rm} \cosh \frac{2^{p} \overline{3}^{Z_{1}}}{1} d_{0} \frac{\cosh(0)}{1 + 2\cosh(0)} \ln f_{G}(x^{[n]}(0)) : (62)$$

Convergence is achieved relatively quickly (it depends on the value of m r). The results for G = 1 (which is in complete agreement with the calculation in [13]) and for G = 2 are shown in Fig. 3. To make contact with the literature, we introduced the quantity $L() = \ln f_G(x())$. One observes the typical plateau $L() = \cosh f$ for some region of when mr ! 0, which is required to derive (49). We see also that for the same value of mr the functions L() corresponding to diment G have similar proves but dimension of the plateau.

Having solved the generalized TBA equation, we can substitute x() into (41) and com – pute the entire scaling function $c_{\rm G}$ (m r). The result of the num erical computation is shown in Fig. 4. The behaviour of the scaling functions is similar to what we have already observed in the A_1 case.

Due to the fact that the scattering matrices of the scaling Potts model and the scaling Yang-Lee model are related as $S^{YL}() = S_{11}^{A_2}()S_{12}^{A_2}()$, the generalized TBA equations for the two models coincide. The only dimension is that the scaling Yang-Lee model has only one particle. Therefore its scaling function equals a half of that for the scaling Potts model.

7.3 Comparison with Haldane-W u statistics

In Section 3 we have seen that the entropy density corresponding to the G entile statistics majorizes that for the Haldane-W u statistics. It appears (at least for certain models) that an analogous relation holds for the corresponding nite-size scaling functions. Speci cally, if $c_{\rm g}$ (r) is the scaling function (41) of A_1 or A_2 m inimala ne Toda model where all species obey order G G entile statistics and $c_{\rm g}$ (r) is the scaling function (43) of the same model where the Haldane-W u statistical interaction is of the form $g_{\rm ab} = \frac{1}{G}$ ab, then for all r 0 we have

$$c_{g}(r) > c_{g}(r);$$
 where $g_{ab} = \frac{1}{G}_{ab}$ and $G > 1:$ (63)

For the A_1 case we can rigorously prove relation (63) since the solutions of the generalized TBA equations (39) and (42) are found explicitly:

$$g \ln y() + (1 \quad g) \ln (1 + y()) = m r \cosh = \ln x():$$
 (64)

This equation allows us to express x() in terms of y():

$$x() = y^{g}() (1 + y())^{g^{1}}$$
: (65)

M oreover, since $m r \cosh > 0$, we infer from (64) that

$$y() > y_0;$$
 where $y_0^g = (1 + y_0)^{g-1}$: (66)

As seen from (41) and (43), in order to establish (63) it su ces to show that $f_{G=1=g}(x()) > 1 + y^{-1}()$. The latter relation is equivalent to the inequality

1
$$(1 + y())^{\frac{1}{g}} > y^{g}() (1 + y())^{g};$$
 (67)

as can be veried by simple algebraic manipulations using form ula (65). Now it is elementary to check that (67) is valid provided that (66) holds. Thus, we proved the assertion (63) in the A₁ case. For illustration, the scaling function $c_g(r)$ for g = 1=2 Haldane-W u statistics is shown in Fig.2. It lies everywhere below $c_g(r)$ for G = 2 G entile statistics with the maxim al di erence reached in the ultraviolet region.

For a higher rank case, already for A_2 , the generalized TBA equations are integral and it is not clear whether we can compare x_a () and y_a () analytically. However, numerical computations for various G show that (63) holds in the A_2 case as well. For illustration, we present in Fig. 4 the scaling function c_g (r) for the Haldane-W u statistics with $g_{ab} = \frac{1}{2}_{ab}$.

A particular consequence of (63) is the following inequality for the corresponding central charges:

$$c_{G}^{e} > c_{g}^{e}$$
; for $g_{ab} = \frac{1}{G}_{ab}$ and $G > 1$: (68)

Here c_g^e is found from (47), (49) and (52) whereas c_g^e is the elective central charge related to the Haldane-W u statistics with $g_{ab} = \frac{1}{G}_{ab}$ and is given by [23]

$$c_{g}^{e} = \frac{6}{2} \sum_{a=1}^{X^{1}} L \frac{1}{1+y_{a}} ; \quad \text{where} \quad \ln(1+y_{a}) = \sum_{b=1}^{X^{1}} (N_{ab} + g_{ab}) \ln(1+y_{a}^{1}) : \quad (69)$$

Again, in the A_1 case we can prove relation (68) directly. Here c_c^e has a simple form (59) and therefore (68) reduces to

$$\frac{1}{1+g} > \frac{6}{2} L \frac{1}{1+y_0} ;$$
 (70)

where y_0 is defined as in (66). Notice that $g < y_0 < 1$ for $g \notin 0;1$ (since y_0 g would contradict (26)). Therefore, $\frac{1}{2} < \frac{1}{1+y_0} < \frac{1}{1+g}$. Using now a property of the dilogarithm,

L(t) <
$$\frac{2}{6}$$
t for $\frac{1}{2}$ < t < 1; L(t) > $\frac{2}{6}$ t for 0 < t < $\frac{1}{2}$; (71)

we establish the desired inequality (70).

As we discussed above, the order G of the G entile statistics is to be a positive integer. However, if we regard (47), (49) and (52) as a de nition of the quantity c_{e}^{e} , then (70) extends to any G > 1 (since the proof does not require that G be an integer) as shown in Fig. 5. Furthermore, considering G in the range 0 < G < 1, we can prove with the help of (26) that here $y_{0} < g$ and hence $\frac{6}{2}L(\frac{1}{1+y_{0}}) > \frac{1}{1+g}$ due to (71). Thus, for this range of G we have a reverse inequality, i.e.,

$$g_{G}^{e} < c_{g}^{e}$$
; for $g_{ab} = \frac{1}{G}_{ab}$ and $0 < G < 1$: (72)

As we will see below, this inequality holds for higher rank cases as well. But let us stress again that c_{g}^{e} in (72) is a formally de ned quantity which is not related directly to the G entile statistics.

The inequality for the central charges (68) is a weaker statem ent than the inequality for the scaling functions (63). Furtherm ore, (68) involves dilogarithm s, which makes its proof more complicated (already in the A_1 case we used a rather subtle property (71)). But the advantage of (68) for a numerical veri cation is that it relates numbers and not functions as (63). Moreover, since c(r) is a continuous function, validity of (68) im plies that (63) holds at least in som e ultraviolet region. Therefore, we will discuss below validity of (68) for severala ne Toda models. As a mathematical by-product, this provides us with interesting dilogarithm inequalities.

In the A_2 case, eq. (68) contains dilogarithm s in a more involved way. As seen from (49), (52) and (69), it is equivalent to the following inequality

L(x₀)
$$\frac{g}{1+g}$$
L $x_0^{1+\frac{1}{g}} > L \frac{1}{1+y_0}$; for $0 < g < 1$: (73)

Here x_0 and y_0 are determined from the following equations that follow from (49) and (69) upon noticing that N $_{11}$ + N $_{12}$ = 1

$$\mathbf{x}_0 \mathbf{f}_{1=q} (\mathbf{x}_0) = 1$$
 and $\mathbf{y}_0^{1+g} = (1 + \mathbf{y}_0)^g$: (74)

It is worth remarking that, as was noticed in [23], $\frac{6}{2}L(\frac{1}{1+y_0})$ coincides with the e ective central charge of the Calogero-Sutherland model with the coupling constant = g.

Numerical computations show that (73) indeed holds for any 0 < g < 1, that is for any G > 1 (here again we need not to restrict G to be an integer). Furthermore, like in the A_1 case, inequality (73) reverses for 0 < G < 1, i.e., for g > 1. For illustration, we depict the corresponding c_g^e and c_g^e in Fig. 5. This result provides an additional support to our claim that in the A_2 case the entire scaling function c_g (r) majorizes c_q (r) for G > 1.

It is interesting to remark that, as follows from (52) and (69), the bosonic version (G = 1 or, equivalently, g = 0) of the A₂-m inimala ne Toda model has $c_a = \frac{1}{2}$. That is, then each species in the scaling Pottsm odel (or the only species in the scaling Y ang-Lee model) appears to be a free ferm ion, whereas the entire central charge is that of a free boson (see also related comments in [23]). That is why all curves on Fig. 5 converge to the same value c= 1.

7.4 Higher rank cases

Now we discuss brie y the simplest minimala ne Toda models which have particle species with di erent masses. We will compare numerical values of \hat{g} and c_g^e again setting $g_{ab} = \frac{1}{G}_{ab}$. For this purpose we use (49) and (69), taking into account [4] that the N-matrix in these equations is given by N_g = I_g (2 I_g)⁻¹, where I_g stands for the incidence matrix of the corresponding Lie algebra g.

In the A₃ case the m asses of the three species are $m_1 = m_3 = m_2 = 2$. Then, computing c_6^e by formulae (49) and (52), we nd: \hat{c} 0:77, $c^e = 1$, c^e 1:12, c^e 1:16 for $G = \frac{1}{2}$;1;2;1, respectively. The values of c_g^e corresponding to the Haldane-W u statistics with $g_{ab} = \frac{1}{G}$ ab were found in [23]: c^e 0:89, $c^e = 1$, c^e 1:07, c^e 1:16 for g = 2;1; $\frac{1}{2}$;0, respectively. Carring out analogous computations for the A₄ case, where the masses of the four species are $m_1 = m_4$, $m_2 = m_3 = m_1$ ($\overline{5} + 1$)=2, we nd (G entile statistics): c^e 0:92, $c^e = 8=7$, c^e 1:25, c^e 1:28 for $G = \frac{1}{2}$;1;2;1, respectively; and (Haldane-Wu statistics): c^e 1:05, $c^e = 8=7$, c^e 1:20, c^e 1:28 for g = 2;1; $\frac{1}{2}$;0, respectively.

O ne can also consider a folded algebra case with two di erent m asses, nam ely $A_4^{(2)}$, where $m_2 = m_1 (5+1)=2$. In general, one assigns to the $A_{2n}^{(2)}$ m inim ala ne Toda m odel a tad-pole graph [4, 27] such that the corresponding incidence m atrix di ers from that of A_n only by 1 in the lower-right entry. Then one can check that x_a in (49) and y_a in (69) coincide with those for the A_{2n} case (a well-known fact for the ferm ionic statistics [4, 13]). Consequently, for any statistics we have c^e ($A_{2n}^{(2)}$) = $\frac{1}{2}c^e$ (A_{2n}). Therefore, the data for $A_4^{(2)}$ follow from the above results for A_4 .

Finally, in the D₄ case, where the m assess of the four species are m₁ = m₃ = m₄ = m₂ = $\frac{p}{3}$, we obtain for the G entile statistics: c^{e} 0.82, c^{e} = 1, c^{e} 1.08, c^{e} 1.09 for G = $\frac{1}{2}$;1;2;1, respectively; and for the H aldane-W u statistics: c^{e} 0.93, c^{e} = 1, c^{e} 1.04, c^{e} 1.09 for g = 2;1; $\frac{1}{2}$;0, respectively.

We see that all the above results are in agreement with (68) and (72). This, together with the more detailed results we obtained in the A_1 and A_2 cases, allows us to conjecture that these inequalities and the inequality (63) for the scaling functions hold actually for all simply-laced minimala ne Toda models.

We remark also that in all the computations of c^e in this subsection we always have the rule that the value of c_a is smaller for the species which has heavier particle (this was known for the ferm ionic statistics [4]). This observation provides an additional support to the above discussed interpretation of $\frac{6}{2}c_a$ as a massless degree of freedom of the corresponding particle.

8 Conclusion

Sum m arizing, we considered possible types of a generalized extensive statistics and established properties of the corresponding entropy densities. In particular, we established num erically (and gave some supporting analytical argum ents) that the entropy density for the G entile statistics of order G > 1 m a jorizes that for the H aldane-W u statistics if they correspond to the same m axim al occupancy. Further, we derived the therm odynam ic B ethe ansatz equation and the nite-size scaling function c(r) for a relativistic multi-particle system obeying a generalized extensive exclusion statistics. We put particular emphasis on the ultraviolet lim it of such a system . We derived an expression for an elegant form involving dilogarithm s. We discussed a physical interpretation of the 'partial' central charges c_a and argued that it possibly leads to restrictions on the choice of statistics. Finally, we observed (and partially proved) that the m a prizing properties of the G entile statistics with respect to the H aldane-W u statistics extend also to nite-size scaling functions and central charges related to the m inim al sim ply-laced a ne Toda m odels.

In the presented analysis of them odynam ic properties of a relativistic multiparticle system the single-state partition function f(t) played a key role. For a given model, if we know f(t) (at least in the therm odynam ic lim it) and the quantities '_{ab}(), then we can compute, at least in principle, the entire scaling function which provides complete therm odynam ic description of a system. In principle, f(t) should be determ inable from the corresponding H am iltonian. However, this might be a non-trivial task since the exclusion statistics of particles can di er from the exchange statistics of the elds present in the H am iltonian. Therefore, it may be more practical for a given system to x an exotic statistics a-priory and investigate whether it leads to realistic physical properties. In particular, one can obtain inform ation about the ultraviolet lim it and see if it corresponds to an appropriate conformal eld theory. As we have seen above, the di erent types (8) of f(t) lead to signi cantly di erent therm odynam ic properties. The question, which of these statistics can emerge in physical models, rem ains open.

A nother open problem is to prove rigorously the assertion (27) that the entropy density for the Gentile statistics majorizes that for the Haldane-Wu statistics. Such a proof will probably provide a deeper insight into general properties of exotic exclusion statistics. A loo it would be interesting to verify the majorizing inequalities for the scaling functions (63) and central charges (68) related to the a ne Toda models and to understand whether such a majorization is a model independent feature of the two involved statistics.

A cknow ledgem ents: I am grateful to A.Fring for proposing the problem and participation in the initial stage of the research. This work was supported in part by INTAS grant 99-01459 and by Russian Fund for Fundam ental Investigations grant 99-01-00101.

References

- [1] O W .G reenberg and A M L.M essiah, Phys. Rev. B 136 (1964) 248.
- [2] F D M .Haldane, Phys. Rev. Lett. 67 (1991) 937.
- [3] F.W ilczek, Phys. Rev. Lett. 48 (1982) 1114, 49 (1982) 957;
 Y.S.W u, Phys. Rev. Lett. 52 (1984) 2103.
- [4] T.R.K lassen and E.M elzer, Nucl. Phys. B 338 (1990) 485.
- [5] K. Schoutens, Phys. Rev. Lett. 79 (1997) 2608;
 A G. Bytsko and A. Fring, Nucl. Phys. B 521 (1998) 573, Phys. Lett. B 454 (1999) 59;
 P. Bouw knegt and K. Schoutens, Nucl. Phys. B 547 (1999) 501.
- [6] G.Gentile, Nuovo Cim. 17 (1940) 493; Nuovo Cim. 19 (1942) 109.
- [7] H.S.Green, Phys. Rev. 90 (1953) 270.
- [8] H.S.Green, Prog. Theor. Phys. 47 (1972) 1400;
 Y.Ohnuki, S.Kam efuchi, Prog. Theor. Phys. 52 (1974) 1369;
 R.Y.Levine, Y.Tom ozawa, Phys. Lett. B 128 (1983) 189.
- [9] A J.Bracken and H S.Green, J.M ath. Phys. 14 (1973) 1784;
 P G O.Freund, Phys. Rev. D 13 (1976) 2322;
 M.Cattaniand N C.Fernandes, Nuovo Cim. B 87 (1985) 70; Phys. Lett. A 124 (1987) 229.
- [10] JD. Anand, SN. Biswas and M. Hasan, Phys. Rev. D 18 (1978) 4529;
 M C. de Sousa Vieira and C. T sallis, preprint CBPF-NF-038/86 (1986);
 P. Suranyi, Phys. Rev. Lett. 65 (1990) 2329;
 A K. Rajagopal, Phys. Lett. A 214 (1996) 127.
- [11] K.Byczuk, J.Spalek, G.S.Joyce and S.Sarkar, Acta Phys. Polon. B 26 (1995) 2167.
- [12] C N. Yang and C P. Yang, Phys. Rev. 147 (1966) 303; J. M ath. Phys. 10 (1969) 1115.
- [13] ALB.Zam olodchikov, Nucl. Phys. B 342 (1990) 695; B 358 (1991) 524.
- [14] A LB. Zam olodchikov, Phys. Lett. B 253 (1991) 391.
- [15] C.Nayak, F.W ilczek, Phys. Rev. Lett. 73 (1994) 2740.
- [16] KN. Ilinski, JM F. Gunn and A.V. Ilinskaia, Phys. Rev. B 53 (1996) 2615.
- [17] A P. Polychronakos, Phys. Lett. B 365 (1996) 202.
- [18] M.V. Fedoruk, A sym ptotics: integrals and series (in Russian), (Nauka, 1987).
- [19] E.C. Titchmarsh, The theory of functions, (Oxford University Press, Oxford, 1939).
- [20] R.Acharya and P.Narayana Swam y, J.Phys. A 27 (1994) 7247;
 A.V.Ilinskaia, K.N.Ilinski and J.M.F.Gunn, Nucl. Phys. B 458 (1996) 562.
- [21] Y S.W u, Phys. Rev. Lett. 73 (1994) 922.
- [22] D.Bernard and Y.S.Wu, cond-m at/9404025 (1994);
 M.V.N.Murthy and R.Shankar, Phys. Rev. Lett. 73 (1994) 3331;
 K.Hikam i, Phys. Lett. A 205 (1995) 364;
 S.B.Isakov, D.P.Arovas, J.Myrheim and A.P.Polychronakos, Phys. Lett. A 212 (1996) 299.
- [23] A.G. Bytsko and A. Fring, Nucl. Phys. B 532 (1998) 588.
- [24] A.Fring, C.Kor and B.J.Schulz, Nucl. Phys. B 549 (1999) 579.
- [25] C.Kor, hep-th/0008200 (2000).
- [26] H W J.B lote, JL.Cardy and M P.Nightingale, Phys. Rev. Lett. 56 (1986) 742;
 I.A eck, Phys. Rev. Lett. 56 (1986) 746.
- [27] F.Ravanini, A.Valleriani and R.Tateo, Int. J.M od. Phys. A 8 (1993) 1707;
 M J.M artins, Nucl. Phys. B 394 (1993) 339.
- [28] M D.Freem an, Phys. Lett. B 261 (1991) 57;
 A.Fring, H C. Liao and D J.O live, Phys. Lett. B 266 (1991) 82.

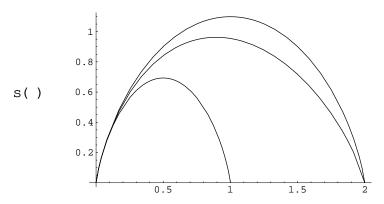


Fig. 1: Entropy densities for G = 2 G entile statistics (the upper curve), for g = 1=2 Haldane-W u statistics (the middle curve) and for the ferm ionic statistics (the lower curve).

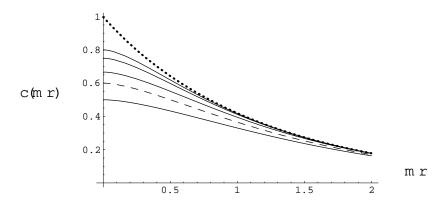


Fig. 2: Scaling functions of the A_1 -m min all a ne Toda model for the Gentile statistics of order G = 1;2;3;4 (solid curves, from down to up), for g = 1=2 Haldane-W u statistics (the dashed curve) and for the bosonic statistics (the dotted curve).

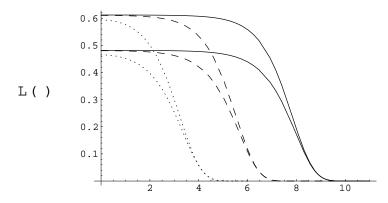


Fig. 3: Solution L () of the TBA equation for the A_2 -m inimala ne Toda model for the scaling parameterm r = 0.1 (dotted curves), m r = 0.01 (dashed curves), and m r = 0.001 (solid curves). For the same value of m r the lower curve corresponds to the ferm ionic statistics and the upper curve to G = 2 G entile statistics.

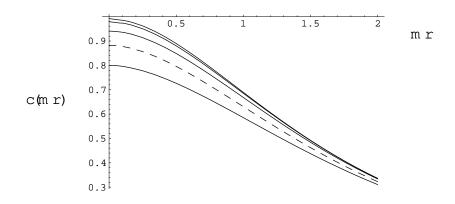


Fig. 4: Scaling functions of the A_2 -m inimal a ne Toda model for the Gentile statistics of order G = 1;2;3;4 (solid curves, from down to up) and for the Haldane W u statistics with $g_{ab} = \frac{1}{2}_{ab}$ (the dashed curve).

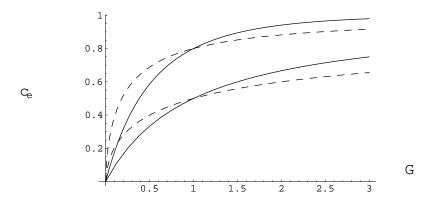


Fig.5: E ective central charge of the A₁ and A₂-m in in ala ne Toda models for the G entile statistics of order G (lower and upper solid curves) and for the Haldane-W u statistics with $g_{ab} = \frac{1}{G}_{ab}$ (lower and upper dashed curves).