A sym m etry distributions and m ass e ects in dijet events at a polarized HERA $^{\rm 1}$

M.M. aul^a, A.Schafer^a, E.M. irkes^b, and G.R.adel^c
^a Institute for TheoreticalPhysics, 93040 Regensburg, Germ any.
^b Institute for TheoreticalParticle Physics, 76128 Karlsruhe, Germ any.
^c CERN - Div.PPE, 1211 Geneve 23, Switzerland.

The asymmetry distributions for several kinematic variables are considered for nding a systematic way to maximize the signal for the extraction of the polarized gluon density. The relevance of mass elects for the corresponding dijet cross section is discussed and the dilerent approximations for including mass elects are compared. We also compare via the program s Pepsi and M epjet two dilerent M onte Carlo (M C) approaches for simulating the expected signal in the dijet asymmetry at a polarized HERA.

PACS: 13.60 Hb, 13.85 Hd, 12.40 Ee Keywords: deep inelastic scattering, sem i inclusive m ass e ects, angle distribution

 $^{^1\}mathrm{W}$ ork supported in part by BM BF

1 Introduction

The isolation and investigation of the polarized gluon parton distribution is one of the most interesting topics for deep inelastic scattering. The three main approaches are the analysis of dijet events, on which we will concentrate here, the Q^2 dependence of structure functions [1], and the production of charm ed particles [2]. Up-to-date parton distributions based on all experimental input available do not yet determ ine the form of the polarized gluon distribution with any degree of reliability [3]. This underscores the great signi cance of a polarized HERA, where all three approaches described above would be feasible.

In the analysis of dijet events two di erent processes have to be taken into account, the photon-gluon fusion (PGF) and the gluon brem sstrahlung (GB), see Fig. 1. Only the photon-gluon fusion allows to analyze the gluon parton distribution, while the gluon brem sstrahlung is a background process. In the following we will investigate to which extend we can get information about the PGF events from the polarized dijet cross section. For this purpose we discuss in the rst section, after some remarks to the kinematic cuts used, the in uence of quark and remnant m asses on the dijet cross section in di erent MC approaches. In the second section we analyze the spin asymmetry of dijet events as a function of several kinematic variables. We present a method of how to not suitable cuts in these kinematic variables so that the signi cance of the asymmetry signal becomes largest. This is a continuation of the discussion started in [4], where the discussion was concentrated on the kinematic variable x_g , the fractionalm omentum carried by the gluon.

The discussion is done on the level of parton jets because on this level the QCD im – proved parton m odel provides a well de ned theory, where comparison of di erent MC approaches is possible in a quantitative way. Moreover, this will be the bases for more parameter-dependent additions like parton showering, to describe higher-order e ects, and fragmentation. We should stress, however, that the advances in jet reconstruction justify a discussion on this level. For the simulations we use the following two MC generators P epsi and M epjet. P epsi is a polarized add-on package to the unpolarized Lepto-6.5 code. The general principles are the same as in the earlier version P epsi 1 [6]. The code contains m assless partonic cross sections, where the e ects of heavy quark m asses and rem nant target m asses are taken into account by constraints re ecting energy-m om entum conservation of m assive particles.

As to the M epjet code [7] we will here use two versions. The rst one neglects quark and target rem nant m asses, even charm and bottom quarks are treated as m assless. The second one contains the quark m asses in the photon-gluon fusion cross section, but neglects the in uence of the target rem nant m ass. W e use this fact to dem onstrate the quark and rem nant m ass threshold e ects in our simulations by comparing the P epsi with the M epjet results. W e show that those e ects are sm all for QCD brem sstrahlung and large for photon-gluon fusion.

2 Masse ects and kinematics

The calculations are done for HERA energies, i.e., 820 GeV protons are scattered o 27.5 GeV electrons. The cuts used are compatible with the present detectors at HERA. The option of polarized protons is discussed as a possible HERA upgrade [4]. We use the following maximal kinematic cuts:

$$10^{5} < x < 1$$

$$03 < y < 08$$

$$5 \text{ GeV}^{2} < Q^{2} < 100 \text{ GeV}^{2} :$$
(1)

 $Q^2 = q^2$ is the virtuality of the photon, $x = Q^2 = (2P - q)$ the usual B jorken x, y =q)=(P k), and k the momentum of the incoming lepton. The cut in 2 Q is guided (P by the idea that we look for such a kinem atic range, where the fusion process is by far dom inating the brem sstrahlung process (see also [4]). This is, of course an indirect e ect because the low Q^2 in plies small x, which in principle accounts for the large gluon contribution. The cut y > 0.3 does not originate from detector requirements, but is due to the fact that the spin-dependent part of the cross section, which is proportional to y=2), becomes small for smally. The very point is that it is not possible with y (1 totally inclusive m ethods to single out the photon-gluon fusion contribution. This would be possible by triggering on charm or bottom quarks, but those particles can only be detected indirectly, which is connected to losses in statistics. So, by combining both methods one can get a quite reliable method of extracting G from DIS data. For the detection of the jets we use an algorithm which may be called a combined z-s-cone scheme [Eq. (3)]. This is done in order to be able to work in the same jet scheme in Pepsi/Lepto and Mepjet because in this point the two codes dier substantially. The following parameters are set:

$$\begin{array}{rcl} z_{m\,in} &=& 0.04 \\ \widehat{s}_{m\,in} &=& 100 \, \mathrm{GeV}^2 & \mathrm{Pepsi} \\ \mathrm{s}_{ijm\,in} &=& 100 \, \mathrm{GeV}^2 & \mathrm{Pepsi}; \, \mathrm{Mepjet} & (2) \\ \mathrm{R}_{m\,in} &=& 1.0 \\ \mathrm{p}_{\mathrm{Tm\,in}} &=& 5 \, \mathrm{GeV} : \end{array}$$

 $z_{m in}$ is the minimum of $z = (P \quad p_{t}) = (P \quad q)$ for the two jet fourmomenta p_{t} in a dijet event. The value $z_{m in} = 0.04$ is the default value of Lepto-6.5. $s_{m in}$ is de ned via $s := (p + q)^2$, where p is the fourmomentum of the incoming quark. The s cut is ine ective due to the large p_T cut. We furthermore require for the invariant m assof the two jets $s_{ij} := (p_1 + p_2)^2 > 100 (G \text{ eV})^2$, where p_1 and p_2 are the two jet fourmomenta. It has to be noticed that the cuts in Q^2 and p_T are the smallest values possible in order to get reliable results within the LO cross sections. For smaller values NLO e ects become dom inant and the LO simulations are no longer applicable in a reliable way. $R_{m in}$ denes

the m inim alcone distance which two partons must have in order to belong to di erent jets. The cone distance is given by the Pythagorean sum of azim uthal deviation and pseudo rapidity di erence , i.e.:

$$R = \frac{q}{()^{2} + ()^{2}} :$$
 (3)

Finally, for $_{\rm S}$ we use the one-bop expression with $_{\rm QCD} = 151 \, \text{MeV}$ (which is the value for $_{\rm QCD}$ over the bottom threshold), i.e.:

$$_{\rm S} (Q^2) = \frac{4}{(11 - \frac{2}{3}n_{\rm f}) \ln (Q^2 = \frac{2}{Q_{\rm CD}})}$$
 : (4)

For $_{en}$ we use the standard form as in plan ented in Jetset [9]. For the interesting asymmetries, i.e., the ratio of the polarized and the unpolarized cross section, these coupling constants will cancel out. Regarding the parton distributions, we use the set 'G luon A' from G ehrm ann and Stirling [10] as the polarized one and the 'G RV leading order (LO) set' given in [12] as the unpolarized one. For the observables discussed here we have checked that the qualitative behavior is the sam e for the standard LO scenario discussed in [11]. The in uence of several di erent models of G on the polarized dijet cross section has been discussed in [4].

We rst focus on the angle between the spatial momenta of the exchanged photon and the outgoing quark jet. From a theoretical point of view we can de ne an angle

th as the angle between the exchanged photon and the outgoing quark jet in the om system of the two outgoing jets. Then, in Fig. 2 the upward going jet 1 would be a quark jet and the downward going jet 2 would be an anti-quark jet or a gluon jet. Such a de nition, although interesting for theoretical considerations, is not accessible experimentally because one cannot distinguish between quark, anti-quark and gluon jets. An experimentally accessible de nition (^{exp}) would be that ^{exp} is the intersection angle (sm aller than 90 degrees) between the line formed by the two jets in their on system and the incoming photon. th is connected with the variable z from Eq. (2) via the relation $z = \cos^2$ (th=2). In order to isolate the pure spin-dependent contribution one rst regards the cross sections for anti-parallel (d ("#)) and parallel spins (d ("")) of the colliding proton and electron beam s. O ne then takes the mean and half of the di erence of the di erential cross sections of the two polarization con gurations:

$$d = \frac{1}{2} (d ("#) + d ("")) ;$$

$$d = \frac{1}{2} (d ("#) d ("")) :$$
(5)

In Fig. 3 we compare the polarized and unpolarized $^{\rm th}$ distributions and the predicted asymmetries as calculated with P epsi (led squares) and M epjet (histogram). The large deviations for the photon-gluon fusion cross sections are due to the treatment of the quark m asses and target remnant m asses. For the shown M epjet results quark m asses

and target rem nant m asses are neglected com pletely. In P epsi/Lepto they are taken into account via threshold e ects only, i.e., the energy and m om entum must be fullled when the quark m asses and rem nant m asses are added to the jet four-vectors, whereas the cross sections in P epsi/Lepto are calculated form assless partons. A s F ig. 3 show s, both e ects are nearly absent for the gluon-brem sstrahlung process, while they play a crucial role for the photon-gluon fusion. M oreover, the e ect due to the target rem nant m ass is dom inating. E ectively this rem nant m ass is included into the Lepto code in such a way that not only the m assive quark anti-quark pair, but also the rem nant has to be generated from the m om entum four-vectors of the incom ing photon and proton. In the case of the gluon brem sstrahlung such an e ect is absent because as gluons are m assless there is e ectively no energy necessary to radiate a gluon.

To demonstrate this we take an upgraded version of M epjet, which takes into account the exact cross section for photon gluon fusion with quark masses and compare this to a Pepsi run where we substitute the target remnant by a simple massless gluon (see Tab. 1). In all cases we take the heavy quark masses to be $m_c = 1.35$ GeV and $m_{\rm b} = 5 \, \text{GeV}$, as used in standard Jetset. The two cross sections are qualitatively in agreem ent. Note that they may not agree exactly because Pepsi/Lepto takes quark masses into account only via threshold constraints, i.e., energy-momentum constraints inserted into massless cross sections, while M epjet in the unpolarized case takes quark m asses exactly into account. Unfortunately, there is so far no polarized version of the m assive M epjet available. Besides, as the agreement shows, the Pepsi/Lepto im plem entation of quark m asses is a quantitatively good approximation to the exact quark m ass treatm ent, and, m oreover, the absolute e ect of the quark m asses in the nal state is only about 5-6% of the total cross section. W hen taking into account also the mass of the rem nant, the photon-gluon fusion cross section is reduced by another 10% . There is no corresponding reduction in the brem sstrahlung cross section. This is due to the fact that for emitting a gluon, which is massless by itself, the energy can be in principle arbitrarily sm all.

M oreover, the quark m ass e ects, as in plan ented in P epsi enter the polarized and the unpolarized cross sections in the sam e way. For the asymmetries, displayed in the last row of F ig. 3, the agreement between the two programs is consequently nearly exact. This on the other hand means that for asymmetry calculations we can use the massless program to get proper results. The numbers for the total cross sections are given in Tab. 1 for the unpolarized case and in Tab. 2 for the polarized case. The errors are the statistical M C errors, an inclusion of the systematic errors from parton distribution uncertainties etc. cannot be done in a reliable way. But taking the precision of present data as used in [10] for example, one could accept a systematic error of at least 10% to be realistic.

	cross sect. [pb] GB event		cross sect. [pb] PGF-event	
M epjet (1) m assless version	204:1	0 : 8	1057 : 6	3:3
M epjet (2) exact quark m asses	205 : 8	1:1	991 : 5	2:5
Pepsi/Lepto (1) approx. quark m asses	206 : 4	3 : 0	980 : 4	13:8
Pepsi/Lepto (2) approx.quark and rem nant m asses	205 : 5	3 : 0	897 : 0	12 : 7

Table 1: Treatment of quark masses in Pepsi/Lepto and Mepjet in the unpolarized case.

3 A sym m etry distributions and optim ization ofkinem atic cuts

F ig. 3 shows that the asymmetry is largest for angles th, where the axis formed by the two jets lies close to the spatialmomentum of the incoming photon, and that the quark jets in the gluon brem sstrahlung are accumulated slightly for the unpolarized case and distinctly for the polarized case close to the incoming photon. This has quite a natural reason as the quark jet in gluon brem sstrahlung is ordinarily more energetic than the respective gluon jet.

In Tab. 2 we give the integrated polarized cross sections. One should note again that the di erences for the photon-gluon fusion come from the fact that in M epjet quark masses are neglected. For a detailed discussion of the in uence of quark masses on two and three jet rates see [8] and references therein. The most important question is how the signi cance of the asymmetry A = - can be amplied by suitable cuts. We will discuss several kinematic variables in the following. Let us rst concentrate on the angle exp. As there is no possibility to distinguish with 100% reliability quark- and gluon jets, only the angle between the axis formed by the dijet in its on frame and the incoming photon in the same frame exp is experimentally accessible. Of course then the asymmetry is large for sm all exp, which can be already deduced from Fig. 3, but on the other hand a cut \max_{max}^{exp} also means besses in statistics. To get some feeling whether the signal could be improved, when imposing a \max_{max}^{exp} cut, we denote the asymmetry A.

	cross sect. [pb] Pepsi(2)		cross sect. [pb] M epjet (1)		
GB-event	3.80	0.12	3 . 93	0.02	
PGF-event	-37.71	0.63	-43 . 47	0.15	

Table 2: Polarized cross sections () for the kinem atic used in the paper, comparing P epsi(2) and the M epjet (1) program .

(The choice of the basis ten is made to simplify rescaling for di erent lum inosities.)

$$sc := log_{10} (A = A) :$$
 (6)

M oreover, the logarithm ic representation has the advantage to make it easier to plot large num erical ranges for $A = A \cdot A$ s the asym m etry is small for our kinem atics, one can derive an approximative formula for the quadratic error of the asym m etry with only the lum inosity and the unpolarized cross section:

$$A = 2 \frac{N_{""} N_{\#}}{(N_{""} + N_{"\#})^3} \quad q \frac{1}{2L [pb^{1}]_{unpol:}} \quad (7)$$

We can eliminate the luminosity from the signi cance formula by de ning the reduced signi cance scr:

sc :=
$$\log_{10} \frac{2}{PA} \frac{s}{(m + m_{\#})^3} + \frac{1}{2} \log_{10} (L \ [pb^{-1}])$$

= : $scr + \frac{1}{2} \log_{10} (P^2 L \ [pb^{-1}])$: (8)

Here $P = P_e P_p$ is the degree of polarization, which is the product of the degree of polarization of the proton beam P_p and the electron beam P_e , to include the e ect of beam polarizations di erent from 100%. In this case the asymmetry is reduced while the absolute error, which depends approximately only on the unpolarized cross section, remains constant. In the following, if not something else is stated explicitly, the asymmetry plots will correspond to a degree of polarization of 100%. The lum inosity L [pb¹] is given per relative polarization, i.e., $N_{m} = L_{m}$ and $N_{m} = L_{m}$. If so is zero or even negative then the error is as large or even larger than the signal. For a realistic

experiment sc should at least yield a number of 0.6, then one can set four bins with a two sign a signal each. The de nition of scrallows to nd the optimal cut for a maximal signi cance by a bok on a single diagram. It is just a very econom ical way of visualizing the optim al parameter without trying several MC runs. In the following we plot the asymm etries versus several variables together with the reduced signi cances scr for the corresponding m inim alor m axim alcuts. In order to dem onstrate the usefulness of this concept we show in Fig. 4 the asymmetry and scr for the experimentally accessible and z^{exp} region. z^{exp} is the minimum of the two z values that belong to the two jets in Fig. 2. Both variables are closely related to each other because the more energetic one of the two parton jets is as compared to the other, i.e., the smaller z^{exp} is, the closer this jet will be aligned to the incoming photon in the frame de ned in Fig. 2, i.e., the smaller is the angle $exp} (z^{exp} = \cos^2)$ (180) e^{\exp})=2)). The asymmetry over both variables is displayed in Fig. 4. In both cases, the gluon brem sstrahlung reduces the asymmetry signal coming from photon-gluon fusion alone because the spin-dependent contributions to both processes di er in sign. From the shape of the asymmetries (left column in Fig. 4) one could suspect that a suitable \max_{max} or z_{max}^{exp} cut would increase the measurable asymmetry signal. However, the signi cance plots on the right show that this is not the case. The reason for this is that the spin-dependent contribution is sm all, at m ost ten percent of the unpolarized cross section, and therefore the error [see Eq. (7)] is approximately anti-proportional to the square root of the unpolarized cross section alone. W ith decreasing exp_{max}^{exp} or z_{max}^{exp} , as can be seen in Fig. 3, the unpolarized cross section is reduced and therefore the error increases, over-compensating the gain in the asymmetry signal. As an illustration Fig. 5 shows the expected experimental errors for a lum inosity of L = 100 pb¹ per relative polarization, i.e., L = 200 pb¹ in total. The assumed electron and proton polarization is 70% each. The asymmetry is sizable using realistic cuts for the HERA machine. The envisaged lum inosity allows to extract a clear and distinct signal in ve bins, for example. The rst bin corresponds $m_{max}^{exp} = 28^{\circ}$. The reduced signi cance for this cut in Fig. 4 is scr = 02232. For to $L = 100 \text{ pb}^{1}$ per relative polarization and a degree of polarization of P = 0.5 this corresponds to a relative error of 0.334.

We now turn to the p_T distributions in the lab system, see Fig. 6, where the maximum and the minimum p_T of the two jets is plotted. For pure photon-gluon fusion, the asymmetry is growing for larger $p_{T\,\mu}$ ax. Taking into account gluon brem sstrahlung the asymmetry is not only reduced, but also decreases above $p_{T\,\mu}$ ax = 25 G eV. The behavior for $p_{T\,\mu}$ in is similar. Moreover, as a glance to the reduced signi cances shows the relative error is increasing for increasing p_T cuts so that we recommend to choose, in spite of the behavior of the asymmetries, the p_T cut not larger than 5 (G eV)².

The same is true for the variable y, see Fig. 7, where again by increasing the $y_{m in}$ cut one gains in asymmetry but loss signi cance. The only way to increase the signi – cance is by choosing a denitem inimal cut for the invariant dijet mass s_{ij} , which should be of the order $s_{ijm in} = 250 \text{ GeV}^2$. However, it was shown in [4] that for unpolarized

jet production it is advisable to choose $s_{ijm in} = 500 \text{ GeV}^2$ in order to m in in ize next to leading order e ects. A corresponding analysis for the polarized case awaits the im plementation of the polarized NLO cross sections into M epjet. As can be seen in Fig. 7, the losses in statistics for such cuts are not considerable.

The last variable discussed here is Q. The asymmetry distribution is nearly constant as a function of Q, so this is a completely uninteresting variable for improving the signi cance. On the other hand, as we show below, a suitable cut in Q allows to change the ratio of photon-gluon events to gluon brem sstrahlung events. In Fig. 8 we show the ratio of the total asymmetry and the pure gluonic asymmetry. The in uence of gluon brem sstrahlung on the asymmetry increases for smaller $Q_{\rm min}^2$. The signi cance is considerably larger for small values of $Q_{\rm min}^2$, so one may think of choosing $Q_{\rm min}^2$ as small as $Q_{\rm min}^2 = 5 \, {\rm G} \, {\rm eV}^2$ in the envisaged HERA experiments for extracting the polarized gluon density.

In sum m ary we have found that the two program s P epsi and M epjet (in the m assless version) agree for the predicted asymmetries, as the mass e ects enter the polarized and unpolarized cross sections in Pepsi in the same way and therefore do not contribute to the asymmetry. For a polarized HERA the invariant dijet mass s_{iim in} plays a very special role, as it is the only variable where the signi cance of the dijet asymmetry signal can be slightly in proved by increasing the minim al cut. For the invariant dijet mass one should choose an $s_{ijm in}$ cut between 250 and 500 GeV². In all other cases studied here, it is advisable to choose small minimal cuts for e^{xp} ; z; p_T; y; Q² in order to maxim ize the signi cance. However, the nalchoice of those cuts will be dictated by future studies com paring LO and NLO polarized calculations. We have shown that the in uence of quark masses on the gluon brem sstrahlung cross section is negligible, while it is substantial for the photon-gluon fusion. A very dom inant e ect for the photon-gluon cross section may also arise from the remnant mass, which makes corrections on the 10% level. We have furtherm ore reproduced the observation that for a polarized HERA the asymmetry signal is sizable and highly signicant for the envisaged lum inosity of 100 pb¹ per relative polarization and 70% beam polarization.

A cknow ledgm ent: The authors thank G. Ingelm an, A. De Roeck, T. Gehrm ann, and H. Ihseen for helpful discussions. M. M. and A. S. thank the BMBF, DESY and MPI fur K emphysik, Heidelberg for support.

References

- [1] T.Gehrm ann, W.J.Stirling Phys. Rev. D 53 (6100) 1996;
 M.Gluck, E.Reya, M.Stratm ann, W.Vogelsang, Phys. Rev. D 53 (4775) 1996.
- [2] A.D.W atson, Z.Phys.C 12 (123) 1982;
 G.Altarelli, W.J.Stirling, Part. World. 1 (40) 1989;

M. Gluck, E. Reya, W. Vogelsang Nucl. Phys. B 351 (579) 1991; T. Morii, S. Tanaka, T. Yamanishi Phys. Lett. B 322 (253) 1994; N. I. Kochelev, T. Morii, T. Yamanishi, Phys. Lett. B 405 (168) 1997.

- [3] S.FortePolarized structure functions: a status report.DFTT-57-96,0 ct 1996.15pp. Invited talk at 14th InternationalConference on Particles and Nuclei (PANIC 96), W illiam sburg, VA, 22-28 M ay 1996, and at 12th InternationalSym posium on Highenergy Spin Physics (SPIN 96), Am sterdam, Netherlands, 10-14 Sep 1996. e-Print A rchive: hep-ph/9610238.
- [4] A. De Roeck, J. Feltesse, F. Kunne, M. Maul, A. Schafer, C.Y. Wu, E. Mirkes, G. Radel, prospects for measuring G from jets at HERA with polarized protons and electrons In *Hamburg 1995/96, Future physics at HERA * 803-814. e-Print Archive: hep-ph@xxx.lanlgov - 9610315; J.Feltesse, F. Kunne, E. Mirkes, Phys. Lett. B 388 (1996) 832.
- [5] G. Ingelm an, A. Edin, J. Rathsm an, Comp. Phys. Commun. 101 (108) 1997.
- [6] L.Mankiewicz, A.Schafer, M.Veltri, Comp. Phys. Commun. 71 (305) 1992.
- [7] E. Mirkes, D. Zeppenfeld, Phys. Lett. B 380 (1996) 205; The program can be obtained on request by the authors.
- [8] G. Vicente and R. Garcia, Oct. 1996. 95pp. PhD. Thesis. e-Print Archive: hepph@xxx.lanlgov - 9703359.
- [9] T.Sjostrand, Computer Pysics Commun. 82 (1994) 74.
- [10] T.Gehrmann, W.J.Stirling, Phys. Rev. D 53 (6100) 1996.
- [11] M.Gluck, E.Reya, M. Stratmann, W. Vogelsang, Phys. Rev. D 53 (4475) 1996.
- [12] M.Gluck, E.Reya, A.Vogt, Z.Phys.C 67 (433) 1995.

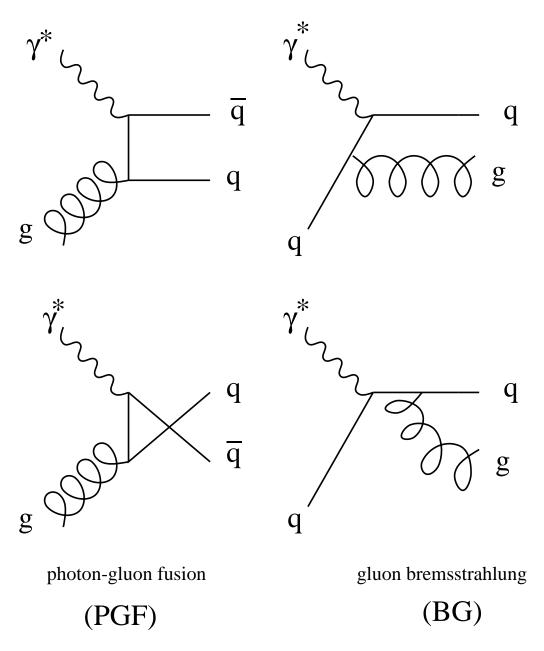


Figure 1: Feynm angraphs of photon-gluon fusion and gluon brem sstrahlung.

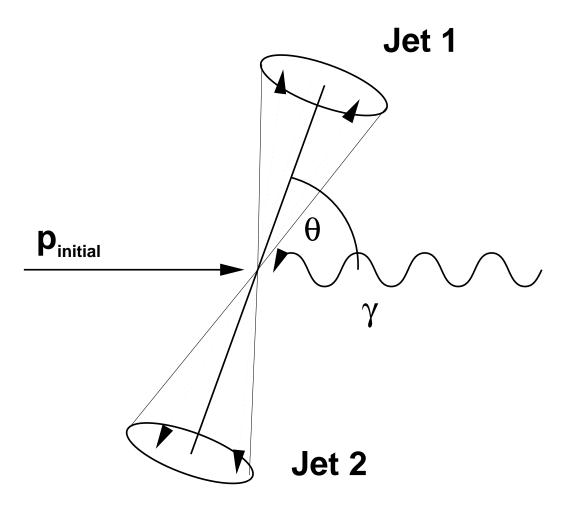


Figure 2: De nition of the angle : From a theoretical point of view an angle th can be de ned by the angle between the spatial momenta of the exchanged photon and the outgoing quark in the on system of the two outgoing jets. Then the upward going jet 1 is a quark jet and the downward going an anti-quark or a gluon jet. But such a de nition is not accessible experimentally because one cannot distinguish between quark, antiquark and gluon jets. An experimental accessible de nition (^{exp}) is that ^{exp} is the intersection angle (sm aller than 90 degrees) between the line formed by the two jets in their on system and the incoming photon line.

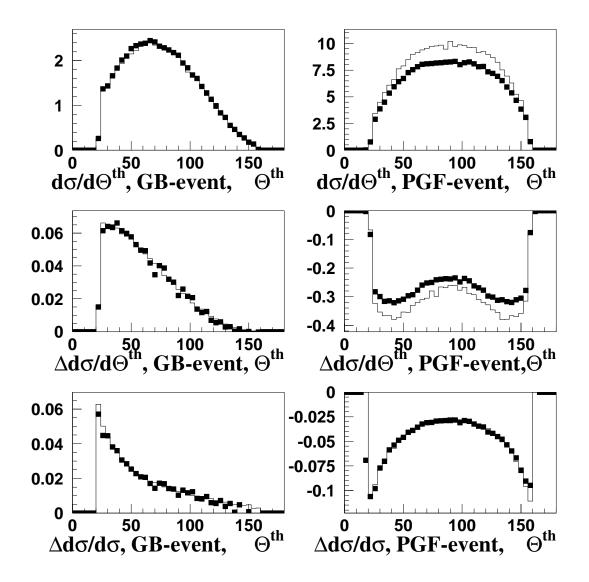


Figure 3: In uence of quark-m asse ects to the unpolarized and polarized dijet cross sections. We show the results of the m assless M epjet program (histogram) and the P epsi code (full squares), where quark-m ass e ects and rem nant-m ass e ects are included. The units are in pb/degree.

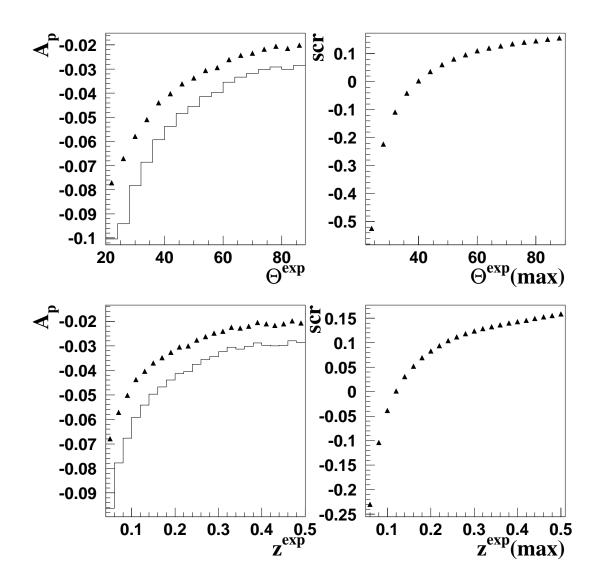


Figure 4: A symmetry for proton beam A_p and reduced signi cance (scr) for the expand z^{exp} distributions. The histogram on the left hand side shows the asymmetry for photon-gluon fusion only. The triangles show the real asymmetry, which contains gluon brem sstrahlung as well as photon-gluon fusion. The pictures on the right show the signi cance (scr) plotted against the exp_{max} cut and z_{max}^{exp} cut, respectively. The data are simulated with P epsi.

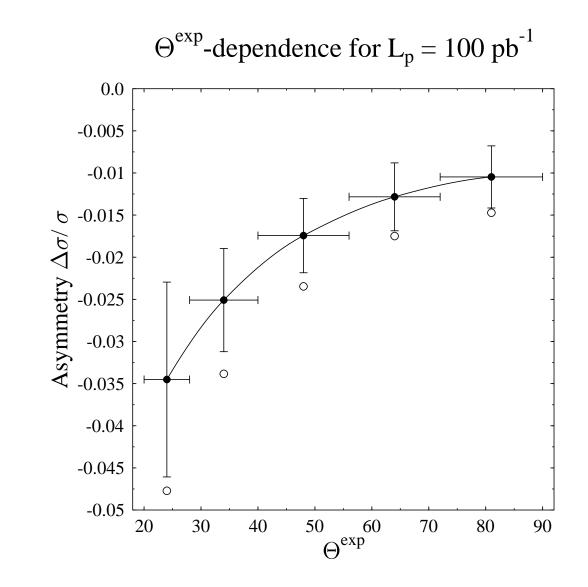


Figure 5: Experimentally accessible asymmetry versus $^{\exp}$. The data are taken from the Pepsi run. The full circles denote the total asymmetry, while the empty circles are the asymmetry if the gluon brem sstrahlung process is switched o. The horizontal bars denote the binning width. In the plot we assumed that proton and electron beam polarizations are 70% each. The error bars show the expected experimental error for 100 pb¹ per relative polarization.

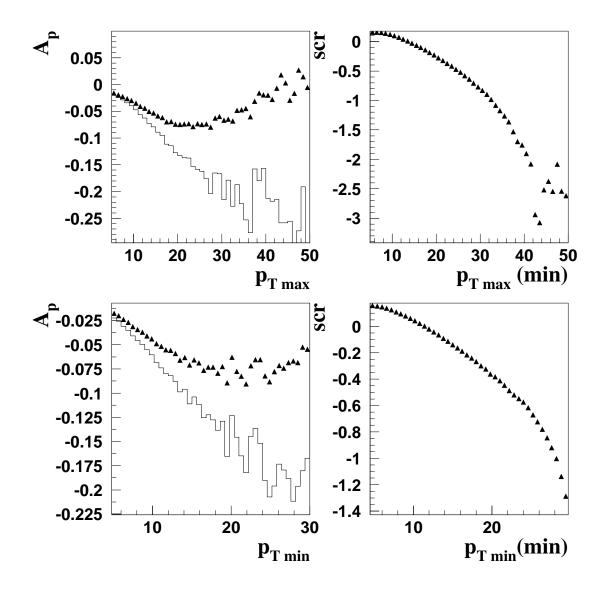


Figure 6: A symmetry A_p and reduced signi cance (scr) for the $p_{T,max}$ - and $p_{T,min}$ distributions. The histogram on the left hand side shows the asymmetry for photon-gluon fusion only. The triangles show the real asymmetry, where gluon brem sstrahlung together with the photon-gluon fusion is taken into account. The pictures on the right show the signi cance versus $p_{T,max}$ and $p_{T,min}$ lower boundaries. The data are simulated with P epsi.

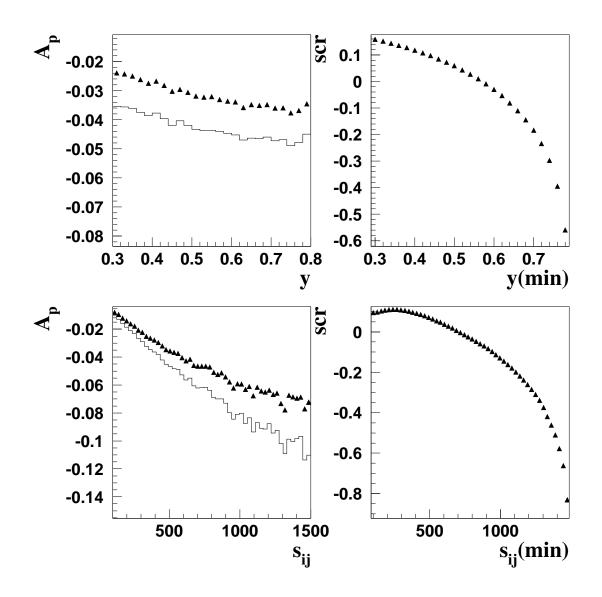


Figure 7: A sym m etry A_p and reduced signi cance (scr) for the y-and s_{ij} distributions. H istogram : no gluon brem sstrahlung; triangles: full asym m etry. D ata from P epsi. The plots on the right show the signi cance as a function of y (m in) and s_{ij} (m in), respectively.

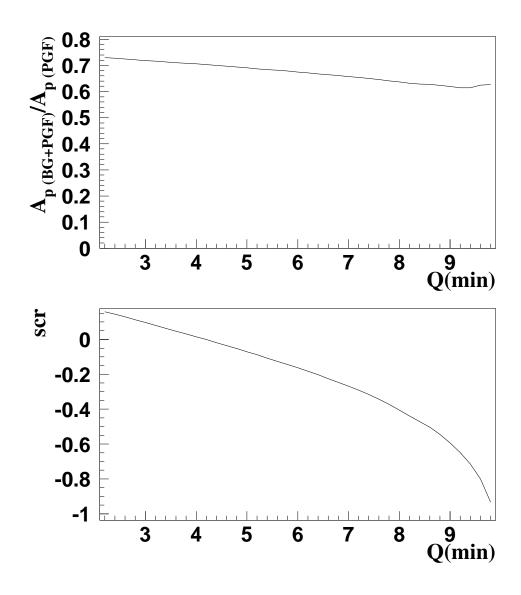


Figure 8: Ratio of the total asym m etry to the pure gluon initiated asym m etry (top) and reduced signi cance scr as a functions of Q (m in) (bottom); P epsidata.