G auge-M ediated Supersymmetry B reaking Signals in an E lectron-P hoton C ollider

Am bar Ghosal¹, Anirban Kundu² and Biswarup Mukhopadhyaya³

M ehta Research Institute, Chhatnag Road, Jhusi, A llahabad – 221 506, India

A bstract

We show the usefulness of an e collider with backscattered laser photons in unveiling the signatures of G auge-M ediated Supersymm etry B reaking m odels, with a right selectron as the next LSP. We also show how the signal can be distinguished from the Standard M odel background as well as from signals of m inimal supersymm etry.

PACS numbers: 14.80 Ly, 13.85 Qk, 12.60 Jv

¹E lectronic address: am bar@ m riemet.in

²E lectronic address: akundu@mriemet.in

³E lectronic address: biswarup@mriemet.in

1. Introduction

Supersymmetry (SUSY), if exists, must be broken, and the intriguing question is how. Due to the fact that it cannot be broken in a phenom enologically consistent way in the observable sector [1], one is forced to envisage a hidden sector where SUSY breaking takes place. How this breaking is conveyed to the observable sector is a point of debate. The most popular theory is that the breaking is transmitted through gravitational interaction, which is common to both the hidden and the observable sectors [2]. In this class of models, which necessarily have the gravitino whose mass is at or above the electroweak scale, and alm ost invariably have the lightest neutralino $\frac{0}{1}$ as the Lightest SUSY Particle (LSP), the one with the minim alparticle content is known as the M inim al Supersymmetric Standard M odel (M SSM).

A nother idea which has recently received considerable attention is that SUSY breaking is dynam ically conveyed to the observable sector by m eans of a messenger sector (MS), through the standard m odel gauge interactions. To m aintain gauge coupling uni cation, one chooses the sim – plest ansatz (though by no m eans a necessary one [3]) that the MS consists of chiral super elds and , which belong to a complete representation of any G rand Uni cation gauge group (e.g., $5+5^{-}$ or $10 + \overline{10}$ of SU (5), or $16 + \overline{16}$ of SO (10)). The hidden sector and the MS are coupled by m eans of a gauge singlet super eld S, whose scalar and auxiliary components develop vacuum expectation values (VEV) in the hidden sector ¹ This breaks supersymmetry in the MS through a term S in the messenger superpotential. The quarks and leptons in the MS transform vectorially under the standard m odel (SM) gauge groups, and gauginos get their SUSY-breaking m asses through one-bop e ects involving these MS elds. Consequently, the sferm ions get their m asses at two-bop level. These class of m odels are known as G auge-M ediated SUSY B reaking (GMSB) m odels [4].

A common feature of all the GM SB models is a light (by the standard of terrestrial experiments) gravitino, which is invariably the LSP. Depending on the structure of the MS, a right slepton or the lightest neutralino can be the Next LSP (NLSP). If we demand perturbative gauge couplings upto the unication threshold, the number of messenger generations N_{gen} (of quarks and leptons) cannot be greater than four if they belong to the $5 + \overline{5}$, and one if they are in either $10 + \overline{10}$ or $16 + \overline{16}$ (a generation of $10 + \overline{10}$ is equivalent to three $5 + \overline{5}$ generations). Generally speaking, the NLSP is the lightest neutralino if N_{gen} = 1, and alm ost always a right slepton if N_{gen} = 3 or 4. In addition to the Higgsino mass parameter and the quantity tan (the ratio of the two Higgs VEVs), the complete mass spectrum is more or less determined with one single input, , the ratio of the VEVs of the auxiliary and the scalar components of the super eld S. The overall scale of the messenger sector (to be designated as M here) has a relatively minor role, as it comes in only through the renorm alisation group equations giving the evolution of the various parameters.

The question that naturally arises is which one (if any) of the competing schemes of SUSY breaking is more likely to be chosen by nature. This is more than merely a matter of curiosity, since the breaking mechanism in turn a ects low energy phenomenology, based on which the various

 $^{^1\}mathrm{T}\,\mathrm{he}$ scalar component of S may, alternatively, have an explicit mass term .

SU SY search program m es are being carried out in collider experiments. In a GM SB scenario, if the lightest neutralino is the NLSP, it is almost B ino over a large region of the parameter space, and decays into a photon (or a Z) and a gravitino. Thus, the signal will consist of one or two photons in the nal state, accompanied by missing energy. Such signals in LEP-2 [5], Ferm ilab Tevatron [6] and the Next Linear collider (NLC) [7] have been extensively investigated. As there is almost no loss in branching fraction for nal-state photons, cross-sections for such processes like e^+e^- , e^+e^- ! e^+e^- etc. are much larger in GM SB than in M SSM, and detection of GM SB is going to be straightforward.

On the other hand, if a right slepton is the NLSP, then the basic nal states arising from its decay sequence are the same as in those in M SSM. This can be best understood by considering the case when the three right sleptons are practically degenerate (described in the literature as the Slepton co-N LSP scenario' [8]). A pair of right selectrons produced in e^+e^- collision will then lead to e⁺e + E, since each selectron is liable to decay into an electron and a gravitino. The very same nalstate occurs from a selectron pair in MSSM. It has been contended that in GMSB, the selectron will in general show longer tracks, due to its larger lifetim e. How ever, this may not be the case all over the param eter space, particularly when the gravitino m ass is on the higher side. One, therefore, has to do a painstaking analysis of kinem atic distributions such as the distribution in m issing energy, where the baing factor is always the whole plethora of unknown parameters in any of the models concerned. Also, in such cases, pair-production of the lightest neutralino, which is another possible way of revealing GM SB signals, may be kinem atically disallowed due to generally enhanced superparticle masses with a large number of messenger generations. Thus it is very much desirable to look for situations in the selectron NLSP scenario where the dom inant nal states are di erent from those expected in M SSM. In this paper, we suggest that an e collision experiment, perform ed with laser backscattering in a linear electron-positron collider, may be useful for this purpose.

The utility of an e collider in probing a large area of the parameter space has already been pointed out [9]. Typically, a selectron together with the lightest neutralino is expected to be most copiously produced there. The interesting thing is that, while in M SSM the end result is a single electron with m issing energy, a G M SB scenario with a selectron N LSP leads to three electrons plus m issing energy. In the rest of the paper, we discuss som e details of this signal, together with ways of using it to our best advantage vis-a-vis SM backgrounds and residual M SSM e ects.

We base our discussion upon events to be seen at the NLC (with p = 500 GeV) running in the e mode. With a brief description of the e collider in the next section, we show our results in section 3. Section 4 concludes the paper.

2. The e Collider

In the e collider, a low-energy but high-intensity laser beam backscatters o the positron beam of the original e⁺ e machine [10]. The energy of the incident photons must be so low that no multiple scattering (i.e., e⁺ e pair production) takes place, whereas the intensity should be su ciently high so that C ompton-conversion can take place with maximum e ciency. Pair production from the incident beam decreases the conversion e ciency and can produce serious background e ects. If the energy is just below the pair-production threshold, and if the beam is intense enough, alm ost all the positrons get C ompton-converted and the photon beam has alm ost the same lum inosity as of the positron beam. This process produces a hard collim ated photon beam, with a distribution in the energy of the photons. The positron beam, depleted of its energy, is dum ped.

If the initial photon beam is collinear with the e^+ beam, its energy E _{laser} is bounded by

$$\frac{4E_{e^+} E_{laser}}{m_e^2} \qquad x \qquad 2(1 + \frac{p_{-}}{2}); \qquad (1)$$

to prevent pair creation of e^+e^- . The photon energy spectrum P (y), where $y = E_{e^+} = p_{\overline{s}_e} = p_{\overline{s}_{e^+e^-}}$, is given by [9, 11]

$$P(y) = \frac{1}{N}^{h} 1 \quad y + \frac{1}{1 \quad y} \quad \frac{4y}{x(1 \quad y)} + \frac{4y^{2}}{x^{2}(1 \quad y)^{2}}^{i}$$
(2)

where

$$N = \frac{1}{2} + \frac{8}{1+x} + \frac{7}{2x(1+x)} + \frac{1}{2x(1+x)^2} + 1 - \frac{4}{x} - \frac{8}{x^2} \ln(1+x)$$
(3)

norm alizes^R P (y)dy to unity. In the above form ulae, we take both the e⁺ beam and the initial laser beam to be unpolarized. In the next section, we will present our results with a right polarized e beam hitting this photon beam. A swe shall see, this is very useful for reducing the SM backgrounds to the three-electron plus m issing energy signal.

3. Results

For e collisions, the lab frame and the centre-of-m ass (cm) frame are dierent. We rst calculated =dt for the processe $! q_{\overline{X}} \stackrel{0}{_{1}}$ in the cm frame, wherein all the M and elstam variables are de ned:

$$\frac{d}{dt} = \frac{1}{16 s^2} \qquad \stackrel{h}{C^2} (t m_{\frac{0}{1}}^2) (t + m_{\frac{0}{2}}^2) + C^{\frac{0}{2}} s (s + t m_{\frac{0}{2}}^2) + 2C C^{0} (m_{\frac{0}{1}}^4 tm_{\frac{0}{1}}^2) \frac{1}{2} s m_{\frac{0}{1}}^2 + tm_{\frac{0}{2}}^2 m_{\frac{0}{1}}^2 m_{\frac{0}{2}}^2 \frac{1}{2} s t)^{\frac{1}{2}}$$
(4)

where

$$C = \frac{p}{2getan} \underset{W}{W} N_{12} \frac{1}{t m_{em}^2};$$
(5)

$$C^{0} = \frac{p}{2} \operatorname{getan}_{W} N_{12} \frac{1}{s}$$
 (6)

The above expressions were derived with a fully right-polarized e beam . N₁₂ gives the B ino component of the lightest neutralino; the other components, obviously, either do not contribute or are suppressed by m_e=m_W.

The total cross-section can be obtained by integrating over t and at the same time folding with the photon energy distribution function given in (2). The maximum possible value of y is x=(x + 1); we set x, de ned in (1), to its maximum value of 4:83. The lower limit is given by the kinematic threshold (m $_{1}^{0} + m_{e_{R}}^{0})^{2} = s_{e^{+}e^{-}}$. However, for small sparticle masses, we set $y_{m in} = 0.4$, because photons with smaller y are scattered over such a large angle that they are electively lost at the interaction region. We assume BR ($_{1}^{0}$! $e_{R}e_{R}$) = 1=3 and BR (e_{R} ! $e_{R}G$) = 1, which in plies that all right sleptons are degenerate in mass. We have checked that only right sleptons can be lighter than the lightest neutralino in the parameter space of our interest.

Here let us justify our choice of a right-polarized e beam. The role of beam polarization at NLC in discovering new physics has already been highlighted [12]. If is not too sm all, 0_1 is alm ost always dom inated by its B ino component, and its coupling to e_R is larger due to the hypercharge of the latter. Moreover, the left-polarized electrons do not play any role in our signal of three lepton plus missing energy (to be precise, production of left sleptons | if kinematically possible | alongwith 0_1 will give rise to ve leptons in the nal state, as can easily be seen). Thus, the possible loss in lum inosity due to a polarized beam may be compensated by its 100% e ciency in signal generation. Som e of the possible Standard M odel (SM) backgrounds that com e from one or more W s radiating o the electrons are also elim inated by using a right-polarized beam .

The most serious SM backgrounds come from the processes e $! e W^+W$; e Z; e ZZ. The rst process has a cross section of the order of a few hundredths of a few tobarn, and is totally negligible compared to our signal cross-section. This is because, compared to the process ! e Z, this process is suppressed by the Z-propagator as well as by the branching fraction Р of two W s to specic lepton channels. Serious background contributions may come from the last two processes, with one or two soft electrons in the t-channel contributing to a logarithm ic enhancem ent. The second process may produce signi cant background if the radiated photon is soft. This is circum vented by applying a softness cut on any two electrons, and dem anding that no two electrons can have energy less than 20 GeV. The third process can be eliminated if we put an invariant m ass cut centred on the Z-pole on all possible lepton pairs. However, for M breaking 100 TeV, the signal also gets heavily suppressed. We therefore use an alternative cut, namely, one on the opening angle of two leptons in the azim uthal plane. This is based on the fact that for leptons produced from an on-shell Z, the opening angle is almost 180°. Thus, an opening angle cut at 160° largely suppresses the background. We have also applied a p_{T} cut of 20 GeV to discrim inate the signal from the three-lepton background without missing energy, and an angular 170° to ensure that no leptons are lost in beam pipe. $\operatorname{cut} 10^{\circ}$

The signal cross-section, with all these cuts, is plotted in Figure 1 against the SUSY breaking

scale M . We have taken M = 2 since the dependence of the cross-section on this factor is not very signi cant (for M = 10, the cross-section decreases by 10%). The reason is that all the sparticle masses at M are determined by alone, and only the renormalization-group equations of the couplings contain M. It can be seen that the cross-section also depends nom inally on tan and .

In Figure 2 we show them issing E_T distribution for the process. From now on, we use = 300, tan = 2 and M = = 2. This plot is shown for two di erent SU SY breaking scale. Note that for low er M, a m issing E_T cut eats more into the signal. Energy distributions of the three leptons are shown in Figure 3a and 3b, for M = 50 TeV and M = 100 TeV respectively. Here also the peak is tow ards sm aller energy for low M, as expected. In Figure 4, we show the opening angle between a pair of leptons in the azim uthal plane for M = 100 TeV. The distribution is rather at, with a slight hike tow ards back-to-back leptons. For M = 50 TeV, this trend is sharper so that the signal leptons have a distinct peak tow ards the back-to-back con guration. Thus our cuts tend to reduce the signal signi cantly for low M, though the available phase space is more com pared to high-M case. This feature is rejected in Figure 1. However, we must emphasize that even such a reduced signal can be easily distinguished from the background, which is alm ost elim inated by the cuts. A lso, situations with large superparticle masses (large) are less a ected by the opening angle cuts. This is precisely the region where the inadequacy of e⁺ e m achines shows up. This again underlines the usefulness of electron-photon collisions in unveiling a selectron NLSP scenario.

A pertinent question is whether the above nal state can still arise from M SSM signals. The M SSM process responsible for a similar signal is e_R ! 0_2e_R , e_R ! e_1^0 , 0_2 ! 0_1 ⁺ ' (0_2 being the second lightst neutralino). The angular distribution for the last process is given in [13].

C learly, a gaugino-dom inated $\frac{0}{2}$ is necessary for the above process to be substantial, for otherwise the production is heavily suppressed. Next, the $\frac{0}{2}$ has to have a large B ino component so that it can be produced with right-polarized electrons. In addition, the $\frac{0}{1}$ has to be gaugino-dom inated, for otherwise nal states with 's will be favoured to those with electrons. Taking all conditions into account, the tri-electron plusmissing energy signal in e collision can be appreciable in M SSM only if (i) >> M₁; M₂, and (ii) $\frac{0}{2}$ ($\frac{0}{1}$) is B ino (W ino) dominated, or alternatively (iii) if the stau and the selectron have a very large m ass separation. Of these, (ii) and (iii) are di cult to accomm odate in the M SSM, especially in the one based on m inim al supergravity.

4. Sum m ary and C onclusions

We have shown that the collider may be a very useful machine to nd GM SB if the num ber of messenger generations is three (or more), which will make right selectron the NLSP, and, at the same time, make both e_R and 0_1 heavier compared to the N_{gen} = 1 case (for a xed), so that it may not be possible for an e^+e collider to probe both of them. We have discussed how the signal can be distinguished from the SM background with the help of di erent cuts. The signal proves to be better for higher values of the param eter . For the such cases, it is easy to distinguish the signal from the conventional M SSM backgrounds. Such a task can be somewhat di cult for low if both the neutralinos in M SSM are gaugino dom inated (to be precise, a B ino-dom inated $\frac{0}{2}$ and a W ino-dom inated $\frac{0}{1}$ if we use a right-polarized electron beam), or if the selectrons turn out to be m uch lighter than staus. The last mentioned situations mostly fall outside the scope of m odels based on m inim al supergravity.

Though we have not discussed the case for a neutralino NLSP, it is easy to see what happens. First of all, the neutralino pair-production cross-section is larger than the selectron pair-production cross-section in an e^+e^- m achine, so most probably the neutralinos will be detected in the e^+e^- m ode itself, and can easily be identified as a GM SB signal by two-photon nal states. In the e machine, the dominant nal state will be e plus missing energy (if m $_{1}^{0} > m_{Z}$, a sm all percentage of will go to Z and G ravitino). With a softness cut on photon energy, the SM background can be reduced so that one can get a clear signal. Such a cross-check is useful even if one nds the GM SB neutralinos in the e^+e^- machine.

NOTE ADDED: A fler this work had been completed, we received reference [14] where some related issues in e collisions were treated. Our study turns out to supplement theirs in a certain way, although it had not been originally intended.

A cknow ledgem ents The authors thank S.Naik and S.Roy for useful discussions.

References

- [1] S.Ferrara, L.G irardello and F.Palum bo, Phys. Rev. D 20, 403 (1979).
- [2] See, e.g., H P. N illes, Phys. Rep. 110, 1 (1984); H E. H aber and G L. K ane, Phys. Rep. 117, 75 (1985); G L. K ane, hep-ph/9709318.
- [3] S.P.Martin, Phys. Rev. D 55, 3177 (1997).
- [4] For a comprehensive list see, e.g., references 2-6 in B. Mukhopadhyaya and S. Roy, hepph/9709392.
- [5] J.L. Lopez, D.V. Nanopoulos and A. Zichichi, Phys. Rev. Lett. 77, 5168 (1996), Phys. Rev. D 55, 5813 (1997); D.A. Dicus, B. Dutta and S. Nandi, Phys. Rev. Lett. 78, 3055 (1997); S. Am brosanio, G.D. Kribs and S.P. Martin, Phys. Rev. D 56, 1761 (1997).
- [6] S.D in opoulos et al, Phys. Rev. Lett. 76, 3494 (1996); S.Am brosanio et al, Phys. Rev. Lett.
 76, 3498 (1996); H.Baer et al, Phys. Rev. D 55, 4463 (1997).
- [7] D. Stump, M. W iest and C.-P. Yuan, Phys. Rev. D 54, 1936 (1996); A. Ghosal, A. Kundu and B. Mukhopadhyaya, Phys. Rev. D 56, 504 (1997); A. Datta et al, hep-ph/9707239; B. Mukhopadhyaya and S. Roy, hep-ph/9709392.
- [8] See, e.g., S. Ambrosanio et al in [5].
- [9] F. Cuypers, G. J. van Oldenborgh and R. Ruckl, Nucl. Phys. B383, 45 (1992).
- [10] H F.G inzburg et al, Nucl. Instrum. and M eth. 205, 47 (1983), ibid 219, 5 (1984).
- [11] D. Choudhury and F. Cuypers, Nucl. Phys. B 451, 16 (1995).
- [12] E M . G regores, M C. G onzalez-G arcia and SF. Novaes, Phys. Rev. D 56, 2920 (1997).
- [13] G.Moortgat-Pick and H.Fraas, hep-ph/9708481.
- [14] V.Barger, T.Han and J.Kelly, hep-ph/9709366.

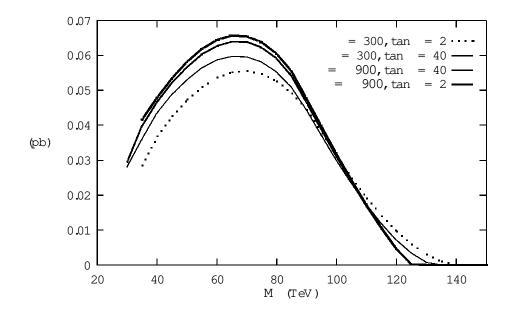


Figure 1

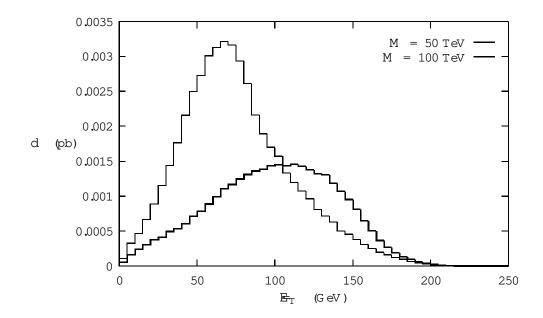


Figure 2

Distribution of \mathbf{E}_{T} for the processe ! e e⁺e + \mathbf{E}_{T} , for two values of the SUSY breaking scale. We have set = 300, tan = 2, and M = = 2. All cuts except the \mathbf{E}_{T} cut (set to zero) are as discussed in the text.

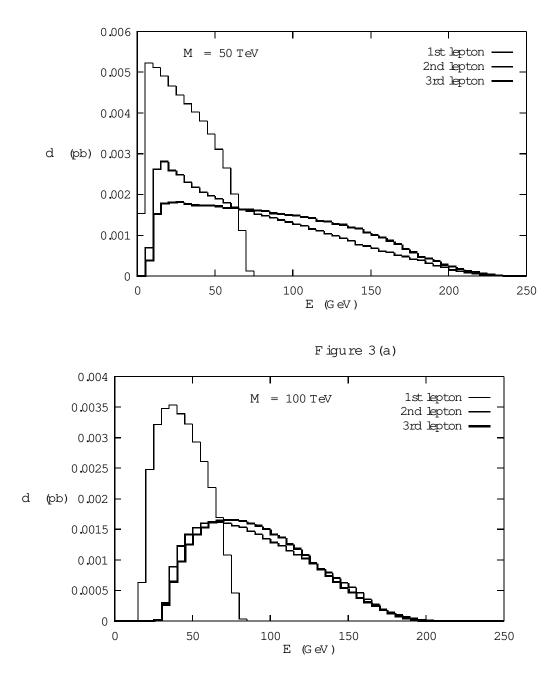


Figure 3(b)

Both the gures represent the distribution of the energies of three leptons for the process e ! $e e^+e^+ = E_T$, for two values of the SUSY breaking scale (a) M = 50 TeV (b) M = 100 TeV. We have set = 300, tan = 2, M = = 2. All cuts except the softness cut are as discussed in the text; the softness cut has been put to zero. The lepton num ber assignment follows the convention: $e ! e_R (1) {}_1^0, {}_1^0 ! e_R (2)e(1), e_R (1) ! e(2)G, e_R (2) ! e(3)G.$

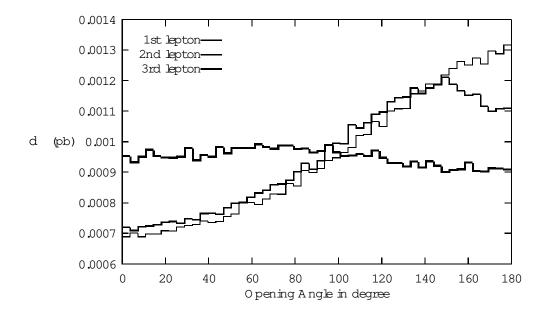


Figure 4

D istribution of azim uthal opening angle of three leptons for the process e $! e e^+ e^- + E_T$, for M = 100 TeV, = 300, tan = 2. All cuts except the azim uthal opening angle cut are as discussed in the text; the azim uthal opening angle cut has been put to zero. The lepton number assignment is the same as in Figures 3 (a) and 3 (b).