A perturbative approach to the $_{\rm c}\,$ transition form factor

Thorsten Feldmann¹ and Peter K roll

D epartm ent of T heoretical P hysics, U niversity of W uppertal, D-42097 W uppertal, G erm any

The $_{\rm c}$ transition form factor is calculated within a perturbative approach. For the $_{\rm c}$ -m eson, a wave function of the Bauer-Stech-W indel type is used where the two free parameters, namely the decay constant f $_{\rm c}$ and the transverse size of the wave function, are related to the Fock state probability and the width for the two-photon decay [$_{\rm c}$!]. The Q² dependence of the $_{\rm c}$ transition form factor is well determ ined.

Keywords: eta/c (2980), transition form factor, hard scattering PACS: 14.40 G x, 12.38 B x, 13.40 G p

1 Introduction

In 1995 the CLEO collaboration has presented their prelim inary data on pseudoscalarm eson-photon transition form factors (see Fig. 1) at large m om entum transfer Q^2 for the rst time [1]. Since then these form factors attracted the interest of many theoreticians and it can be said that the CLEO measurem ent has strongly stimulated the eld of hard exclusive reactions. One of the form factor is that it possesses a well-established exciting aspects of the $\overline{2}f = Q^2$ where f (= 131 M eV) is asymptotic behavior [2,3], namely F ! the decay constant of the pion. At the upper end of the measured Q^2 range the CLEO data [1,4] only deviate by about 15% from that limiting value. M any theoretical papers are devoted to the explanation of that little di erence. The perhaps most important result of these analyses, as far as they are based upon perturbative approaches (see e.g. [5(7)]), is the rather precise determ ination of the pion's light-cone wave function. It turns out that the

¹ Supported by D eutsche Forschungsgem einschaft

E-m ail: feldmann@theorie.physik.uni-wuppertal.de

pion's distribution amplitude, i.e. its wave function integrated over transverse momentum, is close to the asymptotic form 2 (x (1 x)). This result has farreaching consequences for the explanation of m any hard exclusive reactions in which pions participate (see, for instance, [8{10}]).

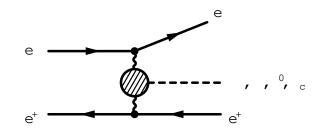


Fig. 1. M eson-Photon transition form factors in e^+e^- collisions.

The situation is more complicated for the other cases, the 10° and the 10° form factors. One has to determ ine not only the corresponding wave functions but as well the decay constants and the SU (3)_F octet-singlet m ixing angle for pseudoscalars. W ith the help of a few plausible assumptions a determ ination of these quantities from the 10° transition form factors seem spossible [6].

There is a fourth form factor of the same type, namely the $_{\rm c}$ form factor which is neither experimentally nor theoretically known. Since a measurement of that form factor up to a momentum transfer of about $10 \,{\rm G\,eV}^2$ seems feasible [11], a theoretical analysis and prediction of it is desirable. The purpose of this paper is the presentation of such an analysis. In analogy to the case [5,6] we will employ a perturbative approach on the basis of a factorization of short-and long-distance physics [2]. O bservables are then described as convolutions of a so-called hard scattering amplitude to be calculated from perturbative QCD and universal (process-independent) hadronic light-cone wave functions, which embody soft non-perturbative physics. The wave functions are not calculable with su cient degree of accuracy at present and one generally has to rely on more or less well motivated model assumptions.

In the case of interest the mass of the charm quarks, the $_{\rm c}$ meson is composed of, already provides a large scale which allows the application of the perturbative approach even for zero virtuality of the probing photon, Q^2 ! 0, and, therefore, our analysis can be linked to the two-photon decay width

² A llowing for a second term in the expansion of the pion's distribution amplitude upon the the eigenfunctions of the evolution kernel in order to quantify possible deviations from the asymptotic form, we nd, from the recent CLEO data [4] and within the modi ed hard scattering approach, a value of 0:0 0:1 for the expansion $\cos cient B_2$ at the scale = 1 GeV.

[$_{\rm c}$!]. The experimental information on the latter width provides a constraint on the $_{\rm c}$ wave function. The valence Fock state probability P_{cc} of the $_{\rm c}$, which is expected to lie in the range 0.8 1.0, o ers a second constraint on the wave function and, for the simple ansatz we will use, determines it completely. We will show that variation of P_{cc} over the expected range has only a very mild in uence on the nal result, and hence our prediction for the transition form factor as a function of Q² turns out to be practically model-independent in the region of experimental interest, where potential Q² dependence from higher order QCD corrections can be neglected.

The organization of this paper is as follows: First we discuss the perturbative approach to the $_{\rm c}$ transition form factor, including the leading order result for the hard scattering am plitude and our ansatz for the wave function (sect. 2). In the following sect. 3 the two parameters that enter our wave function are xed by relating them to the Fock state probability and the width for the two-photon decay. We present our results and conclusions in sect. 4.

2 The perturbative approach

In analogy to the case of the case [5,6] we de ne the $_{\rm c}$ transition form factor as a convolution of a hard scattering amplitude $T_{\rm H}$ and a non-perturbative (light-cone) wave function of the $_{\rm c}$'s leading ∞ Fock state

$$F_{c} (Q^{2}) = \int_{0}^{Z^{1}} dx \frac{Z}{16^{3}} \frac{d^{2}k_{2}}{16^{3}} (x;k_{2}) T_{H} (x;k_{2};Q) :$$
(1)

Here k_2 denotes the transverse m on entum of the c quark de ned with respect to the meson's m on entum and x is the usual m on entum fraction carried by the c quark. In contrast to the case we do not include a Sudakov factor in eq. (1) and therefore we are not forced to work in the transverse con guration space. The Sudakov factor which comprises higher order QCD corrections in next-to-leading-log approximation [12,13], can be ignored for two reasons: First, due to the large m ass of the c quark the QCD corrections only produce soft divergences but no collinear ones, and hence, the characteristic double logs do not appear. Secondly, the Sudakov factor is only relevant in the endpoint regions (x ! 0 or 1) where it provides strong suppressions of the perturbative contribution. Since, however, the _c wave function is expected to be strongly peaked at x = x₀, with x₀ = 1=2, and exponentially dam ped for x ! 0;1 the endpoint regions are unim portant anyway.

The hard scattering amplitude in leading order is calculated from the Feynm an diagram s shown in Fig.2.W ith one photon being almost on-shell q_1^2 ' 0 and




Fig. 2. The leading order Feynm an diagram s contributing to the hard scattering amplitude for the $_{\rm c}$ transition form factor.

the virtuality of the second photon denoted as $q_2^2 = Q^2$, this leads to (with $x = (1 \quad x)$)

$$T_{\rm H} (x;k_2;Q) = \frac{e_c^2 2^p \overline{6}}{x Q^2 + (xx + 2)M_c^2 + k_2^2} + (x \ x) + O(x_s)$$
(2)

where M $_{c}$ (= 2:98 GeV) is the mass of the $_{c}$ meson. is the ratio of the charm quark mass (m $_{c}$) and the $_{c}$ mass, for which we will take the value = 0:5. The charge of the charm quark in units of the elementary charge is denoted by e_{c} . Due to the symmetry of the wave function (x) = (x), the two graphs provide identical contributions.

For the $_{\rm c}$ wave function we use a form adapted from Bauer, Stech and W inbel [14],

$$(x;k_{?}) = \frac{f_{?}}{2} (x) (k_{?}) :$$
 (3)

 f_{\circ} is the decay constant (corresponding to f = 131 MeV) which plays the role of the conguration space wave function at the origin. (x) is the quark distribution amplitude which is parameterized as

$$(x) = N$$
 (a) $x x \exp^{h} a^{2} M_{c}^{2} (x x_{0})^{2^{1}}$: (4)

The norm alization constant N (a) is determined from the usual requirement $\frac{R_1}{0} dx$ (x) = 1. The distribution amplitude (4) exhibits a pronounced maximum at x_0 and is exponentially damped in the endpoint regions. This feature of the distribution amplitude parallels the theoretically expected and experimentally con med behavior of heavy hadron fragmentation functions. Furthermore, is a Gaussian shape function which takes into account the nite transverse size of the meson,

$$(k_{2}) = 16^{2} a^{2} \exp[a^{2} k_{2}^{2}];$$
 $\frac{d^{2} k_{2}}{16^{3}} (k_{2}) = 1:$ (5)

Frequently used and for light m esons even m andatory [15,7] is a form of the k_2 dependence like exp [$\dot{B}k_2^2 = xx$]. Due to the behavior of the distribution amplitude (4) any explicit appearance of x in can be replaced by x_0 to good approximation.

3 Fixing the param eters

Let us start with the determ ination of the $_{\rm c}$ decay constant, a parameter which is not accessible in a model-independent way at present. U sually, one estimates f $_{\rm c}$ through a non-relativistic approach which provides a connection between f $_{\rm c}$ and the well-determ ined decay constant of the J= .W enote, that the non-relativistic approach, which is only valid for Q² M², is consistent with our de nition of f $_{\rm c}$ (see (1-3)) if relativistic corrections are ignored. In the non-relativistic approach the partial widths [$_{\rm c}$!] and [J= ! e⁺e] are related to each other

$$\begin{bmatrix} c & ! \end{bmatrix} = \frac{3e_{c}^{4}}{m_{c}^{2}} \Re_{s}(0) \mathring{f} \ 1 \ 3\mathscr{A}^{-s} \ \stackrel{h}{1} \ _{2}v^{2} \overset{i_{2}}{};$$

$$\begin{bmatrix} J = & ! & e^{+}e \end{bmatrix} = \frac{e_{c}^{2}}{m_{c}^{2}} \Re_{s}(0) \mathring{f} \ 1 \ 5\mathscr{B}^{-s} \ \stackrel{h}{1} \ _{1}v^{2} \overset{i_{2}}{};$$
(6)

Here $R_s(r)$ is the common non-relativistic S-wave function of the J= and $_c$ m eson, $_{1,2}$ parameterize the leading relativistic corrections, and the $_s$ corrections have been calculated in [16]. The wave function at the origin $R_s(0)$ is related to the decay constants, and in the limit v^2 ! 0, $_s$! 0 one has $f_c = f_{J=} = 3=2m_c$ $\Re_s(0)$ j and $[_c$! \models [J= ! e^+e] ' $3e_c^2$. The latter decay constant is model-independently determined from the J= leptonic decay width

$$[J= ! e^{+}e] = \frac{4 e_{c}^{2} f_{J=}^{2}}{3M_{J=}} = 526 \quad 0.37 \text{ keV} [17]$$
(7)

which leads to $f_{J=} = 409 \text{ MeV}$. However, the $_{s}$ corrections in (6) are large (depending on the value of $_{s}$ one prefers), and the relativistic corrections are usually large and model-dependent (e.g. Chao et al. [18] nd $_{1} = 5=12$, $_{2} = 11=12$ from a Bethe-Salpeter model). Estimates of the corrections typically lead to $[18\{20\}f_{c}=f_{J=} = 12 \quad 0.1 \text{ and } [_{c}!] = (5 \quad 7) \text{ keV}$.

The parameters entering the wave function are further constrained by the Fock state probability

$$1 \qquad P_{cc} = \frac{Z}{16^{3}} \frac{dx d^{2}k_{?}}{16^{3}} j (x;k_{?})^{2} / \frac{f_{c}^{2}a^{2}}{3} \frac{aM_{c}}{p} \frac{aM_{c}}{2} 1 + \frac{2}{a^{2}M_{c}^{2}} : \quad (8)$$

As we said in the introduction, one expects 0.8 $P_{cc} < 1$ for a charm onium state (for smaller values of P_{cc} one would not understand the success of non-relativistic potential models for these states). Since the perturbative contribution to the $_{c}$ form factor only mildly depends on the value of P_{cc} , as it will turn out below, we use $P_{cc} = 0.8$ as a constraint for the transverse size parameter a. For $f_{c} = 409$ M eV this leads to a = 0.97 G eV 1 , a value that is consistent with estimates for the radius $hr^{2}i = 3a^{2}$ (0.4 fm)² or the quark velocity $v^{2} = 3 = (M a)^{2}$ / 0.3 from potentialm odels [21].

The two photon decay width [$_{\rm c}$!], the experimental value of which still su ers from large uncertainties [17], can be directly related to the $_{\rm c}$ transition form factor at $Q^2 = 0$

$$\begin{bmatrix} c & ! \\ c & ! \end{bmatrix} = \frac{{}^{2}M_{c}^{3}}{4} \ddagger c_{c} (0)_{J}^{2} = \frac{{}^{8} 75_{1.4}^{+1.6} \text{ keV (direct)}}{{}^{2}(4.0 - 1.5 \text{ keV})_{13.2 \text{ MeV}}^{-1.5 \text{ keV}} (BR)}$$
(9)

O nem ay use this decay rate as a norm alization condition for F_{c} ($Q^{2} = 0$) and present the result in the form F_{c} (Q^{2})= F_{c} (0). In this way the perturbative QCD corrections at $Q^{2} = 0$ to the c transition form factor, which are known to be large (see eq. (6)), are autom atically included, and also the uncertainties in the present know ledge of f_{c} do not enter our predictions.

4 Results and Conclusions

Let us turn now to numerical estimates of the $_{\rm c}$ transition form factor. The left hand side of Fig. 3 shows that form factor for two dimensions of the Fock state probability $P_{\rm cc}$. As already mentioned, we observe that the dependence on $P_{\rm cc}$ is weak. On the right hand side of Fig. 3 we present the result for the transition form factor Q 2 F $_{\rm c}$ scaled to a partial width [$_{\rm c}$!] of 6 keV.

For the values of the meson mass and the transverse size parameter a that we are dealing with (i.e. $(aM_{c})^{2} = 9$) it makes also sense to consider the peaking approximation in which the hard scattering amplitude is evaluated at the position of the maximum of the distribution amplitude. The peaking approximation is formally equivalent to the replacement of the distribution amplitude (4) by a function at $x = x_{0}$ (into which it collapses in the limit $(aM_{c}) ! 1$). This approximation is numerically quite reliable and allows one to discuss the qualitative features of the model results in a rather simple

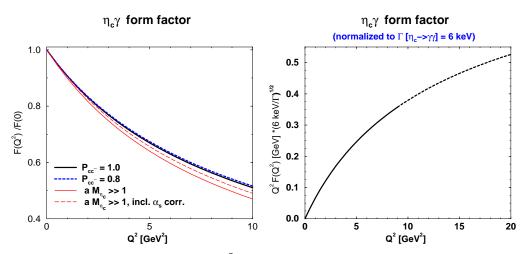


Fig. 3. Left: The results F_{c} (Q²)= F_{c} (0) for dimensional values of the Fock state probability P_{cc} as well as the approximation (10) (with hk_{2}^{2} i! 0) with and without s corrections. Right: The predictions for Q² F_{c} (Q²) scaled to [$_{c}$!]= 6 keV in the leading order of the perturbative approach (for P_{qq} = 0.8). The dashes indicate the Q² region where QCD corrections may alter the predictions slightly.

fashion.By means of the uncertainty principle $(aM_{c})^{2}$ 1 can be turned into hk_{2}^{2} i M_{c}^{2} , and hence one may also neglect the k_{2}^{2} dependence in the hard scattering amplitude (collinear approximation). Including 1=aM_{c} corrections to both, the peaking approximation and the collinear approximation, and using for the mean transverse momentum the relation $1=a^{2} = 2hk_{2}^{2}$ i (see (5)) one arrives at the approximate result for $Q^{2} \le M_{c}^{2}$

$$F_{c} (Q^{2})' \frac{4 e_{c}^{2} f_{c}}{Q^{2} + M_{c}^{2} + 2 h k_{2}^{2} i}' \frac{F_{c} (0)}{1 + Q^{2} = (M_{c}^{2} + 2 h k_{2}^{2} i)} :$$
(10)

which agrees with the perturbative result to order $(1=aM_{c})^{2}$. Eq. (10) reveals that, to a very good approximation, the predictions for the $_{c}$ form factor are rather insensitive to the details of the wave function. Only the mean transverse momentum following from it is required.

To assess the quality of the approximation (10) we compare it for the special case of $hk_2^2 i = 0$ to the full result from the perturbative approach in Fig. 3 (left hand side). We observe that, with increasing Q², the two results growingly deviate from each other, at Q² = 10 G eV² the difference amounts to 10%. If one uses our estimated value of $hk_2^2 i$ in (10) the deviation from the full result is further reduced and amounts only to 4% at Q² = 10 G eV². This little difference is likely smaller than the expected experimental errors in a future measurement of the $_c$ form factor (see [11]). These considerations nicely illustrate that the Q² dependence of the $_c$ form factor is well determined. The main uncertainty of the prediction resides in the normalization, i.e. the $_c$ decay constant or the value of the form factor at Q² = 0.

Eq. (10) resembles the Brodsky-Lepage interpolation formula proposed for the transition form factor [22] as well as the prediction from the vector meson dominance model (VDM). Our value of $M_c^2 + 2hk_2^2$ i is 3:15 GeV which is very close to the value of the J= mass that one would have inserted in the VDM ansatz³. In the VDM the c form factor at Q² = 0 is given by F_c^{VDM} (0) = $e_c g_{J=c} f_{J=} = M_{J=} where the J= c coupling con$ stant can be obtained from the radiative decay J= ! c [17,23]. One nds $<math>F_c^{VDM}$ (0) = 0:048 M eV¹ and hence VDM [c!] = 2:87 keV which appears to be somewhat sm all as compared to the experimental values quoted in (9). Inclusion of a similar contribution form the ⁰ pole does not in prove the VDM result since the ⁰ contribution is very sm all. In the case of two virtual photons $q_1^2 \in 0$ the perturbative prediction F ($q_1^2; q_2^2$) / 1=($q_1^2 + M_c^2 + 2hk_2^2$ i) di ers substantially from the VDM.

Let us brie y discuss, how $_{\rm s}$ corrections m ay modify the leading order result for the $_{\rm c}$ form factor: One has to consider two distinct kinem atic regions. First, if Q 2 \leq M $_{\rm c}^2$ one can neglect the evolution of the wave function, and one is left with the QCD corrections to the hard scattering amplitude $T_{\rm H}$, which have been calculated in the peaking and collinear approximation to order $_{\rm s}$ in [24]. For the scaled form factor the $_{\rm s}$ corrections at Q 2 and at Q 2 = 0 cancel to a high degree, and even at Q 2 = 10 G eV 2 the e ect of the $_{\rm s}$ corrections is less than 5% (see left side of Fig. 3).

Secondly, for Q^2 M $_{c}^{2}$, one can neglect the quark and m eson m asses and arrives at the same situation as for the pions. The $_{s}$ corrections to the hard scattering am plitude and the evolution of the wave function with Q^2 are known [2,24,25]. For very large values of Q^2 the asymptotic behavior of the transition form factor is completely determined by QCD, since any m eson distribution am plitude evolves into the asymptotic form (x) ! $_{as}(x) = 6x x$,

$$F_{c} (Q^{2}) ! \frac{2e_{c}^{2}f_{c}}{Q^{2}} \int_{0}^{2^{2}} dx \frac{(x)}{x} ! \frac{8f_{c}}{3Q^{2}}; \qquad (Q^{2} ! 1)$$
(11)

The value of the moment hx¹ i = R dx (x)=x evolves from 2.5 to the asymptotic value 3.W e note that the asymptotic behavior of the peaking approxim ation (10) is 16=9f $_{c}$ =Q². The deviation from (11) demonstrates the inaccuracy of the peaking approximation for broad distribution amplitudes.

A precise m easurem ent of the strength of the $_{\rm c}$ transition form factor m ay serve to determ ine the decay constant f (see, e.g. (10)). Though attention

 $^{^3}$ C onsidering the uncertainty in the mean transverse momentum and in the c-quark mass (see (2)), we estimate the uncertainty in the elective pole position following from (10) to amount to about 5%.

m ust be paid to the fact that the obtained value of f_c is subject to large QCD corrections (about of the order 10–15% for $Q^2 < 10 \text{ GeV}^2$) which should be taken into account for an accurate extraction of the _c decay constant.

A cknow ledgm ents

We thank M.Raulfs for his contributions in the early stage of this work and M.K ienzle for drawing our attention to the $_{\rm c}$ problem.T.F.acknow ledges fruitful discussions with T.Ohland V.Savinov.

References

- [1] CLEO collaboration, V. Savinov et al., (1995), hep-ex/9507005; in proceedings of the PHOTON 97 workshop, She eld (1995), eds. D.J. M iller et al., W orld Scienti c.
- [2] G.P. Lepage and S.J. Brodsky, Phys. Rev. D 22, 2157 (1980).
- [3] T.F.W alsh and P.Zerwas, Nucl. Phys. B 41, 551 (1972).
- [4] CLEO collaboration, V. Savinov et al., (1997), CLNS preprint 97/1477.
- [5] P.K roll and M.Raulfs, Phys. Lett. B 387, 848 (1996).
- [6] R. Jakob, P. K roll, and M. Raulfs, J. Phys. G 22, 45 (1996).
- [7] I.V.Musatov and A.V.Radyushkin, (1997), hep-ph/9702443.
- [8] S.J.Brodsky, C.-R. Ji, A. Pang, and D.G. Robertson, (1997), hep-ph/9705221.
- [9] J. Bolz, P. K roll, and G. A. Schuler, Phys. Lett. B 392, 198 (1997).
- [10] J. Bolz, P. K roll, and G. A. Schuler, (1997), hep-ph/9704378, to be published in Z. Phys. C.
- [11] P.Aurenche et al, (1996), hep-ph/9601317.
- [12] J. Botts and G. Sterm an, Nucl. Phys. B 325, 62 (1989).
- [13] H.Liand G.Sterm an, Nucl. Phys. B 381, 129 (1992).
- [14] M.Wirbel, B.Stech, and M.Bauer, Z.Phys. C 29, 637 (1985).
- [15] S. J. Brodsky, T. Huang, and G. P. Lepage, In Ban 1981, Proceedings, Particles and Fields 2, 143-199.
- [16] R. Barbieri, E. d'Em ilio, G. Curci, and E. Rem iddi, Nucl. Phys. B 154, 535 (1979).

- [17] Particle Data Group, R.M. Barnett et al., Phys. Rev. D 54, 1 (1996).
- [18] K.-T. Chao, H.-W. Huang, J.-H. Liu, and J. Tang, (1996), hep-ph/9601381.
- [19] M.R.Ahm ady and R.R.M endel, Z.Phys.C 65, 263 (1995).
- [20] D.S.Hwang and G.H.Kim, (1997), hep-ph/9703364.
- [21] W .Buchmuller and S.H.H.Tye, Phys.Rev.D 24, 132 (1981).
- [22] S.J.Brodsky and G.P.Lepage, Phys.Rev.D 24, 1808 (1981).
- [23] O.Dum brajs et al, Nucl. Phys. B 216, 277 (1983).
- [24] M.A. Shifm an and M.I. Vysotskii, Nucl. Phys. B 186, 475 (1981).
- [25] E.Braaten, Phys. Rev. D 28, 524 (1983).