#### COMPARATIVE ANALYSIS OF MULTIPLICITY DISTRIBUTIONS IN INELASTIC PROCESSES FOR DIFFERENT COLLIDING PARTICLES AND NUCLEI I.M. Dremin<sup>1</sup>, V.A. Nechitailo<sup>1</sup>, M. Biyajima<sup>2</sup>, N. Suzuki<sup>3</sup>

 <sup>1</sup>P.N. Lebedev Physical Institute, Moscow, Russia
 <sup>2</sup>Department of Physics, Faculty of Liberal Arts, Shinshu University, Matsumoto 390, Japan
 <sup>3</sup>Matsusho Gakuen Junior College, Matsumoto 390-12, Japan

#### Abstract

Theoretical prediction of oscillations of cumulant moments of parton multiplicity distributions inside a jet supported by experimental data in some multiple production processes asks for analysis of the phenomenon for the whole set of available reactions. We have found out that the oscillations persist in any kind of processes and increase for particles with more complicated structure i.e. in the order of ee, eh, hh, hA, AA. The effect is not strongly dependent on the available phase space.

Theoretical values of moments for quark and gluon jets up to 5th rank are shown. Zeros of the truncated generating function and singularities of the total generating function are discussed.

#### 1 Introduction

Multiplicity distributions and their moments contain in the integrated form all the information about a multiple production process. At the same time, their analysis is rather simple since it does not ask for multidimensional plots and its results are easily interpreted. It is especially important that QCD provides quite detailed predictions on the behavior of parton multiplicity distributions. Even though the direct comparison with experimental data is impossible without Monte Carlo simulations with definite assumptions about hadronization, qualitative features of the predicted (parton) and measured (hadron) distributions are so similar that one is tempted to say that experiment supports the predictions. Further support is given to the local parton-hadron duality hypothesis as well.

The most impressive prediction of QCD is the minimum [1] of cumulant moments (or their ratio to factorial moments) at the rank  $q \approx 5$  with a negative value at the minimum and subsequent oscillations [2] (for review see [3]). It concerns parton distributions. With the local parton-hadron duality at work, one could hope for the similar behavior of hadron distributions in gluon and quark jets i.e. primarily in  $e^+e^-$  annihilation. It is astonishing that such features have been observed not only in  $e^+e^-$  but in pp [4], pA and AA [5] as well. Here we complete the list of available reactions by analyzing H1 data on ep deep inelastic processes [6] and show regularities which appear for the whole set of the processes. The similarity of patterns of cumulant moments oscillations in all the processes reveals some general origin of dynamics, probably indicating their underlying cascade nature. This similarity is especially surprising because the shapes of multiplicity distributions for these processes differ drastically. The minimum of cumulant moments at  $q \approx 5$  becomes deeper for colliding particles with more complicated structure i.e. in the order of them like  $e^+e^-$ , eh, hh, hA, AA. This regularity has no physical interpretation yet. It does not contradict, however, to results obtained by Monte Carlo simulation schemes.

In view of the existing [7] and forthcoming [8] attempts to study multiplicity distributions inside gluon and quark jets separately we provide our predictions for their cumulant moments up to the rank 5, comparing them to DELPHI data [7].

We have also calculated the location of zeros of the truncated generating function for *ep* collisions and compared it with corresponding pattern in other reactions. The possible scaling of zeros location and the nature of the singularity of the total generating function are discussed. This is appealing in view of the fact that asymptotically the singularity is located in the vicinity of the point where moments are calculated as derivatives of the generating function. The similarity to the partition function properties in statistical machanics where they are related to phase transition problems gives further impact to that study.

## 2 Moments of multiplicity distributions

We have analyzed new data of H1 Collaboration [6] on multiplicity distributions in deep inelastic scattering for different energy (W) intervals in terms of moments. This method proved to be useful for ee, pp [4] and hA, AA [5] processes. The cumulant moments are especially sensitive to tiny details of distributions and reveal the intriguing oscillations.

Let us define the normalized moments of the multiplicity distribution  $P_n(y)$ where  $P_n$  denotes the probability of *n*-particle production process at c.m.s. energy  $s^{1/2}$  and  $y = \ln(s^{1/2}/m)$  with  $m \sim 1$  GeV. After measuring  $P_n(y)$  one can calculate the factorial moments  $F_q$  of the rank q as

$$F_q = \frac{\sum_{n=0}^{\infty} n(n-1)...(n-q+1)P_n(y)}{(\sum_{n=0}^{\infty} nP_n(y))^q}$$
(1)

and subsequently the cumulant moments  $K_q$  by iterative procedure from the set of relations

$$F_q = \sum_{n=0}^{q-1} C_{q-1}^m K_{q-m} F_m \tag{2}$$

where

$$C_{q-1}^{m} = \frac{(q-1)!}{m!(q-m-1)!}$$
(3)

are binomial coefficients. For all high energy experimental distributions factorial moments are larger than 1 but cumulant moments oscillate. Usually, both factorial and cumulant (in modulo) moments increase fast with their rank q. Therefore, it is convenient to consider their ratio

$$H_q = \frac{K_q}{F_q}.$$
(4)

It is especially so because QCD provides results just in terms of  $H_q$  [3] predicting specific oscillations as a function of q with first minimum located at

$$q_{min} = \frac{1}{h_1 \gamma_0} + \frac{1}{2} \approx 5$$
 (5)

where  $h_1 = 11/24$  is given by the integral over the kernel of QCD evolution equations, and  $\gamma_0^2 = 6\alpha_s/\pi$ ,  $\alpha_s$  is the QCD "fine structure constant" ( $\gamma_0 \approx 0.48$ at Z<sup>0</sup>-peak). This estimate is obtained for parton distributions in gluon jets. For quark jets it could shift to  $q \approx 7$ .

In Fig.1 we have plotted the dependence of ratios  $H_q$  on their rank q for various initial colliding partners (*ee*, *ep*, *pp*, *pA*, *AA*) at high energies. All of them reveal the oscillations with first minimum located at  $q \approx 5$  or nearby as predicted by QCD (for parton distributions in gluon jets!). The mentioned regularity in the depth of first minimum is clearly seen. It becomes deeper for those reactions where the internal structure of the colliding objects is more complicated. This regularity has been noticed in [4, 5] and new data on *ep* collisions [6] fits it very well.

The oscillations could be attributed to some common cascade nature of the processes even though the present theoretical approach to ee differs drastically from AA description (s-channel cascades versus t-channel ones). Their periodicity and amplitude are even more intriguing. Anyway, no conventional phenomenological (probability theory) distribution fits them.

The attempts to ascribe all the oscillations to the cut-off of multiplicities at finite energy fail because it gives rise to comparatively small values of amplitudes if maximal multiplicity is much larger than the average one[9] and, even more important, predicts smaller amplitudes in AA as compared to other processes due to higher multiplicities in AA. It contradicts Fig.1. Nevertheless various cut-offs are rather important provided they limit substantially the available multiplicity. The H1 data [6] at the same energy W but for different rapidity windows confirm this statement if plotted in terms of  $H_q$  in Fig.2. The smaller window one has chosen, the larger is the amplitude of the oscillations with the first minimum shifted to higher ranks.

As seen from eq. (5), the minimum location in QCD depends on coupling constant and on the kernel of evolution equations where the vector nature of gluons is of primary importance. Its dependence on the QCD running coupling is such that  $q_{min}$  should be slightly larger at higher energies because  $\gamma_0$  (or  $\alpha_s$ ) decreases. This shift is rather hard to notice since the decrease of  $\gamma_0$  is not strong enough and, besides, the values of moments are only available at integer ranks. Some qualitative indications can, however, be obtained if one deals with data of the same collaboration. Otherwise, different selection criteria are difficult to disentangle. This unique possibility is provided by recent H1 data [6]. Our analysis shows that QCD trends are rather weak and multiplicity cut-off effect conceals these trends. In Fig.3 we plot the moments for different "excitation energies" (W) of the proton calculated at the same maximal multiplicity equal to 18. We see that the minimum tends to move to the left at higher W. Therefore, cut-off effect is still strong enough if maximal multiplicities are not much larger than the average multiplicity.

Another chance to check QCD results appears when gluon and quark jets are accurately isolated and considered separately as is done in refs. [8, 7], for example. Then the widths and higher moments (apart average multiplicities considered in [8]) of multiplicity distributions within jets can be treated. In Table I, we show the values of corresponding moments as given by fixed coupling QCD equations. However the value of the coupling constant has been chosen higher than at  $Z^{0}$ peak to take into account its running during the cascade evolution. According to the analytic results [1], the cumulant moments depend rather strongly on the coupling constant. It has been confirmed by varying its value in numerical estimates. The moments decrease for both gluon and quark jets if coupling constant increases. However we have found that the ratios  $H_q^G/H_q^Q$  are rather stable for different  $\gamma_0$  being approximately equal to 2 for q = 2 and ranging from 4 to 5 for q = 3. One must remember however that there are two predicted numbers to be compared with experiment for each rank, not a single one.

As seen from Table I, the width of the multiplicity distribution for a quark jet is larger than that for a gluon jet. At present, there is DELPHI data where the values of the Negative Binomial Distribution parameter k for multiplicity distributions in quark and gluon jets are shown in Tables 5 and 7 of [7]. Misleadingly, they are called dispersions in the titles to the Tables even though the higher values of k correspond to lower dispersions. They have been derived from the fit to the Negative Binomial Distribution using the DURHAM and JADE algorithms. The values of k obtained according to JADE (Table 7 in [7]) and DURHAM (Table 5 in [7]) algorithms differ drastically, probably due to the different angular coverage for those algorithms, and contradict to each other (especially, at low jet energies). Unfortunately, the statistical errors are shown only in the Tables. They are large but one can suspect that the systematical errors (not shown) can be even larger due to b and c quark jets not separated. To compare theory to the data such a separation should be done. Otherwise from the data considered boldly, one would conclude that there is a contradiction between theory and experiment. Better understanding of these systematic effects is needed in order to make a fair comparison between data and theory in this subject. Higher moments ask for better jet separation and statistics also.

#### 3 The generating function

Factorial and cumulant moments are calculated from experimental multiplicity distributions according to eqs. (1)-(3). For theorists, it is more convenient to deal with the generating function

$$G(z,y) = \sum_{n=0}^{\infty} (1+z)^n P_n(y) = \sum_{q=0}^{\infty} \frac{F_q}{q!} z^q \langle n \rangle^q, \tag{6}$$

where  $\langle n \rangle = \sum_{n=0}^{\infty} n P_n$  is the average multiplicity. If G(z, y) is known, the factorial and cumulant moments are given by its derivatives

$$F_q = \frac{1}{\langle n \rangle^q} \left. \frac{d^q G(z, y)}{dz^q} \right|_{z=0},\tag{7}$$

$$K_q = \frac{1}{\langle n \rangle^q} \left. \frac{d^q \ln G(z, y)}{dz^q} \right|_{z=0}.$$
(8)

Therefore it is important to know how close the singularity of G(z, y) in z-plane is located to the point z=0 where the moments are calculated. The nature of the singularity is also important to compare it to the generating functions of phenomenological distributions and to look for some statistical analogies with their speculations about phase transitions (see [3]). The analytic structure of the generating function in gluodynamics is determined by the integro-differential equation

$$\frac{dG(z,y)}{dy} = \int_0^1 dx [\frac{1}{x} - (1-x)(2-x(1-x))] \gamma_0^2 [G(z,y+\ln x)G(z,y+\ln(1-x)) - G(z,y)]$$
(9)

In QCD it is replaced by a set of two equations. Until now, nobody was able to get the exact solution of this equation in terms of G(z, y). It has been solved in terms of the moments exactly for fixed coupling constant and in higher order approximations for running coupling constant (see [3]). It is well known [10] that in the double-logarithmic (DLA) approximation the equation reduces to

$$\frac{d^2 \ln G(z,y)}{dy^2} = \gamma_0^2 [G(z,y) - 1].$$
(10)

It is quite clear that the leading singularity governed by eq. (10) can be written as

$$G(z,y) \propto (z - z_0(y))^{-2}$$
 (11)

because differentiating  $\ln G$  twice produces the second order pole in the left hand side that asks for the same singularity in the right hand side. Since KNO-scaling is

valid in this approximation, the factorial moments do not depend asymptotically on y, and the generating function (6) depends on the product of  $z\langle n \rangle$  i.e.  $z_0(y) = \kappa/\langle n \rangle$ . The constant  $\kappa$  is equal to 2.552 [10].

The eq. (11) reminds the negative binomial distribution with its parameter  $k_{NBD} = 2$  that corresponds to the extremely wide multiplicity distribution. In the last case, the constant  $\kappa$  would, however, be equal to 2 instead of 2.552. More complete formula for G(z, y) near the singularity looks in DLA like

$$G(z,y) = \frac{2z_0^2}{(z-z_0)^2} + \frac{2z_0}{z-z_0} - \frac{2}{3}\ln\frac{z_0-z}{z_0} + O(1).$$
 (12)

This formula has rather heuristic than practical interest because experimental distributions are far from being fitted by the negative binomial distribution with  $k_{NBD} = 2$ . It shows, however, that z = 0 is still quite far from the singularity (which moves to z = 0 asymptotically!) in the sense that the pole contributions cancel at this point in G(z, y) itself. There is no cancellation in its derivatives which increase like factorials due to the leading singularity.

The attempts to go beyond DLA are connected with Taylor series expansion of G (see [3]) so that the equation (10) gets in the right hand side additional terms proportional to derivatives of G(z, y). Each derivative has stronger singularity than the function itself and, therefore, such an approach can not be used near the singular points. It demonstrates also why DLA does not work in practice. One has to come back to the original equation (9) which has not been solved yet.

From the experimental side, there is another way to approach the problem. One can study the behavior of zeros of the truncated generating function  $G_{tr}(z, y)$  which is defined by

$$G_{tr}(z,y) = \sum_{n=0}^{n_0} (1+z)^n P_n(y)$$
(13)

and differs from the total generating function by the sum being truncated at some value of  $n = n_0$  that happens inevitably in experiment due to finite energy. In principle, one can truncate at different values  $n_0$  for a given energy y up to the maximum available multiplicity  $n_{max}$ . The truncated generating function is a polynomial of order  $n_0$  with  $n_0$  complex conjugate zeros in the complex z-plane. It has no singularity at finite z. The positions of zeros have been studied in several papers (e.g. [5, 11, 12]). It has been shown that at large  $n_0$  their pattern reminds the circle. We have analyzed DESY data and have found that the similar regularity appears there as well with some additional substructure in the left hand side of the circle due to low values of cut-off  $n_0$ . It can be seen in Fig.4. One can compare our findings with previously published results [5, 12, 13].

With  $n_0$  increasing, zeros tend to the real axis and their limit at  $n_0 \to \infty$ should coincide with the singularity of the generating function. The relation of the density of zeros and of their approach to the real axis to the singularity nature has been discussed in [13]. This kind of analysis of experimental results has not been done yet. It requires special study and we hope to do it later and publish elsewhere.

#### 4 Conclusions

In previous papers [4, 5, 11, 12] the analysis of the moments of multiplicity distributions and of zeros of the truncated generating functions has been done in ee, pp, pA, AA collisions. We complete this list of reactions doing the same for deep inelastic ep collisions using recently published H1 data. We find out that this reaction fits quite well the general regularities observed previously for oscillations of the moments and zeros of the truncated generating function. In particular, the depth of the first minimum of oscillations is intermediate between ee and pp minima supporting earlier conclusion about its dependence on the structure of the colliding objects.

Some predictions for quark and gluon jets are discussed in connection with recent experimental data and forthcoming attempts to measure jet moments.

Also, we discuss and try to attract attention to the problem of singularities of the generating function which is still waiting for its solution. Our findings are encouraging in that respect.

#### 5 Acknowledgment

I.D. is grateful to J. Drees, J. Fuster, K. Hamacher, S. Marti i Garcia for discussions concerning DELPHI data. This work was supported in part by Russian Fund for Basic Research (grant 96-02-16347), by INTAS (grant 93-79) and by JSPS.

## References

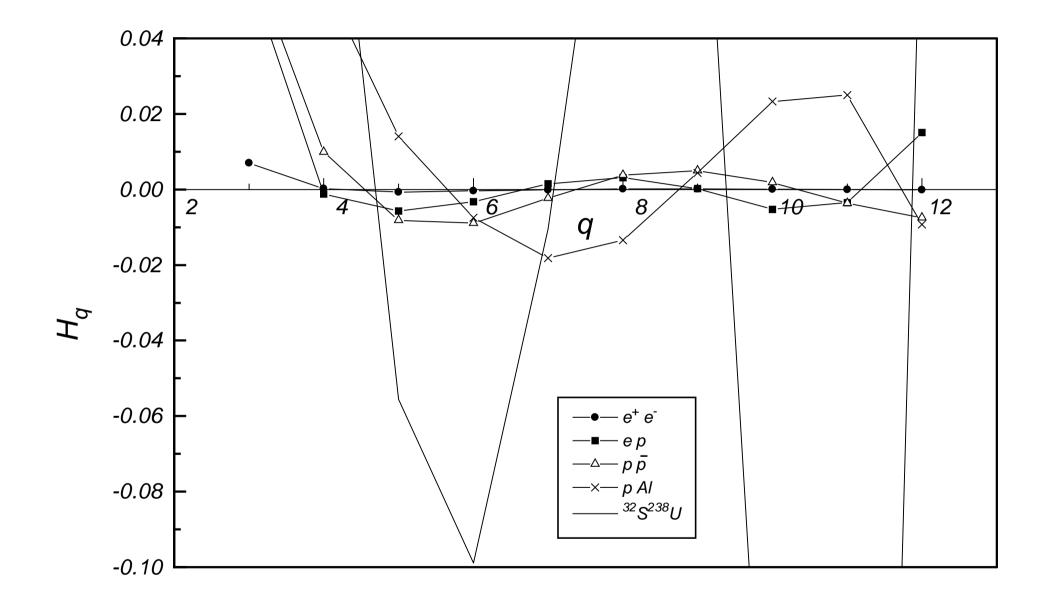
- [1] I.M. Dremin, Phys. Lett. B 313 (1993) 209.
- [2] I.M. Dremin and V.A. Nechitailo, JETP Lett. 58 (1993) 881.
- [3] I.M. Dremin, Physics-Uspekhi 37 (1994) 715.
- [4] V. Arena et al, Phys. Lett. B 336 (1994) 119.
- [5] A. Capella et al, Z.Phys. C 74 (1997).
- [6] H1 Collaboration, S. Aid et al, Preprint DESY 96-160, August 1996.
- [7] DELPHI Collaboration, P. Abreu et al, Z.Phys. C 70 (1996) 179.

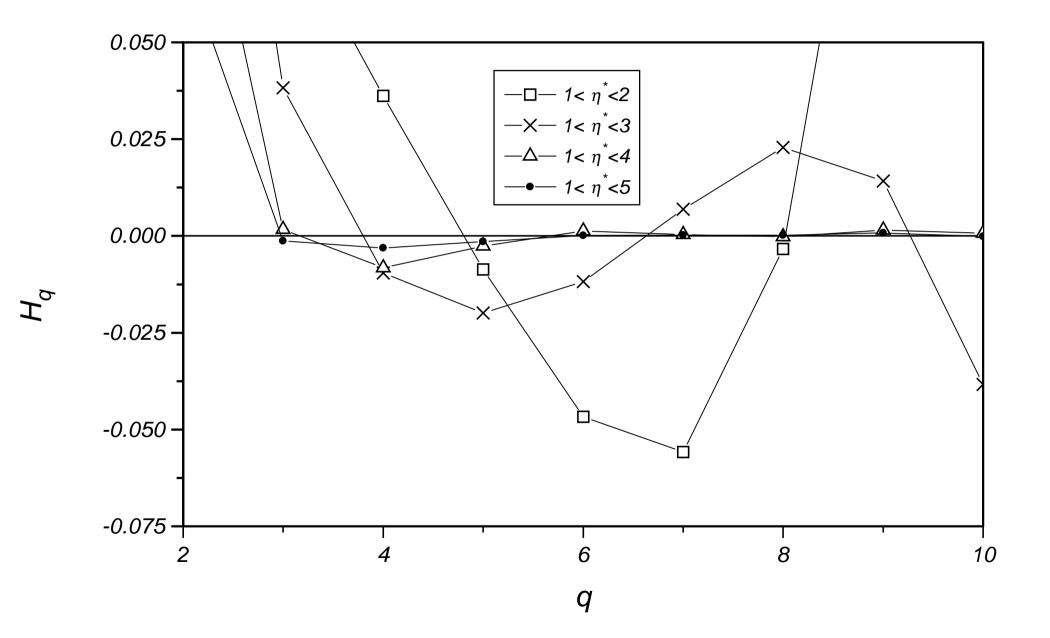
- [8] OPAL Collaboration, P.D. Acton et al, Phys. Lett. B 388 (1996) 659;
   G. Alexander et al, Z.Phys. C 69 (1996) 543.
- [9] A. Giovannini, S. Lupia and R. Ugoccioni, Phys. Lett. B374 (1996) 231.
- [10] Yu.L. Dokshitzer, V.A. Khoze, A.H. Mueller and S.I. Troyan, Basics of perturbative QCD, Ed. Tran Thanh Van, Gif-sur-Yvette, France, Editions Frontieres, 1991.
- [11] E. A. De Wolf, in Proc. XXIV Int. Symposium on Multiparticle Dynamics, (Vietri sul mare, Italy, 1994), Eds. A. Giovannini, S. Lupia and R. Ugoccioni, WSPC, Singapore, 1995, p. 15.
- [12] G. Gianini, in Proc. XXVI Int. Symposium on Multiparticle Dynamics, (Stara Lesna, Slovakia, 1995), Eds. D. Bruncko, L. Sandor and J. Urban, WSPC, Singapore, 1996, p. 610.
- [13] I.M. Dremin, JETP Lett. 60 (1994) 757.

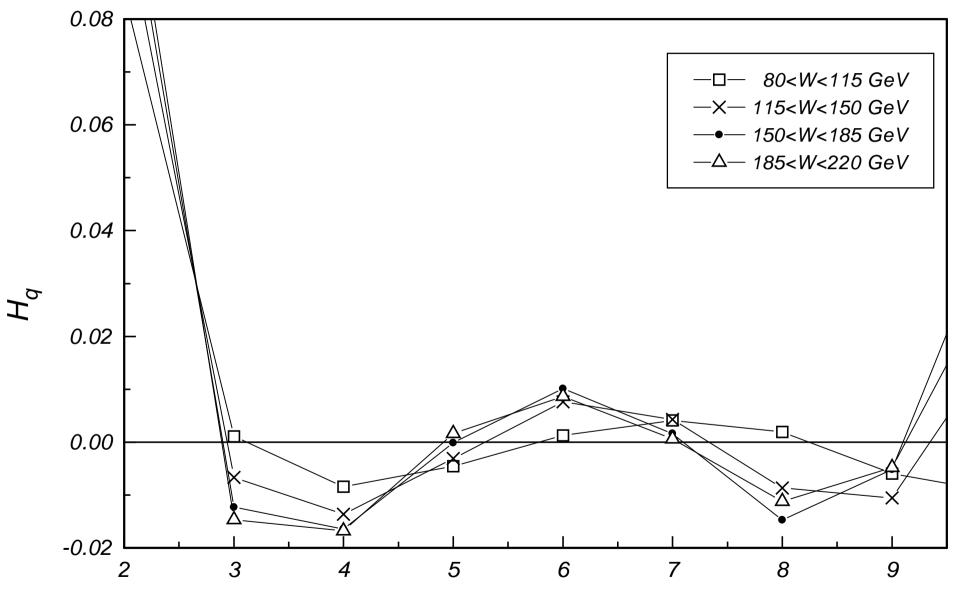
# **Figure Captions**

- **Fig.1** The ratio  $H_q$  for  $e^+e^-$ , ep,  $p\bar{p}$ , hA and AA collisions. (See text for more details).
- Fig.2 The ratio  $H_q$  for ep collisions at 150 < W < 185 GeV for different pseudorapidity intervals.
- **Fig.3** The ratio  $H_q$  for ep collisions for different W and fixed maximum multiplicity equal to 18.
- Fig.4 The zeros of the truncated generating function  $G_{tr}(z)$  for ep collisions at 150 < W < 185 GeV.

Table 1: $r = 1.8; n_F = 4; \gamma_0 = 0.648; \gamma = 0.476.$							
q	$F_q^G$	$F_q^Q$	$K_q^G$	$K_q^Q$	$H_q^G$	$H_q^Q$	
2	1.14	1.32	0.14	0.32	0.12	0.24	
3	1.45	2.14	$2.9 \ 10^{-2}$	0.18	$2.0 \ 10^{-2}$	$8.5 \ 10^{-2}$	
4	2.02	4.06	$5.1 \ 10^{-3}$	0.12	$2.5 \ 10^{-3}$	$2.9 \ 10^{-2}$	
5	3.05	8.76	$-4.2 \ 10^{-4}$	$6.5 \ 10^{-2}$	$-1.4 \ 10^{-4}$	$7.4 \ 10^{-3}$	







q

