# IN STABILITY OF BUBBLES NEAR THE HADRON {QUARK-GLUON-PLASM A PHASE TRANSITION

Gideon Lana

and

Benjam in Svetitsky

School of Physics and A stronom y Raym ond and Beverly Sackler Faculty of Exact Sciences TelA viv University 69978 TelA viv, Israel

#### ABSTRACT

The sm all surface tension of the interface between hadronic and quark-gluon-plasm a dom ains, along with a negative curvature tension, implies that the uniform plasm a is unstable against spontaneous form ation of hadronic bubbles. We furtherm ore show that spherical bubbles are not stable against sm all perturbations.

#### 1. Introduction

In what follows, we shall adopt the common assumption that the quark-gluonplasm a phase turns into the hadron phase via a rst order transition. In other words, that at some tem peratures the two phases may coexist.

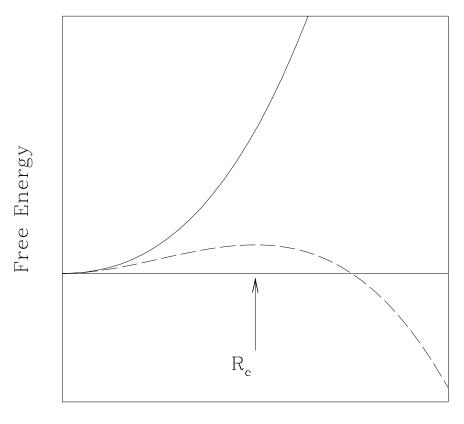
F irst order phase transition usually proceeds by nucleation of bubbles. Consider for example, boiling water at atmospheric pressure near the transition temperature  $T_0 = 37 \text{ K}$ . The free energy of a bubble of vapor in the water has a free energy which depends on its radius:

$$F(R) = P \frac{4}{3} R^{3} + 4 R^{2} + \dots$$
 (1)

P is the di erence between the pressures of the two phases (zero at the transition tem perature  $T = T_0$ , and positive above); is the excess of free energy per unit area for a planar interface.

<sup>&</sup>lt;sup>0</sup>P resented at the W orkshop on "QCD Vacuum Structure and its Applications", June 1-5 1992, Paris, France.

F (R) is shown schem atically in Fig.1. For  $T < T_0$ , both the volum e and surface term s act to suppress bubble form ation; any bubble form ed by a uctuation collapses to R = 0. For  $T > T_0$ , however, the volum e term  $P \ 4 \ R^{\ 3}=3$  encourages grow th of bubbles while the surface term  $4 \ R^2$  creates a barrier. The maximum of F (R) occurs at som e R =  $R_c$ . A bubble form ed in the superheated liquid with  $R < R_c$  will shrink away, but a bubble form ed with  $R > R_c$  will grow until the entire system is vapor.



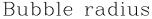


Figure 1: Schem atic representation of bubble free energy in boiling water, retaining only volum e and area term s, for  $T < T_0$  (solid) and  $T > T_0$  (dashed).

In Eq. (1) we have indicated that there m ight be more terms beyond the area term, having in m ind an expansion in powers of 1=R. In condensed-matter contexts, a \curvature" term, 8 R, is clearly negligible; by dimensional analysis, = where is a m icroscopic scale, and  $(R)=(R^2)$  =R, an exceedingly sm all number since the typical nucleating bubble is much larger than either the interm olecular spacing or the correlation length which are usually of the order of angstrom s. The picture in Fig. 1, based on volume and area terms, is then the whole story.

Note that our picture will be substantially the same for liquid droplets in the vapor as for vapor bubbles in the liquid, since is the same in the two cases. This is because the surface tension m ay be measured in planar interfaces, and it doesn't matter which phase is on which side.

### 2. The QCD Transition

In QCD (at least in the lim it of massless quarks) there is only one scale. M asses, radii, the transition temperature, the latent heat, etc. are all on the order of 200 M eV or 1 fm. This is then the only \microscopic" size, and 1 fm should also be the typical size of a bubble, and one cannot ignore additional terms in (1). Indeed, M onte C arb m easurem ents  $^{2;5;7}$  and M IT bag m odel calculations<sup>1;3</sup> found that for QCD = $T_0^3$  turns out to be a sm all number, and one is forced to include additional terms,

$$F(R) = P \frac{4}{3}R^3 + 4R^2 + 8R + \dots$$
 (2)

Furtherm ore, it was found<sup>3</sup> that is sizeable and negative. Fig. 2 depicts F (R) for a hadron bubble within the quark gluon plasma. It is qualitatively di erent than that shown in Fig. 1. Indeed, the minimum in the free energy for  $T > T_0$  in plies that vacuum bubbles are stable. The minimum of F (R) is not a mere artefact of using the expansion (2): an exact bag model calculation<sup>3</sup> exhibits a very similar behavior.

It was further suggested<sup>3,4</sup> that this result m ight transcend the bag m odel: A llthat is required is a thin interface, the energy of which is due primarily to the reaction of the elds on either side. A lattice calculation of in the pure glue theory<sup>5</sup> apparently supports this picture.

The fact that one can lower the free energy of the plasm a phase by creating a vacuum bubble seems at rst glance to imply that the equilibrium plasm a is a Sw iss cheese of bubbles, the density of which is determined by the (unknown) bubble bubble interaction. This would only be true, how ever, if (1) the bubbles do not a ect each other, and (2) each bubble is stable in itself. A simple calculation will teach us, how ever, that spherical bubbles are unstable against deform ation, and that grow th of long, narrow structures is favored. We do not address the problem of determining the actual equilibrium con guration of the high-tem perature phase, a problem which will require much more sophisticated analysis.

In order to study the stability of the spherical bubble against sm all perturbations, we expand the free energy around the equilibrium spherical bubble, of radius  $R_0$ . M inimizing (2), we not that  $R_0$  satisfies

$$4 P R_0^2 + 8 R_0 + 8 = 0; (3)$$

The generalization of (2) to non-spherical shapes is

$$F = PV + dS + dS \frac{1}{R_1} + \frac{1}{R_2} + ;$$
 (4)

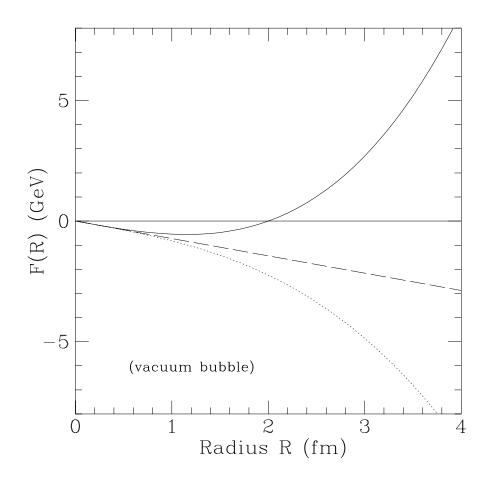


Figure 2: Free energy of a hadron gas bubble in the plasm a for tem peratures near the transition tem perature, xed at  $T_0 = 150 \text{ M} \text{ eV} \cdot \text{T} = 155 \text{ M} \text{ eV}$  (solid),  $T = T_0 = 150 \text{ M} \text{ eV}$  (dashed) and T = 147 M eV (dotted). The gures are taken from a bag m odel calculation of R ef. 3.

where the integrand in the third term is the local extrinsic curvature, with  $R_1$  and  $R_2$  representing the principal radii of curvature. Let the bubble surface be specified by

$$R(;) = R_0 + R(;):$$
(5)

The total O (R) contribution to F vanishes identically on the equilibrium radius  $R = R_0$ . The correction to the free energy is then second order and m ay be written as z

 $F = \sin d d R A + B L^2 R:$ (6)

 $L^2$  is just the angular part of the Laplacian operator, and

A = P R<sub>0</sub> + ; B = 
$$\frac{1}{2} + \frac{1}{R_0}$$
: (7)

Recall that we presume < 0. When R<sub>0</sub> is determined by (3), it is easy to see that A is positive and B negative.

Expanding R in a multipole expansion,

$$R(;) = \sum_{l \neq m}^{X} c_{l}^{m} Y_{lm} (;); \qquad (8)$$

wehave

$$F = \sum_{lm}^{X} [A + B l(l+1)] j_{l}^{m} j^{2} :$$
 (9)

Evidently F > 0 for a monopole perturbation, since (2) has been minimized; for a dipole perturbation we obtain F = 0, consistent with the fact that l = 1 corresponds to a translation of the bubble. For quadrupole and higher deform ations, how ever, F is always negative, showing instability against arbitrary changes of shape.

## 3. D iscussion

We have here considered only static properties of the quark {hadron interface. D ynam ical processes in the course of the phase transition will destabilize the interface even m ore. For example, the necessity of carrying heat and baryon number away from a growing vacuum bubble will lead to a negative elective surface tension and hence to complex phenom ena of pattern form ation. On the other hand, interaction of bubbles, which was completely ignored in all the above treatments, may play a crucial role in stabilizing the bubbles' surface.

A word of caution: the above analysis relies on a bag model calculation<sup>3</sup>. And although M onte C arb m easurements con med the smalleness of as well as the sign and magnitude of of the bag model calculation, it is still far from actually con ming even qualitatively the appearance of a minimum in F (R) for a hadron bubble with nite radius surrounded by the quark gluon plasma, as depicted in g. 2. As a matter of fact, the lattice results show that the interface is about 2 fm thick,

and it is clearly not negligible compared to the temperature or to R  $_{\rm 0}$  , whereas the stability analysis is based on a thin wall approximation.

## 4. A cknow ledgem ents

This work was supported by a W olfson Research A ward adm inistered by the Israel A cademy of Sciences and Hum anities.

# 5. R eferences

- 1. E.Farhiand R.L.Ja e, Phys. Rev. D 30 (1984) 2379.
- 2. K.Kajantie and L.Karkkainen, Phys. Lett. B 214 (1988) 595; K.Kajantie, L. Karkkainen, and K.Rummukainen, Nucl. Phys. B 333 (1990) 100.
  S.Huang, J.Potvin, C.Rebbi, and S.Sanielevici, Phys. Rev. D 42 (1990) 2864; 43 (1991) 2056 (E).
  R.Brower, S.Huang, J.Potvin, and C.Rebbi, Boston University preprint BUHEP-92-3 (unpublished, 1992).
- 3. I.M ardor and B. Svetitsky, Phys. Rev. D 44 (1991) 878.
- 4. B. Svetitsky, lecture given at the W orkshop on QCD at Finite Temperature and Density, Brookhaven National Laboratory, August 1991, TelAviv preprint TAUP 1909{91 (1991), to appear in proceedings.
- 5. K.Kajantie, L.Karkkainen, and K.Rummukainen, Helsinkipreprint HU-TFT-92-1 (unpublished, 1992).
- 6. R. Balian and C. Bloch, Ann. Phys. (NY) 60 (1970) 401.
- 7. J. Potvin, these Proceedings.