Searching for the Kaluza-K lein G raviton in Bulk RSM odels

Liam Fitzpatrick¹, Jared Kaplan¹, Lisa Randall¹, Lian-Tao Wang^{1;2} ¹Department of Physics, Harvard University, Cambridge, MA 02138 ²Department of Physics, Princeton University, Princeton, NJ. 08544

M arch 26, 2022

Abstract

The best-studied version of the RS1 m odel has all the Standard M odel particles con ned to the TeV brane. However, recent variants have the Standard M odel ferm ions and gauge bosons located in the bulk ve-dim ensional spacetime. We study the potential reach of the LHC in searching for the lightest KK partner of the graviton in the most promising such models in which the right-handed top is localized very near the TeV brane and the light ferm ions are localized near the Planck brane. We consider both detection and the establishment of the spin-2 nature of the resonance should it be found.

1 Introduction

RS models with Standard M odel particles in the bulk are a viable possibility for two reasons. The rst is that the solution to the hierarchy problem requires only that the Higgs particle is on the TeV brane. Standard M odel particles can be either in the bulk or on the brane. The second in portant feature of RS1 is that the higher-dimensional space, the fourth spatial dimension, is quite small, only of order 35 times the AdS length. Because of this feature, gauge bosons can be in the bulk without the coupling being too strong, since the forces are not very highly diluted. Such models, with the Standard M odel in the bulk and only the Higgs sector on the TeV brane, have phenom enological advantages that include possibilities for avoiding precision constraints from light quark interactions, allowing high-scale unication of gauge couplings, and a natural hierarchy of masses[1].

However, studies of the phenom enological consequences of the Kaluza-Klein mode of the graviton in RS theories have focused primarily on the scenario where all Standard Model matter resides on the TeV brane (e.g. [2, 3]), or where the Standard Model gauge elds and fermions are in the bulk but the top and lighter fermions are all localized at the same place in the bulk [4, 5]. In more realistic models, top quarks are localized near the TeV brane and right-handed isospin [6] is gauged. In these models, precision electrow eak constraints are weaker with the consequence that a new decay signature -KK graviton decay to tops - becomes signi cant. P reviously, electow eak constraints put the graviton mass above 23 TeV for tops localized very near the TeV brane[4]. The weakened constraints from the speci c model [6] are alm ost (but not quite) weak enough to allow an observable KK graviton, and we expect that a modest am ount of model-building could lower them further.

If indeed the Standard M odel elds are in the bulk, the rst set of resonances to be discovered will m ost likely be KK-gluons [7], and possibly other spin-1 KK excitations of the SM gauge boson. However, although the spin-1 resonance would be quite an exciting discovery, it will not be su cient to determ ine the underlying nature of the m odel. It will have the properties of a resonance from a strongly interacting theory that is coupled prim arily to the right-handed top quark, and it m ight not be readily distinguished on its own from a purely four-dimensionalm odel. Discovery of the spin-2 resonance, though not conclusive either, will demonstrate that a R andall-Sundrum type of setup is a more likely description of new physics.

In this paper, we set out to study the phenom enology of the RS KK graviton when the light quarks are localized near the P lanck brane but the top quarks are localized very near the TeV brane, as would be expected in any bulk model which with a su ciently large top quark mass. We will discuss the collider reach of the KK resonance, as well as ways of determ ining its properties. We will not make any assumptions about the minimum value of the KK mass (as are in plied by electroweak constraints) but will simply leave the mass as a free parameter to see the sensitivity of direct KK graviton searches. In calculating the collider reach, we assume 100 fb 1 lum inosity and perfect top tagging. For realistic case with some top tag e ciency and potentially with larger lum inosity, the estimate of reach could be obtained from our study easily by scaling.

We nd that the prim ary production mode is through KK gluon annihilation, which can lead to measurable KK graviton resonances up to about 1.4 TeV, about one-quarter the mass reach of the model with SM particles conned to the TeV brane. However, the angular distribution of the decay products when the KK graviton is produced through the annihilation of two spin-1 gluons is quite distinctive, and should allow for angular determination with few erparticles than would be necessary in the model with SM particles bound to the brane. Furthermore, even at large values of the AdS curvature scale, approaching the Planck scale, we nd that the KK graviton has a very narrow width. This is not true in models with fermions on the brane, since in that case the KK graviton can decay to a large number of light fermion degrees of freedom. This distinctive feature should be an advantage that partially compensates for the lower production rate of the KK gravitons in any given mass range.

2 Production and decay

W e are interested in the production and decay of KK gravitons in an RS m odel where all Standard M odel elds except for the H iggs boson propagate in the bulk, and the light ferm ions are localized near the P lanck brane whereas the right-handed top quark is localized near the TeV brane. The KK graviton is also localized near the TeV brane, and in the dual CFT this m eans that it is a composite state with the large N scaling properties of a glueball. Thus it couples m ost strongly to other composite states { the H iggs boson, the top quark, other KK m odes, and to a lesser extent, gauge boson zero m odes, whose interactions are suppressed from the 5d point of view by the volume of the flth dimension. The KK graviton couples very weakly to light quarks and leptons, because they are localized near the P lanck brane (or in the CFT, they are elementary elds) in order to explain their sm all Y ukaw a couplings and m asses and also to shield the theory from large operators violating precision

X X	T _{X X}	C _{X X G}
ss (scalars)	$\frac{1}{2}$ 0 0	$C_{\rm SSG} = \frac{2}{(M_{\rm 4}L)_{\rm TeV}}$
ff (ferm ions)	i ^y D	$C_{ffG} = \frac{1}{(M_{4}L)_{TeV}} \frac{1+2}{\alpha} \frac{\frac{1+2}{1-e^{-kr_{c}(1+2)}}}{J_{2}(3:83)} \frac{\int_{0}^{1} dy y^{2+2} J_{2}(3:83y)}{J_{2}(3:83)}$
tt ₁ (top+KK-top)	i ^y D	$C_{ffG}^{101} = \frac{1}{(M_{4}L)_{TeV}} \frac{q}{\frac{2(1+2)}{1^{1+2}}} \frac{R_{1}}{0} dyy + 5=2 \frac{J}{J} \frac{1=2(x_{1}^{L}y)}{J} \frac{J_{2}(3:83y)}{jJ_{2}(3:83)j}$
gg (gluons)	FF	$C_{ggG} = \frac{1}{(kr_{c})(M_{4}L)} \frac{\int_{0}^{1} dy y J_{2} (3:83y)}{J_{2} (3:83)} \frac{0:47}{(kr_{c})(M_{4}L)}$

Table 1: All couplings to the graviton are of the form $c_{X X G} h T_{X X}$. Term s in T proportional to have been dropped, since h is traceless.

electroweak constraints.

Thus we expect that hadron colliders will produce KK gravitons through gluon annihilation, and that these gravitons will decay to Higgs bosons, W s, Zs, top quarks, and other KK states, the lightest of which are always lighter than the gravitons. A lthough production through W W fusion might be possible, we nd that it is num erically sm aller than production through gluons.

2.1 Setup

In this section, we derive the relevant interaction term s. The coupling constants depend on the overlap of the particle wavefunctions in the extra dimension, and for further details of these calculations we refer the reader to [4]. We take k = 1=L to be the AdS curvature scale and r_c the proper size of the extra dimension. The elective cut-o on the theory is then $T_{eV} = ke^{-kr_c}$, and all interactions with the KK graviton are suppressed by this scale. k is taken near the P lanck scale M $_4 = \frac{p-1}{8 \text{ GN}}$, and we leave their ratio M $_4$ =k = M $_4$ L a free parameter unless otherwise stated. M $_4$ L is proportional to the N of the dual CFT. We dene = m =k, where m is the bulk mass for ferm ion elds; this parameter determ ines where the lightest mode of the ferm ion is localized in the bulk, or equivalently, its admixture of com posite CFT states. We will refer to the localization parameter for the top-right quark as $_{t/R}$, and in order to get a heavy top quark, $_{t/R}$ will be greater than for the lighter ferm ions. A lthough we are motivated by the Agashe et. al. paper, we are not con ned by their parameter choice and will allow nut; to vary over a wide range. A ll couplings to the KK graviton can be written in the form [4]

$$C_{X X G} d^4 x h T_{X X}$$
(1)

where X X indicates either a pair of ferm ions or gauge elds, h is the eld for the K K-graviton, and T is the eld for the K K-graviton and decay are the graviton coupling to two zero-m ode gluons, to a top-anti-top pair, to two scalars, and to a top and a K K anti-top. In each case, the stress-energy tensor T takes the form

$$T = 2 \frac{\theta L}{\theta g} \quad g \quad L \tag{2}$$

and the g L piece can be ignored since the KK graviton polarizations are traceless.

The mass spectrum of the KK modes also enters the form of the couplings. The KK masses take the form $x_n^X = _{TeV}$, where x_n^X is a root of the boundary condition for the speci c particle. For gravitons, the boundary condition is $J_1(x) = 0$, and the rst root is $x_1^G = 3.83$. For gauge bosons when k $r_c = 35$, the rst root is $x_1^A = 2.45$. For ferm ions, the boundary condition is

$$\frac{J_{(+\frac{1}{2})}(x_{n}^{L})}{Y_{(+\frac{1}{2})}(x_{n}^{L})} = \frac{J_{(+\frac{1}{2})}(x_{n}^{L})}{Y_{(+\frac{1}{2})}(x_{n}^{L})}$$
(3)

For > 1=2, this condition is approximately $\tan() = \tan(k + -2)$, which implies

$$x_n^L$$
 (n + =2) (> 1=2) (4)

We collect the interactions together in Table 2.1. The L term is dropped in the expression for T . Some of the qualitative features of the couplings are readily understandable. In all the couplings, the suppression by (M $_4$ L) / N arises because the KK graviton has the N scaling of a glueball state. The factor of 1= $_{TeV}$ is

the local UV scale, and it serves as a cuto . The suppression by kr_c in c_{ggG} follows because the gauge eld has a at wave function, indicating that its couplings to the brane-localized KK graviton modes are suppressed by the volume of the bulk. The ferm ion coupling c_{ffG} has a strong dependence on whether the ferm ion bulk wavefunction is localized near the TeV brane or the P lanck brane. This dependence is contained in the factor in parentheses (the bessel function integral only varies by about a factor of 2 as varies from 1 to 1). Note that for generic > 1=2, relevant for heavy ferm ions like the top, which are located near the TeV brane, the factor in parentheses is of order one. For very close to 1=2 it is approximately 1=(kg), again the volume e suppression of a at wave function. For < 1=2, relevant for light ferm ions near the P lanck brane, it is exponentially sm all.

The coe cient c_{ssG} for a scalar on the TeV brane is relevant to both the Higgs and the longitudinal components of the W and Z. This follows from the Goldstone Boson Equivalence theorem, as we review in appendix A.

2.2 Electroweak Constraints

A specic example is provided by the model of A gashe et al [6], where an additional gauged SU (2) isospin in the bulk suppresses contributions to the Peskin-TakeuchiT parameter. In this model, the constraints from the S-and T-parameters are of roughly equal in portance, the contribution to S is

$$S = 2 - \frac{v}{TeV}^{2} = 0.20 - \frac{5.15 TeV}{m_{grav}}^{2}$$
: (5)

However, note that the second equality follows from the tree level relation between the KK-graviton and KKgauge boson masses in this particular model, so the constraint on the mass of the KK graviton is indirect. The Higgs makes an additional positive contribution to the S parameter. The 1 error on S is about 0.10 [8]. In this model m_{grav} . 5 TeV will result in too large a value for S. Negative contributions to S can however partially cancel this contribution, permitting lower values for the graviton mass. A lso, brane kinetic terms for the graviton can lower its mass relative to the cut-o scale $_{TeV}$, making precision electroweak constraints less restrictive for KK graviton phenom enology. A substantial brane kinetic term would alter couplings and could lead to interesting phenom enology, but we will not consider this scenario further.

In fact, there is some theoretical prejudice for a lower cuto scale, and therefore a smaller K K graviton mass, since this sets a minimum level of ne-tuning for the Higgs mass. In particular, if the loop contributions to the Higgs mass are cut o at the P lanck scale, then the Higgs vev is

$$v = \frac{\binom{M}{4} \binom{L}{1 \text{ eV}}}{2}$$
(6)

where is the H iggs quartic coupling. So, despite the electroweak constraints on the speci c m odel described above, we will consider $_{TeV}$ as small as 240 GeV, the standard m odel H iggs vev. There are direct constraints that rule out such a small $_{TeV}$, but in order to be as m odel independent as possible, we will begin with this theoretically motivated minimum value for $_{TeV}$ in our scan of parameter space.

2.3 Cross Sections

The largest contributions to KK graviton production (and decay) come from gg ! G ! ff and <math>gg ! G !, where the scalar nal states are appropriate for either the H iggs boson or for longitudinal W s and Zs via the G oldstone boson equivalence theorem. The KK graviton propagator is

D ' (k) =
$$\frac{G \quad G \quad + \quad G \quad G \quad \frac{2}{3}G \quad G}{2(k^2 \quad m^2)}$$
 (7)

with

$$G = g \qquad \frac{k k}{m^2}$$
(8)

Note that D is traceless over and , so the KK graviton does not couple to the trace of T as expected. The matrix element for gg ! G ! tt can be calculated by contracting

$$M = T_{gluon} D ; T_{top}$$
(9)

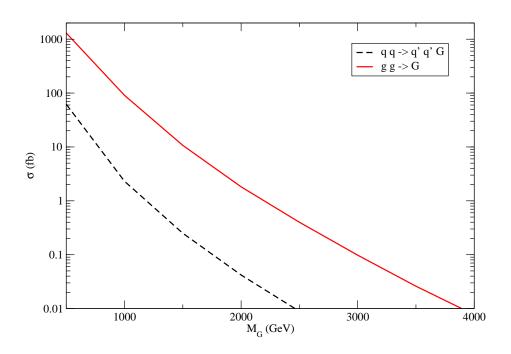


Figure 1: Cross section of KK graviton production with M₄L = 2.5. Both the cross-section from gluon fusion gg! G and W boson fusion qg! q^0q^0 W W ! q^0q^0 G are shown.

We compute the cross section and integrate over phase space num erically. The resulting cross-section for KK graviton production is shown in Fig. 1. Note that it gives only the cross-section for production and does not include an additional branching ratio for subsequent decays, given by the widths calculated in the next section. As we can see, the production cross section (assuming 100 fb⁻¹) peters out at about 4 TeV. We will compare to background in the following section to get a better idea of the discovery reach.

The KK gravitons can also be produced by W boson fusion (W BF), though this is only a small fraction of gluon fusion cross-section. For comparison, the cross-section calculated by M onte C arb integration of the W BF process is also given in Fig.1.

2.4 Decay Rates/W idth

The width of KK-graviton is dominated by the top quark (due to the large coupling to the right-handed top quark) and the TeV brane scalars (the Higgs boson and longitudinal W 's and Z's). O ther decay modes are suppressed by the volume factor 1=(kr_c)² 1=900. The total width due to all four real scalar degrees of freedom is

$$z_{L;W_{L;h}} = \frac{1}{(M_{4}L)^{2}} \frac{m_{grav}^{3}}{T_{eV}} = \frac{2:5}{M_{4}L} \frac{m_{grav}}{320}$$
(10)

For the t_R quark contribution to the width, we nd

$$_{\rm top} = \frac{1}{(M_4 L)^2 \frac{2}{T_{\rm eV}}} - \frac{1 + 2_{\rm t;R}}{1 - e^{-kr_c(1 + 2_{\rm t;R})}} \frac{R_1}{0} \frac{dy y^{2 + 2_{\rm t;R}} J_2(3:33y)}{J_2(3:33)} \frac{1}{2} \frac{3m_{\rm grav}^3}{320}$$
(11)

which is about m $_{grav}$ =320 for M $_{4}L$ = 2:5 and $_{t;R}$ = 1. The branching ratios are plotted in gure 2.

For a range of possible t;R, the decay to a KK top and a zero-m ode top will also be allowed. From equation (4), the mass of the KK top is approximately $(1 + t;R = 2) = T_{eV}$; the mass will be less than the KK graviton mass 3:83 T_{eV} for t;R < 1=2. Below this value, the decay width is

$$t^{1}t = \frac{1}{(M_{4}L)^{2}} \frac{2}{T_{eV}} \frac{2(1+2_{t;R})}{1-2_{t;R}+1} = \int_{0}^{Z_{1}} dyy t^{t;R} + 5=2 \frac{J_{t;R}}{J_{t;R}} \frac{J_{t;R}}{1=2} \frac{J_{t;R}}{(x_{1}^{L})} \frac{J_{2}(3:83y)}{J_{2}(3:83y)} \frac{1}{2} \frac{3m_{grav}^{3}}{320} \frac{2p_{f}}{m_{grav}}$$
(12)

where p_f is the spatial m om entum of either outgoing decay product. This kinematic factor vanishes when the zero m ode top and KK top m ass sum to the KK graviton m ass, so the decay shuts o at a little below $t_{t,R} = 1=2$.

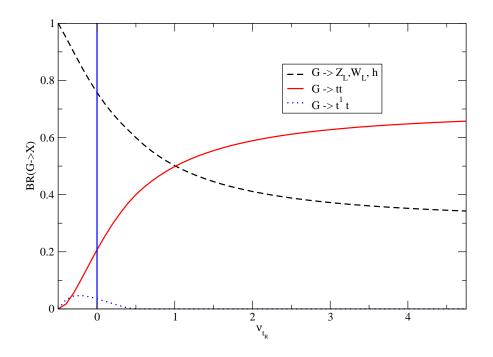


Figure 2: Branching Ratios for graviton decay to scalars and quarks as a function of the top-right localization parameter $_{t;R}$. At $0.5 < _{t;R} < 0.2$, the dom inant decay is to the Higgs and longitudinal gauge bosons $Z_L; W_L$. At $_{t;R} > 0.2$, the dom inant decay is to t. The decay to a zero-mode top and a KK anti-top is kinematically allowed in the range $0.5 < _{t;R} < 0.5$. The line at $_{t;R}$ corresponds to the speci c choice made in [6].

A lthough for small M $_4L$ the widths become large, this is the most favorable limit for discovery, because the production rate also grows in this limit. In fact, the widths do not even become very large for small M $_4L$, and even for M $_4L = 1$ and $_{t;R} = 2$, the width is only six percent of the KK graviton mass. This is distinctly di erent from the case when the Standard M odel is on the brane and the graviton can decay to a wide array of light ferm ions. With the Standard M odel ferm ions on the brane, at M $_4L$ less than about 2, the KK graviton cross-section attens out and the tower of KK m odes blur together, no longer appearing as individual resonances [4].

3 D iscovery R each

Before discussing the discovery reach of the KK-graviton, we rst consider potential backgrounds. As discussed above, gg $! \quad G^1 !$ tt is the dom inant mode so tt production from the Standard M odel is the chief background and is the one we consider in our discovery reach estimates below.

A nother potential source of background could be KK gauge Bosons, which also decay into tt nal states. The most important example is the KK-gluon, which has a much larger production cross-section and could therefore be one of the the major backgrounds through the KK-gluon ! tt channel. However, we expect the invariant masses of the two resonances should be quite di erent. With no brane kinetic terms for the gauge boson, the masses of the rst KK gluon resonance and the rst KK graviton resonance di er by a factor of 1.5 (this is also true for the masses of the rst KK graviton and the second KK gluon), which is larger the width of the KK-gluon. A lso, as we will discuss in section 4, the angular distribution of the decay products is di erent and should help distinguish the spin-1 and spin-2 modes. For these reasons, we have not included the e ect of KK-gluon in our study of discovery reach.

The channel for graviton decay to scalars (i.e. Higgs and longitudinal W 's and Z's) has a smaller branching ratio in the region $_{t,R}$ & 1, 30% in the model of Ref. [6]. On the other hand, it could be the dom inant mode in the region $1=2 < _{t,R} < 1$. The existence of such a decay channel could be very important in distinguishing KK-graviton channel from KK-gluon production, since KK-gluon does not decay into such states. Since the size of this channel is some what model dependent, we will not take it into account in the following analysis. We expect it will enhance the discovery potential for the KK-graviton in a generic setup.

Note that an important di erence between a KK-gluon and a heavy H iggs state, in addition to their spins, is the relative decay to weak gauge bosons. Both of them decay into tt as well as W W, ZZ. For the Higgs, due to the longitudinal enhancem ent and the fact that the Higgs mass is proportional to its self-coupling, decays into gauge bosons are dom inant. How ever, there is no such enhancem ent for the KK-graviton and tt tends to be a som ew hat larger channel.

The rate for KK graviton production as function of the mass of the KK -graviton is shown in Fig. 1. Com paring with the SM tt background, we obtain the reach for discovery, shown in Fig. 3. For $t_{R} = 0$, the $e^{0:55(M_4L)+0:061(M_4L)^2}$, and for reach as a function of M $_4L$ is roughly parameterized by m $_{grav}$ = 2.8T eV e $^{0.45\,(M_{\rm 4\,L\,})+\,0.040\,(M_{\rm 4\,L\,})^2}$. There is no special signi cance to the form of this $_{t;R} = 10.0$, by m $_{grav} = 3.86T \, eV$ param eterization. We have assumed 100% e cient top reconstruction. The branching ratio to tops decreases with decreasing transformer of the reach for several possible values of transformer to the KK-graviton resonance is extremely narrow, even at sm all M $_4\mathrm{L}$, which cuts down on the background. However, the narrow resonance will be smeared out by uncertainty in the measurem ent of the invariant mass of the KK resonance. Thus, even with a very narrow width, the resonance will have to contend with background events whose invariant mass is within a few percent of the graviton mass. We have estimated the e ect of this uncertainty by taking the background to be alltt events within 3.0 % m grav of the graviton m ass, i.e., we have we used the sm eared width as the window in which we compare signal vs background. The smearing we have used = E 3% is a typical value for ATLAS ([12], Ch. 9).

3.1 Energetic Top ID in tt nalstate

Realistically, we will have to include top identi cation e ciencies for both the signal and the background. Our signal signi cance, assuming the e ciency for signal and background are roughly the same, will scale down as the square root of the e ciency. Of course, any top identi cation method will also introduce fakes from other Standard M odel processes, and these will e ect the signal signi cance. A detailed study of these e ects is beyond the scope of this paper. In this section, we will discuss new kinematical features of tt decaying from a heavy resonance, which will bring about uncertainties in top identi cation. We comment on possible ways of developing alternative methods of identifying tops in this type of processes. Due to such uncertainties and potential room for improvement, we present the KK-graviton discovery reach for a set of benchmark values of top identification e ciencies.

Studies focused on identifying SM tt produced near threshold typically yield a low e ciency [12], [13], [14], [15], [16]. For example, in the ATLAS study, the combined e ciency of the sem i-leptonic and pure leptonic channel is about 10% [14]. Since we are interested in a region which is far away from the tt production threshold, we expect the characteristics of the tops will be di erent. Top identi cation in this kinem atical regim e is critical to KK graviton discovery.

The sim plest m ethod for top identi cation would be to construct the invariant m ass of the top quarks from their well separated decay products [11, 12, 13]. Doing this requires R, which m easures the angle between the b quark and lepton (for sem ileptonic decay) or the m axim all angle with the jet (for purely hadronic decay), to be greater than 0.4 so that the nall states are identified as separate jets and a reasonably accurate invariant m ass can be calculated. In F igure 4, we show a M onte C arlo for the expected R for various values of the KK graviton m ass. We see that in all cases where we can hope to nd the KK graviton resonance, a sizable fraction of the events have su ciently large separation, which is very promising [19].

This method might well su ce for top identi cation in the mass regime for which discovery is possible. To enhance statistics, in addition to the conventional method, we can in agine other methods for top identi cation. In the case of a heavier KK -graviton, we expect a sizable amount of the event will have one or two top quarks highly collim ated, especially if we use a som ewhat larger cone size, for example 0.7 for m_{grav} & 2.5T eV, see Fig. 4. If so, we expect they will show up in the form of one or two massive jets, which typically have a lepton in them. W ithout reliable top identi cation to distinguish it from a QCD jet, we will have to deal with a much bigger jet background that would make the collim ated top quarks unobservable. O ne possibility is that we could use a massive jet algorithm, for example [17], so that all the decay products of each top that fall within the jet cone have a large invariant mass. However, QCD could also produce massive jets via o -shell partons and its contribution could be signi cant [18]. For this reason, an alternative method, based on the di erent substructure of top jets and QCD jets could be useful. Such substructure could be probed, for example, by using ner granularity on the tracks which would provide additional inform ation on the substructure of the top-like objects. Given the importance of the energetic top signal, we consider further detailed study on the experimental viability of such a signature to be very worthwhile.

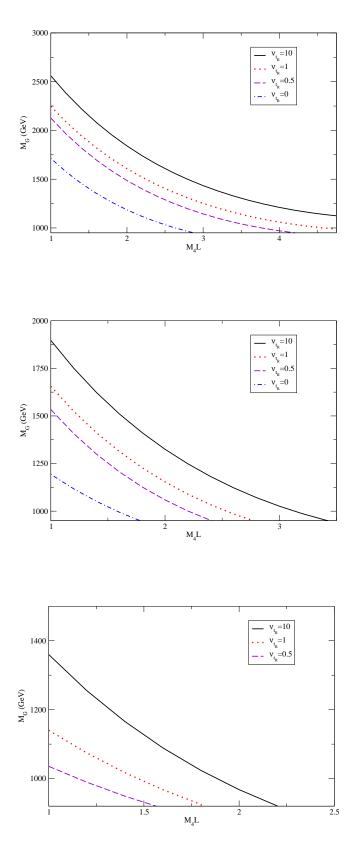


Figure 3: The s= b = 5 reach as a function of graviton m ass and the parameter (M $_4L$). From top to bottom, the reach is shown for 100%, 10%, and 1% e cient top identication. Dierent levels of top IR localization are shown, t_i_R = 10.0;1.0;0.5;0.0. Larger t_i_R corresponds to a more IR-localized t_R.

There could be room for improvement in the top identication eciency. First of all, the top quarks produced from the KK resonance will have signicantly dierent kinematics compared with the threshold production region considered in the studies [12], [13], [14], [15], [16]. For example, the top quarks produced from KK graviton decay will tend to be much harder ($p_T^t = 0.5m_{reson}$), and therefore less trigger suppressed. On the other hand, large boosts will tend to make the top decay products more collim ated. However, as can be seen from Figure 4, within the range of mass we are interested in, this does not represents a signicant reduction in the signal rate.

Notice that our focus is on identifying the resonance, rather than fully reconstructing all the decay products of top quark. Therefore, one could also explore alternative strategies, such as applying a losser de nition of the top quark, including less focus on b-tagging and a relaxed W reconstruction condition. For highly boosted top quarks, one could also attempt to improve the e ciency by identifying the tops as massive fat jets with some substructure. Of course, all of these m ethods will introduce new backgrounds which need to be included in the analysis.

Since the top identi cation e ciency is uncertain, in gure 3 we have plotted the KK-graviton discovery reach for e ciencies of 1% (the minimum expected), 10% (as in the quoted studies), and 100%. We see that for 1% e ciency, the reach is typically around m $_{grav}$ 1 TeV.Results for any other e ciency could be obtained by $p - \frac{q}{e} - \frac{1}{e}$. Since the cross-section approximately satisfies $p - (M_4L)^2$, this can be compensated for by a rescaling of M₄L ! M₄L $\frac{e_1}{e_2}^{1-4}$. For example, a reach of m $_{grav} = 2$ TeV at M₄L = 1.8 with 100% e ciency, as one can verify by inspection.

4 Spin measurement

The channel qq ! V ! tt will have the characteristic distribution of $1 + \cos^2$ since it is dom inated by the transverse mode of vector boson V. On the other hand, the KK-graviton, produced through gluon fusion, will have a 1 \cos^4 dependence. This leads to a distinct di erence from a spin-1 resonance in the cross-section near forward and backward scattering and could in principle allow one to rule out a spin-1 particle with O (100) reconstructed top pairs. A generic sample of 100 tt events, binned in 10 bins from $\cos = 1$ to $\cos = +1$, is shown in Figure 5. The ²=ndof for the spin-2, spin-1, and spin-0 distributions shown is 0.99, 3.7, and 2.1, respectively, where the number of degrees of freedom is ndof = 10. The expected number of bins is shown for a spin-2, spin-1, or spin-0 resonance. The resolution is low er at near forward or backward scattering, requiring a cut on pseudo-rapidity > 2.5. We have taken this into account by conservatively assuming all gluons are as boosted as kinematically allowed, so we cut out events with > 2.5 ln 2 in the graviton rest fram e. As a result, som e events have been cut from all three distributions in the two extrem e bins. A spin-0 distribution is more di cult to rule out than a spin-1 distribution, and would require more events.

The fact that the cross-section gg! G! tt vanishes at cos = 1 follows from conservation of angular momentum. Of the vepolarizations for the KK graviton, only the three with $L_z = 2;0$ can be produced by the gluons. Moreover, the incoming and outgoing state must have total angular momentum l = 2, so the KK graviton cannot decay to an s-wave top-pair, but instead must decay to a p-wave top pair. The only p-wave spherical harm onic that does not vanish along the z-axis is Y_{10} , so the spatial wave function cannot contribute to the value of l_z and thus the tops cannot couple to the $L_z = 2$ polarizations. Furtherm ore, the coupling v(p) u(p⁰) vanishes when the quarks have the same helicity, so there is no coupling to the $L_z = 0$ polarization either. Thus the total cross-section vanishes along the z-axis, as shown in Figure 5.

Note that the fact that the KK-graviton has spin 2 could be used to our advantage in top identi cation { it m ay be possible to cut down on background by using the angular distribution of the tops to preferentially select the central region of phase space in gure 5.

5 Conclusion

W e have considered the LHC signatures of a KK graviton within the context of RSI, when the top quarks are localized very near the TeV brane and the lighter quarks are localized near the P lanck brane. We computed the cross-section for KK gravitons in this model and the discovery reach from tt pairs. We nd that the KK graviton resonance is very narrow, its width being less than a few percent of its mass even for M $_4$ =k very close to 1, which is distinctly di erent from the case when all ferm ions are localized on the brane and there is a large num ber of

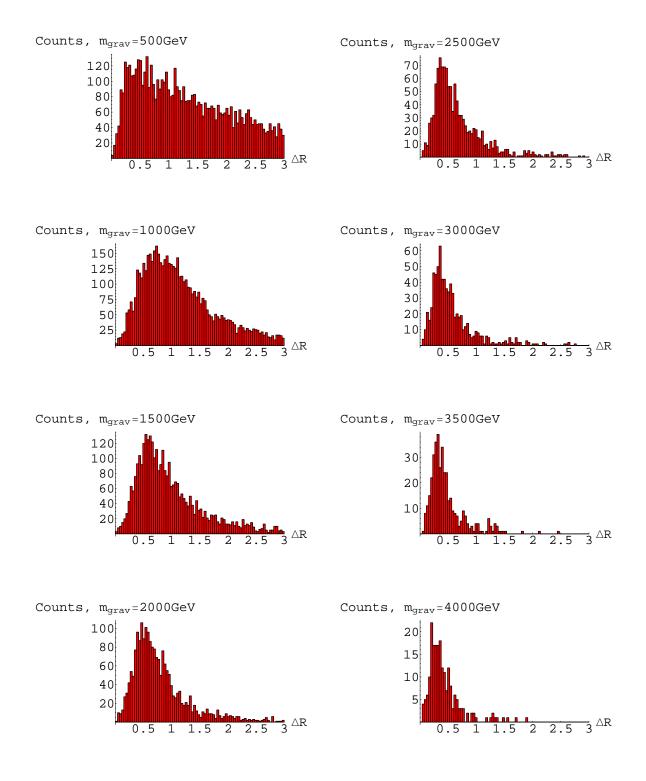


Figure 4:D istributions of R of top decay products for various KK m asses.

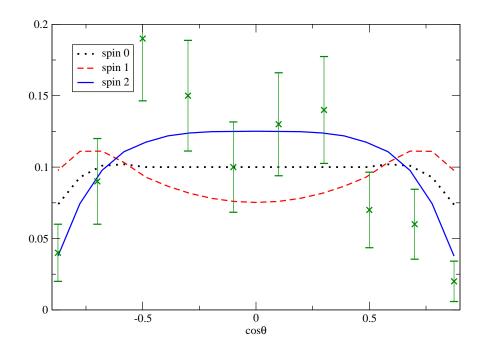


Figure 5: Generic Sample of 100 gg ! G ! tt events. The results of a M onte Carlo of 100 spin-2 events are shown on top of the expected results for a spin-0, spin-1, and spin-2 resonance. Events have been rem oved both from the expected curves and the M onte Carlo events if they are too close to forward or backward scattering to be likely to be observed (that is, if pseudo-rapidity > 2.5 ln 2).

possible decays for the graviton. The dom inant production/decay mechanism is gluons ! graviton ! tt, and in this case the angular distribution of the cross-section is easier to distinguish from that of a spin-1 resonance than in models with fermions on the brane. The reason is that conservation of angular momentum forces the cross-section to vanish at forward and backward scattering for a spin-2 resonance, whereas the cross-section increases at forward and backward scattering for a spin-1 resonance. We nd that the spin-2 distribution can be resolved with 100 events. In on-the-brane models, the dom inant production/decay mechanism is fermions ! graviton ! fermions, and the spin-2 nature of the graviton is not as obvious. In other models, where the left handed quark doublet of the third generation is largely composite, both the rate of KK -graviton production and its branching ratio to top and bottom quarks could be larger. Thus KK -graviton phenom enology in these models deserves further study.

We nd that the collider reach for detection is m_{grav} . 1:7TeV, and depends on the AdS curvature scale. Detecting the graviton at the limits of the collider reach depends on e cient reconstruction of the top decay products, and further work is necessary to determ ine how e ciently this can be done in practice. Because the tops result from the decay of a very massive graviton, they will be highly boosted and thus their decay products com e out in a narrow cone (0.4 . R. 2:0, depending on the KK graviton mass).

A cknow ledgm ents

W e w ish to thank B.Lillie, M.Franklin, Tao Han, Chris Tully for useful discussions. LR is supported by NSF grants PHY-0201124 and PHY-0556111. ALF and JK are supported by NSF graduate research fellow ships, JK is also supported by a Hertz Fellow ship, and L.T.W. is supported by DOE under contract DE-FG 02-91ER 40654. This material is based upon work supported in part by the National Science Foundation under G rant No. 0243680. Any opinions, ndings, and conclusions or recommendations expressed in this material are those of the author(s) and do not necessarily reject the views of the National Science Foundation.

N ote Added

Shortly after this work was submitted, there appeared the closely related work [20], focusing on KK graviton decays to W 's, and arguing that a slightly lower limit on M $_4L$ is allowed than that considered here.

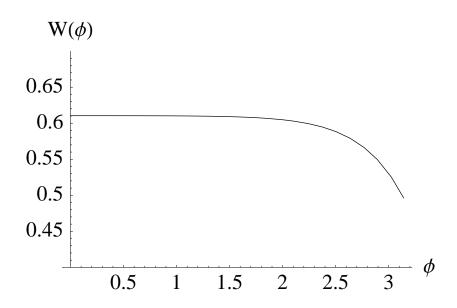


Figure 6: W hen the Higgs gets a vev, the boundary conditions for the wavefunction of the W boson are m odi ed, and the wavefunction dips down near the TeV brane.

A Goldstone Boson Equivalence on the Brane

The coupling between the W bosons and the graviton is dicult to calculate in the 5d theory. A precise calculation would involve writing down the 5d equations of motion for the gauge elds (which have no bulk mass term), writing down the sym metry-breaking H iggs term s on the TeV brane, and solving for the wavefunctions and m ass eigenmodes satisfying the modi ed boundary conditions. Then, these would be integrated against the graviton wavefunction. The rough picture for the 5d wavefunctions is that, before sym metry-breaking, the gauge bosons start out with at wavefunctions and the H iggs starts out with a delta function wavefunction on the brane. A first sym metry-breaking, the gauge bosons eat a H iggs, and their wavefunctions are still mostly at in the bulk but dip sharply near the brane.

A much easier and more transparent method is to go directly to the elective KK theory before including the elects of symmetry-breaking. Then, the W bosons pick up a mass from the usual Higgs mechanism in 4d, and their couplings are determined from the Higgs couplings by the usual G oldstone boson equivalence theorem, which states

$$1 \quad 2 \quad \cdots \quad n \quad 1 \quad 2 \quad \cdots \quad n \quad = \tag{13}$$

where 1^{2} ::: n is the vertex for n W bosons, 1° are the longitudinal polarization vectors, and is the vertex for n H iggses. This can be seen directly at the level of the lagrangian as well. The H iggs kinetic and interaction term are

L
$$(0H)^2 + c_{ssG} 0 H 0 H h$$
 (14)

where c_{ssG} is calculated using only the graviton wavefunction. Gauge invariance then constrains the W interaction terms to arise by promoting coordinate derivatives to covariant derivatives:

L
$$(0 + \frac{g_5()}{2}W)H + c_{ssG} 0 H + \frac{g_5()}{2}W H 0 H + \frac{g_5()}{2}W H h$$
 (15)

The factor () is the W wavefunction evaluated on the TeV brane. We can absorb this factor into the coupling:

$$g_4 = g_5$$
 () (16)

If v = hH i is the H iggs vev, then the m ass term for W and the coupling to the graviton can be written

L
$$\frac{g_4 v}{2}^2 W^2 + c_{ssG} \frac{g_4 v}{2}^2 W W h$$
 (17)

$$c_{\rm ssG} = \frac{2}{(M_4 L)_{\rm TeV}}$$
(18)

so it is manifest that the coupling of the W to the graviton is just c_{ssG} times the mass-squared. At high energies, the longitudinal polarization $= \frac{p}{m_W} + 0 = \frac{m_W}{E_p}$, so the W coupling to the graviton acts exactly as a Higgs.

B Loops

In principle, there are contributions from top loops that could enhance the production cross section for KK gravitons. These contributions could be relevant because the top coupling to the KK graviton is much stronger than the gluon coupling, which is suppressed by a volume factor kr_c .

The KK description of RS is a (W ilsonian) e ective eld theory de ned below the scale N $_{\rm T\,eV}$. We can write the relevant interactions very schematically as

$$L = \frac{C_1}{N_{TeV}}F F h + \frac{C_2}{N_{TeV}}h i^y D$$
(19)

To make predictions, we would in principle match this EFT to a UV description at some matching scale match, and then we would use the RG running of c_1 and c_2 to make predictions at any other scale (and we would also have other c_1 's for higher order interactions).

However, in our case we do not have an accessible UV description. All we have is a tree-level matching condition at an unknown matching scale, assumed to be of order the cuto. This seems to set a limit on the precision of our predictions. For instance, consider the amplitude for two gluons and a KK graviton, which is schematically given as

$$A = \frac{p^2}{N_{T eV}} c_1 () + \frac{g^2 c_2 ()}{16^2}$$
(20)

where is the relevant scale. C learly if the c_2 contribution is much smaller than the contribution from c_1 , then we should ignore it. However, if

$$c_1(m_{atch}) = \frac{g^2 c_2}{16^2}$$
 (21)

then it would be very unnatural to ignore the bop correction from c_2 , because even if c_1 is very small at some scale, it will be regenerated by c_2 . In our case this is especially true, because we do not even know m_{atch} . Thus the bop contribution sets a natural lower bound on c_1 . Now if

$$c_{l} (m_{atch}) \& \frac{g^{2} c_{2}}{16^{2}}$$
 (22)

then we can include the loop correction, but it does not seem to make our analysism ore precise. This is because we only know c_1 at tree level, while there are unknown corrections to it from the one-loop matching at $_{m atch}$ and from the RG running of the coe cient c_1 , and these are of the same order as the loop.

In our case, we found that the top loop contribution is smaller than the tree level gluon contribution, although they are roughly of the same order of magnitude. This can be viewed as an additional source of error in our analysis.

C Analytic Cross-section Estimates

C.1 W Boson Fusion

We are interested in approximating the cross-section for $q_1 q_2 ! q_1^0 q_2^0 W W ! q_1^0 q_2^0 G$, where G is a graviton¹. The ferm ion-ferm ion-W vertex is

$$\frac{\mathbf{q}_{w}}{\mathbf{p}} \mathbf{u} (\mathbf{q}) \qquad \frac{1}{2} \mathbf{u} (\mathbf{q}^{0}) \mathbf{W}$$

and the W W G vertex is

W W
$$m_w^2 C_{ssG}$$

We work in the rest frame of the incoming quarks, so their 4-m om entum is

$$q_1 + q_2 = (2E;0;0;0)$$

¹This section uses the techniques used in deriving the e ective W approximation, see [9]

It is convenient to param eterize the outgoing quark energies and the di erence in their directions by

$$E_{1}^{0} = (1)E$$

$$E_{2}^{0} = (1)E$$

$$\cos = P_{1}^{0} Q_{2}^{0} \qquad (23)$$

Denoting the graviton m om entum as k , its 3-m om entum is

л

$$\mathbf{1}^{2} = (\mathbf{p}_{1}^{0} + \mathbf{p}_{2}^{0})^{2} = \mathbf{E}_{g}^{2} \qquad \mathbf{m}_{g}^{2}$$
(24)

and after some algebra, we nd

$$\cos = 1 \frac{2(m_{g}^{2}=4E^{2})}{(1)(1)}$$
 (25)

The kinem atic bounds on and are therefore > $r_g^2=4E^2$ and + < 1 + $m_g^2=4E^2$. We parameterize the outgoing quark directions by

$$\begin{aligned} \dot{q}_{1}^{0} &= (\cos \cos ; \sin ; \sin \cos) \\ \dot{q}_{2}^{0} &= \dot{q}_{1}^{0} (!) \end{aligned} \tag{26}$$

We denote the W momenta as $k_1 = q_1$ q_1^0 and $k_2 = q_2$ q_2^0 . The matrix element squared, averaged over initial spins and sum med over nalones, is therefore

$$\mathbf{M} \ \mathbf{j}^{2} = \frac{\mathbf{g}^{4}}{2} (\mathbf{g}_{1} \ \mathbf{q}_{1}^{0} \ \circ \ \mathbf{q}_{1}^{0} \ \mathbf{g}_{1}^{0} \ \circ \ + \mathbf{q}_{1} \ \circ \mathbf{q}_{1}^{0} \) (\mathbf{g}_{2} \ \mathbf{q}_{2}^{0} \ \circ \ \mathbf{q}_{1}^{0} \ \mathbf{g}_{2}^{0} \ \mathbf{g}_{1}^{0} \ \circ \ + \mathbf{q}_{2} \ \circ \mathbf{q}_{2}^{0} \)$$

$$\frac{1}{\mathbf{k}_{1}^{2} \ \mathbf{m}_{w}^{2}} \ \frac{1}{\mathbf{k}_{2}^{2} \ \mathbf{m}_{w}^{2}} \ \mathbf{D} \ ; \ \circ \ \circ \$$
(27)

where D ; •• is the sum over graviton polarizations, equal to the num erator of the graviton propagator:

$$D ; \circ \circ = \frac{1}{2} G \circ G \circ + G \circ G \circ \frac{2}{3}G \circ G \circ$$

$$G = g \frac{k k}{m_q^2}$$
(28)

The W propagators can be sim plied:

$$k_{1}^{2} m_{w}^{2} = 2E^{2}(1) (x + \cos \sin)$$

$$k_{2}^{2} m_{w}^{2} = 2E^{2}(1) (y + \cos() \sin)$$

$$x = 1 + \frac{m_{w}^{2}}{2E^{2}(1)}$$

$$y = 1 + \frac{m_{w}^{2}}{2E^{2}(1)}$$
(29)

When E m_w , there is a near-divergence in the W propagators that is cut o by the W mass, and the dominant contribution to the cross-section comes from 0 and cos sin = 1.We can expand around and around =2:

$$= = = 2$$

$$\cos = 1 + \frac{1}{2} + \frac{1}{2} + \frac{1}{2}$$

$$\sin = 1 + \frac{1}{2} + \frac{1}{2$$

We are left with an expression that is still relatively complicated. We start by focusing on the , , and -dependence:

$$d / J() = 16 d d \frac{1 + 0(2; 2)}{2(x + 1) + (2 + 2)}^{2} \frac{1 + 0(2; 2)}{2(y + 1) + ((x + 2) + 2)}^{2}$$
(31)

The leading order term can be evaluated exactly. The O (2 ; 2) terms diverge individually (of course, they are part of an expansion of $\cos s$ of they do not diverge if sum m ed up) so we will drop them. They would lead to a partial cancellation, since we are essentially approximating $\cos = 1$ $\frac{1}{2}$ ² + ::: by $\cos = 1$ near = 0 in the numerator. This amounts to keeping the angular dependence of only the $(k_1^2 m_w^2)$ $^2(k_2^2 m_w^2)$ 2 piece in the amplitude. These are the terms responsible for the divergence (in the limit E m_w) when the W 's are collinear. Consequently, the remaining terms get their dominant contribution from = 0, so we approximate J (2), with proportionality contant given by

$$d^{2}J = 2 \quad d J = \frac{1}{2} \quad d^{2} J$$

$$= \frac{16}{2} \quad \frac{d d}{(2 (x - 1) + (2 + 2))^{2}} \quad \frac{d d}{(2 (y - 1) + ((1 + x)^{2} + (1 + y)^{2})^{2}}$$

$$= \frac{4}{(x - 1) (y - 1)} \quad (32)$$

So, in this approxim ation,

$$J = \frac{Z}{d \ d\cos \frac{1}{k_1^2 \ m_w^2}} \frac{1}{k_2^2 \ m_w^2} \frac{1}{k_2^2 \ m_w^2}$$
$$= \frac{4}{(x \ 1)(y \ 1)} (^2)$$
(33)

The rest of d can now be evaluated at this level of approximation by a straightforw and but tedious computation, $\sin \alpha = 3$ and $\sin \alpha = 3$.

$$(k_1^2 m_w^2)^2 (k_2^2 m_w^2) d = \frac{16}{3} E^4 (1) (1) (1) (1) q^2 (2) g^4 (2) q^4 (2) m_w^4 (1) q^2 (34))$$

Putting everything together and using $2 = \frac{4(m_q^2 = 4E^2)}{(1-1)(1-1)}$ from above, we get

$$= \frac{2}{m} \frac{2}{q^{2} + m^{2}} \frac{2}{m^{2} + m^{2}} \frac{2}{q^{2} + E^{2}} d \frac{q^{4}}{2^{12} + 4} \frac{16}{3} \frac{1}{m^{4} + 4} (1 + 2^{2}) (\frac{4}{1} + \frac{m^{2}}{q^{2} + E^{2}}) m^{4} + c^{2}_{ssG}$$

$$= \frac{q^{4}}{(3)2^{10} + 3} c^{2}_{ssG} (1 + 2^{2}) (1 + 2^{2}) \log \frac{1}{2} (1 + 2^{2}) (1 + 2^{$$

where $^{n} = \frac{m_{q}^{2}}{4E^{2}} = \frac{m_{q}^{2}}{s}$. This contains the usual lum inosity function $((1 + ^{)} \log (^{)} + 2(1 ^{)})$ for e ective longitudinal W 's, as well as an additional piece from the spin structure of the resonance. We convolve this with the ferm ion lum inosity function

$$\frac{\partial L}{\partial t} = 2 \int_{-\infty}^{Z} \frac{1}{x} dx f_{+} (x) f(t) = x d$$
(36)

where f_+ is the sum of pdfs for the positively charged ferm ions and f is for the negatively charged ones. The cross-section is then Z_{-1}

$$\int_{-1}^{1} \frac{0}{2} \frac{1}{2} ($$
) ()

To evaluate this num erically, we used the CTEQ 5M parton distribution functions in their M athem atica distribution package [10]. We compare this with the results of the M onte C arb integration below :

m _{grav} (TeV)	_{est} (fb)	prog (fb)	m _{grav} (TeV)	_{est} (fb)	_{prog} (fb)
0.5	47	62	2.5	0.012	0.0089
1.0	2.3	2.3	3.0	0.0029	0.0022
1.5	0.29	0.25	3.5	0.00079	0.00056
2.0	0.053	0.042	4.0	0.00022	0.00016

For the convenience of the reader, we found that the CTEQ5M pdf's at an energy scale Q = 200TeV can be parameterized by

$$xg(x) = \frac{1:549e^{-3:113x^{1-3}}(1 - x)^{5:448}}{x^{0:5270}}$$

$$xu(x) = \frac{0:02596e^{7:667^{p}}\overline{x}(1 - x)^{7:273}}{x^{0:6125}}$$

$$xd(x) = \frac{0:04735e^{4:309^{p}}\overline{x}(1 - x)^{6:203}}{x^{0:5267}}$$

C.2 Gluon Fusion

Since the gluon fusion is a two-to-two decay, it can be evaluated exactly. The amplitude is

$$M = T_{gluon}D ; \circ \circ T_{top}$$
(37)

This implies that the cross-section is

$$\frac{d}{d\cos} = \frac{5}{64} \frac{m_{g}^{4}}{\$} (1 - \cos^{4})^{2}_{AAG} - \frac{m_{g}^{3} tt}{\frac{\$}{m_{g}^{2}} - 1 + \frac{2}{tot}}$$
(38)

Integrating over cos, we nd

$$= \frac{1}{8} \frac{1}{n} \frac{0.47}{(35)(2.5)(m_g=3.83)} \frac{2}{-\frac{m_g tt}{1^2 + \frac{2}{m_g^2}}}$$
(39)

To get the full cross-section, we convolve this with the gluon lum inosity function:

$$tot = \int_{-\infty}^{Z_{1}} \frac{\partial L}{\partial t} (^{,};) d$$
(40)

C on parison with the M onte C arb integration is shown below (setting $_{tt} = _{tot}$, so this calculates the total graviton production cross-section, without the branching ratio of subsequent decay to tops):

m _{grav} (TeV)	_{est} (fb)	_{prog} (fb)	m _{grav} (TeV)	_{est} (fb)	_{prog} (fb)
0.5	2500	1300	2.5	0.32	0.40
1.0	85	91	3.0	0.078	0.098
1.5	9.0	11.	3.5	0.021	0.026
2.0	1.5	1.8	4.0	0.0061	0.0077

References

- [1] L.Randall and R. Sundrum, Phys. Rev. Lett. 83, 3370 (1999) [arX iv hep-ph/9905221]. L.Randall and R.Sundrum, Phys. Rev. Lett. 83, 4690 (1999) [arX iv hep-th/9906064].
- [2] H.Davoudiasl, J.L.Hewett and T.G.Rizzo, Phys.Rev.Lett. 84, 2080 (2000) [arXiv hep-ph/9909255].
- [3] H.Davoudiasl, Int. J.M od. Phys. A 15, 2613 (2000) [arX iv hep-ph/0001248].
- [4] H.Davoudiasl, J.L.Hewett and T.G.Rizzo, Phys.Rev.D 63,075004 (2001) [arXiv:hep-ph/0006041].
- [5] A.Pom arol, Phys.Lett.B 486, 153 (2000) [arX iv:hep-ph/9911294].
- [6] K.Agashe, A.Delgado, M.J.May and R.Sundrum, JHEP 0308, 050 (2003) [arXiv hep-ph/0308036].
- [7] K.Agashe, A.Belyaev, T.K rupovnickas, G.Perez and J.Virzi, arXiv hep-ph/0612015.B.Lillie, L.Randall, L.-T. Wang, to appear
- [8] W.M.Yao et al. [Particle Data Group], J. Phys. G 33, 1 (2006).

- [9] R.N.Cahn, Nucl. Phys. B 255, 341 (1985)
- [10] J. Pumplin, D. R. Stump, J. Huston, H. L. Lai, P. Nadolsky and W. K. Tung, JHEP 0207, 012 (2002) [arX iv hep-ph/0201195].
- [11] B.Abbott et al. D 0 Collaboration], Phys. Rev. D 58, 052001 (1998) [arX iv hep-ex/9801025]. F.Abe et al.
 [CDF Collaboration], Phys. Rev. Lett. 80, 2767 (1998) [arX iv hep-ex/9801014].
- [12] \ATLAS:D etector and physics perform ance technical design report.Volum e 1," CERN-LHCC-99-14. \ATLAS detector and physics perform ance.Technical design report.Vol.2," CERN-LHCC-99-15
- [13] CM S TechinicalD esign Report V 1., CERN-LHCC-2006-001, CM S TechinicalD esign Report V 2., CERN-LHCC-2006-021
- [14] F.Hubaut, E.Monnier, P.Pralavorio, K.Smolek and V.Simak, Eur. Phys. J.C 44S2, 13 (2005) [arX iv hepex/0508061].
- [15] M. Baarm and, H. Mermerkaya and I. Vodopianov,
- [16] L.March, E.Ros and B. Salvachua, phys-pub-2006-002
- [17] J.M. Butterworth, B.E.Cox and J.R. Forshaw, Phys. Rev. D 65, 096014 (2002) [arXiv:hep-ph/0201098].
- [18] J.M. Campbell, J.W. Huston and W. J. Stirling, arX iv hep-ph/0611148.
- [19] V.Barger, T.Han and D.G.E.W alker, arX iv hep-ph/0612016.
- [20] K.Agashe, H.D avoudiasl, G.Perez and A.Soni, \W arped G ravitons at the LHC and Beyond," arX iv hep-ph/0701186.