# Coulomb Corrections for Coherent Electroproduction of Vector Mesons: Eikonal Approximation

Andreas Aste, KaiHencken, Dirk Trautmann Institut fur Physik der Universitat Basel, 4056 Basel, Switzerland

July 8, 2004

#### Abstract

V intual radiative corrections due to the long range C oulom b forces of heavy nucleiw ith charge Z m ay lead to sizeable corrections to the B om cross section usually used for lepton-nucleus scattering processes. An introduction and presentation of the m ost im portant issues of the eikonal approxim ation is given. W e present calculations for forward electroproduction of rho m esons in a fram ework suggested by the VDM (vector dom inance m odel), using the eikonal approximation. It turns out that C oulom b corrections m ay become relatively large. Some m inor errors in the literature are corrected.

PACS.25.30.-c Lepton induced reactions - 25.30 Rw Electroproduction reactions - 13.40.-f Electrom agnetic processes and properties - 25.30 B f Elastic electron scattering

Eur.Phys.J.A (2004) DOII0.1140/epja/i2003-10182-3

## 1 Introduction

Due to the small size of the elemental electric charge  $e = \frac{p}{4}$ , it is for most electrom agnetic elementary particle reactions fully su cient to calculate only in Bom approximation. But this is no longer true when heavy nuclei are involved, like e.g. lead, where the relevant perturbation expansion parameter Z 0.6 is not small. It is then possible that even at high energies, the ratio of the exact and the Bom cross section does not approach unity. One prominent example for this observation is the photoelectric e ect, where a single photon knocks out an electron from the K shell, or electron positron pair production by a single photon incident on a nucleus, where the electron is captured into the K shell [1, 2]. For small Z and high photon energy , the cross section for these processes is given by the Sauter form ula [3]

$$_{0}$$
 ' 4  ${}^{6}Z^{5} {}^{2}C {}^{\frac{1}{2}};$  (1)

where <sub>C</sub> is the electron C om pton wavelength. Applying the B om approximation in the usual sense, ie. by the use of plane waves for the positron, was attem pted by Halland Oppenheim er [4] already in 1931 in the case of the photoelectric e ect. But a central di culty in the treatm ent of the photoe ect arose from the distorted wave function of the ejected electron. The bound state wave function depends on Z and only terms of relative order Z survive in the Born matrix element. Terms of this order also com e from the continuum wave function. U sing exact wave functions for the continuum electron, it turns out that the cross section calculated from plane waves for the ejected electron is already wrong for small Z. It is therefore not astonishing that C oulom b corrections can become very large even at high energies. For the derivation of the Sauter form ula, nonrelativistic bound state wave functions and approxim ate Som m erfeld-M aue wave functions for the ejected electron were used. Boyer [5] im proved the calculation by using exact bound state wave functions and Sommerfeld-M aue wave functions for the continuum wave function. The calculational advantage of using Som m erfeld-M aue wave functions relies in the fact that the exact continuum wave functions are only available as an expansion in partial waves, and for higher energies sum mation over a large num ber of terms is necessary in order to compute exact m atrix elements. But Som m erfeld-M aue wave functions are valid for the C oulom b potential of point-like charges, and hence do not take into account the nite size of the nucleus. We therefore pursue a sim ilar strategy, namely the eikonal distorted wave approximation, where the advantage is that also nite size e ects can be taken into account. This is clearly necessary for nuclear processes, whereas the relevant physical length scale of the photoelectric electric electric size by  $(Z)^{1}$  c and much larger than a typical nuclear radius.

In the following part of this paper, we revisit the eikonal approximation by giving a condensed introduction to the subject, where we also point out the most important facts related to possible improvements concerning the range of validity of the method in its basic form. In sect. 3, we apply our calculation to coherent vector meson electroproduction. It turns out that the C oulom b corrections are indeed large for heavy nuclei, and that it is necessary to use a rather accurate description of the electrostatic nuclear potential. We correct some errors in the literature and rederive the eikonal result given in [6].

# 2 Eikonal Approximation

For highly relativistic particles in a potential V with asymptotic momentum p, one may neglect the mass of the particle ( $\mathbf{E} = V \mathbf{j} \mathbf{p} \mathbf{j}$  m), such that the energy-momentum relation reduces to ( $\mathbf{h} = \mathbf{c} = 1$ )

$$(E V)^{2} = p^{2} + m^{2} ! E V = p; p = jp j;$$
(2)

The classical relation (2) for the (initial) momentum of the particle  $p_i = p_i p_i$  can be taken into account approximately in quantum theory by modifying the plane wave describing the initial state of the particle by the eikonal phase 1(r)

$$e^{ip_1x} ! e^{ip_1x+i_1(x)};$$
 (3)

$$\sum_{1}^{Z^{0}} \nabla (\mathbf{r} + \mathbf{p}_{1}\mathbf{s}) d\mathbf{s} :$$
(4)

If we choose the initial momentum parallel to the z-axis  $p_i = p_z^i \hat{e}_z$ , the phase is

$$\sum_{1}^{Z^{z}} V(x;y;z^{0})dz^{0}:$$
(5)

The z-component of the momentum then becomes

$$i \mathfrak{g}_{z} e^{i p_{z}^{1} z + i_{1}} = (p_{z}^{i} \quad V) e^{i p_{z}^{1} z + i_{1}};$$
 (6)

and further analysis shows that also the transverse momentum modi cation is well approximated. A nalogously, for the nalstate wave function follows

$$e^{ip_{f}r \quad i_{2}(r)}; \tag{7}$$

where

$${}_{2}(\boldsymbol{x}) = \bigvee (\boldsymbol{x} + \boldsymbol{p}_{f} s^{0}) ds^{0}: \qquad (8)$$

For the sake of simplicity, we consider spinless particles rst. The spatial part of the free charged particle current

$$ie[e^{ip_{f}r} \tilde{r} e^{ip_{i}r} \quad f e^{ip_{f}r})e^{ip_{i}r}] = e(p_{i} + p_{f})e^{i(p_{i} - p_{f})r}$$
(9)

becom es

$$ie [e^{ip_{f}r+i_{2}(r)} \tilde{r} e^{ip_{i}r+i_{1}(r)} \qquad f e^{ip_{f}r+i_{2}(r)})e^{ip_{i}r+i_{1}(r)}] = e(p_{i}+p_{f}+\tilde{r}_{1} \quad f \quad 2)e^{i(p_{i}-p_{f})r+i_{1}(r)};$$
(10)

where e is the charge of the particle and  $(r) = \frac{1}{1}(r) + \frac{1}{2}(r)$ . The spatial part of the current now contains the additional eikonal phase, and the prefactor contains gradient term s of the eikonal phase which represent essentially the change of the electron m om entum due to the attraction of the electron by the nucleus.

So far we have only considered the modi cation of the phase of the wave function, and for many problems, like the one treated in this paper, this is a su cient approximation. It has been applied to elastic high energy scattering of D irac particles in an early paper by Baker [8]. However, the method leads, e.g. for quasielastic nucleon knockout scattering of electrons on lead with initial energy  $_1 = 300$  MeV and energy transfer ! = 100 MeV, to errors up to 50% in the calculated cross sections. The reason is that also the amplitude of the incoming and outgoing particle wave functions is changed due to the C oulom b attraction. This fact is related to the classical observation that an ensemble of negatively charged test particles approaching a nucleus is focused due to its attractive potential. For the sake of completeness, we give here a short discussion of this e ect.

K noll [9] derived the focusing from a high energy partial wave expansion, following previous results given by Lenz and Rosenfelder [10, 11]. E.g., for the incoming particle wave in the vicinity of the nucleus he obtained an approximation for the electron wave function ( $u_p$  is the constant free electron spinor)

where describes spin changing e ects. A similar form ula holds for the nal state wave function. The so-called e ective momentum  $\tilde{p}^0$  is parallel to p and is given by the classical momentum of the electron in the center of the nucleus, i.e.  $p^0 = \pm V(0)$  j. The parameters  $a_{1,2}$  depend on the shape of the nuclear electrostatic potential. For a hom ogeneously charged sphere with radius  $R_s$  they are given by  $a_1 = Z = 6pR_s^3$ ;  $a_2 = 3Z = 4p^2R_s^2$ . The increase of the amplitude of the wave while passing through the nucleus is given by the  $2a_2\tilde{p}^0r$ -term. The  $a_1r^2$ -Term accounts for the decrease of the focusing also in transverse direction. Imaginary terms like  $ia_2(\tilde{p}^0 - r)^2$  describe the deformation of the wave front near the center of the nucleus. They could be obtained correspondingly by an expansion of the eikonal phase in that region, and + is the eikonal phase in the center of the nucleus (0).

A part from the spin structure which is absent for scalar particles, the eikonal approximation relies basically on the same strategy for particles with or without spin, namely on the modi cation of the wave function by the eikonal phase. But there are also gradient terms present in the expression for the spinless current (10), which lead to corrections to the current which are of comparable magnitude as those which result from the wave focusing. Such terms are not explicitly present in the D irac expression for the current (12) below. It is instructive to have a closer look at the structure of the electron current in a potential. A G ordon decomposition of the electron current

can be performed by using the D irac equation [i (0 + ieA) m] = 0. The current can be split into a convective current and a spin current

$$j_{g} = \left(\frac{ie}{2m} \left[ \begin{array}{ccc} 0 & (0 & ) \end{array} \right] + \frac{e}{2m} \left[ \begin{array}{ccc} 0 & (0 & ) \end{array} \right] + \frac{e}{2m} \left[ \begin{array}{ccc} 0 & (0 & ) \end{array} \right];$$
(13)

which are separately conserved and gauge invariant. For exact solutions of the D irac equation, the two forms of the current are of course equivalent. Here, the convective current has exactly the same structure as the current of a scalar particle in a potential. K opeliovich et al. [6] calculate C oulom b corrections by describing the leptons as spinless particles. The discussion above clari es when such an approximation is justi ed (see also sect. 3).

In the following, we will consider electrons with energies of the order of several GeV. Then the impact of the focusing e ect on the matrix element will not be larger than about one percent even for heavy nuclei like lead, where the electrostatic potential in the center of the nucleus is (Z = 82, A = 208)

$$\frac{3}{2} \frac{Z}{R_A} = 25 \text{ M eV}; \qquad (14)$$

and  $R_A$  7.1 fm is the equivalent radius of a hom ogeneously charged sphere, which we will call "nuclear radius" for short in the following. E.g., for a scattering process where the initial and nal momentum of the electron is of the order of 10 G eV/c, the focusing enters the cross section by a factor of the order  $(p^0-p)^4 = (10.025=10)^4$  1.01, according to (11).

# 3 Coherent Electroproduction of Vector Mesons

#### 3.1 Matrix Element

C oherent electroproduction of vector m esons from virtual photons plays an important role in the understanding of the transition of soft di ractive m odels to quantum chrom odynam ics [12, 13]. M odels based on the assumption of vector dom inance have been applied successfully to describe the data [14]. O ur intention is not to give a better m odel to describe the vector m eson production, but to explore the importance of C oulom b correction e ects. Therefore we use a schematic m odel, which captures som e essential features of the production process. But it is clear that for a m ore realistic analysis a better m odel should be used.

Our model is the one proposed in [6], which is inspired by the vector dom in ance model and which allows to derive a relatively simple form for the vector meson production amplitude on a nucleus with mass number A and nuclear charge Z.

We denote the energy momentum vectors of the initial and nalelectron by  $(_{1;2};p_{1;2})$  and the momentum of the produced meson by  $p_V \cdot e_V$  denotes the polarization vector of the meson. The production amplitude is then given by

$$M (eA ! e^{0}VA) = dx e_{V} f(p_{1}; p_{2}; p_{V}; x);$$
(15)

where  $\mathbf{f} = \mathbf{f}_1 - \mathbf{f}_2$  and

$$f_{1;2}(p_{1};p_{2};p_{V};x) = \frac{1}{2!_{1;2}} \frac{0}{0!_{1;2}}$$

$$Z \frac{d^{3}r^{nh}}{r} \frac{i}{1}p_{2} \frac{p_{1}}{2p_{1}} + \frac{i}{1}\tilde{r} \frac{p_{2}}{2}(r) + \frac{1}{2}\tilde{r} \frac{1}{1}(r)$$

$$exp[i r r + i_{1}(r) + i_{2}(r) - i!_{1;2}r]:$$
(16)

For details concerning the derivation of eq. (16) we refer to [6] and the appendix of this paper. We use a di erent sign convention for the eikonal phase than [6]. The gradient terms are artefacts of the spinless treatment of the electrons in [6] and therefore their physical signi cance in eq. (16) dubious at best. However, from our discussion above follows that they can be neglected for momentum transfer  $Q^2 = (p_1 \ p_2)^2 \ (1 \ 2) \ R_A^2$ , since they are of the order of  $Z = R_A$ , and  $j_1 p_2 \ 2 p_1 j = \frac{p_1 \ p_2}{1 \ 2 Q^2}$ . In (16), we have

$$!_{1}^{2} = (1 \ x) (_{1} \ _{2})^{2} \ x (1 \ x)_{F}^{2} \ 2x=B;$$

$$!_{2}^{2} = (1 \ x) ((_{1} \ _{2})^{2} \ m_{V}^{2})^{2} \ x (1 \ x)_{F}^{2} \ 2x=B$$
(17)

and  $\sim = p_1 \quad p_2 \quad xp_7$ . Note that in eq. (50) in [6], the squares for  $!_{1,2}$  are m issing and the term s containing B are wrong. We give therefore a detailed derivation of eqns. (16, 17) in the appendix, which is m issing in [6]. Note also the di erent sign in front of  $!_{1,2}$  in the exponent. The m is prints will be corrected in the electronic preprint version of the paper [7].

B is the slope parameter of the di erential cross section. For coherent electroproduction, it is related to the mean charge nuclear radius squared  $h_A^2 i_{rm s}$  by (see e.g. [6, 13])

$$B = \frac{1}{3} hr_{A}^{2} i_{rm s} = \frac{1}{5} R_{A}^{2} :$$
 (18)

At high energies and  $_{1,2}$   $p_{\overline{Q^2}}$ , the vectors  $p_1$ ,  $p_2$  and  $p_1$   $p_2$  are nearly parallel. Therefore we choose the z-axis along  $p_1$  such that the vector r = (b; z) is given by its z-component and the projection b to the norm alplane. U sing the relation

$$\frac{dz}{r}e^{i - r} = 2K_0 b \frac{q}{L} \frac{1}{r} = 2K_0 (19)$$

where K<sub>0</sub> is the modiled Bessel function, and  $L_{T}$  the longitudinal and transverse components of ~ with respect to  $p_1$ , we obtain ( = 1 + 2)

$$f_{1;2} = \frac{1 p_2}{!_{1;2}} \frac{2 p_1}{0!_{1;2}} \frac{0}{0!_{1;2}} \frac{2^4}{0!_{1;2}} \frac{2^2}{0!_{1;2}} \frac{1}{0!_{1;2}} \frac{1}{0!_{1;2}} \frac{1}{0!_{1;2}} \frac{1}{0!_{1;2}} \frac{1}{0!_{1;2}} e^{i_{T} b \cos(t'_{1}) + i_{1}(b)}$$
(20)

Eq. (19) is valid also for  $\frac{2}{L}$   $!^2 < 0$ , whereas in [6] the sign in front of ! is problem atic. From

$$\overset{2}{d'} e^{i_{T} b \cos(')} = 2 \quad J_{0} (_{T} b); \quad \frac{e}{e_{Z}} K_{0} (z) = K_{1} (z)$$

$$(21)$$

follow s

$$\mathbf{f}_{1;2} = \frac{2 \left( \frac{1}{1} \mathbf{p}_{2} + 2\mathbf{p}_{1} \right)}{\frac{2}{L} \left( \frac{1}{1} \mathbf{p}_{2} + \frac{2}{1} \mathbf{p}_{1} \right)} \int_{0}^{\mathbf{Z}^{2}} d\mathbf{b} \mathbf{b} \mathbf{K}_{1} \left( \mathbf{b} - \frac{2}{L} + \frac{1}{1;2} \right) \mathbf{J}_{0} \left( \mathbf{T} \mathbf{b} \right) \mathbf{e}^{i - (\mathbf{b})} \mathbf{c}$$
(22)

K opeliovich et al. [6] perform ed calculations for a m odel potential

$$V_{m ono}(r) = \frac{Z}{r} e^{-r} (1 - e^{-r});$$
 (23)

with an infrared cuto exp( r), and the last factor corresponds to the monopole form of the nuclear form factor via

$${}^{2} = \frac{\ln_{A}^{2} i_{rm s}}{6} :$$
 (24)

The eikonal phase can be calculated analytically for such a potential. One obtains

$$\begin{aligned} z^{2} \\ (z) &= {}_{1}(z) + {}_{2}(z) = \\ & dz V_{m ono} (5; z) = \\ & 1 \\ & 2 Z K_{0} (b) K_{0} [(+)b] : \end{aligned}$$
(25)

We checked the result given in Fig. 4 in [6] for small . Our results show the same behavior, although we obtain slightly smaller Coulomb corrections. This might be due to the fact that the authors used formula (18) only for their Sommerfeld-M aue calculations [7]. We can reproduce a nearly identical curve (Fig. 1), if we reduce the slope parameter B according to formula (18) by a factor of 2.

For the nuclear radius  $R_{\rm A}\,$  we used the form ula

$$R_A = (1.128 \text{ fm}) A^{1=3} + (2.24 \text{ fm}) A^{1=3};$$
 (26)

which is a good approximation for A > 20, whereas the mass number and charge are related by

$$Z = \frac{A}{1:98 + 0.015 A^{2-3}}:$$
 (27)

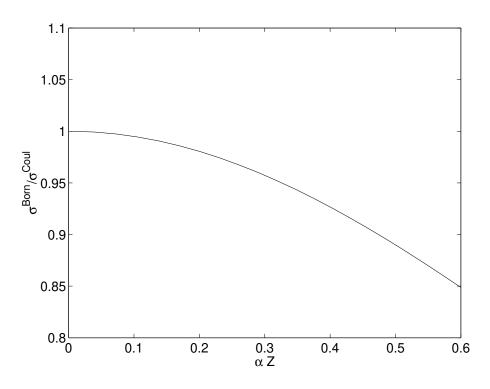


Figure 1: Coulom b correction for forward production for the model potential used in [6], calculated for  $_1 = 100 \text{ GeV}$ ,  $y = (_1 __2) = _1 = 0$ :6, and electron scattering angle  $1^\circ (Q^2 _1 2 \text{ GeV}^2)$ , with the slope parameter replaced by B ! B =2 (see text).

## 3.2 Im proved E lectrostatic N uclear P otential

It is obvious that the potential given by eq. (23) provides only an inaccurate description of the electrostatic nuclear potential near the nucleus. We looked therefore for potentials which allow an analytic calculation of the eikonal phase ( and  $_{1,2}$  as well). This is not a trivial problem, since the class of meaningful analytic potentials which allow to express the eikonal phase by known special functions is rather restricted.

A good choice is a potential energy for electrons of the form

$$(Z)^{-1}V_{m odel}(\mathbf{r}) = \frac{\mathbf{r}^2 + \frac{3}{2}R^2}{(\mathbf{r}^2 + R^2)^{3=2}} - \frac{24}{25} \frac{R^2 R^0 \mathbf{r}^4}{(\mathbf{r}^2 + R^{02})^4};$$
(28)

which goes over into a C oulom b potential for r ! 1, and being close to the potential generated by the relatively hom ogeneous spherical charge distribution of a nucleus. The charge density

$$(\mathbf{r}) = -\frac{1}{\mathrm{er}} \Theta_{\mathrm{r}}^{2} \left( \mathrm{rV}_{\mathrm{m odel}}(\mathbf{r}) \right)$$
(29)

corresponding to (28) satis es

$$hr^2 i = \frac{3}{5}R^2 eZ$$
; (31)

i.e. we can identify R<sup>2</sup> with the equivalent radius of the hom ogeneously charged sphere which is given approximately by the formula given above. R<sup>0</sup> serves as an additional t parameter. A good choice is  $R^0 = 0.5174R$ .

Because the eikonal phase turns out to be divergent for a Coulom b-like potential, we regularize the eikonal phase by subtracting a screening potential  $V_{scr}$  ( $r^2 + a^2$ ) <sup>1=2</sup> from (28), such that the potential falls o like r<sup>2</sup> for large r. The divergence can then be absorbed in a constant divergent phase log(a) without physical signi cance, when the limit a ! 1 is taken. It is instructive to calculate the eikonal phase for the sim ple screened potential

V (r) = 
$$p \frac{Z}{r^2 + R^2}$$
; V<sup>a</sup>(r) =  $p \frac{Z}{r^2 + R^2} + p \frac{Z}{r^2 + a^2}$ : (32)

O ne obtains for a particle incident parallel to the z-axis with in pact parameter b ( $r^2 = b^2 + z^2$ )

$${}^{a}_{1} = Z {}^{2}_{1} dz \frac{p}{r^{2} + R^{2}} \frac{1}{p(r^{2} + R^{2})} \frac{p}{r^{2} + a^{2}} = Z \log \frac{(z + \frac{p}{z^{2} + b^{2} + R^{2}})(b^{2} + a^{2})}{(z + \frac{p}{r^{2} + a^{2}})(b^{2} + R^{2})};$$
(33)

and therefore for the regularized eikonal phase

$$_{1} = \lim_{a! \ 1} \left( \begin{array}{c} a \\ 1 \end{array} \right) Z \log(a) = Z \log \frac{z + \frac{p}{r^{2} + R^{2}}}{b^{2} + R^{2}} :$$
(34)

For a simple potential  $(r^2 + R^2)^{1=2}$ , the m s radius does not exist, since the corresponding charge distribution does not fall o fast enough.

For the potential  $V_{m \text{ odel}}$  (28), the regularized eikonal phase is given by

$$(Z)^{-1} (b) = \log \frac{R^2 + b^2}{R^2} - \frac{R^2}{R^2 + b^2} - \frac{3}{50} \frac{R^2 R_1 (R_1^4 + 4R_1^2 b^2 + 8b^4)}{(R_1^2 + b^2)^{7=2}}$$
(35)

The z-dependent form ulae for  $_{1,2}$  are a bit lengthy, but can be derived in a straightforward manner.

In Fig. 2, we compare the potentials generated by eq. (23), the potential  $V_{hcs}$  of a hom ogeneously charged sphere with radius  $R_A$  and our model potential (28) for  $^{208}P$  b with identical mean squared radii in all three cases.

# 4 Results and Conclusions

For the results presented in Figs. 3-5, we used the same kinematic conditions as for Fig. 1. Fig. 3 compares the eikonal correction, using the simple model potential  $V_{m \text{ ono}}$  and the potential  $V_{m \text{ odel}}$  given by eq. (28). It turns out that the C oulom b corrections are overestimated by the model potential given by eq. (23). This is probably due to the fact that the potential is too deep in the central nuclear region. It is therefore m andatory to use an accurate description for the nuclear C oulom b potential in order to obtain reliable results for the C oulom b corrections.

Fig. 4 shows the C oulom b corrections for each element with slope parameter B according to eq. (18), but with three di erent m s charge radii for the electrostatic potential: the correct m s radius  $p \bar{h}r_A^2 i_{\rm rm s}$ , a too large m s radius  $2^{\rm p} \bar{h}r_A^2 i_{\rm rm s}$  and a too sm all m s radius  $\frac{1}{2}^{\rm p} \bar{h}r_A^2 i_{\rm rm s}$ . The gure clearly indicates that the distortion of the electron waves is stronger for a sm all nucleus, whereas for a

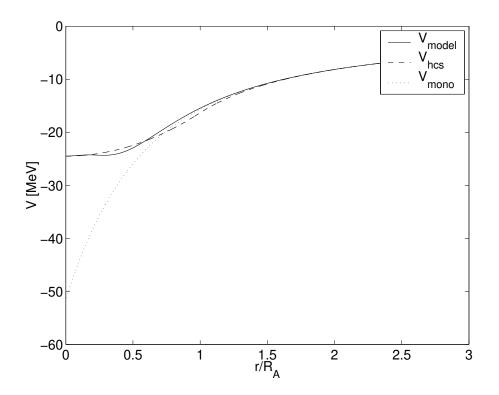


Figure 2: Comparison of di erent model potentials used in the calculations.

larger nucleus, the eikonal phase varies less over the length scale given by the nuclear radius (or slope param eter). The initial and nal state wave function resembles then more a plane wave in the vicinity of the nucleus. The strong dependence of the C oulom b corrections on the size of the nuclear radius clearly indicates that the use of Som m erfeld-M aue wave functions would lead to incorrect results.

The dependence of the results on the slope parameter is displayed in Fig. 5 for  $^{208}$ P b. There we varied the slope parameter B ! B for = 0:4:::1:6, where B is the theoretical value given by eq. (18). The results show a clear dependence of the C oulom b corrections on the m odel for the hadronic current.

Finally, Fig. 6 shows the dependence of the Coulom b corrections for <sup>16</sup>O and <sup>208</sup>P b, where we have varied arti cially the nuclear charge of the two elements, while the correct charge radius of the two nuclei and the corresponding slope parameter were held xed.

The calculations presented in this paper treat only the case where the scattering angle of the electron is small, such that the expression for the vector meson production amplitude can be reduced to a simple two-dimensional integral, which can be solved without involving large computational e orts. But it is also possible to perform numerical calculations of the three-dimensional integral representation of the amplitude on a modern workstation, such that arbitrary scattering angles and more general models of the hadronic current could be treated. This is the subject of a forthcom ing paper.

The oscillatory behavior of the corrected cross section shown in Fig. 3 in [6] can not be reproduced by our calculations. Fig. 4 shows clearly how important it is to use the correct charge distribution of the nucleus for the calculation of C oulom b corrections. Approximate wave functions for pointlike nuclei are therefore not adequate.

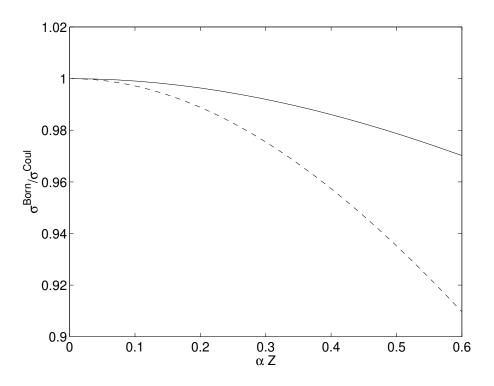


Figure 3: Comparison of Coulomb corrections for di erent potentials, given by eq. (28), solid line, and eq. (23), dashed line. Equal m s radii were used in both cases.

# 5 Appendix A. Matrix Element for Electroproduction of Vector Mesons

W e start from the amplitude for coherent electroproduction of vector m esons by electrons derived in [6], eq. (27), working with the Born approximation rst

$$M / \frac{d^{3}q}{Q^{2} + i0} \overset{h}{} (q) = \frac{1}{2} (q) \overset{q}{=} J (Q; p_{V}):$$
(36)

where j is the spatial operator of the electron current, J the hadronic current operator, =  $_1$   $_2$  and Q<sup>2</sup> = q<sup>2</sup> . From current conservation

$$j_{0}(q) = q \ \tilde{j}(q)$$
 (37)

we obtain

M / 
$$2 \frac{1\mathbf{p}_2}{1} \frac{2\mathbf{p}_1}{2} \frac{\mathbf{p}_1}{\mathbf{q}^2} \frac{\mathbf{d}^3 \mathbf{q}}{\mathbf{q}^2} \mathcal{J}(Q;\mathbf{p}_V)$$
: (38)

U sing the hadronic model current ( $\sim = q p_V$  here)

$$J'(Q;p_V) = \frac{e_V m_V^2}{m_V^2 + Q^2} \frac{1}{1 + B^{-2} = 2}$$
(39)

the amplitude becomes in Born approximation

$$M / 2 \frac{(_{1}p_{2} \ _{2}p_{1})e_{V}}{_{1} \ _{2}} d^{3}r d^{3}q \frac{1}{(q^{2} \ ^{2})(q^{2} \ ^{2}+m_{V}^{2})} \frac{(2=B)m_{V}^{2}}{(2=B+\sim^{2})}e^{i(p_{1} \ p_{2} \ q)r}: (40)$$

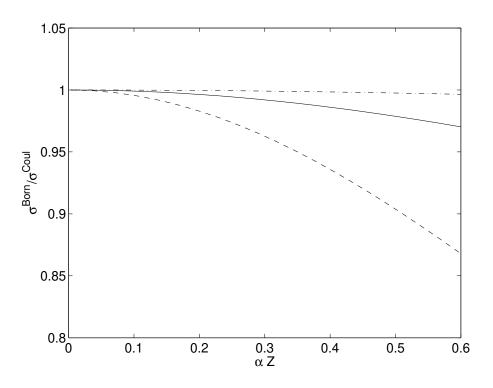


Figure 4: Coulom b corrections for the correct nm s radius (solid line), doubled radius (dash-dotted), and radius divided by 2 (dashed).

Going over to the eikonal approximation, we modify the electron current by the eikonal phases. Therefore, we have to evaluate the integral

$$I = m_{V}^{2} d^{3}r \frac{d^{3}q}{(q^{2} 2)(q^{2} 2 + m_{V}^{2})(2=B + 2)} e^{i(p_{1} p_{2} q)r + i_{1}(r) + i_{2}(r)};$$
(41)

Due to the trivial identity

$$\frac{m_V^2}{Q^2 (Q^2 + m_V^2)} = \frac{1}{Q^2} - \frac{1}{Q^2 + m_V^2};$$
(42)

we can decompose integral I =  $I_1 + I_2$  according to

$$I_{1} = \overset{Z}{d^{3}r} \frac{2}{(q^{2} \quad 2)(2=B + \sim 2)} e^{i(p_{1} \quad p_{2} \quad q)r+i_{1}(r)+i_{2}(r)};$$

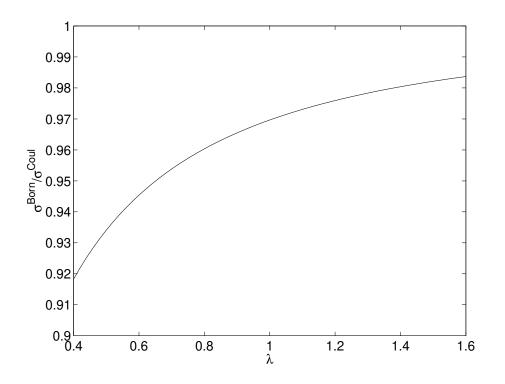
$$I_{2} = \overset{Z}{d^{3}r} \frac{3}{(q^{2} \quad 2+m_{V}^{2})(2=B + \sim 2)} e^{i(p_{1} \quad p_{2} \quad q)r+i_{1}(r)+i_{2}(r)}:$$
(43)

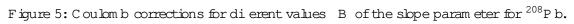
W ith Feynm an's trick

$$\frac{1}{1} = \int_{0}^{21} \frac{dx}{[x + (1 - x)^{2}]}$$
(44)

follows for  $I_1$  rst

$$I_{1} = \int_{0}^{Z^{1}} dx d^{3}r d^{3}q \frac{e^{i(p_{1} p_{2} q)r+i_{1}(r)+i_{2}(r)}}{[(q^{2} ^{2})(1 x) + (2=B + (q p)^{2})x]^{2}} =$$





Shifting the integration variable q ! q+  $xp_V$  leads to

$$I_{1} = \int_{0}^{Z^{1}} dx \quad d^{3}r \quad d^{3}q \frac{e^{i(p_{1} \quad p_{2} \quad xp_{V} \quad q)r + i_{1}(r) + i_{2}(r)}}{[q^{2} \quad (1 \quad x)^{2} + x(1 \quad x)p_{V}^{2} + 2x=B]^{2}} = \frac{1}{2} \int_{0}^{Z^{1}} dx \quad d^{3}r \frac{1}{!_{1}} \frac{e}{0!_{1}} \quad d^{3}q \frac{e^{i(p_{1} \quad p_{2} \quad xp_{V} \quad q)r + i_{1}(r) + i_{2}(r)}}{q^{2} \quad !_{1}^{2}} :$$
(46)

F inally, the identity

$$d^{3}q \frac{e^{-iqr}}{q^{2}} \frac{!_{1}^{2}}{!_{1}^{2}} = -\frac{e^{-i!_{1}r}}{r}$$
(47)

im m ediately gives the nalresult in agreem ent with eq. (16)

Ζ

$$I_{1} = \int_{0}^{Z^{1}} dx \frac{\theta}{2!_{1}} \frac{\theta}{\theta!_{1}}^{Z} \frac{d^{3}r}{r} e^{i(\theta_{1} - \theta_{2} - xp_{V})r - i!_{1}r + i_{1}(x)}$$
(48)

For  $I_2$  we must simply replace  $\ ^2$  !  $\ ^2$   $\ m_V^2$  .

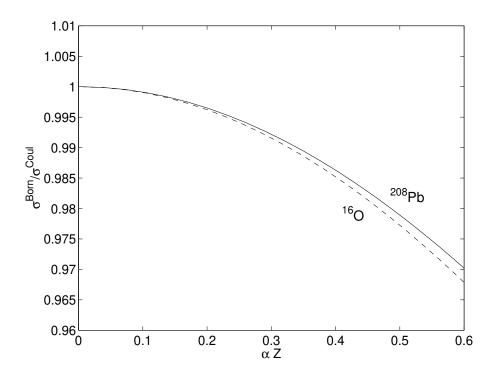


Figure 6: Dependence of C oulom b corrections on the nuclear charge, but with approximately correct nuclear radii according to eq. (26) and correct slope parameter for lead and oxygen.

# References

- [1] A.Aste, K.Hencken, D.Trautmann, G.Baur, Phys. Rev. A 50, 3980 (1994).
- [2] C.K.Agger, A.H.Sorensen, Phys. Rev. A 55, 402 (1997).
- [3] F. Sauter, Ann. Phys. (Leipzig) 11, 454 (1931).
- [4] H.Hall, J.R. Oppenheimer, Phys. Rev. 38, 57-70 (1931).
- [5] R.H.Boyer, Phys. Rev. 117, 475 (1960).
- [6] B.Z.Kopeliovich, A.V. Tarasov, O.D. Voskresenskaya, Eur. Phys. J.A 11, 345 (2001).
- [7] B.Z.K opeliovich, private communication; see also hep-ph/0105110.
- [8] A.Baker, Phys.Rev.B134, 240 (1964).
- [9] J.Knoll, Nucl. Phys. A 223, 462 (1974).
- [10] F. Lenz, thesis, Freiburg, Germ any, 1971.
- [11] F.Lenz, R.Rosenfelder, Nucl. Phys. A 176, 513 (1971).
- [12] A.Donnachie, P.V.Landsho, Phys.Lett. B 348, 213 (1995).
- [13] T.Renk, G.Piller, W.Weise, Nucl. Phys. A 689, 869 (2001).

[14] T.H.Bauer, R.D. Spital, D.R. Yennie, F.M. Pipkin, Rev. Mod. Phys. 50, 261 (1978), Erratum – ibid. 51, 407 (1979).