How to extract the N scattering length from production reactions

A.Gasparyan^{1,2}, J.Haidenbauer¹, C.Hanhart¹, and J.Speth¹

¹Institut fur K emphysik, Forschungszentrum Julich G m bH, D {52425 Julich, G erm any ²Institute of T heoretical and Experim ental P hysics,

117259, B. Cherem ushkinskaya 25, Moscow, Russia

A bstract

A dispersion integral is derived that allows one to relate directly (spin dependent) N invariant m ass spectra, m easured in a large-m om entum transfer reaction such as pp ! K⁺p or d ! K⁺n , to the scattering length for elastic N scattering. The involved system atic uncertainties are estimated to be smaller than 0.3 fm. This estimate is con m ed by comparing results of the proposed form alism with those of m icroscopic m odel calculations. W e also show, for the speci c reaction pp ! K⁺ p, how polarization observables can be used to separate the two spin states of the N system.

1 Introduction

Nucleons and hyperons form a avor{SU(3) octet. The underlying SU(3) symmetry is clearly broken, as is evidenced by the mass splittings within the members of the octet. This symmetry breaking can be well accounted for with relations such as the Gell-M ann {O kubo form ula. The interesting question is, however, whether there is also a dynam ical breaking of the SU(3) symmetry -besides these obvious \kinematic" e ects.

The nucleon (N N) interaction has been studied in great detail for m any decades and we have a good understanding of this system at energies even beyond the pion production threshold. On the other hand, very little is known about the dynam ics involving the otherm embers of the octet. Because of that it has become comm on practice in studies of hyperon physics to assume a priori SU (3) avor symmetry. Speci cally, in meson exchange models of the hyperon-nucleon (Y N) interaction such symmetry requirements provide relations between coupling constants of mesons of a given multiplet to the baryon current, which greatly reduce the number of free model parameters. Then coupling constants at the strange vertices are connected to nucleon-nucleon-meson coupling constants, which in turn are constrained by the wealth of empirical information on N N scattering [1{6]. The scarce and not very accurate data set available so far for elastic Y N scattering [7,9,10] seems to be indeed consistent with the assumption of SU (3) symmetry. Unfortunately, the short lifetime of the hyperonshindershigh precision scattering experiments at low energies and, therefore, has so far precluded a more thorough test of the validity of SU (3) avor symmetry.

The poor status of our information on the YN interaction is most obviously rejected in the present knowledge of the N scattering lengths. Attempts in the 1960's to pin down the low energy parameters for the S-waves led to results that were a icted by rather large uncertainties [7,8]. In Ref. [8] the following values are given for the singlet scattering length a_s and the triplet scattering length a_t

$$a_s = 1.8 + 2.3 \atop 4.2$$
 fm and $a_t = 1.6 + 1.1 \atop 0.8$ fm; (1)

where the errors are strongly correlated. The situation of the corresponding e ective ranges is even worse: for both spin states values between 0 and 16 fm are allowed by the data. Later, the application of m icroscopic m odels for the extrapolation of the data to the threshold, was hardly m ore successful. For example, in Ref. [5] one can nd six di erent m odels that equally well describe the available data but whose (S-wave) scattering lengths range from -0.7 to -2.6 fm in the singlet channel and from -1.7 to -2.15 fm in the triplet channel.

A natural alternative to scattering experiments are studies of production reactions. In Ref. [11] it was suggested to use the reaction K d ! n , where the initial state is in an atom ic bound state, to determ ine the N scattering lengths. From the experim ental side so far, a feasibility study was perform ed which demonstrated that a separation of background and signal is possible [12]. The reaction K d ! n was studied theoretically in more detail in Refs. [13{15]. The main results especially of the last work are that it is indeed possible to use the radiative K capture to extract the N scattering lenghts and that polarization observables could be used to disentangle the di erent spin states. In that paper it was also shown, however, that to some extend the extraction is sensitive to the short range behavior of the YN interaction. The reaction K d! p was analyzed in Ref. [16], leading to a scattering length of 2 0.5 fm via the invariant mass distribution to an elective range expansion the author argued that this value is to be interpreted as the spin triplet scattering length. It is di cult to estim ate the theoretical uncertainty

and the error given is that of the experim ent only.

In the present paper we argue that large m om entum transfer reactions such as $pp! K^+ p [17\{19\} or d! K^+ n [20\{24\}] m ight be the best candidates$ for extracting inform ations about the N scattering lengths. In reactions with large m om entum transfer the production process is necessarily of short-ranged nature. As a consequence the results are basically insensitive to details of the production mechanism and therefore a reliable error estimation is possible. In Ref. [19] the reaction pp ! K⁺p at low excess energies was already used to determ ine the low energy parameters of the N interaction. The authors extracted an average value of 2 02 fm for the N scattering length in an analysis that utilizes the e ective range expansion. But also this work has som e draw backs. First, again the given error is statistical only. M ore serious, how ever, is the use of the e ective range expansion. A swew ill show below this is only appropriate for system s in which the scattering length is signi cantly larger than the e ective range. In addition, using this procedure one encounters strong correlations between the elective range parameters a and r that can only be disentangled by including other data, e.g. N elastic cross sections, into the analysis [19].

In thism anuscript we propose a method that allow sextraction of the YN scattering lengths from the production data directly. In particular, we derive an integral representation for the N scattering lengths in terms of a di erential cross section of reactions with large momentum transfer such as $pp! K^+p$ or $d! K^+n$. It reads

$$a_{\rm S} = \lim_{m^{2}! m_{0}^{2}} \frac{1}{2} \quad \frac{m + m_{\rm N}}{m m_{\rm N}} \stackrel{!}{\Pr} \stackrel{Z_{m_{max}^{2}}}{m_{0}^{2}} dm \stackrel{02^{\rm U}}{m^{2}} \frac{\overline{m_{max}^{2}} m^{2}}{m_{max}^{2} m^{02}} = \frac{1}{\frac{1}{m^{02} m_{0}^{2} (m^{02} - m^{2})}} \log \frac{1}{\frac{1}{p^{0}}} \frac{d^{2} s}{dm^{02} dt} \stackrel{!}{;} \qquad (2)$$

where s denotes the spin cross section for the production of a {nucleon pairwith invariant mass m^{02} | corresponding to a relative momentum p^0 | and total spin S. In addition t = $(p_1 \ R^+)^2$, with p_1 being the beam momentum, $m_0^2 = (m + m_N)^2$, where m (m_N) denotes the mass of the Lambda hyperon (nucleon), and m_{max} is some suitably chosen cuto in the mass integration. We will argue below that it is su cient to include relative energies of the nal N system of at most 40 M eV in the range of integration to get accurate results. P denotes that the principal value of the integral is to be used and the lim it has to be taken from above. This form ula should enable determination of the scattering lengths to a theoretical uncertainty of at most 0.3 fm. N ote that, due to recent progress in accelerator technology, the di erential cross section required can be measured to high accuracy even for sm all N energies.

Them ethod we propose is applicable to all large momentum transfer reactions, as long as the nal N system is dominated by a single partial wave. Evidently, the number of contributing partial waves is already strongly reduced by the kinematical requirements specied above. To be concrete, we do not expect that P or higher partial waves are of relevance for N energies below the mentioned 40 M eV. However, in an unpolarized measurement both the spin triplet (${}^{3}S_{1}$) as well as the spin singlet (${}^{1}S_{0}$) nal state can contribute with a priory unknown relative weight. Fortunately polarization observables allow to disentangle model independently the di erent spin states. In appendix B we demonstrate this for the specie creaction pp ! p K ⁺.

2 Form alism

2.1 The Enhancement Factor

A standard m ethod to calculate the e ect of a particular nalstate interaction is that of dispersion relations [25]. The production amplitude A depends on the total energy squared s = $(p_1 + p_2)^2$, the invariant m ass squared of the outgoing p system m² = $(p_N + p)^2$ and the momentum transfert de ned above. The dispersion relation for A at xed s and t and a speci c partial wave S takes the form

$$A_{s}(s;t;m^{2}) = \frac{1}{2} \frac{\sum_{m^{2}} \frac{D_{s}(s;t;m^{02})}{m^{02}}}{m^{02}} dm^{02} + \frac{1}{2} \frac{\sum_{m^{2}} \frac{D_{s}(s;t;m^{02})}{m^{02}}}{m^{02}} dm^{02}; \quad (3)$$

where $m^2 = m^2$ is the lefthand singularity closest to the physical region and

$$D_{s}(s;t;m^{2}) = \frac{1}{2i}(A_{s}(s;t;m^{2} + i0) A_{s}(s;t;m^{2} i0)):$$
(4)

Here S stands for the set of quantum numbers that characterize the production amplitude A projected on the hyperon {nucleon partial waves. Since we restrict ourselves to s{waves in the YN system, S corresponds directly to the total spin of the YN system. In order to simplify the notation we will om it the spin index in the following.

The integrals in Eq. (3) receive contributions from the various possible nalstate interactions, namely K, NK as well as N. The rst two can be suppressed by choosing the reaction kinem atics properly and thus we may neglect them for the moment | we come back to their possible in uence below | to get, for $m^2 > m_0^2$,

where is the elastic N (${}^{1}S_{0}$ or ${}^{3}S_{1}$) scattering phase shift 1 .

The solution of Eq. (3) in the physical region becomes (see Refs. [28{30])

$$A (s;t;m^{2}) = e^{u(m^{2} + i0)} \frac{1}{1} \frac{\sum_{m^{2}} \frac{dm^{02}D}{m^{02}} (s;t;m^{02})}{m^{02} m^{2}} e^{-u(m^{02})};$$
(6)

(5)

where, in the absence of bound states,

$$u(z) = \frac{1}{m_0^2} \frac{\sum_{m=0}^{2} (m^{02})}{m^{02} z} dm^{02} :$$
(7)

In a large-m om entum transfer reaction, the only piece with a strong dependence on m² is given by the exponential factor in front of the integral in Eq. (6). W e m ay thus de ne

A (s;t;m²) = exp
$$\left[\frac{1}{m} \frac{Z_{1}}{m^{2}} \frac{(m^{02})}{m^{02} m^{2} m^{2}} dm^{02} (s;t;m^{2}); (8)\right]$$

where $(s;t;m^2)$ is a slow ly varying function of m^2 . Henceforth we suppress the dependence of the amplitude on s and t in our notation. In the literature A (m^2) is known as the enhancement factor [25].

It is interesting to investigate the form of A (m 2) for phase shifts that are given by the rst two terms in the elective range expansion,

$$p^{0}$$
 ctg ((m²)) = 1=a + (1=2) rp⁰; (9)

over the whole energy range. Here p^0 is the relative momentum of the nal state particles under consideration in their center of mass system . A (m²) can then be given in closed form as [31]

$$A (m^{2}) = \frac{(p^{02} + {}^{2})r=2}{1=a + (r=2)p^{02} ip^{0}} (m^{2});$$
(10)

where = 1=r(1 + 1 2r=a). Note that for a r, as is almost realized in the ${}^{1}S_{0}$ partial wave of the pp system, the energy dependence of A (m²) is

 $^{1 \}quad 0$ by jously this expression holds only for those values of m² that are below the rst inelastic threshold. We will ignore this here and come back to the role of the inelastic channels later.

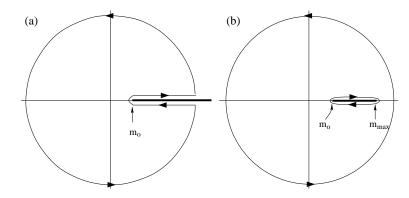


Fig. 1. The integration contours in the complex m 02 plane to be used to derive Eqs. (12) (a) and (15) (b). The thick lines indicate the branch cut singularities.

given by $1=(1 + iap^0)$ as long as p^0 1=r. This, however, is identical with the energy dependence of pp elastic scattering (if we disregard the e ect of the C oulom b interaction). Therefore one expects that, at least for sm all kinetic energies, pp elastic scattering and m eson production in N N collisions with a pp nal state exhibit the same energy dependence [25,26], which indeed was experimentally con rm ed by the measurements of the reaction pp ! pp ⁰ [27] close to threshold.

The situation is di erent, however, for interactions where the scattering length is of the same order as the elective range, because then the numerator of Eq. (10) introduces a non {negligible momentum dependence. This observation suggests that a large theoretical uncertainty is to be assigned to the scattering length extracted in R ef. [19]. If, furtherm ore, even higher order term s in the elective range expansion are necessary to describe accurately the phase shifts, as might be the case, e.g., for the YN interaction [15], no closed form expression can be given anym ore for A (m²). Thus one would have to evaluate numerically the integral given in Eq. (7) for specific models and then compare the result to the data. This procedure is not very transparent. Therefore we propose another approach to be outlined in the next subsection. Starting from Eq. (8) we demonstrate that the scattering length can be extracted from the data directly. Furtherm ore we show how { at the same time { an estimate of the theoretical uncertainty in the extraction can be obtained.

2.2 Extraction of the scattering length

Our aim is to establish a form alism that facilitates the extraction of the N scattering length from experimental information on the invariant mass distribution. To do so we derive a dispersion relation for $jA(m^2)f$. We will use a method similar to the one utilized in Refs. [32,33]. First, notice that { by construction { the function

$$\frac{\log fA}{q} \frac{(m^2)}{m^2} = (m^2)g = q \frac{1}{m^2} \frac{1}{m_0^2} \frac{1}{m_0^2} \frac{m_0^2}{m_0^2} \frac{m_0^2}{m_0^2} \frac{(m^{02})}{m^{02}} \frac{(m^{02})}{m^2}$$
(11)

has no singularities on the physical sheet except for the cut from m_0^2 to in nity. In addition, its value below the cut is equal to the negative of the complex conjugate of the corresponding value above the cut. Therefore, from C auchy's theorem we get

$$\frac{\log fA}{q} \frac{(m^2)}{m^2} = (m^2)g = \frac{1}{2} \frac{1}{m_0^2} \frac{1}{m_0^2} \frac{\log jA}{m^{02}} (m^{02}) = (m^{02})\frac{j^2}{m^2} dm^{02} : (12)$$

Taking the imaginary parts of Eqs. (11) and (12) one gets

$$q \frac{(m^2)}{m^2 m_0^2} = \frac{1}{2} P \frac{\sum_{m=0}^{Z_{1}} \log jA (m^{02}) = (m^{02})^2}{m^{02} m^{02} m_0^2 (m^{02} m^2)} dm^{02} :$$
(13)

Note that for small N kinetic energies we may write $m^2 = m_0^2 + \frac{m_0 p^{02}}{m^2}$, where $= \frac{m}{m} \frac{m_N}{m}$. Thus, for small invariant masses, $m^2 = m_0^2 / p^0$, which clearly demonstrates that the left hand side of Eq. (13) converges to the (negative of the) scattering length times $= m_0$ for m^2 ! m_0^2 .

The integral in Eq. (13) depends on the behaviour of A (m⁰²) for large m⁰² which is not accessible experimentally. Therefore, in practice the integration in Eq. (13) has to be restricted to a nite range. In fact, a truncation of the integrals is required anyway because in our form alism we do not take into account explicitly (and we do not want to) the complexities arising from further right-hand cuts caused by the opening of the N, N, etc., channels. Thus, let us go back to the de nition of A in Eq. (8). A signi cant contribution of the integral there stem s from large values of m⁰². Those contributions depend only weakly on m², at least for m² values in the region close to threshold. Therefore, they can be also absorbed into the function de ned in Eq. (8). Consequently, we can write

$$A (m^{2}) = \exp \left[\frac{1}{2} \frac{\sum_{\substack{m \\ m^{2}}} \sum_{\substack{m^{2} \\ m^{2}}} \frac{(m^{02})}{m^{02} m^{2} i0} dm^{02} - (m^{2}_{max};m^{2}); \right]$$
(14)

where $\sim (m_{m ax}^{2}; m^{2}) = (m^{2})_{m_{m ax}^{2}} (m^{2})$ with

$$m_{m_{max}^{2}}(m^{2}) = \exp \left[\frac{1}{2} \frac{Z_{1}}{m_{max}^{2}} \frac{(m^{02})}{m^{02} m^{2}} \frac{m^{02}}{m^{02}}\right] (15)$$

The quantity m_{max}^2 is to be chosen by physical arguments in such a way that both (m^2) and m_{max}^2 (m^2) vary slow by over the interval $(m_0^2; m_{max}^2)$. In particular, it is crucial that it can be chosen to be smaller than the invariant m ass corresponding to the N threshold. Note also that, strictly speaking, Eq. (15) is not valid anymore in the presence of inelastic channels. R ather one should view Eq. (14) as the actual de nition of ~. But we will still use Eq. (15) later to estimate the uncertainty of Eq. (2).

We should mention that the integral in Eq. (14) contains an unphysical singularity of the type log $(m_{max}^2 m^2)$ { which is canceled by a corresponding singularity in ~ $(m_{max}^2;m^2)$ { but this again does not a ect the region near threshold.

The method of reconstruction of (m^2) is similar to the one used for the in nite range integration. The function

$$\frac{\log fA (m^{2}) = (m_{max}^{2}; m^{2})g}{(m^{2} m_{0}^{2}) (m_{max}^{2} m^{2})} = q \frac{1}{(m^{2} m_{0}^{2}) (m_{max}^{2} m^{2})} - \frac{1}{\frac{\sum_{m_{max}} m^{2}}{m_{0}^{2}} (m^{02})} \frac{1}{m^{02} m^{2} i0} dm^{02}$$
(16)

has no singularities in the complex plane except the cut from m_0^2 to m_{max}^2 . A gain, its value below the cut is equal to the negative of the complex conjugate of its value above the cut. Hence, applying Cauchy's theorem, one gets

$$\frac{\log fA (m^{2}) = (m_{max}^{2}; m^{2})g}{(m^{2} m_{0}^{2}) (m_{max}^{2} m^{2})} = \frac{1}{2 i m_{0}^{2}} \frac{\log jA (m^{02}) = (m_{max}^{2}; m^{02})f}{(m^{02} m_{0}^{2}) (m_{max}^{2} m^{02}) (m^{02} m^{2})} dm^{02};$$

and, accordingly,

$$\frac{(\mathfrak{m}^{2})}{\overline{\mathfrak{m}^{2}} - \mathfrak{m}_{0}^{2}} = \frac{1}{2} P_{\mathfrak{m}_{0}^{2}}^{2} \frac{\log \mathfrak{A} (\mathfrak{m}^{02}) = (\mathfrak{m}_{\mathfrak{m}ax}^{2}; \mathfrak{m}^{02}) \mathfrak{f}_{0}^{2}}{\mathfrak{m}_{0}^{2} - \mathfrak{m}_{0}^{2}} (\mathfrak{m}^{02}; \mathfrak{m}^{02}) \mathfrak{f}_{0}^{2}} \frac{1}{\mathfrak{m}_{\mathfrak{m}ax}^{2}} \frac{\log \mathfrak{A} (\mathfrak{m}^{02}) = (\mathfrak{m}^{02}; \mathfrak{m}^{02}; \mathfrak{m}^{02})}{\mathfrak{m}_{\mathfrak{m}ax}^{2} - \mathfrak{m}^{02}} \mathfrak{m}^{02} \mathfrak{m}$$

It is important to stress that the principal value integral vanishes for a constant argument of the logarithm as long as $m_0^2 = m^2 = m_{max}^2$. Therefore, if the function ~depends only weakly on m^{02} | as it should in large-momentum

transfer reactions | it can actually be om itted in the above equation. In addition,

$$\frac{d^2}{dm \,^{02}dt} / p^0 A_s (s;t;m^2)^2;$$

where s denotes the partial cross section corresponding to A_s { and where we included again the explicit S dependence as a rem inder. Thus we can replace $A(m^2)f$ in Eq. (17) by the cross section, where all constant prefactors can be om itted again because the integral vanishes for a constant argument of the logarithm. The result after performing these manipulations is given in Eq. (2).

Since Eq. (17) gives an integral expression not only for the threshold value of the phase shift but also for the energy dependence, one m ight ask whether it is possible to extract, besides the scattering length, also the e ective range directly from production data. Unfortunately, this is not very practical. By taking the derivative with respect to m^2 of both sides of Eq. (17) one sees that one can get only an integral representation for the product a_s^2 ((2=3) a_s rg) but not for the e extive range r_s alone. Thus, although the corresponding integral is even better behaved than the one for a_s in Eq. (2) (it has a weaker dependence on m_{max}^2), the attainable accuracy of r_s will always be limited by twice the relative error on a_s. In fact, a more promising strategy to pin down the YN low energy parameters might be to x the scattering lengths from production reactions and then use the existing data on elastic scattering to determ ine the e ective range param eters. In this case one would bene t from having to do an interpolation between the results at threshold, constrained from production reactions, and the elastic YN data available only at som ew hat higher energies. This should signi cantly improve the accuracy as compared to analyses as, e.g., in Ref. [8] which rely on elastic scattering data alone.

2.3 Relevant scales and error estimates

The next step is to estimate an appropriate range of values for m_{max}^2 as well as the systematic uncertainty of the method. Naturally, m_{max}^2 has to be large enough to allow resolution of the relevant structures of the nal state interaction. (Note that m_{max}^2 ! m_0^2 leads to a vanishing value for the scattering length, c.f.Eq. (2).) On the other hand it should be as small as possible in order to ensure that the N system is still produced predom inantly in an S (wave but also, as mentioned, to avoid the explicit inclusion of further right-hand cuts such as the one resulting from the opening of the N channel.

Eq. (10) suggests that we should choose m_{max}^2 large enough to allow values of p^0 such that ap^0 1. Thus, for non{relativistic kinematics, we nd m_{max}^2

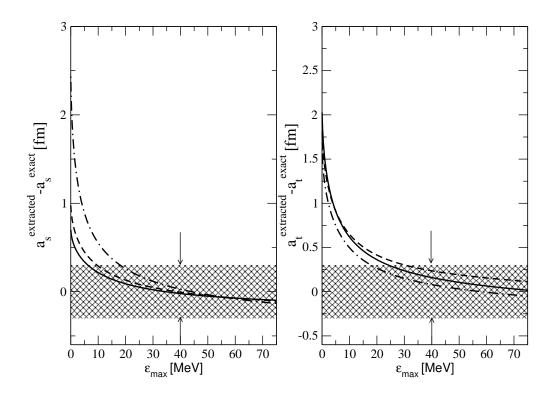


Fig. 2. Dependence of the extracted scattering lengths on the value of the upper limit of integration, m_{ax} . Shown is the di erence from the exact results for the spin singlet scattering length a_s (left panel) and the spin triplet scattering length a_t (right panel). The solid and the dot{dashed line correspond respectively to m odel NSC 97a and NSC 97f of R ef. [5] and the dashed one corresponds to the YN m odel of R ef. [6]. The shaded area indicates the estim ated error of the proposed m ethod and the arrows indicate the value for m_{ax} as estim ated based on scale argum ents.

 $m_0^2 (1 + 1 = (m_0 a^2))$. A more transparent quantity is m_{ax} de ned by

$$m_{max} = m_{max} m_0 ' \frac{1}{2 a^2};$$

i.e. the maximum kinetic energy of the N system for which it contributes to the integral of Eq. (2). For a 1 fm we get $_{max}$ 40 MeV. This is well below the N threshold which corresponds to an energy of 75 MeV and the threshold for the N channel which is at 140 MeV.

Let us now estim ate the uncertainty. Except for the neglect of the kaon {baryon interactions, Eq. (17) is exact. Therefore $a^{(th)}$ { the theoretical uncertainty of the scattering length extracted using Eq. (2) { is given by the integral

$$a^{(th)} = \lim_{m^{2}! m_{0}^{2}} \frac{1}{2} \frac{m + m_{N}}{p - m - m_{N}}$$

$$P_{m_{0}^{2}}^{Z m_{max}^{2}} \frac{\log j (m - m_{max}^{2}; m^{02}) j}{m^{02} m_{0}^{2} (m^{02} - m^{2})} t \frac{m_{max}^{2}}{m_{max}^{2} - m^{02}} dm^{02}$$
(18)

Since $\log j (m_{max}^{2}; m^{2}) = \log j (m^{2}) + \log j_{m_{max}^{2}} (m^{2}) + we may write a^{(th)} = a^{(thc)} + a^{m_{max}}, where the former, determined by (m^{2}), is controlled by the left hand cuts and the latter, determined by <math>m_{max}^{2}$ (m^{2}), by the large energy behavior of the N scattering phase shifts. The closest left hand singularity is that introduced by the exchange of light mesons (and K) in the production operator and it is governed by the momentum transfer. Up to an irrelevant overall constant, we may therefore estimate the variation of

 $1 + (p^{0}=p)^{2}$, where we assume to be of the order of 1. Evaluation of the integral (18) then gives

$$a^{(lhc)}$$
 ($p_{max}^{0} = p^{2}$) 0:05 fm :

Here we used $p_{max}^{0}^{2} = 2_{max}$ with m_{max} 40 MeV and p 900 MeV, where the latter is the center-of-mass momentum in the initial N N or d state that corresponds to the K N threshold energy. Concerning $a^{m_{max}}$ we start from the de nition of m_{max}^{2} (m²) in Eq. (15) from which one easily derives

$$j a^{m_{max}} j = \frac{2}{p_{max}^{0}} \int_{0}^{Z_{1}} \frac{(y)dy}{(1+y^{2})^{(3=2)}} = \frac{2}{p_{max}^{0}} j_{max} j; \qquad (19)$$

where $y^2 = (m^2 m_{max}^2) = (m_{max}^2 m_0^2)$. Thus, in order to obtain an estimate for $a^{m_{max}}$, we need to make an assumption about the maximum value of the elastic N phase form $2 m_{max}^2$. In addition, it is important to note that the denominator in the integral appearing in Eq. (19) strongly suppresses large values of y. Since for none of the considered YN models [2{6] does m_{ax} exceed 0.4 rad, we arrive at the estimate $a^{m_{max}} 0.2$ fm. Note that when using the phase shifts as given by those models directly in the integral, the value for $a^{m_{max}}$ is significantly smaller, since for all models considered the phase changes sign at energies above m_{max}^2 . Combining the two error estimates, we conclude

a. 0:3 fm :

A nother source of uncertainty comes from possible nal state interactions in the KN and K systems. Their elects have been neglected in our considerations so far for a good reason: their in uence is to be energy dependent and therefore no general estimate for the error induced by them can be given. For example, baryon resonances are expected to have a signi cant in uence on the production cross sections [36]. However, it is possible to exam ine the in uence of the meson (baryon interactions experimentally, namely through a D alitz plot analysis. This allows to see directly, if the area where the N interaction is dom inant is isolated or is overlapping with resonance structures [37]. In addition, to quantify the possible in uence of the meson {baryon interactions on the resulting scattering lengths, the extraction procedure proposed above is to be performed at two or more dierent beam energies. If the obtained scattering lengths agree, we can take this as a veri cation that the result is not distorted by the interactions in the other subsystems because their in uence necessarily depends on the total energy, whereas the extraction procedure does not.

3 Test of the m ethod: com parison to m odel calculations

The most obvious way to test Eq. (2) would be to apply it to reactions where the involved scattering lengths are known as it is the case for any large momentum transfer reaction with a two nucleon nal state. Unfortunately, as far as we know there are is no experimental information on nn or pn mass spectra with su cient resolution to allow the application of Eq. (2). For existing invariant mass spectra with a pp nal state, as given, e.g., in Ref. [38] for the reaction pp ! pp ⁰, our formula is not applicable due to the presence of the C oulomb interaction that strongly distorts the invariant mass spectrum exactly in the regime of interest. Moreover, one has to keep in mind that the authors of Ref. [38] were forced to assume a lready a particular m² dependence of the outgoing pp system at small values of m² for their analysis because of the limited detector acceptance. Thus, a test with those data would not be conclusive, anyway.

Therefore, we chose a di erent strategy in order to test our method. We apply Eq. (2) to the results of a microscopic model for the reaction pp ! K⁺p [35]. (We expect that application to the reaction $d \mid K^+n$ gives similar results.) In thism odel the K production is described by the so-called and K exchange mechanisms. Thereby a meson (or K) is rst produced from one of the nucleons and then rescattered on the other nucleon before it is emitted (cf. Ref. [35] for details). The rescattering amplitudes (N ! KY, KN ! KN) are parameterized by their on-shell values at threshold. The YN nal state interaction, however, is included without approximation. Specially, the coupling of the N to the N system is treated with its full complexity. For the present test calculations we used all the YN models of Ref. [5] as well as the YN model of Ref. [6]. Thus, the test calculation will allow us to see a possible in uence of the N channel as well as that of the left hand singularities induced by the production operator. In addition, we can study the e ect of the value of the upper integration $\lim i m m_{max}^2$ or, equivalently, max on the scattering length extracted.

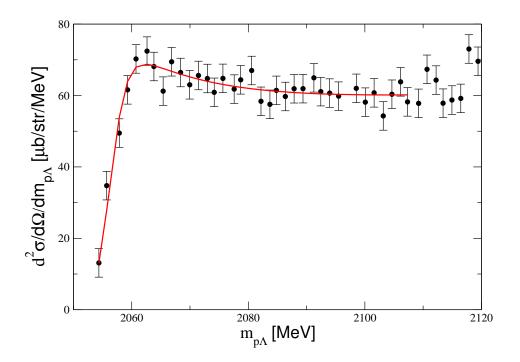


Fig. 3.pp ! K⁺X inclusive m issing m ass spectrum at $T_p = 2.3$ G ev for kaon laboratory scattering angles $_{K}^{L} = 10 2^{\circ}$ [39]. The solid line is our t as described in the text. Note that the scattering length extracted is insensitive to the parameterization of the data used (see Appendix for details).

We now proceed as follows: we calculate the invariant mass spectra needed as input for Eq. (2), utilizing the YN models mentioned above. Then we use that equation to extract the scattering lengths from the invariant m ass plots. In Fig. 2 the di erence between the extracted scattering length and the exact one is shown as a function of m_{ax} for several YN models. The direction of kaon em ission was chosen as 90 degees in the center of mass. Considered are the two \extrem e" models of R ef. [5], nam ely N SC 97a, with singlet scattering length $a_s = 0.71$ fm and triplet scattering length $a_t =$ 2:18 fm , and N SC 97f 1:75 fm), and the new Julich model (a, = (a_s = 2:51 fm and $a_{\rm e} =$ 1:02 1:89 fm). The last was included here because it should have fm and $a_{t} =$ a signi cantly di erent short range behavior com pared to the other two. As can be seen from the gure, for m_{ax} ' 40 M eV in all cases the extracted value for the scattering length does not deviate from the exact one by more than the previously estimated 0.3 fm, as is indicted by the shaded area in Fig. 2. This is in accordance with the error estimates given in the previous section, where m_{ax} 40 MeV { in the gure highlighted by the arrows { was deduced from quite general argum ents. In addition, this investigation also suggests that the N cuts, included in the model without approximation, do not play a signi cant role in the determ ination of the scattering length.

4 A pplication to existing data

As was stressed in the derivation, Eq. (2) can be applied only to observables (cross sections) that are dominated by a single partial wave. This is indeed the case for speci c polarization observables for near-threshold kinematics as we show in the appendix B for the reaction pp ! NK . Unfortunately, at present no suitable polarization data are available that could be used for a practical application of our form alism. Thus, in order to demonstrate the potential of the proposed method, we will apply it to the unpolarized data for the reaction pp ! K^+X measured at the SPES4 facility in Saclay [39]. O by jourshy, since we only consider the sm all invariant m ass tail of the double di erential cross section, we autom atically project on the p S {waves. The data, however, still contains contributions from both possible nalspin states { spin triplet as well as spin singlet. Thus the scattering length extracted from those data is an elective value that averages over the spin-dependence of the p interaction in the nal state and also over the spin dependence of the production mechanism with unknown weightings. It does not allow any concrete conclusions on the elementary p $({}^{1}S_{0} \text{ or }{}^{3}S_{1})$ scattering lengths. We should mention, however, that som e model calculations of the reaction pp ! K^+p [35,40] indicate that the production mechanism could be dom instead by the spin-triplet con quration. If this is indeed the case then the production process would act like a spin lter and the scattering length extracted from the Saclay data could then be close to the one for the p ${}^{3}S_{1}$ partial wave.

For our exemplary calculation we use speci cally the data on the pp ! K ⁺X inclusive m issing mass spectrum at $T_p = 2.3$ GeV for kaon laboratory scattering angles $_{K}^{L} = 10$ 2^{2} [39] (cf. Fig. 3). For convenience we represent those data in terms of simple analytical functions (the result of the best t is shown as the solid line in the gure) as described in appendix A . P hase note, however, that the advantage of the proposed m ethod is that the scattering length extracted is independent of the particular analytical param eterization employed; one can even use the data directly. In particular we do not need to assume that the elastic N interaction can be represented by the rst two terms of an elective range expansion. The analytical representation of the data is then used to evaluate the corresponding scattering length utilizing Eq. (2). Details of the tting as well as how we extract the uncertainty in the scattering length can be found in the appendix.

We nd a scattering length of (1:5 0:15 0:3) fm, where the rst error corresponds to the uncertainty from the data and the second one is the theoretical uncertainty discussed previously. Thus, already in the case of an

 $^{^2}$ For the given energy and $_{max}$ = 40 M eV a xed kaon angle is almost equivalent to a xed t as is required for the dispersion integral.

experim ental resolution of about 2 M eV the experim ental error is sm aller than the theoretical one.

5 Sum m ary

In this paper we presented a form alism that allows one to relate spectra from large-momentum transfer reactions, such as pp ! K^+p or d ! K^+n , directly to the scattering length of the interaction of the nal state particles. We estimated the theoretical error of the analysis to be less than 0.3 fm. This estimate was con meed by comparing results obtained with the proposed form alism to those of microscopic model calculations for the speci c reaction pp ! K^+p .

The form alism can be applied only to observables (cross sections) that are dom inated by a single partial wave. This requirement is fulled by specic polarization observables for N invariant masses near threshold as we show in the appendix B for the reaction pp ! NK . Corresponding experiments require a polarized beam or target in order to pin down the spin-triplet scattering length and polarized beam and target for determining also the spin-singlet scattering length.

Since at present no suitable polarization data are available we demonstrated the potential of the proposed method by applying it to unpolarized data from the reaction pp ! K⁺X measured at the SPES4 facility in Saclay [39]. Thereby a scattering length of (1.5 0.15 0.3) fm was extracted. This more academ ic exercise demonstrates that the resolution of 2 MeV of the SPES4 spectrom eter is already su cient to obtain scattering lengths with an experimental error of less than 0.2 fm. Such an accuracy would be already an improvement over the present situation.

The m ethod of extraction of the YN scattering lengths discussed here should be viewed as an alternative m ethod to proposed analyses of other reaction channels involving the YN system like K d! n. The assumptions that go into the analyses are very di erent and therefore carrying out both analyses is useful in order to explore the system atic uncertainties.

A cknow ledgm ents

W e thank A.K udryavtsev for stimulating discussion and J.D urso for critical comments and a careful reading of the manuscript.W e are grateful to M. P.Rekab and E.Tomasi-Gustafsson for inspiring and educating discussions about spin observables.

A Method of the Analysis

In order to evaluate the integral in Eq. (2) for the experimental results of Ref. [39] we rst t the data utilizing the following parameterization for the amplitude squared (c.f. Eq. (17)):

$$j_{A}$$
 (m) $j_{f}^{2} = \exp \left[C_{0} + \frac{C_{1}^{2}}{(m^{2} - C_{2}^{2})}\right]^{\#}$: (A.1)

The advantage of such a parameterization is that the integral in Eq. (2) can be calculated analytically and one gets for the scattering length

$$a(C_{1};C_{2}) = \frac{1}{2}C_{1}^{2^{U}} \frac{\frac{m_{0}^{2}}{m_{N}m}}{\frac{m_{0}}{m_{N}m}} \frac{(m_{max}^{2} m_{0}^{2})}{(m_{max}^{2} C_{2}^{2})(m_{0}^{2} C_{2}^{2})^{3}}; \quad (A.2)$$

O ne can extend Eq. (A.1) easily by including in the exponent additional terms such as $C_3^2 = (m^2 C_4^2)$ if required for a satisfactory analytical representation of the data. The accuracy of the presently available experimental results, how – ever, did not necessitate such an extension, for already the form given in Eq. (A.1) ensured a 2 per degree of freedom of less than 1.

In Ref. [41] it is stressed that there is a calibration uncertainty in the data of Ref. [39]. The actual value of this uncertainty was determ ined by including as a free parameter a shift m in the tting procedure. In this way a value of m = 1:17 M eV was found. We use the same value. In addition, the nite resolution of the detector m = 2 M eV has to be taken into account. Thus the function

$$\frac{d^2 (m)}{dm d_{K}} = \frac{Z_{1}}{1} \frac{d^2 (m^{0})}{dm^{0} d_{K}} \int_{0}^{1} \frac{p}{2} \frac{1}{m} \exp \left[\frac{(m m^{0} m)^{2}}{m} + \frac{(m m^{0} m)^{2}}{m}\right]^{\#} dm^{0}; (A.3)$$

is to be compared to the data, where $(d^2 (m^0) = (dm^0 d_K))_0$ is calculated from the amplitude Eq. (A.1).

The probability for the data to occur under the assumption that the cross section given in Eq. (A, 3) is true is given by the Likelihood function. Here we assume the data distribution to be G aussian:

L (fdatagjC 0;C 1;C 2;I) / exp
$$\frac{1}{2}$$
 ² (C₀;C₁;C₂) ; (A.4)

where the standard 2 function appears in the exponent. The letter I that

appears in the argument of L is meant to rem ind the reader that some assumptions had to be made in order to write down Eq. (A.4).

The distribution of interest to us is the probability distribution of the scattering length L (a fdatag; I), given the data, that can be written as [42]

L (ajfdatag; I) = $\sum_{\substack{Z \\ Y}} dC_{i}L$ (fdatag; 0; C1; C2; I) (a a(G; C_2)); (A.5)

where N is a norm alization constant to be xed through R L (a)da = 1 and a (C₁;C₂) is given in Eq. (A 2).

It turns out that the Likelihood function of Eq. (A 4) is strongly peaked. For the num erical evaluation of Eq. (A 5) we therefore linearize the individual term swith respect to the param eters C_i . Within this linear approximation the resulting probability density function L (a) also takes a G aussian form. To test that there is no signi cant dependence of the result on the param eterization used for the data we also used the Jost function in the analysis. The results for the scattering lengths determ ined with the two di erent m ethods agreed within the statistical uncertainty.

B Spin dependence of the reaction pp ! pK +

The aim of this appendix is to show how polarization measurements for the reaction pp ! pK $^+$ can be used to disentangle the spin dependence of the production cross section.

In term softhe so called C artesian polarization observables, the spin {dependent cross section can be written as [43]

$$(\mathcal{P}_{b}; \mathcal{P}_{t}; \mathcal{P}_{f}) = {}_{0} () 1 + {}^{X} (\mathcal{P}_{b})_{i} A_{i0} () + (\mathcal{P}_{f})_{i} D_{0i} ())$$

$${}^{i} \qquad 3$$

$$+ {}^{X} (\mathcal{P}_{b})_{i} (\mathcal{P}_{t})_{j} A_{ij} () + ::: 5$$
(B.1)

where $_0$ () is the unpolarized di erential cross section, the labels i; j and k can be either x; y or z, and P_b, P_t and P_f denote the polarization vector of beam, target and one of the nalstate particles, respectively. All quantities are functions of the 5 dimensional phase space, abbreviated as . The observables shown explicitly in Eq. (B.1) include the beam analysing powers A_{i0}, the

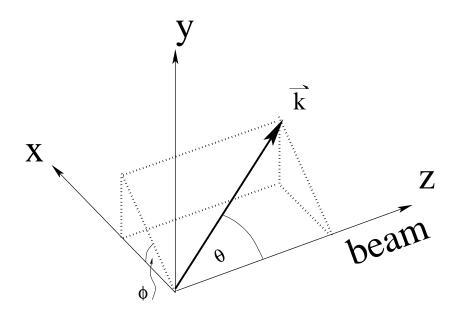


Fig.B.1. The kaon m om entum \tilde{k} plotted in the coordinate system used; the z{axis is along the beam direction.

corresponding quantities for the nal state polarization D_{0i}, and the spin correlation coe cients A_{ij}. Polarization observables not relevant for this work are not shown explicitly. All those observables that can be de ned by just exchanging $P_{\rm b}$ and $P_{\rm t}$, such as the target analyzing power A_{0i}, are not shown explicitly.

The most general form of the transition matrix element may be written as [37]

$$M = H (I I^{0}) + iQ \quad S(I^{0}) + iA \quad S(^{0}I) + (S_{i}S_{j}^{0})B_{ij}; \qquad (B 2)$$

where $S = \begin{bmatrix} T \\ 2 \end{bmatrix}_{y} \sim \begin{bmatrix} T \\ 1 \end{bmatrix}_{y} = \begin{bmatrix} T \\ 4 \end{bmatrix}_{y} \sim \begin{bmatrix} T \\ 4 \end{bmatrix}_{y} = \begin{bmatrix} T \\ 2 \end{bmatrix}_{y} = \begin{bmatrix} T \\ 4 \end{bmatrix}_{y} = \begin{bmatrix} T \\ 4 \end{bmatrix}_{y} = \begin{bmatrix} T \\ 3 \end{bmatrix}_{y}$ are to be used for the corresponding spin singlet states. Here it is assumed that the outgoing baryons are non relativistic, as is the case for the kinem atics considered.

G iven this form it is straight forward to evaluate the expression for the various observables. E.g.

$$4_{0} = \mathbf{H}\mathbf{j} + \mathbf{D}_{m}\mathbf{j} + \mathbf{A}_{m}\mathbf{j} + \mathbf{B}_{mn}\mathbf{j}; \qquad (B.3)$$

$$4A_{0i 0} = i_{ikn} (Q_k Q_n + B_{km} B_{nm}) + 2Im (B_{im} A_m Q_i H);$$
 (B.4)

$$4D_{0i 0} = i_{ikn} (A_k A_n + B_{mk} B_{mn}) \quad 2Im (B_{mi} Q_m A_i H); \quad (B.5)$$

$$4A_{ii 0} = \frac{1}{2} + \frac{$$

where the indices m, k and n are to be summed. By de nition, the spin triplet nal state amplitudes contribute to A and B only, whereas the spin singlet am plitudes contribute to H and Q.By de nition, the spin triplet states interfere with the spin singlet states only, if the nal state polarization is measured. In the examples given above this is the case for D_{0i} only. This simplies the analysis considerably. Eq. (2) needs as input only those cross sections that have low relative energies, where we can safely assume the N system to be in an S {wave. Thus, in order to construct the most general transition amplitude under this condition, we need to express the quantities H, Q, A as well as B_{ii} in terms of the vectors \tilde{k} (the momentum of the kaon) and p (the momentum of the initial protons) c.f. Fig. B.1. The Pauli Principle dem ands for a proton {proton initial state, that S appears with odd powers of p and terms that do not contain S appear with even powers of p. C orrespondingly, due to parity conservation these am plitudes need to be even and odd in K respectively, since the kaon has a negative intrinsic parity. W e m ay therefore write

where $\hat{p} = p = j p j$. The amplitudes s_i and t_i appearing in the above equations are functions of p^2 , k^2 and $(\tilde{k} = j^2)$. Now we want to identify observables that either depend only on (some of) the s_i and thus are sensitive to the spin singlet N interaction only or on (some of) the t_i and thus are sensitive to the spin triplet N interaction only. It should be stressed in this context that it is entirely due to the relation H = 0 { a direct consequence of the selection rules { that one can disentangle the spin triplet and the spin singlet channelw ithout m aking assumptions about the kaon partial wave, as was rst observed in Ref. [44].

U sing Eqs. (B.7) all observables can be expressed in terms of the amplitudes s_i and t_i , where the form er correspond to a spin singlet Y N pair in the nal state, while the latter correspond to a spin triplet pair. We nd

$$A_{0i\ 0} = \frac{1}{2} (\tilde{k} \quad \hat{p})_{i} + (\tilde{k} \quad \hat{p}) + \tilde{k} (\hat{p})$$
(B.8)

where

$$= \operatorname{Im} (t_{1}t_{2} + t_{5}t_{2}\tilde{k}^{2}); \qquad (B.9)$$

$$= \text{Im} (t_4 t_3 + s_2 s_1); \tag{B.10}$$

 $= Im (t_5 t_1 + t_6 t_1 + t_6 t_2 \quad t_5 t_1) :$ (B.11)

W e m ay express the results in the coordinate system de ned by the beam along the z axis and the x and y directions through the polarizations (c.f.Fig. B.1). Then we nd for the analysing power

$$A_{0y 0} = \frac{1}{4}k^{2} \sin(2)\cos() + \sin()\cos()(\sinh \pi i \rho \ln t n \rho h n \rho \ln t n \rho h n \rho \ln t n \rho h n \rho$$

where we used $(\hat{p} \quad \tilde{k})_y = k \sin() \cos()$ and $\hat{p} \quad \tilde{k} = k \cos()$. Thus, the contributions from all those partial waves where the nal N system is in an 1S_0 state vanish when the kaon goes out in the xy{plain. In addition, the term proportional to is the only one that is odd in $\cos()$, and thus any integration with respect to the angle of $A_{0y \ 0}$ symmetric around =2 rem oves any spin singlet contribution from the observable. P lease note that for any given energy it should be checked whether the range of angular integration perform ed is consistent with the requirem ent that the reaction was dom inated by a large m om entum transfer { kaon em ission at 90 degrees m axim izes the m om entum transfer and thus m inim izes the error in the extraction m ethod.

A nalogously one can show for the combination $(1 A_{xx})_0$ that

$$(1 \quad A_{xx})_{0} = \frac{1}{2} \quad \mathbf{\tilde{A}} \mathbf{\hat{f}} + \mathbf{\tilde{D}}_{x} \mathbf{\hat{f}} + \mathbf{\tilde{B}}_{xm} \mathbf{\hat{f}} = \frac{1}{8} \mathbf{k}^{4} \mathbf{\tilde{p}}_{1} \mathbf{\hat{f}} \sin^{2} (2) \cos^{2} (\mathbf{)} + (\text{spin triplet only});$$
 (B.13)

i.e. that it also allows to isolate the amplitudes with the YN system in the spin triplet. Furtherm ore,

$$(1 + A_{xx} + A_{yy} - A_{zz})_{0}$$

$$= j p_{z} j^{2} + j B_{zm} j^{2}$$

$$= \frac{1}{4} k^{4} j_{3} j^{4} \sin^{2} (2) + (spin singlet only)$$
(B.14)

and therefore allows to isolate the spin singlet am plitudes. (Note that in both cases a summation over m is to be performed.) Thus, for all those partial waves where the nalYN system is in the ${}^{1}S_{0}$ nalstate, $(1 \quad A_{xx})$ vanishes,

when the kaon goes out in the yz{ or in the xy{plain and for all those partial waves where the nalYN system is in the ${}^{3}S_{1}$ nalstate, (1+A_{xx}+A_{yy} A_{zz}) vanishes, when the kaon goes out in the xy{plain or in forward direction. These results hold independent of the orbital angular momentum of the kaon.

So far we assumed that higher partial waves of the N system do not play a role { since we restricted ourselves to small relative energies. However, it is also possible to check this experimentally. First of all the angular distribution of the YN system d =d $_{p^0}$, where p^0 is the relative momentum of the two outgoing baryons, needs to be at. However, in the presence of spins even at angular distributions can stem from higher partial waves [45]. To exclude this possibility the polarization can be used. For this test we need an observable that vanishes in the absence of higher N partial waves. The easiest choice here is D_{0i}. It is straight forward to show that

$$D_{0i} / (p \tilde{k})_i$$
;

as long as there are only S waves in the N system . Therefore, in the absence of higher partial waves in the YN system D $_{0z}$ has to vanish.

References

- [1] C.B.Dover and A.Gal, Prog. Part. Nucl. Phys. 12, 171 (1984).
- [2] PM M. Maessen, ThA. Rijken, and J.J. de Swart, Phys. Rev. C 40, 2226 (1989).
- [3] B.Holzenkamp, K.Holinde, and J.Speth, Nucl. Phys. A 500, 485 (1989).
- [4] A.Reuber, K.Holinde, and J.Speth, Nucl. Phys. A 570, 543 (1994).
- [5] ThA.Riken, V.G. Stoks, and Y. Yam am oto, Phys. Rev. C 59, 21 (1999).
- [6] J. Haidenbauer, W. Melnitchouk, and J. Speth, AIP Conf. Proc. 603, 421 (2001), nucl-th/0108062.
- [7] G.Alexander et al., Phys.Lett. 19, 715 (1966); B. Sechi-Zom et al., Phys.Rev. 175, 1735 (1968).
- [8] G.Alexander et al, Phys. Rev. 173, 1452 (1968);
- [9] H.G. Dosch et al, Phys.Lett. 21, 236 (1966); R.Engelm ann et al, Phys.Lett.
 21, 587 (1966); F.Eisele et al, Phys.Lett. 37B, 204 (1971).
- [10] JK.Ahn et al, Nucl.Phys.A 648, 263 (1999); Y.Kondo et al, Nucl.Phys. A 676, 371 (2000); T.Kadowakiet al, Eur.Phys.J.A 15, 295 (2002).

[11] B F.G ibson et al, BNL Report No. 18335, 1973.

- [12] K P.Gallet al, Phys. Rev.C 42, R475 (1990).
- [13] A.J. Akhiezer, G.J. Gakh, A.P. Rekalo, and M.P. Rekalo, Sov. J. Nucl. Phys. 27, 115 (1978).
- [14] R L.W orkm an and H W .Fearing, Phys. Rev. C 41, 1688 (1990).
- [15] W R.Gibbs et al, Phys. Rev.C 61, 064003 (2000).
- [16] H H. Tan, Phys. Rev. Lett. 23, 395 (1969).
- [17] J. T. Balewski et al, Phys. Lett. B 420, 211 (1998); S. Sewerin et al, Phys. Rev. Lett. 83, 682 (1999).
- [18] R.Bilger et al, Phys.Lett.B 420, 217 (1998).
- [19] J.T.Balewskietal, Eur. Phys. J.A 2, 99 (1998).
- [20] F M . Renard and Y . Renard, Nucl. Phys. B 1, 389 (1967).
- [21] B.Mecking et al, CEBAF proposal PR-89-045 (1989).
- [22] R A . A delseck and L E . W right, Phys. Rev. C 39, 580 (1989).
- [23]X.Liand LE.W right, J.Phys.G 17, 1127 (1991).
- [24] H. Yam am ura, K. Miyagawa, T. Mart, C. Bennhold, H. Haberzettl, and W. Glockle, Phys. Rev. C 61, 014001 (1999).
- [25] M.Goldberger and K.Watson, Collision Theory (Wiley, New York 1964).
- [26] K. W atson, Phys. Rev. 88, 1163 (1952); A B. M igdal, Sov. Phys. JETP 1, 2 (1955).
- [27] H D. M eyer et al, Phys. Rev. Lett. 65, 2846 (1990); H D. M eyer et al, Nucl. Phys. A 539, 633 (1992).
- [28]N. I. Muskhelishvili, Singular Integral Equations, (P. Noordhof N. V., Groningen, 1953).
- [29] R.Omnes, Nuovo Cim. 8, 316 (1958).
- [30] W.R.Frazer and J.R.Fulco, Phys. Rev. Lett. 2, 365 (1959).
- [31] M.Goldberger and K.M.Watson, Collision Theory (Wiley, New York, 1964).
- [32] B.V.Geshkenbein, Yad. Fiz. 9, 1232 (1969) [Sov. J. Nucl. Phys. 9, 720 (1969)].
- [33] B.V.Geshkenbein, Phys.Rev.D 61, 033009 (2000).
- [34]G.Faeldt and C.W ilkin, Phys.Lett.B 354 (1995) 20.
- [35] A. Gasparian, J. Haidenbauer, C. Hanhart, L. Kondratyuk and J. Speth, Phys. Lett. B 480, 273 (2000).
- [36] R. Shyam, G. Penner, and U. Mosel, Phys. Rev. C 63, 022202 (2001).

- [37] C. Hanhart, submitted to Phys. Reports.
- [38] R.Bilger et al, Nucl. Phys. A 693 (2001) 633.
- [39] R. Siebert et al, Nucl. Phys. A 567, 819 (1994).
- [40] J.M. Laget, Phys. Lett. B 259 (1991) 24.
- [41] F. H interberger and A. Sibirtsev, in preparation.
- [42] For a very pedagogical introduction see D.S.Sivia, Data Analysis/ A Bayesian Tutorial (Oxford University Press Inc., New York, 1996).
- [43] H.O.Meyer et al, Phys. Rev. C 63 (2001) 064002.
- [44] S E .V igdor, in F lavour and Spin in H adronic and E lectrom agnetic Interactions, ed.F.Balestra et al. (Italian Physical Society, Bologna, 1993), p. 317.
- [45] K. Nakayama, J. Haidenbauer, C. Hanhart and J. Speth, Phys. Rev. C 68 (2003) 045201.