Top quark physics and QCD: Progress since the TESLA TDR¹

A. Brandenburg

Institut für Theoretische Physik, RWTH Aachen, D-52056 Aachen, Germany and DESY Theory Group, D-22607 Hamburg, Germany

Abstract:

I review progress on investigations concerning top quark physics and QCD at a future linear e⁺ e collider that has been achieved since the presentation of the TESLA technical design report [1] in spring 2001. I concentrate on studies that have been presented during the workshop series of the Extended Joint ECFA/DESY Study on Physics and Detectors for a Linear Electron-Positron Collider.

August 2003

¹To appear in the proceedings of *The 4th ECFA/DESY Workshop on Physics and Detectors for a 90-800 GeV Linear* e⁺ e *Collider*, NIKHEF, Amsterdam, the Netherlands, April 2003.

Top quark physics and QCD: Progress since the TESLA TDR^y

A. Brandenburg, Institut für Theoretische Physik, RWTH Aachen, D-52056 Aachen, Germany and DESY Theory Group, D-22607 Hamburg, Germany²

Abstract

I review progress on investigations concerning top quark physics and QCD at a future linear e⁺ e collider that has been achieved since the presentation of the TESLA technical design report [1] in spring 2001. I concentrate on studies that have been presented during the workshop series of the Extended Joint ECFA/DESY Study on Physics and Detectors for a Linear Electron-Positron Collider.

INTRODUCTION

Since the presentation of the TESLA technical design report [1] in spring 2001, important progress has been achieved and reported in the top quark/QCD working group of the Extended Joint ECFA/DESY Study on Physics and Detectors for a Linear Electron-Positron Collider. The common aim of these studies is to improve theoretical predictions and perform more realistic simulations in order to obtain an accurate understanding of top quark interactions and QCD phenomena at a linear collider. A basic issue is a precision determination of two fundamental parameters of the Standard Model, namely the top quark mass m t and the strong coupling constant s. These parameters as well as the top quark width can be extracted from a scan of the tt threshold cross section with high accuracy, and I will report on the progress of the simulation of such a scan and of the refinements in the theoretical computation of the threshold cross section. Before that, I will summarize a recent study on the importance of a very precise measurement of m_t. Further topics covered here include new studies on top quark production and decay in the continuum and a summary of QCD-related studies. I concentrate on work reported at the ECFA/DESY workshops. A summary of top quark and QCD studies presented at the last International Linear Collider Workshop (LCWS02) is given in [2].

WHY DO WE WANT TO KNOW M $_{\text{T}}$ VERY PRECISELY?

The physics impact of a very precise measurement of the top quark mass with m_t. 100 MeV has been recently studied in detail [3]. An accurate knowledge of m t strongly affects tests of the Standard Model (SM) and its extensions using electroweak precision observables. This is demonstrated in Fig. 1, where the prospective experimental errors of M_W and \sin^2 _e at the LHC/LC and the GigaZ option of the LC are compared to theoretical predictions within the SM and the Minimal Supersymmetric extension of the SM (MSSM). Since these observables receive radiative correc m_{t}^{2} , an improvement from $m_{t}= 2 \text{ GeV}$ (a value to be obtained at the LHC) to $m_t = 100 \text{ MeV}$ leads to a significant reduction of the allowed parameter space both in the SM (about factor of 10) and in the MSSM (about a factor of 2). This will be very important in the effort to constrain new interactions in using electroweak precision observables. A precise knowledge of m t also improves the

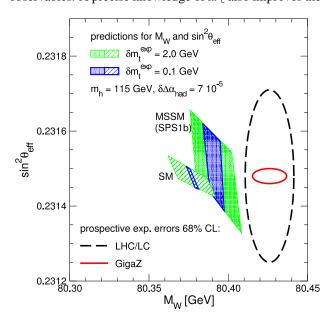


Figure 1: The predictions for M $_{W}$ and $\sin^{2}{_{e}}$ in the SM and the MSSM (SPS1b). Figure taken from [3].

indirect determination of the top quark Yukawa coupling from electroweak precision observables. Further, if one wants to obtain constraints on the MSSM by comparing a precise measurement of the Higgs boson mass with the theoretical predictions of m $_{\rm h}$ in this model, a precise value of m $_{\rm t}$ is mandatory due to the strong dependence (~ m $_{\rm t}^4$) of m $_{\rm h}$ on the top quark mass. For further details and other

^y Much of the work reported in this talk was done by members of the Top and QCD working group of the Extended ECFA/DESY Study: W. Bernreuther (RWTH Aachen), G.A. Blair (London U.), E. Boos (Moscow State U.), P.N. Burrows (London U.), M.P. Casado (CERN), S.V. Chekanov (Argonne), S. Dittmaier (MPI München), M. Dubinin (Moscow U.), J. Fleischer (Bielefeld U.), A. Gay (IRES Strasbourg), T. Hahn (MPI München), S. Heinemeyer (München U.), A.H. Hoang (MPI München), W. Hollik (MPI München), K. Kolodziej (Silesia U.), S. Kraml (CERN), F. Krauss (CERN), J.H. Kühn (Karlsruhe U.), J. Kwiecinski (Inst. of Nucl. Phys. Krakow), A. Lorca (DESY Zeuthen), M. Maniatis (Hamburg U.), A.V. Manohar (UC San Diego), M. Martinez (Barcelona U.), R. Miquel (LBL Berkeley), V.L. Morgunov (DESY), W. Porod (Zürich U.), T. Riemann (DESY Zeuthen), M. Roth (Karlsruhe U.), T. Robens (Heidelberg U.), C. Schappacher (Karlsruhe U.), I.W. Stewart (MIT), C. Sturm (Karlsruhe U.), T. Teubner (CERN), P. Uwer (Karlsruhe U.), G. Weiglein (IPPP Durham), A. Werthenbach (CERN), M. Winter (IRES Strasbourg), P.M. Zerwas (DESY Hamburg). I also would like to thank B.A. Kniehl, A.A. Penin and M. Steinhauser for discussions.

^z arnd.brandenburg@desy.de

applications of a precision measurement of m t, see [3].

TOP QUARK PAIR PRODUCTION CLOSE TO THRESHOLD

Update of ## threshold scan simulation

Recently, an updated tt threshold scan simulation has been performed [4]. It comprises several new features as compared to previous studies. First, three observables have been considered: the total cross section, the position of the peak of the top quark momentum distribution, and the forward-backward asymmetry. Second, a multiparameter fit with up to four parameters (m t; s; t and the top quark Yukawa coupling to has been performed. Finally, apart from experimental systematic errors an estimate of the theoretical error in the cross section prediction has been included in the fits. An integrated luminosity of $L = 300 \text{ pb}^{-1}$ was distributed equally among 10 scan points, where one of them was placed well below threshold in order to determine directly the background. A theoretical error on the total cross section of = = 3% was assumed in the simulation (see below for a discussion). The results may thus give a good impression about the final experimental accuracy of the determination of the parameters. The expected scan results are shown in Fig. 2. From a two

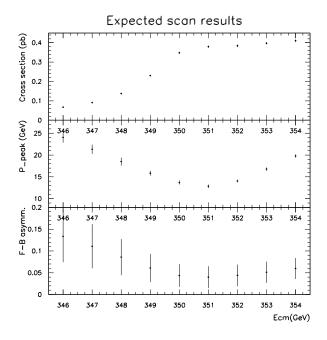


Figure 2: Expected scan result for the cross section, the peak of the top quark momentum distribution and the forward-backward charge asymmetry. Figure taken from [4].

parameter fit for $\,_{\rm s}$ and m $_{\rm t}$ the following estimates of their errors were obtained:

$$m_{t}^{1S} = 16 M \text{ eV};$$
 $s = 0.0012:$ (1)

Here, m $_{\rm t}^{\rm 1S}$ denotes the 1S mass of the top quark, the usage of which stabilises the location of the threshold with respect to higher order corrections and reduces the correlations between this mass and $_{\rm s}$. The correlation plot between m $_{\rm t}$ and $_{\rm s}$ is shown in Fig. 3. The correlation coefficient is = 0:33. While the cross section has the highest sensitivity on both m $_{\rm t}$ and $_{\rm s}$, the additional measurement of the peak of the momentum distribution reduces the errors and the correlation substantially.

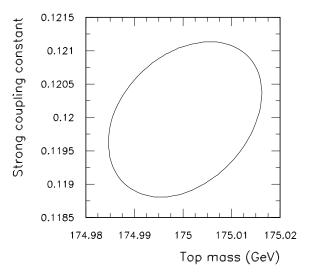


Figure 3: $^2 = 1$ contour as a function of m_t^{1S} and $_{S}$ (M $_{Z}$). Figure taken from [4].

The size of the top quark width $_{\rm t}$ determines how pronounced the 1S resonance is. A three-parameter fit for m $_{\rm t}$, $_{\rm s}$ and $_{\rm t}$ gives:

m
$$_{t}^{1S} = 19 \, \text{M eV}$$
; $_{s} = 0.0012$; $_{t} = 32 \, \text{M eV}$: (2)

This means that the top quark width can be determined with 2% accuracy, which is a factor of about 9 better than reported in earlier studies. This improvement is due to assuming a higher integrated luminosity, a better selection efficiency for the events, a sharper TESLA beam spectrum and a better scanning strategy when using the 1S mass.

The sensitivity of a threshold scan to the top quark Yukawa coupling $_{\pm}$ through a modification of the \pm potential is not very large: if one performs a four-parameter fit with an external constraint on $_{\rm S}$ M $_{\rm Z}$), the results are (for M $_{\rm H}$ = 120 GeV):

m
$$_{t}^{1S} = 31 \text{ M eV};$$
 $_{s} = 0.001 \text{ (constr:)};$ $_{t} = 34 \text{ M eV};$ $_{t} = _{0.65}^{+0.35}:$ (3)

Thus, constraining the top quark Yukawa coupling from a threshold scan is a challenging task. A better method is provided by analysing the associated Higgs production process e⁺ e ! the [5].

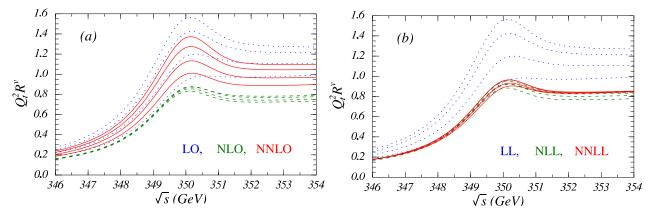


Figure 4: Results for the vector current R-ratio with fixed m $_{t}^{1S}$ mass for fixed order and renormalization group improved predictions. The dotted, dashed, and solid curves in a) are LO, NLO, and NNLO, and in b) are LL, NLL, and NNLL order. For each order four curves are plotted for velocity renormalization scales = 0.1; 0.125; 0.2 and 0.4. Figure taken from [10] (an update with very small changes was given in [12]).

The very accurate measurement of m_t^{1S} is certainly impressive; however, in order to use the top mass as an input for precision tests of the SM, we have to convert the 1S mass to the \overline{M} S mass. The current theoretical uncertainty in the perturbative relation between these two masses is of the order of 100 MeV [6].

Theoretical developments

The status of tt threshold cross section calculations in spring 2001 was as follows: Several groups had calculated the cross section at NNLO (for a synopsis of these results and further references, see [6]). The corrections turned out to be large, and the threshold location was found to be unstable under perturbative corrections when the top quark pole mass was used in the calculation. Further, a strong correlation between s and mt limited the experimental precision of m t to about 300 MeV. The usage of threshold masses [7, 8, 9] reduced this correlation and stabilized the position of the threshold significantly. However, the height of the cross section still suffered from large perturbative corrections of the order of 20 to 30 %, even when expressed in terms of a top quark threshold mass. In order to improve the prediction of the threshold cross section, the impact of a summation of QCD logarithms of ratios of the scales m t, m tv, and m tv2 was computed in [10, 11]. A comparison of the fixed order results and the renormalization group improved results is shown in Fig. 4. The remaining theoretical uncertainty of the cross section was estimated in [10] to be 3%. This number was obtained by varying the dimensionless velocity subtraction scale that separates hard, soft and ultrasoft momenta and by estimating the size of the one yet unknown NNLL contribution from the running at the production current. Very recently, the NNLL non-mixing contributions to the running of the production current have been determined [13]. It remains to be seen whether the 3% estimate will withstand future refinements of the cross section calculations. For testing the convergence of the alternative fixed order (LO, NLO, NNLO, ...) perturbation series the computation of the NNNLO contributions is mandatory. Important progress has been recently achieved in this direction [14].

Electoweak effects have not yet been consistently included either at NNLL order or NNLO.

TOP QUARK PRODUCTION AND DECAY IN THE CONTINUUM

Mass determination from continuum production

In [15] the possibility of measuring the top quark mass in the continuum was investigated. The process e^+e^- ! \pm ! 6 jets was simulated including the QCD background. Top quarks were reconstructed by grouping the 6 jets into pairs of three-jet groups. Only three-jet groups which are produced back-to-back are accepted. The three-jet invariant mass distribution (see Fig. 5) then shows a prominent peak, the position of which is interpreted as the top quark mass. The statistical uncertainty of the peak position is 100 MeV for an integrated luminosity of 300 pb 1 at $^P = 500$ GeV. Experimental systematic errors have not yet been studied. Further, it is not clear yet how to relate this 'kinematic mass' to the pole mass or other top quark mass definitions. The method was recently extended to semileptonic top decays [16].

Anomalous top quark couplings

A new analysis was started to evaluate the sensitivity of e^+e^- ! tto anomalous top quark couplings [17]. The plan is to use PANDORA/PYTHIA and SIMDET in the simulation and try to find observables that optimize the sensitivity.

New theoretical studies and tools

In the following I briefly discuss further studies on top quark production and decay in the continuum that have been presented during the workshop series.

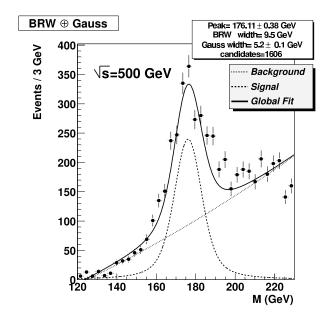


Figure 5: The invariant-mass distribution for three-jet clusters in e⁺ e ! 6 jets. Figure taken from [15].

Several calculations of the electroweak one-loop radiative corrections to the process e⁺ e ! tthave been compared in detail [18]. The numerical agreement is excellent (see also Table 4 in [19]). The package topfit containing these corrections is publicly available [20].

New tree level Monte Carlo generators (AMEGIC++ [21], eett6f [22] and LUSIFER [23]) for the processes e⁺ e ! 6 fermions have been written (for details, see [19]). These programs allow to study in particular the non-resonant background to tt production and decay.

In [24], the production of single top quarks in e^+e ; e; e; e and collisions was studied at tree level. By comparing all possible reactions, the best option turned out to be collisions of circular polarized photons with left-handed electrons. The cross section at $^{\rm P}$ = 500 GeV is ($_{\rm +}$ = $_{\rm L}$! tb) 100 fb, and this process is very sensitive to $V_{\rm tb}$ as well as to possible anomalous couplings. If one aims at an experimental precision of 1% for $V_{\rm tb}$, the inclusion of higher order corrections is mandatory. The QCD corrections to this process have been computed very recently [25] and are of the order of 5%.

The SUSY-QCD corrections to the production and decay of *polarized* top quarks in e⁺ e collisions have been computed in [26]. While the decay width and lepton energy spectrum can be modified at the percent level, top polarization observables are hardly affected by these corrections.

QCD STUDIES

Measurement of s

The primary goal of QCD studies at a linear collider is to measure the strong coupling constant s as precisely as possible. The aim is to reduce the current accuracy $_{S}$ (M $_{Z}$) = 0:003 to a value of $_{s} (M_{z}) = 0.001 \text{ or}$ smaller. In the context of QCD, such an accuracy is important, since all predictions of perturbative QCD are directly affected, in particular multi-jet cross sections at higher orders. Furthermore, an extrapolation of $\ _{s}$ (Q) to very high energy scales which is performed to test the hypothesis of Grand Unification needs precise initial conditions, and the uncertainty on s is currently the limiting factor of such tests. This is illustrated in Fig. 6, where the running of the inverse coupling constants is shown. The narrow error band on $1=\frac{1}{3}$ in Fig. 6b corresponds to $_{S}$ (M $_{Z}$) = 0:001. The techniques for a determination of $_s$ (M $_z$) at TESLA have been described in detail in the TDR. In a recent study [28], the prospects of a measurement of s from GigaZ analyses have been investigated. The factor of the size of the data sample as compared to LEP data together with the expected better performance of the detector give rise to the expectation that systematic errors may shrink by a factor of 3 to 5. This would mean that the experimental accuracy on s could be brought down to 10 4, the most sensitive observable being the inclusive ratio $\frac{hadron}{z} = \frac{lepton}{z}$. No theoretical errors are included in this analysis. At present, the theoretical uncertainty of s-determinations from $\frac{hadron}{z} = \frac{lepton}{z}$ is estimated to be of the same size as the current experimental accuracy [29]. In view of the prospective accuracy from a GigaZ run, there is an ongoing effort to compute more and more terms of the perturbation series for $\frac{hadron}{Z} = \frac{lepton}{Z}$ and related quantities like R (s) and $\frac{hadron}{Z} = \frac{lepton}{Z}$. The most recent step in this direction has been the calculation of a gauge-invariant subset of the order $^4_{\rm s}$ contributions, namely the terms of order ${}_{s}^{4}n_{f}^{2}$, where n_{f} is the number of fermion flavours [30].

The bottleneck of determinations of $_s M_z$) from event shapes (like thrust distribution, jet rates etc.) is currently the insufficient theoretical precision of perturbative QCD calculations. Currently most shape variables are known to next-to-leading order accuracy, while for some observables resummed calculations are available. However, enormous progress towards the calculation of e^+e^- 3 jets to NNLO (O ($_s^3$)) has been achieved within the last few years [31]. It is estimated that once these calculations are accomplished, the current theoretical uncertainty (obtained by a variation of the QCD renormalisation scale) of $_s M_z$) ′ 0.006 will shrink by a factor of 3 to 5.

Saturation model for and processes

In [32] a saturation model has been constructed to describe the total cross section for and collisions at high energies. The total cross section is assumed

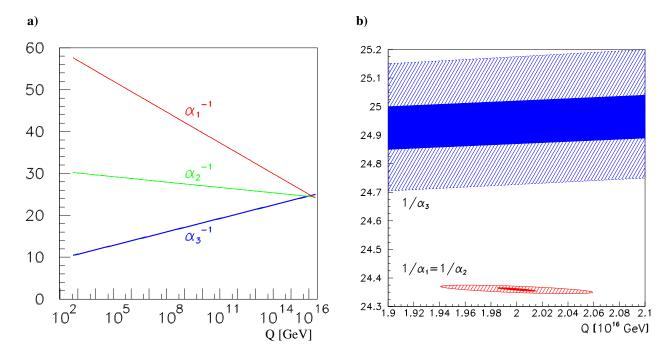


Figure 6: a) Running of the inverse gauge couplings. b) Determination of M $_{\rm U}$, $_{\rm U}^{-1}$; the unification point $_{\rm U}$ is defined by the meeting point of $_{\rm L}$ with $_{\rm L}$. The wide error bands are based on present data, the narrow bands demonstrate the improvement expected by future GigaZ analyses. Figure taken from [27].

to be dominated by interactions of two colour dipoles into which the photons can fluctuate, the novel feature being that the saturation property of the dipole-dipole cross section is incorporated. This allows to describe the variation of the energy dependence of the cross section when the virtualities of the photons change. The model fits the available two-photon data reasonably well, except for b-quark production. Predictions for TESLA energies have been formulated.

Odderon contribution to exclusive pionphotoproduction

In [33] the nonperturbative odderon contributions to the processes e⁺ e ; ! ^{0 0} have been studied. The cross sections are very sensitive, both in the e⁺ e and the mode, to the coupling strength of the odderon, while the Regge trajectory parameters are harder to determine.

CONCLUSIONS

Without doubt a future high-energy, high luminosity e^+e^- linear collider like TESLA will be an excellent facility to study in detail the physics of top quarks and strong interaction phenomena. In particular, a \pm threshold scan will provide a measurement of m $_{\rm t}$ with unmatched precision, with important implications for searches for physics beyond the Standard Model. Important progress has been achieved recently to predict the threshold cross section precisely and to evaluate the experimental sensitivity to m $_{\rm t}$ and other SM parameters. However, future improvements

are necessary and possible: For example, the experimental uncertainty with which a threshold mass like m $_{\rm t}^{\rm 1S}$ can be extracted is expected to be much smaller than the current theoretical uncertainty that relates this parameter to the $\overline{\rm M}$ S mass. An ongoing challenging task is the refinement of the theoretical understanding of the threshold cross section. Furthermore, it would be desirable to include a realistic luminosity spectrum dL=dE in the threshold scan simulation. Another important task is a simulation of a determination of top quark form factors at the detector level.

Challenging issues in perturbative QCD are the calculation of event shape variables at NNLO and a further improvement of the theoretical predictions of inclusive quantities like $\frac{\text{hadron}}{2} = \frac{\text{lepton}}{2}$. Progress in these areas would contribute significantly to the aim of determining $_{\text{s}} \text{ M}_{\text{Z}}$) with an accuracy of a percent or better.

REFERENCES

- [1] J.A. Aguilar-Saavedra et al., "TESLA technical design report part III: Physics at an e⁺ e linear collider", hep-ph/0106315, see http://tesla.desy.de/tdr/.
- [2] Y. Sumino, Talk presented at LCWS02, Jeju Island, Korea, August 2002, hep-ph/0302086.
- [3] S. Heinemeyer, S. Kraml, W. Porod and G. Weiglein, LC-TH-2003-052, hep-ph/0306181.
- [4] M. Martinez and R. Miquel, Eur. Phys. Jour. C 27 (2003) 49 [hep-ph/0207315].
- [5] K. Desch, these proceedings.
- [6] A.H. Hoang et al., Eur. Phys. J. direct C 3 (2000) 1 [hep-ph/0001286].

- [7] M. Beneke, Phys. Lett. B 434 (1998) 115 [hep-ph/9804241].
- [8] A.H. Hoang and T. Teubner, Phys. Rev. D 60 (1999) 114027 [hep-ph/9904468].
- [9] I.I. Bigi, M. Shifman, N. Uraltsev and A. Vainshtein, Phys. Rev. D 56 (1997) 4017 [hep-ph/9704245].
- [10] A.H. Hoang, A.V. Manohar, I.W. Stewart and T. Teubner, Phys. Rev. Lett. 86 (2001) 1951 [hep-ph/0011254] and Phys. Rev. D 65 (2002) 014014 [hep-ph/0107144].
- [11] A. Pineda, Phys. Rev. D **65** (2002) 074007 [hep-ph/0109117] and Phys. Rev. D **66** (2002) 054022 [hep-ph/0110216].
- [12] A.H. Hoang and I.W. Stewart, Phys. Rev. D 67 (2003) 114020 [hep-ph/0209340].
- [13] A.H. Hoang, hep-ph/0307376.
- [14] B.A. Kniehl, A.A. Penin, V.A. Smirnov and M. Steinhauser, Nucl. Phys. B 635 (2002) 357 [hep-ph/0203166];
 A.A. Penin and M. Steinhauser, Phys. Lett. B 538 (2002) 335 [hep-ph/0204290];
 B.A. Kniehl, A.A. Penin, V.A. Smirnov and M. Steinhauser, Phys. Rev. Lett. 90 (2003) 212001 [hep-ph/0210161];
 Y. Kiyo and Y. Sumino, Phys.Rev. D 67 (2003) 071501 [hep-ph/0211299].
- [15] S.V. Chekanov, V.L. Morgunov, LC-PHSM-2003-001 [hep-ex/0301014].
- [16] S.V. Chekanov, V.L. Morgunov, "Top quark at a linear collider", talk presented in the Top and QCD working group session at the Fourth ECFA/DESY Workshop of the Extended Joint ECFA/DESY Study on Physics and Detectors for a Linear Electron-Positron Collider, Amsterdam, The Netherlands, 1.-4. April 2003.
- [17] M.P. Casado, talks presented in the Top and QCD working group session at the First and Second Workshop of the Extended Joint ECFA/DESY Study on Physics and Detectors for a Linear Electron-Positron Collider, Krakow, Poland, 14.-18. September 2001 and St. Malo, France, 12.-15. April 2002.
- [18] J. Fleischer, T. Hahn, W. Hollik, T. Riemann, C. Schappacher and A. Werthenbach, LC-TH-2002-002, hep-ph/0202109;
 J. Fleischer, J. Fujimoto, T. Ishikawa, A. Leike, T. Riemann, Y. Shimizu and A. Werthenbach, KEK Proceedings 2002-11 (2002) (Y. Kurihara, ed.) 153 [hep-ph/0203220];
 T. Hahn, W. Hollik, A. Lorca, T. Riemann and A. Werthenbach, hep-ph/0307132.
- [19] S. Dittmaier, these proceedings.
- [20] See http://www-zeuthen.desy.de/ riemann/.
- [21] F. Krauss, R. Kuhn and G. Soff, JHEP **0202** (2002) 044 [hep-ph/0109036];
 A. Schalicke, F. Krauss, R. Kuhn and G. Soff, JHEP **0212** (2002) 013 [hep-ph/0203259].
- [22] K. Kolodziej, Eur. Phys. J. C **23** (2002) 471 [hep-ph/0110063].
- [23] S. Dittmaier and M. Roth, Nucl. Phys. B 642 (2002) 307 [hep-ph/0206070].
- [24] E. Boos, M. Dubinin, A. Pukhov, M. Sachwitz and H.J. Schreiber, Eur. Phys. J. C 21 (2001) 81 [hep-ph/0104279].

- [25] J.H. Kühn, C. Sturm, P. Uwer, hep-ph/0303233.
- [26] A. Brandenburg and M. Maniatis, Phys. Lett. B 545 (2002)
 139 [hep-ph/0207154] and Phys. Lett. B 558 (2003) 79
 [hep-ph/0301142].
- [27] G.A. Blair, W. Porod, P.M. Zerwas, Eur. Phys. J. C 27 (2003) 263, LC-TH-2003-021 [hep-ph/0210058].
- [28] M. Winter, "Determination of the strong coupling constant at GigaZ", LC-PHSM-2001-016.
- [29] S. Bethke, J. Phys. G 26 (2000) R27 [hep-ex/0004021].
- [30] P.A. Baikov, K.G. Chetyrkin, J.H. Kühn, Phys. Rev. Lett. 88 (2002) 012001 [hep-ph/0108197].
- [31] L.W. Garland, T. Gehrmann, E.W.N. Glover, A. Koukoutsakis and E. Remiddi, Nucl. Phys. B 626 (2002) 107 [hep-ph/0112081] and Nucl. Phys. B 642 (2002) 227 [hep-ph/0206067];
 S. Moch, P. Uwer, S. Weinzierl, Phys. Rev. D 66 (2002) 114001 [hep-ph/0207043];
 S. Weinzierl, JHEP 0303 (2003) 062 [hep-ph/0302180] and hep-ph/0306248.
- [32] N. Timneanu, J. Kwiecinski, L. Motyka, Eur. Phys. J. C 23 (2002) 513 [hep-ph/0110409].
- [33] T. Robens, hep-ph/0302048 and talk presented in the Top and QCD working group session at the Fourth ECFA/DESY Workshop of the Extended Joint ECFA/DESY Study on Physics and Detectors for a Linear Electron-Positron Collider, Amsterdam, The Netherlands, 1.-4. April 2003.