VMD, chiral loops, -m eson, and !

A.Gokalp, A.Kucukarslan and O.Yilm az^y Physics Department, Middle East Technical University, 06531 Ankara, Turkey (March 24, 2024)

Abstract

In an attempt to explain the latest experimental result about the branching ratio of ! ! 0 0 decay we reexam ine the decay mechanism of this decay in a phenomenological framework in which the contributions of VMD, chiral loops, -meson intermediate state amplitudes and the elects of ! mixing are considered. We conclude that in order to obtain the experimental value of the branching ratio B (! ! 0 0) -meson amplitude which makes a substantial contribution should be included into the reaction mechanism and the elects of ! mixing should be taken into account. We also estimate the coupling constant g₁ as g₁ = 0.11 which is much smaller than the values suggested by light cone QCD sum rules calculations.

PACS numbers: 1220Ds, 12.40Nv, 1320Jf, 13.40Hq

Typeset using REVT_EX

agokalp@metu.edu.tr

^yoyilm az@ m etu edu tr

The recent experimental study of $! \circ \circ 0$ and $! ! \circ \circ 0$ decays by SND Collaboration obtained the value B (! $! \circ \circ 0$) = (6:6^{+1:4}_{0:8} 0:6) 10⁻⁵ for the branching ratio of the ! $! \circ \circ 0$ decay [1]. Their result is in good agreement with GAM S Collaboration measurement of B (! $! \circ \circ 0$) = (7.2 2:5) 10⁻⁵ [2], but it has a higher accuracy.

On the theoretical side, ! ! 0 0 decay was rst studied by Singer [3] who postulated that this transition proceeds through the $! ! ()^{0} ! ^{0} m$ echanism involving -m eson interm ediate state. The contribution of interm ediate vector m esons (VMD) to the vector m eson decays into two pseudoscalars and a single photon V! PP⁰ was also considered by Bram on et al. [4] using standard Lagrangians obeying the SU (3)-symmetry, and in particular for the branching ratio of the decay $! ! 0^{0}$ they obtained the result B $(! ! 0^{0}) =$ 2:8 10⁵. The V! PP⁰ decays have also been considered within the framework of chiral e ective Lagrangians using chiral perturbation theory. B ram on et al. [5] studied various such decays using this approach and they noted that if chiral perturbation theory Lagrangians are used there is no tree-level contribution to the amplitudes for the decay processes V ! PP⁰, and moreover the one-bop contributions are nite and to this order no counterterms are required. They considered both and KK intermediate loops. In the good isospin lim it -loop contributions to !! $^{0 0}$ amplitude vanish, and the contribution of K-loops is two orders of magnitude smaller than the contribution of VMD amplitude. Therefore, the VMD amplitude essentially accounts for the decay rate of the !! ⁰⁰ decay. Guetta and Singer [6] recently updated the theoretical value for the branching ratio B (! ! 0 0) of the decay ! ! $^{0 0}$ as B (! ! $^{0 0}$) = (4:1 1:1) 10⁵. In their calculation they noted that when the Born amplitude for VMD mechanism is used the decay rate !is proportional to the coupling constants $g_1^2 \quad \text{and} \ g^2$, and they assumed that the decay !! 3 proceeds with the same mechanism as !! $^{0 0}$, that is as !! () ! [7]. They use the experimental inputs for the decay rates (! ! 3), $(^{0} ! ^{0})$ and), and furtherm one they employ a momentum dependent width for -m eson. If (! a constant -m eson width is used, then the value B (! ! 0) = (3:6 0:9) 10 5 is obtained for the branching ratio of this decay. Therefore there appears to be a serious discrepancy between the theoretical result and the experimental value for the branching ratio of the !! ⁰ ⁰ decay.

Guetta and Singer [6] noted that in the theoretical fram ework based on chiral perturbation theory and vector meson dominance one feature has been neglected. This is the mixing one consequence of which is the isospin violating !! + possibility of ! decay with the branching ratio B (! ! +) = (2:21 0:30)% [8]. The phenom enon of ! m ixing has been observed in the electrom agnetic form factor of the pion in proving the standard VMD model result involving -m eson intermediate state. A recent review of ! m ixing and vector m eson dom inance is given by 0 Connell et al. [9]. Guetta and Singer [6] mixing using the Born amplitude for VMD mechanism and calculated the e ect of ! showed that it increases the !! $^{0 0}$ width only by 5%. They then combined all the improvements on the simple Born term of VMD mechanism, that is ! mixing, momentum dependence of -m eson width and the inclusion of the chiral loop am plitude as given by Bram on et al. [5], and using the resulting am plitude which includes all these e ects they obtain the theoretical result B (! ! 0) = (4:6 1:1) 10⁵ for the branching ratio of the !! 0 decay. Palom ar et al. [10] also analyzed the radiative V ! PP⁰ decays using vector meson dom inance, chiral bops obtained using unitarized chiral perturbation

theory, and ! mixing. They obtained the result B (! ! 0 0) = (4:7 0:9) 10 5 for this branching ratio. These theoretical results are still seriously less than the latest experimental result B (! ! 0 0) = (6:6 $^{+1:4}_{0:8}$ 0:6) 10 5 . Therefore, the possibility of additional contributions to the mechanism of ! ! 0 0 decay should be investigated.

One such additional contribution to the !! ⁰⁰⁰ decay may be provided by the amplitude involving scalar-isoscalar -m eson as an interm ediate state. The existence of the controvertial -m eson now seems to be established by the Ferm ilab (E 791) Collaboration in their observation of the D + ! + ! decay channel in which -m eson is seen as a clear dom inant peak with $M = (438 \ 31) M eV$, and $= (338 \ 48) M eV$ [11], where statistical and system atic errors are added in quadrature [12]. Two of present authors in a previous work [13], calculated the decay rate for the decay !! ⁰⁰ by considering -pole vector m eson dom inance am plitude as well as -pole am plitude in a phenom enological approach. By employing then the available experimental value for this branching ratio B (! ! 0) = $(72 \ 25) \ 10^{5} \ [2]$ which is somewhat less accurate than the present new value [1], they obtained for the coupling constant g the values $q_1 = 0.13$ and $q_1 =$ 027. They observed that -m eson interm ediate state am plitude m akes an im portant contribution by itself and by its interference with the VMD amplitude. The same authors later estimated the coupling constant q by studying ! -vertex in the light cone QCD sum rules method [14], and the value $jq_1 \neq (0.72 \quad 0.08)$ was deduced for this coupling constant. A liev et al. [15] also used light cone QCD sum rules techniques to calculate the coupling constant g, and they obtained the value $g = (22 \ 02)$ from which by using SU (3)-symmetry it follows that the coupling constant q_1 should have the value $q_1 = 0.73$. Thus, there seem s to be a serious discrepancy between the values obtained for the coupling constant g using 0 0 light cone QCD sum rules method and the phenomenological analysis of the !! decay.

Therefore, in the present work, we reconsider the $! ! ^{0 0}$ decay in a phenom enological fram ework in order to the assess the role of -m eson in the mechanism of $! ! ^{0 0}$ decay and to recalculate the coupling constant $g_!$ utilizing the latest experimental value of the branching ratio $! ! ^{0 0}$. For this purpose, we calculate the decay rate for the decay $! ! ^{0 0}$ by considering -pole vector meson dom in ance amplitude, chiral loop amplitude, -pole amplitude and we also include the elects of ! mixing which was not taken into account in the previous analysis [13].

In order to calculate the e ects of the ! mixing in the !! ⁰ ⁰ decay we need an amplitude characterizing the contribution of -m eson to the ⁰ ! ⁰ ⁰ decay. In a previous work, two of the present authors [16] calculated the branching ratio B (⁰ ! ⁺) in a phenom enological fram ework using pion brem sstrahlung amplitude and -m eson pole amplitude, and they determined the coupling constant g by using the experimental value of the branching ratio B (⁰ ! ⁺). In a following work, these authors [17] calculated the branching ratio B (⁰ ! ⁰ ⁰) of the ⁰ ! ⁰ ⁰ decay using the value of the coupling constant g they thus obtained again in a phenom enological approach in which the contribution of -m eson, ! -m eson intermediate states and of the pion-boops are considered. However, the branching ratio B (⁰ ! ⁰ ⁰) obtained this way was much larger than the experimental value. This unrealistic result was due to the constant ⁰ ! amplitude employed and consequently the large coupling constant g that was deduced using the experimental branching ratio of the ⁰ ! ⁺ decay. Therefore, it may be concluded that it is not realistic to include -m eson in the mechanism of radiative 0 -m eson decays as an intermediate pole state. On the other hand, the V ! PP⁰ decays were also studied by M arco et al. [18] in the fram ework of chiral perturbation theory. They used the techniques of chiral unitary theory [19], and by a unitary resummation of the pion loops through the Bethe-Salpeter equation they obtained the decay rates for various decays. They furthermore noted that their result for 0 ! 0 0 decay could be interpreted as resulting from the 0 ! () ! 0 0 mechanism. Thus, it seems that a natural way to include the e ects of -m eson in the mechanism of radiative 0 -m eson decays is to assume that -m eson couples to 0 -m eson through the pion-loop.

O ur phenom enological approach is based on the Feynm an diagram s shown in Fig. 1 for ! ! 0 0 decay and in Fig. 2 for ! 0 0 decay. The direct terms shown in the diagram s in Fig. 1 b and in Fig. 2 b, c are required to establish the gauge invariance. The interaction term for two vector mesons and one pseudoscalar meson is given by the Wess-Zum ino anomaly term of the chiral Lagrangian [20], we therefore describe the ! -vertex by the elective Lagrangian

$$L_{i}^{eff} = g_{i} \qquad 0 ! 0 \sim \gamma ; \qquad (1)$$

which also conventionally de nes the coupling constant g_1 . This coupling constant was determined by A chasov et al. [21] through an experimental analysis as $g_1 = (14.4 \ 0.2) \ GeV^{-1}$, who assumed that !! 3 decay proceeds with the intermediate state as !! () ! and they used the experimental value of the !! 3 width to deduce the coupling constant g_1 . Similarly we describe the V -vertices where V = ;! with the experimental agrangian

$$L_V^{eff} = g_V \qquad (0 V (0 A) :$$
 (2)

We then use the experimental partial widths of the radiative V ! decays [8] to deduce the coupling constants g_1 and g_2 . This way for the coupling constants g_1 and g_2 we obtain the values $g_1 = (0.706 \ 0.021) \text{ GeV}^{-1}$ and $g_2 = (0.274 \ 0.035) \text{ GeV}^{-1}$. The -vertex is described by the elective Lagrangian

$$L^{eff} = g \sim (0 \sim ~);$$
 (3)

and the experimental decay width of the decay ! [8] then yields the value g = (6:03 0:02) for the coupling constant g . We describe the -vertex by the elective Lagrangian

$$L^{\text{eff}} = \frac{1}{2}g \quad M \quad \sim \quad \sim \quad : \tag{4}$$

The experimental values for M and M = (483 31) MeV and = (338 48) MeV, where statistical and system atic errors are added in quadrature [11,12] then results in the strong coupling constant $g = (5:3 \ 0:55)$. The elective Lagrangians L^{eff} and L^{eff} are obtained from an extension of the model where the isovector is included through a Yang-M ills local gauge theory based on isospin with the vector meson mass generated through the Higgs mechanism [22]. In order to describe the ⁴-vertex we again consider the

-m odel with spontaneous symmetry breaking [23] and we describe the 4-vertex by the ective Lagrangian

$$L^{eff} = -\frac{1}{4} (\sim \sim^2) ; \qquad (5)$$

where the coupling constant is given as $= \frac{g^2_{NN}}{2} \frac{M^2 M^2}{M_N^2}$ and we use $\frac{g^2_{NN}}{4} = 14$. We note that this elective interaction results in only isospin I=0 amplitudes. The small I=2 amplitudes were also neglected in previous calculations within the framework of chiral unitary theory [18]. The ! -vertex is described by the elective Lagrangian

$$L_{!}^{eff} = \frac{e}{M_{!}}g_{!} @ ! (@ A @ A) ;$$
 (6)

which also de nes the coupling constant $g_!$.

In our calculation of the invariant amplitude, we make the replacement $q^2 M^2 ! q^2 M^2 + iM$ in -meson and -meson propagators. We use for -meson the momentum dependent width that follows from Eq. 4

$$(q^{2}) = \frac{M^{2} u^{u}}{q^{2}} \frac{\overline{q^{2} 4M^{2}}}{M^{2} 4M^{2}} (q^{2} 4M^{2}) ; \qquad (7)$$

and for -m eson we use the following momentum dependent width as conventionally adopted [9]

$$(q^{2}) = \frac{M}{p q^{2}} \frac{q^{2} 4M^{2}}{M^{2} 4M^{2}} (q^{2} 4M^{2}) :$$
(8)

Loop integrals similar to the ones appearing in Figs. 1 and 2 were evaluated by Lucio and Pestiau [24] using dimensional regularization. We use their results and, for example, we express the contribution of the pion-loop amplitude corresponding to 0 ! (⁺)! 0 reaction in Fig. 2 b as

$$M = \frac{eg}{2^{2}M^{2}}I(a;b)[(p k)(u) (p)(k u)];$$
(9)

where $a = M^2 = M^2$, $b = (p k)^2 = M^2$, p(u) and k() being the momentum (polarization vector) of -m eson and photon, respectively. A similar amplitude corresponding to 0 ! (⁺) ! $^{0 0}$ reaction can also be written. The function I(a,b) is given as

$$I(a;b) = \frac{1}{2(a \ b)} \quad \frac{2}{(a \ b)^2} f \frac{1}{b} \quad f \frac{1}{a} + \frac{a}{(a \ b)^2} g \frac{1}{b} \quad g \frac{1}{a}$$
(10)

where

$$f(x) = \begin{cases} 8 & h & \arg(\frac{1}{2^{n}x})^{\frac{1}{2}}; x > \frac{1}{4} \\ h & \frac{1}{2^{n}x} & \frac{1}{2^{n}x}; x < \frac{1}{4} \\ \frac{1}{4} & \ln(\frac{+}{2}) & i ; x < \frac{1}{4} \\ g(x) = \begin{cases} 8 & (4x \ 1)^{\frac{1}{2}} \arcsin(\frac{1}{2^{n}x}); x < \frac{1}{4} \\ \frac{1}{2} & (1 \ 4x)^{\frac{1}{2}} & \ln(\frac{+}{2}) & i ; x < \frac{1}{4} \\ \frac{1}{2x} & 1 & (1 \ 4x)^{\frac{1}{2}} & 1 \end{cases}$$
(11)

A lthough the contribution of chiral kaon-loop diagram shown in Fig. 1 b to the decay rate of ! ! 0 0 decay is small, we also include the corresponding am plitude of this diagram in our calculation for completeness. However, since we lack any experimental information to describe the !K ⁺K -vertex and K ⁺K $-^{0}$ 0 am plitude, for the contribution of this diagram we use the am plitude given by B ram on et al. [5] derived using chiral perturbation theory. This may not be entirely consistent with the philosophy of our phenom enological approach, but since its contribution is shown to be small [5] we do not think that this way of including kaon-loop diagram into our calculation constitutes a serious inconsistency. M oreover, in Fig. 2 b in addition to pion-loop intermediate state there is also a contribution to 0 ! 0 0 decay com ing from K K intermediate state. However, as shown by B ram on et al. [5], these kaon-loop intermediate states give a contribution to 0 ! 0 0 decay which is 10³ times smaller than the contribution com ing from the charged-pion loops. Therefore, in our calculation we do not take the kaon-loop am plitude in 0 ! 0 decay into account. We describe the ! mixing by an elective Lagrangian of the form

$$L^{eff}_{!} = {}_{!} ! ; \qquad (12)$$

where ! and denote pure isospin eld combinations. The corresponding physical states can therefore be written as [9]

$$j > = j ; I = 1 > + j! ; I = 0 >$$

 $j! > = j! ; I = 0 > j ; I = 1 > ;$
(13)

where

$$= \frac{!}{M_{!}^{2} M^{2} + iM_{!}^{2} + iM_{!}^{2} + iM_{!}^{2}}$$
 (14)

O Connell et al. [9] determined $_{!}$ from ts to $e^+e_{!} + data as _{!} = (3800 \ 370) \ M eV^2$. Then, using the experimental values for M $_{v}$ and $_{v}$, the mixing parameter is obtained as = (0.006 + i0.036). Another e ect of ! mixing besides the mixing of the states is that it modi es the -propagator in diagram s in Fig. 1 a as

$$\frac{1}{D(s)} ! \frac{1}{D(s)} 1 + \frac{g_!}{g} \frac{!}{D(s)}$$
(15)

where D (s) = s M² + iM (s). The amplitude of the decay ! ! ^{0 0} can then be written as M = M₀ + M⁰ where M₀ includes the contributions coming from the diagram s shown in Fig. 1 for ! ! ^{0 0} and M⁰ represents the contributions of the diagram s in Fig. 2 for ⁰ ! ^{0 0}.

We calculate the invariant amplitude M (E, E_1) this way for the decay !! ^{0 0} from the corresponding Feynm an diagram s shown in Fig. 1 and 2 for the decays !! ^{0 0} and ⁰! ^{0 0}, respectively. The dimensional decay probability for an unpolarized !-m eson at rest is then given as

$$\frac{d}{dE \ dE_{1}} = \frac{1}{(2)^{3}} \frac{1}{8M_{!}} jM_{!} j^{2};$$
(16)

where E and E_1 are the photon and pion energies respectively. We perform an average over the spin states of the vector meson and a sum over the polarization states of the photon. The decay width is then obtained by integration

$$= \frac{1}{2} \int_{E_{min}}^{Z_{E_{max}}} dE_{1max} dE_{1} \frac{d}{dE_{1}} dE_{1}$$
(17)

where the factor $(\frac{1}{2})$ is included because of the 0 ⁰ in the nal state. The minimum photon energy is E $_{m \text{ in}:} = 0$ and the maximum photon energy is given as E $_{m \text{ ax}:} = (M_{!}^{2} + 4M_{!}^{2}) = 2M_{!} = 341 \text{ M eV}$. The maximum and minimum values for pion energy E₁ are given by

$$\frac{1}{2(2E M_{!} M_{!}^{2})} \begin{bmatrix} 2E^{2}M_{!} + 3E M_{!}^{2} & M_{!}^{3} \\ q \\ E \end{bmatrix} \begin{bmatrix} q \\ (2E M_{!} + M_{!}^{2})(2E M_{!} + M_{!}^{2} - 4M_{!}^{2}) \end{bmatrix};$$

The theoretical decay rate for $! ! ^{0 \ 0}$ decay that we calculate results in a quadric equation for the coupling constant $g_!$, and using the experimental value for this decay rate [1], we obtain the values $g_! = (0.11 \ 0.01)$ and $g_! = (0.21 \ 0.02)$ for the coupling constant $g_!$. These values are smaller than the values $g_! = 0.13$ and $g_! = 0.27$ that were obtained in the previous phenom enological analysis which did not include the e ects of ! mixing [12]. We may therefore conclude that ! mixing does make a reasonably substantial contribution to the !! $^{0 \ 0}$ decay amplitude when -m eson intermediate state is taken into account which then results in a reduced value for the coupling constant $g_!$.

The resulting ⁰ -invariant m ass distribution for the !! ⁰ ⁰ decay if we use the coupling constant $g_! = 0.11$ is plotted in Fig. 3 where we also indicate the contributions coming from the di erent am plitudes. The interference term between the di erent am plitudes is positive over the whole region. The contribution of the VM D am plitude calculated from the diagrams in Fig. 1 a does not change appreciably if we take into account the e ect of ! mixing by including the contribution coming from the diagrams in Fig. 2 a The situation changes som ewhat if we consider VM D and chiral bop am plitudes and ! mixing as well. However, the signi cant m odi cation is obtained when we include VM D, chiral bop, and -m eson interm ediate state am plitudes with ! mixing.

A lthough the shapes of the various curves are quite sin ilar, as it can also be seen the corresponding branching ratios are considerably di erent. If we use only the VM D amplitudes we obtain for the branching ratio B (! ! 0 0) the values B (! ! 0 0) = 3:96 10 5 and B (! ! 0 0) = 4:22 10 5 without and with the e ect of the ! mixing, respectively. These results are in agreement with the calculation of G uetta and Singer [6]. When we consider VM D amplitudes and chiral bop amplitudes, the resulting values for the branching ratio are B (! ! 0 0) = 3:98 10 5 and B (! ! 0 0) = 4:67 10 5 without and with the e ect of the ! mixing included, respectively. Again these calculated values are consistent with the previous results, in particular, with the results of B ram on et al. [5] and P alom ar et al. [10]. However, the main di erence with previous results arises when we consider the contribution of -m eson interm ediate state. Indeed, the branching ratio B (! ! 0 0) that we calculate using the full amplitude including the contributions of VM D, chiral bop, and -m eson interm ediate state diagram s which is B (! ! 0 0) = 7:29 10 5 is reduced to

the value B (! ! 0 0) = 6:6 10 5 when the e ect of the ! mixing is included. We thus observe that in this case the e ect of ! mixing on the amplitude of the ! ! 0 0 decay is reasonably pronounced and moreover the contribution of the -m eson interm ediate state is quite substantial. We may therefore conclude that -m eson interm ediate state and ! mixing should be included in the analysis of ! ! 0 0 decay in order to explain the latest experimental result [1].

In Fig. 4, we plot the 0 -invariant m ass distribution we obtain if we use the coupling constant $g_1 = 0.21$. In this case also the -m eson intermediate state amplitude m akes a very signi cant contribution, but the interference term resulting from the -m eson and VMD and chiral loop amplitudes is negative over some regions of the spectrum. Moreover, the overall shape is quite di erent from the previous case.

In our work, we consider a new approach to the mechanism of 0 ! 0 decay. We assume that the -m eson couples to $^{0}-m$ eson through the pion-loop and thus we neglect a -vertex. The assumed mechanism of 0! 0 0 decay is shown by the Feynman direct. diagram s in Fig. 2. We can therefore calculate the branching ratio of 0 ! 0 decay based on these Feynm an diagram s. This way we obtain for the branching ratio of 0 ! 0 decay the value B (0 ! 0) = (3.81 0.63) 10⁵ which is in a good agreement the latest experimental result B (0 ! 0 0) = (4 $1^{+1.0}_{0.9}$ 0.3) 10 5 [1]. Scalar -m eson e ects in radiative ⁰-m eson decays are studied in a recent work by two of the present authors in detail [25]. In that work, the standard ⁺ ! ^{0 0} am plitude of chiral perturbation theory is used in the loop diagram s, and the value B (0 ! 0) = (4.95 0.82) 10^{-5} is obtained for the branching ratio. If we use the same amplitude in the present work we then obtain the value B (! ! 0 0) = 6:12 10 5 using the full amplitude including the contributions of VMD, chiral bop, and -m eson interm ediate state diagram as well as the m ixing, which is not very di erent from B (!! 0) = 6:6 10 5 that is e ects of ! obtained employing the elective Lagrangian given in Eq. 5 to describe the 4-vertex.

An essential assumption of our work, therefore, is that there is no SU (3) vector mesonsigm a-gamma vertex. Thus, the ! -vertex cannot be related to the -vertex. The ! vertex that we use may be considered as representing the elective nal state interactions in the -channel. The small value of the coupling constant g_1 that we obtain leads to a change in the Born amplitude of the ! ! ⁰ ⁰ decay which is of the same of the magnitude, as it is typical of nal state interactions. As a matter of fact, Levy and Singer [26] in a study of the ! ! ⁰ ⁰ decay using dispersion-theoretical approach shown that nal state interactions resulting in a decay rate of the same order of magnitude as the one calculated from the Born term can be parameterized with the elective-pole approximation.

As a nal comment, we like to mention that our analysis suggests that the coupling constant g_1 has actually a much smaller value than obtained by light cone QCD sum rules calculations.

REFERENCES

- [1]M.N.Achasov et al, Phys. Lett. B 537 (2002) 201.
- [2] D. Alde et al, Phys. Lett. B 340 (1994) 122.
- [3] P. Singer, Phys. Rev. 128 (1962) 2789.
- [4] A. Bramon, A. Grau and G. Pancheri, Phys. Lett. B 283 (1992) 416.
- [5] A. Bramon, A. Grau and G. Pancheri, Phys. Lett. B 289 (1992) 97.
- [6] D.Guetta, P.Singer, Phys. Rev. D 63 (2001) 017502.
- [7] M.Gell-Mann, D.Sharp, W.G.Wagner, Phys. Rev. Lett. 8 (1962) 261.
- [8] Particle Data Group, D.E.Groom et al, Eur. Phys. J.C 15 (2000) 1.
- [9] H.B.O Connell, B.C. Pearce, A.W. Thomas, A.G.W illiams, Prog. Nucl. Part. Phys. 39 (1997) 201.
- [10] J.E. Palom ar, S.Hirenzaki, E.O set, hep-ph/0111308.
- [11] E 791 collaboration, E.M. A itala et al., Phys. Rev. Lett. 86 (2001) 770.
- [12] C.Dib, R.Rosenfeld, hep-ph/0006145.
- [13] A.Gokalp and O.Yilm az, Phys. Lett. B 494 (2000) 69.
- [14] A.Gokalp and O.Y im az, J.Phys.G: Nucl. Part. Phys. 28 (2002) 1287.
- [15] T. Aliev, A. Ozpineci, M. Savci, hep-ph/0109050.
- [16] A.Gokalp and O.Yilm az, Phys. Rev.D 62 (2000) 093018.
- [17] A.Gokalp and O.Yilm az, Phys. Lett. B 508 (2001) 25.
- [18] E.Marco, S.Hirenzaki, E.O set and H. Toki, Phys. Lett. B 470 (1999) 20.
- [19] J.A.Oller, E.Oset and J.R. Pelaez, Phys. Rev. Lett. 80 (1998) 3482.
- [20] J.Wess, B.Zumino, Phys. Lett. B 37 (1971) 65.
- [21] M. N. A chasov et al, Nucl. Phys. B 569 (2000) 158.
- [22] B.D. Serot and J.D. Walecka, Acta Phys. PolB 23 (1992) 655.
- [23] M.A.Nowak, M.Rho and IZahed, Chiral Nuclear Dynamics, W orld Scientic 1996.
- [24] J. Lucio and J. Pestiau, Phys. Rev. D 42 (1990) 3253; D 43 (1991) 2446.
- [25] A.Gokalp, S.Solm az and O.Yilm az, hep-ph/0302129.
- [26] N. Levy and P. Singer, Phys. Rev. D 3 (1971) 2134.

FIGURES

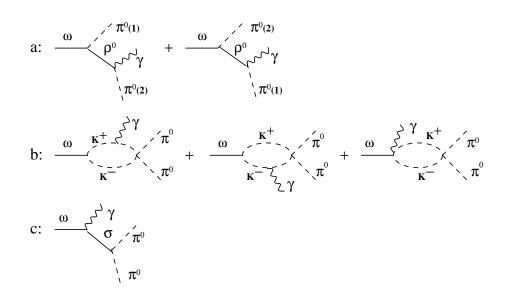


FIG.1. Feynm an diagram s for the decay ! ! $^{\rm 0}$ $^{\rm 0}$

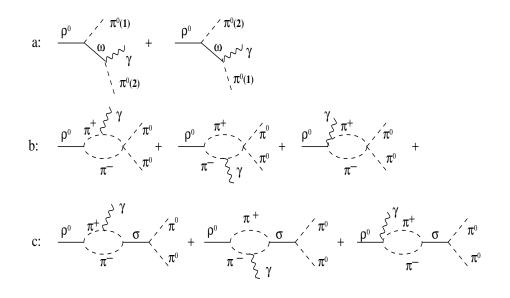


FIG.2. Feynm an diagram s for the decay $\ ^{0}$! $\ ^{0}$ 0 $\ ^{0}$.

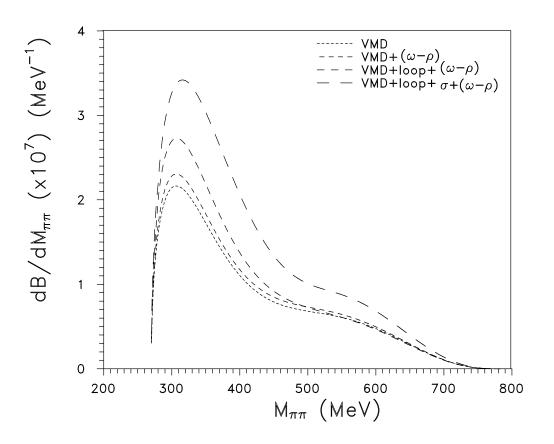


FIG.3. The 0 invariant mass spectrum of the decay ! ! 0 for $g_! = 0.11$. The separate contributions resulting from the amplitudes of VMD; VMD and ! mixing; VMD, chiral bop, ! mixing; VMD, chiral bop, -m eson intermediate state, ! mixing are shown.

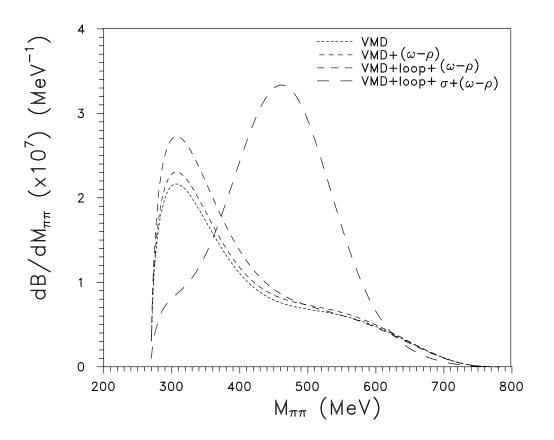


FIG.4. The 0 0 invariant mass spectrum of the decay ! ! 0 0 for $g_{!} = 0.21$. The separate contributions resulting from the amplitudes of VMD; VMD and ! mixing; VMD, chiral loop, ! mixing; VMD, chiral loop, -m eson intermediate state, ! mixing are shown.