P recision prediction of gauge couplings and the pro le of a string theory.

Dum itru M .G hilencea^{a;b} and G raham G .R oss^a

^aD epartm ent of P hysics, T heoretical P hysics, U niversity of O xford 1 K eble R cad, O xford O X 1 3N P, U nited K ingdom

> ^bP hysikalisches Institut der Universitat Bonn, Nussallæ 12, 53115 Bonn, Germany

Abstract

We estimate the signi cance of the prediction for the gauge couplings in the MSSM with an underlying unication. The correlation between the couplings covers only (0.2-2)% of the a priori reasonable region of the parameter space, while the prediction for \sin^2 w is accurate to 1.3%. Given that agreement with experiment to such precision is unlikely to be fortuitous, we discuss the prole of a string theory capable of preserving this level of accuracy. We argue that models with a low scale of unication are strongly constrained, requiring the compactication scale of new space dimensions in which states transforming under the Standard Model propagate to be very close to the string cut-o scale. As a result no new space dimensions can be larger than 10^{-14} fm :

1 Introduction

The unication of gauge couplings is one of the few believable precision predictions coming from physics beyond the Standard M odel. In the M inim al Supersymmetric Standard M odel the radiative corrections to the gauge couplings com ing from the states of the M SSM causes the SU (3), SU (2) and U (1) gauge couplings to become very nearly equal at the scale (1 3): 10^{16} G eV, provided one adopts the SU (5) normalisation of the U (1) factor. It is usual to use gauge unication to predict the value of the strong coupling given the weak and electrom agnetic couplings. Doing this one nds $_{3}$ (M $_{z}$) = 0.01 to be compared with the experimental value $[1]_{3}$ (M_Z) = 0.118 0:126 0:002. However, the gauge uni cation prediction is really much more precise than this comparison suggests. In the M SSM the precision is limited by threshold e ects associated with the masses of the supersymmetry partners of Standard M odel states a exting the prediction for $_{3}$ (M $_{z}$). In Section 2 we discuss these corrections and demonstrate that, expressed as a correlation between the gauge couplings, the prediction covers only (0.2-2)% of the overall (perturbative) parameter space. Moreover the prediction for \sin^2 w is m uch m ore precise than for $_3$, being accurate to 1:3%. The fact that experiment and theory agree to this precision seems to us unlikely to be just a happy accident. It is largely due to this circum stantial evidence for uni cation and the fact that supersymm etry is needed to solve the mass hierarchy problem that there has been so much interest in supersymmetric models and in compactication schemes that preserve a stage of low energy supersymmetry. For the same reason it is of interest to dem and that the physics beyond the M SSM should not spoil the prediction.

There are inevitably further threshold corrections coming from new states lying at and above the uni cation scale. In the case of G rand U ni cation the states include the heavy gauge bosons and Higgs bosons needed to make up complete GUT multiplets. The threshold corrections associated with these states have been extensively discussed in the context of G rand Unication [2] and the condition that the gauge uni cation relations should not be signi cantly a ected requires there should be no substantial splitting between the heavy Higgs and gauge boson states. Provided the ratio between these masses is less than a factor of 10 the precision is essentially unchanged in minimal GUT schemes, although the requirem ent of near equality of Higgs and gauge boson masses becomes much stronger for the case of non-m in in al Higgs sectors responsible for breaking the GUT. W hile at one loop order the uni cation scale is well de ned in a SUSY GUT, at two bop order the scale of uni cation is not so easy to de ne. We discuss this point in Section 4 and show that it is necessary to regulate the theory to determ ine these two loop corrections. In a string theory this regularisation introduces new threshold corrections (associated with the canonical normalisation of the Kahler term for matter elds¹) and a sensitivity to the string (cut-o) scale. As a result there are new contributions to the gauge couplings in G rand Uni ed theories proportional to $\ln M_{s} = M_{GUT}$) with the string scale, M_{s} providing the cut-o scale, which are not usually included in GUT calculations.

In the case of compacti ed string theories (with or without G rand Unication below the string scale) the threshold corrections can be much larger if the compacti cation scale is (signi cantly) di erent from the string scale. Thism ay be understood (in the elective low energy eld theory) as due to K aluza K lein states associated with gauge non singlets propagating in the extra dimensions and with m assup to the string scale [4] which contribute to the running of the gauge couplings. For low compacti cation scales the number of such states is very large leading to very large threshold corrections generating power-like gauge coupling running and signi cant threshold sensitivity of the predictions [5]. String calculations of the threshold elects for the weakly coupled heterotic string have been performed by several groups (for a review of the topic and references see [6]). The regularisation of the elective eld

¹Additional corrections due to the rescaling of the metric (super-W eylanom aly) exist, with similar implications β].

theory is provided at the (heterotic) string level by the geom etry of the string². In type Im odels with com pact $\in-brane"$ dimensions [7] one may have a similar (power-like) behaviour due to the associated K aluza K lein states. Finally, power-like behaviourm ay also be present in type Im odels with an isotropic com pactication. The string thresholds have been computed in [8] and (string) regularisation is again provided by the geometry of the string³. As we shall discuss in Section 3 the expectation is that all these corrections will spoil the M SSM prediction and im ply the compactication scale(s) should be very close or equal to the string scale. One important implication of this is that one cannot appeal to non-standard power law " running to lower the unication scale and one is left only with high scale unication.

The need for a high unication (and string) scale is broadly in agreem ent with the expectation in the heterotic string. However in the weakly coupled case there is a residual discrepancy of approxim ately a factor of 20 between the gauge uni cation scale found in M SSM uni cation and the string prediction. Further the requirem ent that the compacti cation scale should also be close to the string scale apparently prevents large threshold e ects from coming to the rescue. However, as we discuss in Section 32, in cases of string thresholds with a W ilson line background, it is possible for large W ilson line e ects to lower the uni cation scale to that of the M SSM while keeping the compacti cation scale close to the string scale. Thus the weakly coupled heterotic string with W ilson line background provides an example of a string model which can preserve the MSSM precision prediction and have an acceptable scale of unication. Another possibility is that the string theory has a stage of G rand Unication below the compactication scale allowing for a gauge unication scale below the compacti cation scale. As we discuss in Section 4, even in this case, it is necessary that the compacti cation scale should be close to the string cut-o scale due to the need to keep two-loop corrections under control. An alternative resolution of the discrepancy is that gravity can propagate in m ore dimensions than matter and gauge states, changing the string prediction for the uni cation scale. The original idea for this came from the strongly coupled heterotic string in which the gauge uni cation scale is lowered through the appearance of an 11th dimension [9]. Even in this case the compactication scale of the other compactied dimensions cannot be far from the string scale. Our conclusions are presented in Section 5 where we present a prole of a compactiled string theory capable of satisfying all the constraints needed to preserve the accuracy of the predictions for gauge couplings.

2 Precision gauge uni cation in the M SSM

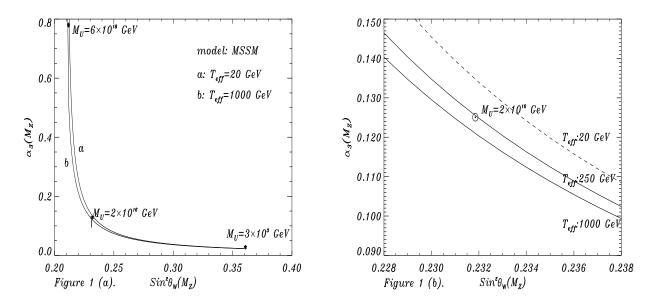
In the M SSM the prediction of the gauge couplings follows from the GUT or string relation at the uni cation scale corrected by the renorm alisation group determ ination of radiative corrections involving the M SSM states. By combining the standard m odel gauge couplings one may elim inate the one-loop dependence on the uni cation scale and the value of the uni ed coupling to obtain a relation which depends only on the threshold e ects associated with the unknown m asses of the supersymmetric states.

$${}_{3}{}^{1}(M_{Z}) = \frac{15}{7}\sin^{2}_{W}(M_{Z}) - \frac{3}{7} = {}_{em}{}^{1}(M_{Z}) + \frac{1}{2}\frac{19}{14}\ln\frac{T_{eff}}{M_{Z}} + (two loop)$$
(1)

Note that the leading dependence on the SUSY thresholds comes from T_{eff} , an elective supersymmetric scale, while two loop corrections, which have a milder dependence on the scale, through (gauge and matter) wavefunction renormalisation $\ln Z$ in $_i$ (scale) can be ignored to a rst approximation. In

² i.e. the world-sheet torus, [4]

³via cancellation of the quadratic term s between the annulus and M oebius strip contributions, [8].



Figures 1 (a) and (b). Plots of $_{3}$ (M $_{Z}$) versus sin² $_{W}$ calculated in the M SSM for two values of the effective supersymmetric threshold, $T_{eff} = 20 \text{ GeV}$ and $T_{eff} = 1000 \text{ GeV}$. The limits correspond to requiring $_{3}$ (M $_{Z}$) remains in the perturbative domain and unication occurring above the supersymmetry threshold. The area between the two curves provides a measure of the predictivity of the theory. The experimental range of values is also shown.

term s of the individual SUSY masses T_{eff} is given by [10]

$$T_{eff} = m_{ff} - \frac{m_{ff}}{m_{g}} - \frac{\frac{28}{19}}{m_{g}} - \frac{m_{H}}{m_{H}} - \frac{\frac{3}{19}}{m_{ff}} - \frac{m_{ff}}{m_{ff}} - \frac{\frac{4}{19}}{m_{ff}} - \frac{m_{ff}}{m_{ff}} - \frac{\frac{9}{19}}{m_{ff}}$$
(2)

provided the particles have m ass above M_Z: The precision of the relation, eq.(1), between Standard M odel couplings is limited by the dependence on T_{eff} . However the uncertainty in T_{eff} is limited by the fact that the supersymmetry masses are bounded from below because no supersymmetric states have been observed and from above by the requirement that supersymmetry solve the hierarchy problem. From eq.(1) we see the dependence on the squark, slepton and heavy H iggs masses is very small, the main sensitivity being to the H iggsino, W ino and gluino masses.

If all the supersym m etric partnerm asses are of O (1TeV) then so is T_{eff} . How ever in most schemes of supersymmetry breaking radiative corrections split the superpartners. In the case of gravity mediated supersymmetry breaking with the assumption of universal scalar and gaugino masses at the P lanck scale the relations between the masses in ply T_{eff} 'm $_{if}$ ($_2 (M_Z) = _3 (M_Z)$)² ' j=12;. For of order the weak scale T_{eff} is approximately 20 GeV. From this we see the uncertainty in the SUSY breaking mechanism corresponds to a wide range in T_{eff} . In what follows we shall take 20GeV < T_{eff} < 1TeV as a reasonable estimate of this uncertainty. Using this one may determine the uncertainty in the strong coupling for given values of the weak and electrom agnetic couplings using eq.(1). The result (including two-loop e ects) as a function of $_3$ and \sin^2_W is plotted in Figures 1(a) and 1(b)⁴.

The precision of the prediction is remarkable. A measure of this is given by the area between the two curves in Figure 1 (a). If one assumes that a random model not constrained by unication may

 $^{^4}$ Further constraints on this region, com ing from sm all ne-tuning of other observables of the M SSM [11] m ay further constrain the area of allowed values of $_3$ (M $_z$) vs. sin² $_w$.

give any value for $_3$ and sin² $_{\rm W}$ between 0 and 1 the relative precision is an impressive 0.002! Of course this estimate is sensitive to the measure chosen. Changing to $_3$ and sin $_{\rm W}$ makes very little di erence. Changing to $_3^{-1}$ and sin² $_{\rm W}$ (and restricting the possible range of $_3^{-1}$ to be $1 < _3^{-1} < 10$) increases the relative precision by a factor of 10. U sing this variation as an estimate of the uncertainty associated with the measure we conclude that a reasonable estimate for the precision of the prediction for the correlation between the Standard M odel couplings is in the range (0.2 2)% : O nem ay also use the result of eq(2) to predict one of the couplings given the other. How ever, as may be seen from F igure 1 (a), the prediction is not equally precise for each coupling. A quantitative estimate of the accuracy of the prediction for $_3$ (M $_Z$) or sin² $_{\rm W}$ (M $_Z$) may be obtained from eq.(1) by taking the derivative with respect to T_{eff} giving

$$_{3}^{1}$$
 (M_Z) F $_{3}$ + $\frac{15}{7}$ sin² w (M_Z) $_{em}^{1}$ (M_Z) F $_{w}$ $\frac{19}{28}$ + two loop (3)

where

$$F_{3} = \frac{d\ln\left(3M_{Z}\right)}{d\ln T_{eff}}; \quad F_{W} = \frac{d\ln\left(\sin^{2}W\right)}{d\ln T_{eff}}$$
(4)

The quantities F₃ and F_W give the fractional threshold sensitivity of ₃ and sin²_W to a change in $\ln T_{eff}$. From this we see that the unication prediction for sin²_W (M_Z) is more accurate than that for ₃ (M_Z) since, close to the experimental point, we have from eqs.(3) and (4)

$$\frac{F_{W}}{F_{3}} = \frac{1}{7:6}$$
(5)

Given that the error in $_3$ is 10% for a change in T_{eff} from 20 to 1000G eV we see from this equation that the corresponding error in \sin^2_W is 1:3%: Thus the prediction for \sin^2_W provides a more realistic measure of the precision of the unication prediction. An expansion of \sin^2_W (corresponding to $_3(M_z) = 0:119$) thus gives

$$\sin^2(_W (M_Z))' 0.2337 \quad 0.25(_3 (M_Z)) \quad 0.119) \quad 0.0015$$
 (6)

This e ect may be seen directly in Figure 1(a) since the curve is more steeply varying in the $_3$ direction than in the sin² $_{W}$ direction close to the experimental point. The optimal combination of $_3$ and sin² $_{W}$ with minimal uncertainty normal to the curve can be determined numerically but is relatively close to sin² $_{W}$: The fact that experiment and theory agree to this level of accuracy is impressive and is a major reason why so much attention has been paid to supersymmetric extensions of the Standard M odel.

3 High-scale threshold sensitivity of the unication prediction

G iven this impressive accuracy it is clearly of interest to determ ine the e ect on this prediction com - ing from threshold e ects at the uni cation scale in realistic string theories. Our hope is that the requirem ent that the precision should not be signi cantly degraded will give us inform ation about the underlying string theory. The value of the gauge couplings at M $_{\rm Z}$ is of the form

$${}_{i}{}^{1} (M_{Z}) = {}_{i} + {}^{1} () + \frac{\overline{b}_{i}}{2} (; {}_{0}) + \frac{b_{i}}{2} \ln \frac{1}{M_{Z}} + \frac{3T_{i}(G)}{2} \ln \frac{()}{i(M_{Z})} {}^{1=3} X \frac{T_{i}(R)}{2} \ln Z (; M_{Z})$$
(7)

where is the string threshold correction corresponding to the particular string theory considered (hereafter renam ed to ^H, ^I to stand for the weakly coupled heterotic and type I string cases respectively). The parameter is the uni cation scale, () is the uni ed coupling, ₀ is the mass of the heavy states, offen the compactication scale in string theories and Z and (()= (M_Z)) are the matter and gauge wavefunction renorm alisation coe cients respectively. In eq () there are additional e ects due to low energy supersymmetric thresholds $_i$ and $_i^5$ b_i = $3T_i(G) + T_i(R)$ are the one-loop beta function coe cients, while $\overline{b_i}$ depend on the particular compactication scheme – they are non-zero only for the N = 2 m assive SUSY states and vanish for the N = 4 spectrum.

In comparing the threshold e ects at the uni cation scale to the SUSY threshold e ects discussed above we will restrict ourselves to a measure of the sensitivity of the prediction to these scales for either the strong coupling or \sin^2_W while the other is maintained xed. In leading order we have from eq(7)

$$_{3}{}^{1}$$
 (M $_{Z}$) $\frac{15}{7}$ $\sin^{2}{}_{W} = \frac{1}{2}$ $\overline{b}_{2}\frac{b_{23}}{b_{12}} + \overline{b}_{2}\frac{b_{31}}{b_{12}} + \overline{b}_{3}$ (; $_{0}$) (8)

where $b_{ij} = b_i$ b_j , $b_l = 33=5$, $b_2 = 1$, $b_3 = 3$. The relative sensitivity of 3 (keeping sin² w xed) to changes in 0 and T_{eff} is, from eqs(9), (4) and (3), given by

$$R \qquad \frac{(\ln (_{3} (M_{Z})))}{(\ln (_{3} (M_{Z})))_{M SSM}} = \frac{d \ln _{3} (M_{Z})}{d \ln _{0}} F_{3}^{1} \qquad (9)$$

$$= \frac{14}{19} - \frac{5}{7}\overline{b}_1 - \frac{12}{7}\overline{b}_2 + \overline{b}_3 - \frac{d}{d(\ln_0)}$$
(10)

where we have assumed that the predicted value for $_{3}$ (M $_{Z}$) in the model considered is close to that of the M SSM ⁶. One obtains the same result for the relative threshold sensitivity if we compute the prediction for sin² $_{W}$ (M $_{Z}$) (with $_{3}$ (M $_{Z}$) xed) normalised to F $_{W}$. For this reason in our analysis of threshold sensitivity we will focus our attention only on the value of R.

It follows immediately from eq(9) that models involving only complete additional GUT representations (i.e. with $\overline{b}_i = b_i + n$) do not introduce any threshold sensitivity at one loop order. This will be the case if there is a G rand U ni cation below the compactication scale. It is also true if one can nd models for which $\overline{b}_i = b_i$ as has been suggested [12] to lower the uni cation scale by power law running. In both these cases, however, there will be significant threshold dependence at two loop order and we will discuss this separately in Section 4.

Returning to the one-bop threshold e ects of eq.(9), we will determ ine the sensitivity for the case of weakly coupled heterotic string with/without W ilson lines and type I/I^0 m odels to analyse their relative threshold sensitivity, R. In what follows , $_{\circ}$ stand for the string and com pactication scale respectively. To perform this analysis we use the explicit string com putations for the string thresholds, [13, 8, 18].

3.1 W eakly coupled heterotic m odels

We rst consider the case of the weakly coupled heterotic string with an N=2 sector (without W ilson lines present) in which six of the dimensions are compactiled on an orbifold, T⁶=G. In such models the spectrum splits into N=1, N=2 and N=4 sectors, the latter two associated with a T² T⁴ split

⁵ The de nition of T_{eff} eq.(2) in terms of i is $\ln T_{eff} = M_z = (28 = 19) (_1b_{23} = b_{12} + _2b_{31} = b_{12} + _3)$, with $b_{ij} = b_i = b_j$.

 $^{^{6}}$ For a model to be viable one must in stinstance predict the right value for $_{3}$ (M $_{z}$) and only after would the question of threshold sensitivity be relevant.

of the T⁶ torus. Due to the supersymmetric non-renormalisation theorem, the N = 4 sector does not contribute to the running of the holom orphic couplings. As we shall discuss in Section 4 even in the case of N = 4, two-loop corrections to the elective gauge couplings may introduce substantial threshold corrections. The N = 1 sector gives the usual running associated with light states but does not contain any moduli dependence. The latter comes entirely from the N = 2 sector. For the heterotic string all states are closed string states and at one loop the string world sheet has the topology of the torus T². For the case of a six-dimensional supersymmetric string vacuum compactified on a two torus T² the string corrections take the form [14, 13]. Here T _ R₁R₂ and U _ R₁=R₂ where T, U are moduli and R₁, R₂ are the radii associated with T²: We consider the case of a two torus T² with T = iT₂ (the subscript 2 denotes the imaginary part) and U = iU₂. Making the dimensions explicit T₂ should be replaced by T₂ ! T₂^o=(2⁰) 2R²=(2⁰). Performing a summation over momentum and winding modes and integrating over the fundamental dom ain of the torus gives the following result for ^H [13]

$${}^{H} = \frac{1}{2} \ln \frac{8 e^{1}}{3 3} U_{2} T_{2} j (i U_{2}) j j (i T_{2}) j$$
(11)

$$= \frac{1}{2}\ln \left(\frac{4}{2} \right) (1) \frac{4}{3} \frac{M_{s}}{0} \frac{2}{2e^{1}} \frac{13}{2e^{1}} \frac{M_{s}}{0} \frac{2^{\# 4}}{i}$$
(12)

with the choice $U_2 = 1$ in the last equation. M_s is the string scale, $_{0}$ 1=R, (x) is the D edekind eta function and we have replaced 0 in term s⁷ of M_s. For large⁸ T₂ the eta function is dom inated by the leading exponential and so one nds the power law behaviour / T₂ / R² which has a straightforw and interpretation as being due to the decom pactication associated with T²: This contribution is basically due to the tower of K aluza K lein states below the string scale and can be understood at the elective eld theory level [4] whose result is regularised by the string world-sheet [4]. The presence of power-like running, although taking place over a very small region of energy range⁹, can signi cantly a ect the sensitivity of the unication prediction for $_{3}$ (M_z) with respect to changes of the compactication scale (which, being determined by a moduli vev, is not xed perturbatively and hence is not presently known). To demonstrate this explicitly, consider the variation of the threshold ^H with respect to T₂

$$\frac{H}{\ln T_2} = \frac{1}{2} + 4 \frac{d \ln j (iT_2) j}{d (\ln T_2)}$$
(13)

This gives the following relative threshold sensitivity (eq.(9)) with respect to the compactication scale $_0 (x _{0}=M_{s})$

$$R = \frac{14}{19} + \frac{5}{7} \overline{b_1} + \frac{12}{7} \overline{b_2} + \overline{b_3} + \frac{1}{2x} \frac{d}{dx} \ln i x^2$$
(14)

where $= 3^{p} \overline{3} e^{E^{-1}}=2$. In Figure 2 we plot the second factor in curly brackets (which is equal to $^{H} = (\ln x)^{10}$. To understand the importance of H and the implications it has for the threshold sensitivity of $_{3} (M_{z})$, we note that H plays a central role in the attempts to bridge the well-known \gap" (of a factor of 20) [12, 6] between the heterotic string scale and the M SSM unication scale.

⁷>From [14] M_s = $2e^{(1 + p)^2} = 3^{-3+4} = \frac{p}{2} = \frac{1}{2} + \frac{1}{$

⁸N ote that $T_2 = 5.5 (M_s R)^2$ in $\overline{D R}$ scheme, so one can easily have $T_2 = 20$ while R is still close to the string length scale, to preserve the weakly coupled regime of the heterotic string. In this section \large" R corresponds to values of T_2 in the above range.

⁹This takes place essentially between the compactication and the string scale [4]

¹⁰This situation is som ewhat similar to other (e ective) models [5] where it has been shown that power-like running brings in a signi cant am ount of threshold sensitivity.

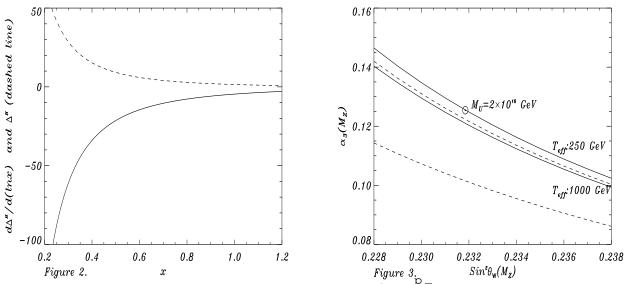


Figure 2. The values of the derivative d^H =d(ln₀) = 1 $2x \ln_x^0$ i3^F 3 e^E ¹=(2x²) and that of ^H for x close to 1. Figure 3. The values of ₃ (M_Z) for the model with gauge bosons in the N = 2 sector with a change of x from 1 to 1/2, leading to an area (between dashed lines) of values available to ₃ (M_Z) larger by a factor of 5 compared to the M SSM case (continuous lines).

It has been found (for a review see [6]) that for generic examples (Z₈ orbifold) this condition requires

8:5 [6, 16] which in turn requires moduli of considerable size, T_2 18:7 corresponding to a small value of x 0.53^{11} . As may be seen from Figure 2 this leads to an even larger value for jt ^H =d (ln x) j and an enhanced relative threshold sensitivity. For the Z₈ orbifold [17], we nd (using $\overline{b}_a = (9=2; 5=2; 3=2))$ R = 5:9 for x 0:53. Since R gives the relative sensitivity of the gauge coupling predictions to the N = 2 threshold and the SU SY threshold we see that even for x = 0.5 the precision of the gauge coupling prediction is substantially reduced. The requirement that this precision should not be lost constrains x 1 (i.e. $_0 = M_{\text{string}}$). However this fails to \bridge the gap".

This example clearly illustrates the general problem that weakly coupled heterotic string models have to reconcile two conjecting constraints, namely the need for a large ^H to solve the scale m ism atches between the MSSM unication scale and the heterotic string scale and the need for a small derivative of ^H to avoid a large threshold sensitivity of the gauge couplings. The latter constraint is introduced by the power-law dependence¹² of the thresholds on the compactication scale, and even though such running takes place over a small energy range it still gives signicant elects. The problem can be avoided if x 1, corresponding to the compactication scale being very close to the string scale. On the other hand the form er constraint seems to require a small value for x: As we shall discuss this conclusion may be evaded in theories with W ilson line breaking.

These conclusions apply to string theories with an N = 2 sector. It is possible to construct string theories in which this sector is absent in which case there is no signi cant one-loop sensitivity of the uni cation prediction for the gauge couplings to changes of the high scale/m oduli elds. The downside is that then one does not have the large ^H needed to \close the gap". Even if this problem is solved in another way the N = 4 sector necessarily present introduces strong threshold dependence at two

¹¹ This values for T₂ can still be on the edge of the weakly coupled regime of the 10D heterotic string as its coupling is equal to = $(a_i R e T_i = R e S)^{1-2}$

¹² This is due alm ost entirely to the presence of the towers of K aluza-K lein m odes rather than to winding m odes, [4].

bop order which provides alm ost as restrictive a bound on the com pactication scale. We shall discuss this further in Section 4.

3.2 W eakly coupled heterotic models with W ilson lines.

In the case that there are W ilson lines characterised by the m oduli B the m asses of the heavy states contributing to the RG ow of the gauge couplings become B-dependent. For this class of m odels the string calculation of the threshold contribution to the gauge couplings was computed in [18]. The presence of the W ilson lines may orm ay not break the sym m etry group. In the latter case the threshold corrections do not seem to be large enough [16, 6] to account for the energy gap between the M SSM uni cation scale and that of the weakly coupled heterotic string. The case when W ilson lines break the sym m etry group close to that of the standard m odel [19]. W e w ill consider only the class of m odels w ith (0,2) com pacti cations which have the additional advantage of avoiding the doublet-triplet splitting problem . For the case of the Z_8 orbifold the threshold contribution is then [18] (see also [6])

$${}^{H} = \frac{1}{20} \ln^{4} Y^{10} \frac{1}{128} {}^{Y^{10}}_{k=1} {}^{k} () {}^{5}$$
(15)

with $_{k}$ the ten even, genus two theta functions. As has been shown in [6, 15, 16], in this case one can obtain a large value of the threshold $^{\rm H}$ which may help solve the m ism atch between the M SSM uni cation scale and that of the heterotic string theory, without the need of large m oduli. For example one obtains¹³, $^{\rm H}$ 8:5 for $T_2 = U_2 = 4:5$ and B = 1=2. The derivative of $^{\rm H}$ with respect to T_2 can easily be taken by using the expansion of (15) [18] up to O (B⁴), to give

$$\frac{H}{\ln T_2} = \frac{1}{2} \left(\frac{4U_2T_2}{4U_2T_2} + \frac{24}{5} \frac{d \ln j (iT_2)j}{d \ln T_2} + \frac{12}{5} \frac{B^2 T_2 d_{T_2}^2 \ln^2 (iT_2) d_{U_2} \ln^2 (iU_2)}{16B^2 d_{T_2} \ln^2 (iT_2) d_{U_2} \ln^2 (iU_2)} \right)$$
(16)

$$\frac{1}{2} 1 + \frac{24}{5} \frac{d \ln j (iT_2) j}{d \ln T_2}$$
(17)

where d_{T_2} stands for a derivative with respect to T_2 and where the approximation used above holds for the particular point in the moduli space giving the right size of the threshold ^H. One may observe that this expression is very close to that of (13), with the difference that one has smaller moduli than in the case without W ilson lines present. For the Z_8 orbifold at the point in moduli space given above we obtain R = 1.50 which is lower than in the case without W ilson lines by a factor of 4 for the same value of the threshold ^H.

The overall conclusion one may draw from this example is that the W ilson line background can give a threshold H which is large enough to obtain the correct uni cation scale with the additional bene t that its derivative with respect to T_2 is not signi cantly a ected, leading to a signi cantly lower threshold sensitivity than in the other cases without W ilson lines. Such m odels can preserve the precision prediction for gauge coupling and give good agreem ent between the string uni cation scale and the M SSM value.

3.3 Type I/I^0 m odels with a N = 2 sector.

In this case the corrections to the gauge couplings come from the N = 1 (m assless) sector and from the N = 2 m assive winding (Type I⁰) sector. The massive N = 2 threshold corrections to $_{i}^{1}$ at the string

 $^{^{13}}$ with our norm alisation for I

scale M_I were computed in [8] giving

$$^{I} = \frac{1}{2} X_{k} \overline{b}_{i;k} \ln P \overline{G}_{k} \operatorname{Im} U_{k} M_{I}^{2} j (U_{k}) j^{4}$$
(18)

Here G_k is the metric on the torus¹⁴ T^k, and ${}^p \overline{G_1} = R_1 R_2$ (for a rectangular torus). The behaviour of the thresholds when Im U = $R_1=R_2$ is of order one is logarithmic, a ln (R_1R_2) and when Im U = $R_1=R_2$ 1 it is power-like, a $R_1=R_2$.

The interest in this class of models was initially due to the observation that, in contrast to the heterotic case, the ^I's have logarithm ic running which, even for a low string scale, may continue up to the P lanck scale [21] (m ore precisely up to the rst winding mode close to this scale). Despite the absence of power-like terms in (18), such models still have ne-tuning problem s and this has been extensively discussed in [20]. The origin of the ne tuning is the di culty in keeping light the closed string state with vacuum quantum numbers (dual to the rst winding mode) which provides the cut-o for the gauge coupling running. Its mass is M $_{\rm I}^2$ =M $_{\rm P}$ and to obtain running to the M SSM gauge unit cation scale M $_{\rm I}$ should be large (> 10¹⁰ G eV).

In the following we will determ ine the relative precision factor R, induced by the structure of the thresholds (18), assuming that the linear combination of beta functions entering the de nition of R is of order O (1). The case this is not true is discussed in Section 4. The variation of the thresholds with respect to $r_{1;2} = M_{\rm I}R_{1;2}$ where $R_{1;2}$ are the compactication scale (s) gives the relative netuning measure

$$R' \frac{d^{I}}{d(\ln r_1)} = \frac{1}{2} 2 \frac{d}{d} \ln (i)$$
 (19)

10 for $n_1=r_2 < 1=20$ or $r_1=r_2 > 20$: Since this signi cantly where = $r_1 = r_2$. Quantitatively R degrades the precision we are led to the conclusion that an isotropic compacti cations are severely limited for reasonable values of the beta coe cients. M odels with large radii of com pacti cation are apparently still allowed as it is possible to have r_1 and r_2 very large while keeping = $r_1 = r_2$ 0 (1). However they su er from an even more severe problem in that the N = 2 beta functions have to be proportional to the N = 1 beta functions if the M SSM predictions are to be preserved [20]. We should stress that this sector does not correspond to K aluza K lein excitations of the Standard M odel states and so to obtain negative beta functions it is necessary that it involves a new massive gauge sector which also carries Standard M odel gauge quantum numbers. Even with this it is very di cult to construct a spectrum giving beta functions proportional to the Standard M odel beta functions because a N = 2copy of the M SSM representations gives a contribution to the beta functions which is not proportional to the N = 1 contribution [20]. Even more implausible is the possibility that two-loop corrections should be the same as in the MSSM. Thus in this case the good prediction of the MSSM must be viewed as a complete accident as the running above the string scale comes from a spectrum completely unrelated to that of the M SSM .

3.4 Type I/I^0 m odels w ithout a N = 2 sector

For models of this class we address a generic type I string inspired model [22] which shares some similarities with the MSSM because it only has logarithm ic running, but the spectrum of the light states and the hypercharge normalisation are different. Somewhat unexpectedly, we will show that logarithm ic RG evolution is not always a su cient condition for a low threshold sensitivity of $_{3}$ (M_Z) prediction. This is so because the de nition of R depends not only on the scale, but also on the

 $^{^{14}\}mbox{W}$ e consider in the following only compacti cation on a single torus, $\mbox{T}^{\,1}$.

beta function coe cients which in the model to discuss will play a more important role following the non-standard hypercharge norm alisation.

The model is derived from D = 4, N = 1 compact type IIB orientifolds with D_p branes and anti- D_p branes located at di erent points of the underlying orbifold [22]. It has gravity mediated supersym – metry breaking, full Standard M odel gauge group, has no N = 2 sector and the UV cut-o scale for the N = 1 sector is the string scale. The predictions of the model for the gauge couplings unication were discussed at one loop order in [22] and at two loop level in [20]. It involves logarithm ic unication at a low value of the string scale (10^{12} GeV). Here we address the issue of the relative sensitivity R of the prediction for $_{3} M_{Z}$) (or \sin^{2}_{W}) to the heavy thresholds compared to the SUSY thresholds. The reason a low unication scale is possible in such models is because the (string) unication relation between gauge couplings is not that given by SU (5) due to a di erent hypercharge norm alisation: To compensate for this it is necessary to extend the M SSM light spectrum to include ve further pairs of H iggs doublets (of mass m) and three vector-like right handed colour triplets (d+ d^c). When the latter have a mass equal to m as well, the full two loop RGE equations derived from (7) are given by [20]

$${}_{i}{}^{1}(M_{Z}) = {}_{i} + {}_{g}{}^{1} + \frac{b_{i}}{2}\ln\frac{M_{s}}{M_{Z}} + \frac{b_{i}}{2}\ln\frac{M_{s}}{m} + \frac{1}{4}\sum_{j=1}^{X^{3}}Y_{ij}\ln\frac{g}{j(m)} + \frac{1}{4}\sum_{j=1}^{X^{3}}\frac{b_{ij}}{b_{j}}\ln\frac{g}{j(M_{Z})}$$
(20)

where $Y_{ij} = b_j = (b_j b_j^0) (2b_j T_j (G)_{ij} b_j)$, with $T_j (G) = f0;2;3g_j; b_{ij}$ is the two loop beta function as in the MSSM but with 3=11 hypercharge norm alisation, $b_j = f11;1;$ 3g, (= 3=11), $b_j^0 = b_j + b_j$, with $b_j = f7;5;3g$ to account for the additional ve Higgs pairs and three pairs of right handed colour triplets.

The value of R is easily computed at one loop giving

$$R = \frac{14}{19} (2 \ b_1 \quad 3 \ b_2 + \ b_3) \quad 6 \tag{21}$$

where the de nition of R, (sim ilar to that of (9) with $_0 = m$, M_s xed) takes into account the di erent hypercharge norm alisation of the model. This value for R in plies a threshold sensitivity with respect to M_s=m signi cantly greater than that of the M SSM with respect to T_{eff}. This may also be seen in the full two loop analysis which is used in Figure 4 (a) and shows (at a global level) that a change of the ratio M_s=m by a factor of 4, to m atch the uncertainty¹⁵ in T_{eff}, gives a much larger variation than that found due to SU SY threshold uncertainty. The ratio of the two areas is 6: The problem is even worse if one relaxes the assumption of equal bare m asses for the ve Higgs pairs and colour triplets.

This example illustrates the problem s associated with any model which seeks to reduce the unication scale by going to a non-SU (5) norm alisation for the weak hypercharge. W hile the increased threshold sensitivity and the associated loss of precision in the prediction for gauge couplings is bad enough we think an even more signi cant indictment of the scheme is that such models require that the precision agreement of the MSSM unication prediction with experiment is just a celestial joke!

4 Two loop lim its on the compactication scale

So far we have discussed the one-loop threshold corrections coming from eq(7). We now turn to the case the linear combination

$$f(b_1; \overline{b}_1) = \overline{b}_1 \frac{b_{23}}{b_{12}} + \overline{b}_2 \frac{b_{31}}{b_{12}} + \overline{b}_3$$
(22)

 $^{^{15}\,\}mathrm{corresponding}$ to a change of $\mathrm{T}_{\mathrm{eff}}$ between 250 to 1000 GeV .

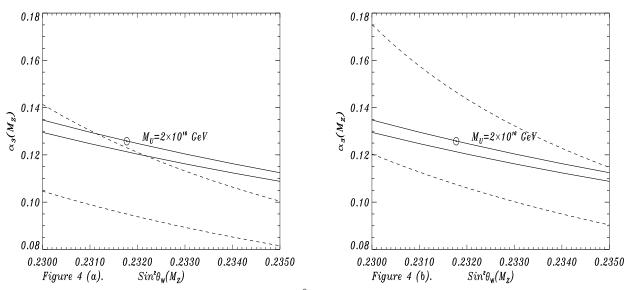


Figure 4 (a): The values of $_{3}$ (M $_{z}$) in function of sin² $_{W}$. The widely separated curves (dashed line) correspond to the model investigated where the bare mass of the doublets and triplets (considered degenerate) is changed by a factor of 4. The area between these two curves is far larger than that of the M SSM (between the continuous lines) for a similar ratio (of 4) of the supersymmetric elective scales (250 < T_{eff} < 1000 GeV), meaning a less predictive power than in the M SSM case.

Figure 4 (b): The values of $_{3}$ (M $_{z}$) in function of sin² $_{W}$. The dashed lines correspond to the present model when the bare mass of the triplets $_{M}$ m eaning a less predictive power than in the previous case or than in the M SSM (area between the continuous curves) induced by an equal factor of change of the supersymmetric threshold from 250 to 1000 G eV. The slopes of the curves for the string model are di erent from those for the M SSM case due to the di erent hypercharge assignment.

is zero and the one-loop corrections to the correlation between $_3$ and \sin^2 w vanish. In such a case the heavy threshold correction only comes from two loops (and beyond).

The two loop corrections come from the coe cients Z (;Q) in eq(7). These are the one-loop matter wavefunction renormalisation coe cients above the scale Q. It is necessary to regulate the theory in order to determ ine the Z (;Q): In the case of a GUT (e ective) theory it is normally assumed that they are unity at the GUT scale (i.e. is chosen as the GUT scale). However this is not the correct prescription if the GUT emerges from string compactication for the string regularisation requires that be the string cut-o scale, usually the string scale.

The coe cients Z have two contributions. One is due to the usual (gauge and Yukawa) corrections from the N = 1 \M SSM -like" massless states which generate the Z (;Q) at one loop. These lead to corrections in the gauge couplings at O (2 =(4)). The second contribution to Z (;Q) com es (for Q > 0) from towers of (N = 2,4) K aluza K lein states. Such corrections of order O (N 2 =4) and will give R N =4. The constraint that R should not be large requires N < 4 = (equivalent to the requirem ent that the theory rem ain perturbative). While less constraining than the one-loop constraint, this is still very strong due to the rapid increase in the number of K aluza K lein states, N (= 0),

being the num ber of extra dimensions. For = 2; $< 10_{0}$ while for = 6; $< 2.5_{0}$: Thus, even if one can avoid the large threshold sensitivity (\power-like") induced at one loop level by the (heterotic) string thresholds (or at the elective eld theory level by towers of Kaluza K lein states) through an (string) construction which sets f (b_i; b_i) = 0, the constraint on two-loop contributions still requires the cut-o (string scale) and the compacti cation scale $_0$ should be very close. In particular string models with a G rand U ni ed group unbroken below the compacti cation scale should still have the compacti cation scale close to the string scale.

5 Summary : A pro le of a String M odel

In this paper we have considered two issues. The rst is the precision of the prediction in the MSSM for low-energy gauge couplings assuming an underlying unication at a high scale. Taking account of the uncertainties due to the unknown masses of the SUSY partners of Standard M odel states we found that the predicted range for the gauge couplings compared to the a priori range of possible couplings is remarkably precise, between 2 and 0.2%. This gives a quantitative estimate of how signi cant is the gauge unication prediction. The prediction for \sin^2_W itself is also in pressive with an accuracy of 1:3%.

This remarkable precision led us to consider the nature of an underlying (string) theory that can maintain this accuracy. Due to the non-decoupling of the contribution of massive states to renormalisable terms in the low energy elective Lagrangian, the requirement that the gauge predictions be undisturbed places strong constraints on the massive sector. We determined the contribution of states transforming non-trivially under the Standard M odel gauge group in compactiled string models. Requiring that these contributions leave the M SSM predictions intact leads to a constraint on the magnitude of the compactilication radius associated with the propagation of such states to limit the number of states in the K aluza K lein tower. We found that for a wide class of string theories the contribution of heavy states occurs at one-loop order and the radius should be very close to the inverse of the string scale (well within a factor of 2). In the cases the one-loop contributions vanishes the limit is only slightly relaxed.

The implication of this result is quite far-reaching. One immediate one is that unitation at a low scale through power law running of the gauge couplings cannot maintain the precision of the MSSM predictions. Indeed, due to the different contributions to the beta functions of massive compared to massless SUSY representations, low scale unitation requires a very different multiplet content from the MSSM in order to obtain the same gauge unitation prediction. As a result the precision prediction for gauge couplings must be considered a fortuitous accident, something we indicate the N=2 sector happens to give the same beta function as the N=1 MSSM spectrum, power law running introduces a strong dependence on the heavy thresholds so that the precision of the value to power law running to be unlikely. Models with a low scale of unitation due to power law running to be unlikely. Models with a low scale of unitation due to a non-SU (5) hypercharge normalisation do not require power law running. Nonetheless it turns out that they too have enhanced threshold dependence due to the need for additional light states and again this bees the predictive power of the MSSM.

The prole of our string model which preserves the precision prediction for gauge couplings found in the MSSM therefore requires a large scale of unication with an SU (5) normalisation for the weak hypercharge. Even so, there is still a strong constraint on the compactication scale because the cuto of the contribution of heavy states is at the string scale or higher. To avoid the same power law running corrections that degraded the predictions in the case of low scale unication, the radius of compactication of those dimensions in which Standard M odel gauge non-singlet elds propagate must not be large compared to the cuto radius. This means the compactied string theory lies far from the C alabi-Y au limit and close to the superconform al limit. This is quite attractive in that many aspects of the elds by energy eld theory, such as Yukawa couplings, are amenable to calculation in the superconform allim it.

The need for a high scale of uni cation broadly to the expectation in the (weakly coupled) heterotic string. However in detail there is a discrepancy between the MSSM value for the uni cation scale of $3:10^{16}$ GeV and the prediction in the weakly coupled heterotic string, approximately a factor of 20 larger. Three explanations have been suggested.

The rst is that heavy threshold e ects raises the unication scale to the predicted value. The requirement that the precision of the gauge coupling prediction be maintained severely limits the magnitude of these threshold e ects and precludes explanations requiring large radii. However in models with W ilson line breaking it is possible to have very large threshold corrections to the unication scale while keeping the threshold contribution to gauge couplings small. Given that such W ilson line breaking is very often needed to break the underlying gauge symmetry of the heterotic string, this explanation seems very reasonable.

A second possibility is to have a GUT below the string compactication scale, the GUT breaking scale being the unication scale. Even in this case it is still necessary for the compactication scale to be very close to the string scale to keep the two loop contributions from the Kaluza Klein states small. If this theory comes from the weakly coupled heterotic string the compactication and string scales must be close to the Planck scale.

O f course our analysis does not preclude the existence of large new dimensions not associated with the propagation of Standard M odel states. A particular example is the strongly coupled heterotic string in which gravity but not the Standard M odel states propagate in the eleventh dimension. For the case the eleventh dimension is three orders of magnitude larger than the string length, corresponding to a compactication radius of O (10⁻¹⁴ fm); the gauge unication scale may be reduced to that found in the M SSM. This provides a third way to reconcile the predicted unication scale with that needed in the M SSM. However the size of the extra dimensions is still severely constrained by the need to have a high unication scale, the minimum occurring for just one additional dimension as in the strongly coupled heterotic case. Thus even in the case of large new dimensions in which Standard M odel states do not propagate, the new dimension cannot be larger than 10⁻¹⁴ fm.

A cknow ledgem ent The work of D G .was supported by the University of Bonn under the European Commission RTN programme HPRN-CT-2000-00131 and by the University of Oxford (Leverhulme Trust research grant). This research is also supported in part by the EEC research network HPRN-CT-2000-00148.

References

- [1] Review of Particle Physics, Particle Data Group, Euro. Phys. J. C 15 (2000).
- [2] C H Llewellyn Sm ith, G G Ross and JW heater, NuclPhysB177 (1981)263;
 L.Hall, NuclPhys.B178 (1981) 263;
 SW einberg, PhysLett. 91B (1980) 51; for a recent review see
 K.Dienes, Phys.Reports 287 (1997) 447.
- [3] V.Kaplunovsky, J.Louis, Nuclear Physics B 422 (1994) 57.
- [4] D.Ghilencea, G.G. Ross, Nuclear Physics B 569 (2000) 391.
- [5] D.Ghilencea, G.G. Ross, Physics Letters B 442 (1998) 165.
- [6] H P.N illes, hep-ph/0004064, (Tasi 1997 Lectures, Boulder, Colorado) and references therein.

- [7] K.Dienes, E.Dudas, T.Gherghetta, Nuclear Physics B 537 (1999) 47
- [8] I. Antoniadis, C. Bachas, E. Dudas, hep-th/9906039 and references therein.
- [9] E.W itten Nuclear Physics B 471 (1996) 135.
- [10] M. Carena, S. Pokorski, C E M. Wagner, Nuclear Physics B 406 (1993) 59.
- [11] M Bastero-Gil, G L. Kane and SF. King, Physics Letters B474 (2000) 103.
- [12] K.Dienes, Physics Reports 287 (1997) 447.
- [13] L.Dixon, V.Kaplunovsky, J.Louis, Nuclear Physics B 355 (1991) 649.
- [14] V.Kaplunovsky, Nuclear Physics B 307 (1988) 145.
 V.Kaplunovsky, Nuclear Physics B 382 (1992) 436 (E).
- [15] H P.N illes and S. Stieberger, Physics Letters B 367 (1996) 126.
- [16] H P.N illes, hep-ph/9601241, and references therein. Lectures given at ICTP Summer School in High Energy Physics and Cosm ology, Trieste, Italy, 12 Jun - 28 Jul 1995.
- [17] LE. Ibanez, D. Lust, Nuclear Physics B 382 (1992) 305.
- [18] P.M ayr and S. Stieberger, Physics Letters B 355 (1995) 105.
- [19] L.E. Ibanez, H.P.N illes, F.Q. uevedo, Physics Letters B 192 (1987) 332.
 G.A. Idazabal, A.Font, L.E. Ibanez, and A.M. Uranga, hep-th/9410206.
 E.W itten, Nuclear Physics B 258 (1985) 75.
 E.W itten, Nuclear Physics B 269 (1986) 79.
 - LE. Ibanez, HP. Nilles, F. Quevedo, Physics Letters B 187 (1987) 25.
 - LE. Ibanez, JE. Kim, HP. Nilles, F. Quevedo, Physics Letters B 191 (1987) 283.
- [20] D.Ghilencea, G.G. Ross, Physics Letters B 480 (2000) 355.
- [21] C.Bachas, J.High Energy Physics, 9 (1998) 023, hep-ph/9807415.
- [22] G.Aldazabal, L.E. Ibanez, F.Quevedo, hep-ph/9909172
- [23] G.Aldazabal, LE. Ibanez, F.Quevedo, preprint hep-th/9909172, JHEP 0001:031, 2000.
- [24] V.Kaplunovsky, J.Louis, Nuclear Physics B 444 (1995) 191.
- [25] P. Langacker, N. Polonski, Physical Review D 47 (1993) 4028.