Colour con nem ent and dual superconductivity of the vacuum - II

A.DiGiacom o^{a;c;1}, B.Lucin^{b;c;2}, L.M ontest^{b;c;2}, G.Pa ut^{a;c;1}

^a D ipartim ento di Fisica dell'Universita, V ia Buonarroti 2 Ed. B, I-56127 P isa, Italy

^b Scuola Norm ale Superiore, Piazza dei Cavalieri 7, I-56126 Pisa, Italy

° INFN sezione di Pisa, V ia Vecchia Livornese 1291, I-56010 S.Piero a Grado (Pi), Italy

¹ e-m ail address: digiaco, pa uti@ m ailbox.di .unipi.it

² e-m ail address: lucini, m ontesi@ cibs.sns.it

The dual superconductivity of the vacuum in SU (3) gauge theory is investigated by constructing a disorder parameter which signals monopole condensation in various abelian projections and by studying numerically on the lattice its behaviour at nite temperature. We not that the vacuum is a dual superconductor with respect to each U (1) of the residual gauge group after abelian projection independently of the abelian projection chosen. Like in the SU (2) case (discussed in a companion paper) a nite size scaling analysis enables us to extract the indices of the phase transition and our analysis is consistent with independent determ inations.

PACS num bers: 11.15 H a, 12.38 A w, 14.80 H v, 64.60 C n

I. IN TRODUCTION

In a companion paper [1], which we will quote as I, we have presented the basic ideas about con nement and dual superconductivity of the ground state of gauge theories, and how they can be tested in SU (2) gauge theory. Monopoles exist in gauge theories, carrying a conserved magnetic charge. We have de ned a disorder parameter h i detecting dual superconductivity as spontaneous breaking of the U (1) symmetry related to m agnetic charge conservation. h i \leftarrow 0 signals that the ground state is a superposition of states with di erent m agnetic charge, a phenom enon which is denoted as condensation and which in plies dual superconductivity under very general assumptions.

In SU (2) a monopole species can be associated to any operator in the adjoint representation, with a corresponding magnetic U (1) symmetry. Condensation can be numerically investigated for diment monopole species, in connection with connement, by lattice simulation at nite temperature. The main results of this investigation for SU (2) were the following:

monopoles de ned by di erent abelian projections do condense in the con ned phase, or h i \in 0;

at decon nementh i! 0;

a nite size scaling analysis allows to determ ine the critical index of the correlation length, the critical and the index by which h i ! 0. The determ ination of agrees with the ones done by other methods, and indicates a 2nd order phase transition. Also $_{\rm C}$ coincides within errors with the known values;

all the monopole species considered have a similar behaviour, and show dual superconductivity.

Our conclusion was that con nem ent is an order-disorder transition. The symmetry which characterizes the dual order is not fully understood, but for sure the dierent h i's are good disorder parameters.

In this paper we shall extend the analysis to SU (3) gauge group. The essentials are not changed with respect to SU (2). Som e form al com plications com e from the coexistence of two monopole charges for each abelian projection (Sect. II). We have performed a systematic num erical investigation, for dierent abelian projections. A lso for SU (3) we nd dual superconductivity in all the abelian projections that we have considered, again indicating that the guess of ref. [2] that all monopoles are physically equivalent is correct. h i looks, within errors, the same for the two independent monopole charges of a given abelian projection. A nite size scaling analysis show s that the transition is rst order. Num erical details and results are given in Sect. III.

Sect. IV contains som e concluding rem arks.

II. THE ABELIAN PROJECTION . CONSERVED MONOPOLE CHARGES

In analogy with the SU (2) case we shall denote by

$$(x) = \frac{X^8}{i (x) F^i}$$
(1)

the generic local operator in the adjoint representation. $F^{i} = {}^{i}=2$, with i the Gell-M ann m atrices. We shall assume herm itian, or i real in any con guration. It will be convenient to use the notation

$$\mathbf{x}) = \tilde{\mathbf{x}} (\mathbf{x}) \quad \mathbf{F} \tag{2}$$

for eq. (1) and for any two operators $_1$, $_2$

(>

$$2\text{tr}_{1 2} = \tilde{1}_{1 2} \tilde{1}_{2} \tilde{1}_{1 2} \tilde{1}_{2}$$
(3)

Any (x) can be diagonalized by a unitary transformation U (x)

$$U(x)(x)U^{Y}(x) = D(x)$$
: (4)

In the usual representation of the matrices

$$_{\rm D} = \prime^{\rm a}_{\rm D} {\rm F}^{\rm a} + \prime^{\rm b}_{\rm D} {\rm F}^{\rm b} ; \qquad (5)$$

where F $^{\rm a}$ and F $^{\rm b}$ are independent linear combinations of F $^{\rm 3}$ and F $^{\rm 8}$. W e shall choose

$$F^{a} = F^{8}; \quad F^{b} = \frac{P - 3}{2}F^{3} + \frac{F^{8}}{2}$$
 (6)

for reasons which will be clear below.

Wenow de ne

$$f^{a}(x) = (U(x))^{y} F^{a}U(x);$$
(7)
$$f^{b}(x) = (U(x))^{y} F^{b}U(x):$$

U (x) is de ned as the matrix which diagonalizes (x). To elim inate am biguities the eigenvalues can be ordered in decreasing order. U (x) is determ ined up to an arbitrary matrix U_D (x) on the left U (x) ' U_D (x)U (x), with U_D = exp i F⁸ + i F³, i.e. up to a residual U (1)². From eq. (5) and (7), in the usual representation of G ell-M ann matrices

with $r_{\rm D}^{\rm a} = 0, r_{\rm D}^{\rm b} = 0$.

The gauge transform U (x) is singular at the sites where either $\prime_{\rm D}^{\rm b}$ = 0, and

$$D_{D} = \frac{1}{2^{D} 3} {}^{\prime}{}^{a}{}^{b}{}^{0}{}^{0}{}^{0}{}^{0}{}^{1}{}^{0}{}^{0}{}^{0}{}^{0}{}^{0}{}^{1}{}^{0}{}^{0}{}^{0}{}^{0}{}^{0}{}^{1}{}^{0}{}^{0}{}^{0}{}^{0}{}^{1}{}^{0}{}^{0}{}^{0}{}^{0}{}^{1}{}^{0}{}^{0}{}^{0}{}^{0}{}^{1}{}^{0}{}^{0}{}^{0}{}^{0}{}^{1}{}^{0}{}^{0}{}^{0}{}^{1}{}^{0}{}^{0}{}^{0}{}^{1}{}^{0}{}^{0}{}^{0}{}^{1}{}^{0}{}^{0}{}^{0}{}^{1}{}^{0}{}^{0}{}^{0}{}^{1}{}^{0}{}^{0}{}^{0}{}^{0}{}^{1}{}^{0}{}^{0}{}^{0}{}^{0}{}^{0}{}^{1}{}^{0}{}^{0}{}^{0}{}^{0}{}^{0}{}^{1}{}^{0}$$

or $r_{D}^{a} = 0$, and

$${}_{D} = \frac{1}{2^{\frac{p}{3}}}'{}_{D}^{b} \stackrel{(0)}{=} 0 \qquad 1 \qquad 0^{A} : \qquad (10)$$

In both cases $_{\rm D}$ has two equal eigenvalues.

The two eld tensors

$$F^{a,b} = \frac{1}{2} tr f^{a,b} G \frac{i}{g} f^{a,b}$$
(11)
$$\frac{4}{3} D f^{a,b}; D f^{a,b}$$

are the analogous of the 't Hooff's tensor [3] in SU (2). Like in SU (2) the bilinear term s in A A cancel. In the abelian projected gauge $f^{a}(x) = F^{a}$ and $f^{b}(x) = F^{b}$ are x independent, apart from singularities, and therefore in the dom ain in which U (x) is regular

$$F^{a,b} = Q A^{a,b} Q A^{a,b}$$
 (12)

The cancellation of the bilinear term A A between the two terms of eq. (11) is not automatic in SU (3) for arbitrary choice of f^a, f^b, as it was in SU (2), and only works if f^a , f^b belong to U (1) in the breaking SU (3) ! SU (2) $U_{p}(1)$, which is the case for the choice of (6). A lso the choice $\frac{F_{3}}{2}F^{3} = \frac{1}{2}F^{8}$ for f^{a} or f^{b} would be legitimate. As in $SU(2) F^{a,b?}$, the dual tensor to $F^{a,b}$, de ne two magnetic currents $(F^{a,b?} = j^{a,b}, which are con$ served. The theory has two conserved magnetic charges, M^{a} ; M^{b} . M onopoles exist at the points where U (x) is singular: where $\prime_{\rm D}^{\rm b} = 0$ the monopole eld is directed as $F^{3} = diag(1=2; 1=2; 0)$, where I_{D}^{a} is zero it is directed as $F^{3a} = (1=2)F^3 + (\overline{3}=2)F^8 = \text{diag}(0; 1=2; 1=2).$ As in SU (2) we shall investigate the invariance of the ground state with respect to these magnetic U (1)'s, in connection with con nem ent.

On the lattice, we shall de ne the abelian projected elds as follows. In the abelian projected representation we write the generic link U (n) in the form

$$U(n) = e^{i\nabla_{2} F_{2}} e^{i(V_{a}F^{a} + V_{b}F^{b})};$$
(13)

with $F_{?}$ a superposition of generators belonging to non zero eigenvalues of the Cartan algebra.

Eq. (13) is easy to prove: it is a trivial consequence of the Baker-Hausdor form ula. Like for SU (2), the abelian part of a product is the sum of the abelian parts of the factors, to order a^2 (a is the lattice spacing). The abelian m agnetic uxes through plaquettes, one for each U (1), can be de ned, and are identically conserved. The disorder parameter is again

$$h^{a;b}i = \frac{Z[S + a;bS]}{Z[S]};$$
(14)

$$^{a,b}S = \frac{X}{3} \prod_{n}^{n} Tr_{i0}(n;t) \prod_{i0}^{0a,b}(n;t);$$
 (15)

 $\overset{(a,b)}{i0}(\mathbf{n};t) \text{ is obtained from} \quad _{i0}(\mathbf{n};t) = U_{i}(\mathbf{n};t)U_{0}(\mathbf{n}+t)$ (t;t) $(U_{i}(\mathbf{n};t+1))^{Y}(U_{0}(\mathbf{n};t))^{Y}$ by the change

$$U_{i}(n;t) ! e^{i (n;y) f^{a;b}(n;t)} U_{i}(n;t)$$
(16)
$$e^{i A_{2,i}^{M}(n;y) f^{a;b}(n+1;t)} e^{i (n+1;y) f^{a;b}(n+1;t)}$$
(16)

where

$$\mathbf{A}^{M}(\mathbf{n};\mathbf{y}) = \mathbf{A}_{2}^{M}(\mathbf{n};\mathbf{y}) + \tilde{\mathbf{r}}(\mathbf{n};\mathbf{y})$$
(17)

is the vector potential produced by a monopole. The proof that h ^{a;b} i creates a monopoles of the corresponding type is exactly the same as for SU (2).

A lso for SU (3) instead of h ^{a,b}i it is convenient to determ ine

$$a^{a,b} = \frac{d}{d} \log h^{a,b} i = hS i_S \quad hS + S i_{S+S}$$
(18)

as a function of .W e do that on an asymmetric lattice $N_s^3 N_t (N_s N_t)$ which provides the static thermal equilibrium at T = 1=a().

The decon ning transition is known and has been studied using the Polyakov loop order parameter [4]. We will investigate if going from decon ned to con ned phase monopoles do condense to produce dual superconductivity. h a,biw ill be the disorder parameters.

III. NUMERICAL RESULTS

We determ ine the tem perature dependence of on a lattice N $_{\rm s}^3$ N_t (N $_{\rm s}$ N $_{\rm t}$), with N $_{\rm t}$ = 4 and N $_{\rm s}$ ranging from 12 to 32. For the reason discussed in [1], we use periodic boundary conditions in the spatial directions and C 2 -boundary conditions [5] in the time direction. As in SU (2) we diagonalize an operator O belonging to the group O = exp (i a a=2) and we identify a by ordering the in aginary part of eigenvalues in decreasing order.

As for the SU (2) case, we study the following projections:

O is connected to the Polyakov line L (n;t) =
$$\sum_{t=1}^{N_{t}} U_{0}(n;t^{0}) \xrightarrow{t_{0}} U_{0}(n;t^{0})$$
 in the following way:

$$O(n;t) = \bigcup_{t^0 = t}^{N_t 1} U_0(n;t^0) L^{?}(n;0) \bigcup_{t^0 = 0}^{t 1} U_0(n;t^0); \quad (19)$$

(Polyakov projection on a C?-periodic lattice);

0 is an open plaquette, i.e. a parallel transport on an elementary square of the lattice

$$O(n) = _{ij}(n)$$
(20)
= $U_{i}(n)U_{j}(n + 1) (U_{i}(n + 1))^{y} (U_{j}(n))^{y};$

O(n) = F(n)(21) = $U_x(n)U_y(n + \hat{x})(U_x(n + \hat{y}))^y(U_y(n))^y$ $U_z(n)U_t(n + \hat{z})U_z(n + \hat{t})^y(U_t(n))^y$:

The trace of F is the density of topological charge.

0 is the \butter y" F

The simulation was done on a 128-node APE Q uadrics M achine. We use an overrelaxed heat-bath algorithm to compute the W ilson term of eq. (18), and a mixed algorithm as described in our previous paper [1] for the monopole term hS + Si_{S+S}. Far from the critical region at each we sampled over 4000 term alized con-

gurations, each of them taken after 4 sweeps. The errors have been obtained by using a Jackknife m ethod on binned data, as discussed in [1]. In the critical region a higher statistics is required. Typically the W ilson term is

m ore noisy. Therm alization was checked by monitoring the action density and the probability distribution of the trace of the Polyakov loop. The number of measurements was at least 300 $_{\rm C}$, where $_{\rm C}$ is the correlation time of the considered set of data.

For A_2° we use the Wu-Yang's parameterization; we have also checked numerically that Dirac's form gives sim ilar results, as expected.

In term s of

$$A^{a,b}i = exp \qquad {}^{a,b}({}^{0})d^{0} : \qquad (22)$$

Eq. (22) in plies that if the dual U (1) symmetry de ned by some abelian projection and by some abelian generator of the gauge group is related to colour con nement, in the therm odynamic limit N_s ! 1 the corresponding stays nite in the strong coupling region (< _ c) and goes to 1 linearly with N_s in the weak coupling region (> _ c). In the critical region, the abrupt decline of h is signaled by a sharp negative peak of ; the value of

in this region must behave as a function of N_s as prescribed by the nite size scaling theory of pseudocritical system s.

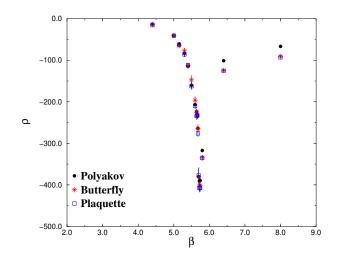


FIG.1. vs. for di erent abelian projections. Lattice 12^3 4, abelian generator F 3 .

Fig. 1 shows the typical behaviour of for di erent abelian projections, for a lattice 12^3 4. As abelian generator we used F³. The negative peak occurs at the expected transition point, _c [6]. Below _c the di erent projections are equal within errors, suggesting that different m onopoles behave in the sam e way.

We have investigated also whether at xed abelian projection the prole of depends on the U (1) magnetic subgroup. Fig 2 shows the prole of corresponding to F^{3} ; F^{8} and F^{3a} in the Polyakov projection on a 12³ 4 lattice. No appreciable differences can be seen between

di erent choices. This is an indication (con med also by simulations on larger lattices) that monopoles de ned with respect to di erent abelian generators behave in the same way in the SU (3) vacuum. This is also true for the other abelian projections we have investigated (see g.1).

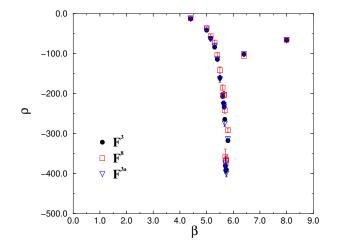


FIG.2. vs. for di erent abelian generators. Lattice 12^3 4, Polyakov projection.

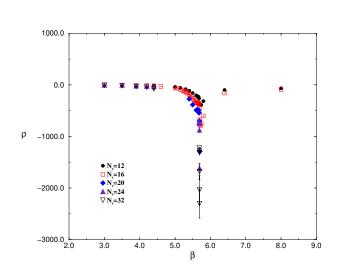


FIG.3. as a function of for di erent spatial sizes at xed N $_{t}$ = 4. Polyakov projection, abelian generator F³.

Since di erent abelian projections and di erent abelian generators give indistinguishable results, for the sake of sim plicity we shall only display the Polyakov projection and the abelian generator F³ in the following gures.

Fig. 3 shows the dependence of N_s . The qualitative behaviour does not change when we enlarge the lattice size.

W e now analyze the dependence on N $_{\rm s}$ in m ore detail.

In the strong coupling region at low 's seems to converge to a nite value (cfr. g. 4). Eq. (22) then implies that h i $\stackrel{6}{\bullet}$ 0 in the in nite volume limit in the con ned phase for these 's. Hence monopoles do condense in this phase.

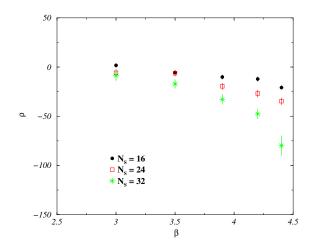


FIG.4. vs. in the strong coupling region for lattice sizes N $_{\rm s}^{3}$ 4. Polyakov projection, abelian generator F 3 .

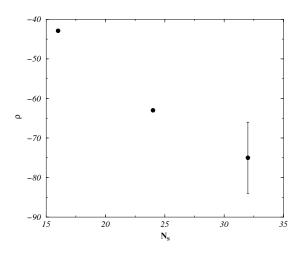


FIG.5. vs.N_s (N_t = 4) at = 1 in the Polyakov projection with abelian generator F³.D ata are obtained by numericalm inimization of hS + Si_{S+} s.

In the weak coupling region, we can evaluate perturbatively. The path integral is then dom inated by the classical solutions of the equations of motion for the gauge variables and we have

 $since m in_U fSg = 0$.

In other systems, where the same shifting procedure has been applied and studied, this asymptotic value has been analytically calculated in perturbation theory with the result [7,8]

$$= dN_s + d;$$
 (24)

where c and d are constants, ie goes linearly with the spatial dimension.

In SU (3) we are unable to perform the same calculation and we have evaluated the m in in um m in_U fS + Sg num erically. Detail about the followed procedure have been discussed in [1]. Here we note that due to the single precision of the APE Q uadrics M achine, the estimation of the minimum of S + S for the biggest lattice is more noisy than in the SU (2) case.

The result is shown in g.5 for the Polyakov projection. It is consistent with the linear dependence of eq. (24) with c' 2 and d' 12. Thus in the weak coupling region in the therm odynam ic limit goes to 1 linearly with the spatial lattice size and

$$h_{N_{s}!1} Ae^{(cN_{s}+d)} ! 0; > c$$
 (25)

The magnetic U (1) symmetry is indeed restored in the decon ned phase.

The behaviour of in the critical region can be investigated by using nite size scaling techniques. We know that the transition is weak rst order with a behaviour which is di cult to distinguish from that of a second order transition.

By dim ensional argum ent

h i= N_s =
$$\frac{1}{N_s}; \frac{a}{N_s}; \frac{n_t}{N_s};$$
 (26)

where a and are respectively the lattice spacing and the correlation length of the system .

N ear the critical point, for $< _{\rm C}$

where is some e ective critical exponent. In the limit $N_s N_t$ and for a= 1, i.e. su ciently close to the critical point we obtain

$$h i = N_s^{=} N_s^{1=} (_C);0;0$$
 (28)

or equivalently

$$\frac{1}{N_{s}^{1=}} = f N_{s}^{1=} (c)$$
 (29)

The ratio $= N_s^{1=}$ is a universal function of the scaling variable

$$x = N_{s}^{1=} (_{c})$$
 (30)

For a pseudocritical behaviour, we expect = 1=3. Using also $_{\rm C}$ (N $_{\rm t}$ = 4) = 5:6925 [6], we can plot =N $_{\rm s}^{\rm 1=}$ as a function of x.

If we perform such a plot, we nd that the scaling relation (29) does not hold. Such a scaling violation is due to nite size e ect. A relationship more appropriate than (29) is

$$\frac{1}{N_{s}^{1=}} = f N_{s}^{1=} (_{C}) + (N_{s}); \qquad (31)$$

where (N_s) parameterizes nite size e ects. If we assume that these e ects are not critical [9] then is given by

$$(N_s) = \frac{a}{N_s^3}; \qquad (32)$$

where a is a constant. This parameterization is correct 0 (1=N $_{\rm s}^{6}$).

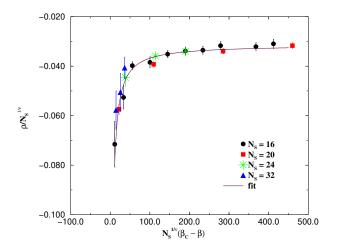


FIG.6. Quality of scaling in the Polyakov projection at N $_{\rm t}=$ 4.A belian generator F 3 .

Fig. 6 shows the quality of the scaling for a = 190. Our estimate gives $= 0.33 \quad 0.07$ and $a = 190 \quad 20$.

In the therm odynam ic lim it in some region of $\ < \ _{\rm C}$ we expect

which implies

$$\frac{1}{N_{s}^{1=}} = \frac{1}{x} :$$
 (34)

U sing eq. (34) it should be possible in principle to determ ine , and $_{\rm C}$. Our statistic is not enough accurate to perform such a t. How ever, we can determ ine using as an input $_{\rm C}$, , which are known, by parameterizing in a wide range by the form

$$\frac{1}{N_{s}^{1=}} = \frac{1}{x} + \frac{c}{N_{s}^{3}};$$
 (35)

where c is a constant, as suggested by g.6.

0 urbest t = 0.54 0.04 for the Polyakov projection and compatible results for the other projections. The ² is order 1.

This concludes our argument about the thermodynamic limit (N $_{\rm S}$! 1). The decon ning phase transition can be seen from a dual point of view as the transition of the vacuum from the dual superconductivity phase to the dual ordinary phase. That feature seems to be independent of the abelian projection and of the abelian generator chosen.

IV.CONCLUDING REMARKS

Like for SU (2), also for SU (3) gauge theory we have found evidence that transition to decon nement is an order-disorder transition, the disorder parameter being a condensate of magnetic charges. A nite size scaling analysis of the system gives critical indices compatible with a rst order transition, in agreement with determ inations done by other methods [4].

Of course we have investigated a limited number of abelian projections: like in SU (2), however, the indication is that physics is independent of that choice.

An interesting issue would be to investigate if the mechanism is the same in the N_c = 1 limit. As a consequence also in the presence of dynamical quarks the behaviour should be similar, as well as the symmetry pattern and the disorder parameter should be the same. Investigation in this direction is on the way.

ACKNOW LEDGEMENTS

This work is partially supported by EC contract FM RX-CT 97-0122 and by M URST.

- [1] A.DiGiacomo, B.Lucini, L.Montesi, G.Pauti, Colour con nement and dual superconductivity of the vacuum - I, preprint FUP-TH 35/99, available as hep-lat/9906024.
- [2] G. 't Hooft, Nucl. Phys. B 190, 455 (1981).
- [3] G. 't Hooft, Nucl. Phys. B 79, 276 (1974).
- [4] M. Fukugita, M. O kawa, A. U kawa, Phys. Rev. Lett. 63, 1768 (1989).
- [5] U.J.W iese, Nucl. Phys. B 375, 45 (1992).

- [6] G.Boyd, J.Engels, F.Karsch, E.Laermann, C.Legeland, M.Lutgemeier, B.Petersson, Phys. Rev. Lett. 75, 4169 (1995).
- [7] G. Di Cecio, A. Di Giacomo, G. Pauti, M. Trigiante, Nucl. Phys. B 489, 739 (1997).
- [8] A.DiGiacomo, G.Pauti, Phys. Rev. D 56, 6816 (1997).
- [9] N A. A kves, B A. Berg, S. Sanielevici, Nucl. Phys. B 376, 218 (1992).

¹F its have been perform ed by using the M inuit routines.