# The Spectrum of the 2+1 D im ensional G auge Ising M odel

V.Agostinia, G.Carlinoa, M.Casellea and M.Hasenbusch<sup>by</sup>

<sup>a</sup> D ipartim ento di Fisica Teorica dell'Universita di Torino Istituto Nazionale di Fisica Nucleare, Sezione di Torino via PG iuria 1, I-10125 Torino, Italy

<sup>b</sup> Hum boldt Universitat zu Berlin, Institut fur Physik Invalidenstr. 110, D-10099 Berlin, Germany

#### Abstract

W e present a high precision M onte C arlo study of the spectrum of the  $Z_2$  gauge theory in 2 + 1 dimensions in the strong coupling phase. Using state of the art M onte C arlo techniques we are able to accurately determ ine up to three m asses in a single channel. We compare our results with the strong coupling expansion for the lightest m ass and with results for the universal ratio  $=m^2$  determ ined for the <sup>4</sup>-theory. Finally the whole spectrum is compared with that obtained from the Isgur-Paton ux tube m odeland the spectrum of the 2 + 1 dimensional SU (2) gauge theory. A remarkable agreement between the Ising and SU (2) spectra (except for the low est m ass state) is found.

e{mail: caselle @ to.infn.it

<sup>&</sup>lt;sup>y</sup>e{m ail: hasenbus@ birke physik hu-berlin de

### 1 Introduction

This paper is devoted to the study of the glueball spectrum in the three dimensional gauge Ising model. There are two main reasons for which this model is interesting. The rst one is that, as it is well known, the infrared regime of Lattice G auge Theories (LGT) in the con ning phase displays a large degree of universality. Hence it is quite convenient to study such universal infrared behaviour in the case of the three dim ensional Ising gauge m odel, which is the sim plest (but nevertheless non-trivial) possible lattice gauge theory and allows high precision M ontecarlo simulations with a relatively small amount of CPU time. The main evidence in favour of the above mentioned universality is given by the W ilson loop behaviour, whose functional form does not depend on the choice of the gauge group, and shows a rather sim ple dependence on the number of space-time dimensions. Both these features are com m only understood as consequences of the fact that the relevant degrees of freedom in the con ning regime are string-like excitations. Such a string description is still not well understood, the theory being anom abus at the quantum level. For instance, it is absolutely not clear how to translate at the string level the choice of the gauge group and which is the correct string Lagrangian. However it is widely believed that in the infrared regime, as the interquark distance increases all these di erent string theories ow toward a common xed point which is not anom abus and corresponds to the two dimensional conform al eld theory of (d 2) free bosons 2 being the num ber of transverse dim ensions of the original string theory) [1]. (d The phenom enological models which try to keep into account this string-like picture are usually known as \ ux-tube" models. They have proved to be very e cient in describing the behaviour of the Wilson bop and in particular of its quantum uctuations [2, 3]. M oreover, the interquark potential that one obtains with these m odels gives a good description of the spectrum of heavy quarkonia [4, 5]. As an example of the strategy discussed above in [6, 7] some ux tube predictions on the behaviour of W ilson bops were successfully tested with high precision simulations in the three dim ensional gauge Ising m odels. These studies allowed to obtain a clear insight in the nestructure of the ux tube model.

In the case of the glueball spectrum the situation is less clear. A string-inspired model exists also for the glueball spectrum: the Isgur Paton model (IP in the following). However in this case the equivalent of the interquark distance for the W ilson loop is missing. In other words, it is not obvious to nd a length scale above which one can think to have reached a common universal infrared behaviour.

For this reason it would be very interesting to test if the same universality (which, as mentioned above, should manifest itself as a substantial independence from the choice of the gauge group) displayed by the W ilson bops also holds for the glueball spectrum. This can be more easily studied in the (2+1) dimensional case, for which some relevant simplications occur in the spectrum (see below) and a much higher precision can be achieved in the Montecarlo simulations. Recently the glueball spectrum was obtained for the (2+1) dimensional SU (2) gauge model [8, 9].

In this paper we shall present the spectrum in the case of the (2+1) Ising gauge model. The comparison between the SU (2) and Ising spectra shows that, not only the pattern of the states is the same in the two models, but also the values of the masses (except for the lowest state) are in remarkable agreement. This is a strong evidence in favour of the above mentioned universality, and suggests that the higher states of the glueball spectrum of any LGT, (as it happens for the behaviour of large enough W ilson loops) can be predicted by some relatively simple ux-tube inspired model. The simplest possible model of this type is the IP model. So we shall devote the last part of this paper to a detailed comparison with its predictions.

A second in portant reason of interest in the gauge Ising m odel is that it is related by duality to the ordinary three dimensional spin Ising model. As a consequence, the glueball spectrum is mapped in the spectrum of massive excitations of the spin Ising model. The knowledge of the spectrum can teach us a lot on the physics of the model (this is the lesson that we have learnt from the S-matrix approach to two dimensional eld theories) and also allows a non trivial check of our results with the predictions of the <sup>4</sup> description of the spin Ising model. In particular we shall use the value of the lowest mass excitation:  $1 = (w \text{ hich coincides with the } 0^{\dagger} \text{ glueball})$ state of the dual gauge model), which we can measure with very high precision, to test our simulations. We shall compare our results for the correlation length with those obtained with the longest available strong coupling series and with some recent calculations with the  $4 \mod 1$  model. Indeed, the behaviour of the correlation length in the broken phase of the 3d Ising model and its comparison with the correlation length in the high temperature phase and with its second momentum approximation is a very interesting problem in itself. We shall discuss this topic in detail in a separate paper [10].

This paper is organized as follows: Sect. 2 and 3 are devoted to a description of the model that we have studied and of the details of our simulations. In sect. 4 we report our results on the lowest mass excitation and compare them with some existing predictions. Sect. 5 is devoted to a description of our estimates for the full spectrum and to a comparison with existing data on SU (2) and with the Isgur Paton model. The last section is devoted to some concluding remark.

## 2 General Setting

#### 2.1 The M odels

We take a lattice of N<sub>t</sub> (N<sub>s</sub>) spacings in the time (space) direction. Periodic boundary conditions are imposed in time and in space directions. The gauge elds are described by the link variables  $g_n$ ; 2 1;1, where n (x;t) denotes the spacetime position of the link and its direction. We choose for simplicity the same bare coupling in the time and space directions. The W ilson action is then

$$S_{gauge} = g_{n;}$$
(1)

where  $g_n$ ; are the plaquette variables, de ned as usual by

$$g_{n}; = g_{n}; g_{n+}; g_{n+}; g_{n};$$
 (2)

The Ising spin model in 2+1 dimensions is de ned by the action

$$S_{spin} = \sum_{n_i}^{A} S_n S_{n+i} ; \qquad (3)$$

where the eld variable  $s_n$  takes the values 1 and +1.

The K ram ers{W annier duality transform ation relates the two partition functions:

$$Z_{gauge}() / Z_{spin}(~)$$

$$~ = \frac{1}{2} \log [tanh()] : (4)$$

U sing the duality transform ation it is possible to build up a one{to{one m apping of physical observables of the gauge system onto the corresponding spin quantities.

In the following we shall use this duality transform ation to relate the lowest state of the spectrum of the gauge Ising model: the  $0^+$  glueball, to the correlation length of the spin Ising model, for which several predictions, both from strong coupling expansions and from the  $^4$  theory exist.

A nother important consequence of duality is that the string tension of the gauge Ising model is mapped into the interface tension of the Ising spin model. In the following we shall denote both them with the same symbol  $\$ .

#### 2.2 The algorithm

For the determ ination of the spectrum in the broken phase of the gauge model we used a (gauge version) of the microcanonical demon algorithm [11].

In our simulation the microcanonical dem on algorithm of [11] was combined with a particularly e cient canonical update of the dem ons [12] in order to obtain the canonical ensemble of the gauge model. This algorithm was implemented in the multispin coding technique. The dem ons are auxiliary degrees of freedom that are added to the system. One considers the combined action

$$S = \sum_{i=1}^{k^{it}} S_{gauge} + S_{D} ;$$
 (5)

where bit = 64 independent copies of the gauge model and the demon system are simulated. The demon action is given by

$$S_{D} = \int_{n;}^{X} d_{n}; \quad ; \qquad (6)$$

where the dem on takes the values  $0;2; :::;d_{m ax}$ . For our simulations we have chosen  $d_{m ax} = 6$ . The updates performed are similar to standard M etropolis updates. First a change of the sign of a given link variable  $g_n$ ; is proposed. Then the corresponding change of the action of the gauge model S  $_{gauge} = S_{gauge}^0$  S  $_{gauge}$  is computed. If  $d_n$ ; S  $_{gauge}$  is in the allowed range of the dem on then the proposal for the link variable is accepted and the value of the dem on is changed to  $d_n^0$ ; =  $d_n$ ; S  $_{gauge}$ . Performing such updates once for all and n is called one "sweep" in the following.

In order to simulate the canonical ensemble of the model the microcanonical updates are interleaved with canonical updates of the demon system. The demon with  $d_{max} = 6$  can be thought of as a sum of two two-state demons with the energies 0;2 and 0;4 respectively.

The dem on-update is done separately for these two dem on-species. First a new total number E of exited dem ons is chosen with a probability proportional to the Boltzm ann-weight

$$P(E) / \frac{N_{D}!}{(N_{D} E)!E!} \exp(E);$$
 (7)

where  $N_D = 64$  3  $N_t$   $N_s^2$  is the total number of demons, E the number of demons in the exited state and = 2 or = 4 for the two demon species respectively.

Next if  $N_c = E_{new}$   $E_{old} > 0$  then  $N_c$  random ly chosen demons with d = 0 are updated to d = 2;4 respectively else  $N_c$  random ly chosen demons with d = 2;4 are updated to d = 0.

In addition we perform ed translations of the dem ons on the lattice and shifts along the 64 gauge system s.

The m ethod discussed above is, up to our know ledge, the rst attempt to construct a m icrocanonical dem on algorithm for a gauge m odel and has proved to be a very powerful tool. For m oderate correlation lengths, as discussed in this paper, it should provide superior perform ances com pared to a cluster-update [13]. A careful quantitative study of this question is in progress [14].

### 3 The sim ulation

#### 3.1 Determ ination of the Spectrum .

In general the mass-spectrum of a theory is given by the eigenvalues of the H am iltonian of the theory. The discrete version of the H am iltonian on the lattice is called transferm atrix T. For a nite lattice the transferm atrix of the Ising m odel is a real symmetric matrix. Therefore it can be diagonalized. Let us denote the resulting eigenvalues by i. Then the mass-spectrum is given by

$$m_{i} = \log \frac{i}{0}; \qquad (8)$$

where  $_0$  is the largest eigenvalue of T. For su ciently small system sizes the eigenvalues of T can be computed by numerically diagonalizing T. In the case of the 2+1 dimensional Ising spin model one can reach at most lattices of size  $5^2$  1 [15] this way. For larger lattice sizes one has to rely on M onte C arlo techniques. The basic strategy is to compute expectation values of certain correlation functions. M asses can then be determined from the decay of these correlation functions with the separation in time.

$$G (t) = hA (0)B (t)i = \frac{h0 fA T^{t}B Di}{h0 fT^{t}Di}$$

$$\frac{1}{t} X = h0 fA jiihifT^{t} jjihjB Di = X = c_{i} - \frac{i}{0} = X = c_{i} exp(m_{i}t) (9)$$

where juidenotes the eigenstates of the transferm atrix and

$$c_i = h_j A_j ji h_j B_j D_i :$$
 (10)

The main problem in the numerical determination of masses is to nd operators A and B that have a good overlap with a single state jii; i.e. that  $c_i$  is large compared with  $c_j$ ,  $j \in i$ . The rst, important, step in this direction is to realize that, by choosing the symmetry properties of the operators A and B properly, we can select channels; i.e. we can choose, for example, A and B such that all the  $c_i$ 's vanish except those corresponding to, say, a given value of the angular momentum. D ue to its importance, we devote the next section to a detailed discussion of the choice and construction of the lattice operators. By using so called \zero momentum " operators, namely operators obtained by summing over a slice orthogonal to the time direction, all  $c_i$ 's that correspond to nonvanishing momentum vanish.

A system atic way to further in prove the overlap is to study simultaneously the correlators among several operators A that belong to the same channel. This is indeed a natural prescription in the context of the glueball physics since the glueballs are expected to be extended objects and choosing several extended operators on the lattice one can hope to nd a better overlap with the (unknown) glueball wave function. O nem ust then measure all the possible correlations among these operators and construct the crosscorrelation matrix de ned as:

$$C (t) = hA (t)A (0)i hA (t)ihA (0)i$$
 (11)

By diagonalizing the crosscorrelation  ${\tt m}$  atrix one can then obtain the  ${\tt m}$  ass spectrum .

This method can be further in proved [16, 17] by studying the generalized eigenvalue problem

$$C(t) = (t;t_0)C(t_0)$$
 (12)

where  $t_0$  is small and xed (say,  $t_0 = 0$ ). Then it can be shown that the various masses m<sub>i</sub> are related to the generalized eigenvalues as follows [16, 17]:

$$m_{i} = \log \frac{i(t;t_{0})}{i(t+1;t_{0})}^{!}$$
(13)

where both t and  $t_0$  should be chosen as large as possible,  $t >> t_0$  and as t is varied the value of  $m_i$  must be stable within the errors. Practically one is forced to keep  $t_0 = 0$ ; 1 to avoid too large statistical uctuations and at the same time t is in general forced to stay in the range t = 1 to 7, depending on and the channel, to avoid a too small signal to noise ratio. This method is clearly discussed in [16, 17] and we refer to them for further details. All the results that we shall list below for the glueball spectrum have been obtained with this in proved method. In order to give some informations on the reliability of the estimates we shall also list, besides the numerical values of the masses, the pair ( $t_0$ ;t) used to extract them.

### 3.2 Choice of operators.

The various glueballm asses are labelled by their angularm on entum. Thus, in order to distinguish the various states of the spectrum one must construct operators with well de ned angularm on entum. The fact that we are working in (2+1) dimensions makes this construction rather non trivial, and de nitely dierent from the (3+1)dimensional case. Moreover, since we are working on a cubic lattice, where only rotations of multiples of =2 are allowed, we must study the symmetry properties of our operators with respect to a nite subgroup of the two-dimensional rotations. Let us rst ignore the e ect of the lattice discreteness and deal with the peculiar features which, already in the continuum formulation, the (2+1) Ising (and SU (2), which is completely equivalent in this respect) spectrum has with respect to the (3+1) dimensional SU (3) spectrum. These features have been discussed for the SU (2) model in ref. [8, 9] to which we refer for further details. We shall summarize here only the main results.

- a] For the Ising m odel, as for the SU (2) m odel, we cannot de ne a charge conjugation operator. The glueball states are thus labelled only by their angular m om entum J and by their parity eigenvalue P = . The standard notation is  $J^P$
- b] In (2+1) dimensions it can be shown that all the states with angularm on entum di erent from zero are degenerate in parity. Namely J<sup>+</sup> and J (with J € 0) m ust have the same m ass.

On the cubic lattice the group of two dimensional rotations and rejections becomes the dihedral group D<sub>4</sub>. This group is non abelian, has eight elements and ve irreducible representations. Four of these are one-dimensional irreps, the last one has dimension two. The group structure is completely described by the table of characters [18] which we have reported in tab.1.

	1	C <sup>2</sup> / <sub>4</sub>	C <sub>4</sub> (2)	C <sub>2</sub> (2)	C <sub>20</sub> (2)
$A_1$	1	1	1	1	1
$A_2$	1	1	1	1	1
B 1	1	1	1	1	1
B <sub>2</sub>	1	1	1	1	1
Е	2	2	0	0	0

Table 1: Character table for the group D  $_4$ 

In the top row of tab.1 are listed the invariant classes of the group, and in the rst column the irreducible representations. We have followed the notations of [18] to label classes and representation (with the exception of the class containing the identity which we have denoted with 1 instead of the usual E to avoid confusion with the two-dimensional representation). The entries of the table allow to explicitly construct the various representations and hence also the lattice operators which we are looking for. The relationship of these operators with the various glueball states immediately follows from the group structure. In particular one can show that:

- a] Only operators with angular momentum J (mod(4)) can be constructed. This is a common feature of all cubic lattice regularizations. It means that glueball states which in the continuum have values of J higher than 3 appear on the lattice as secondary states in the family of the corresponding J (mod(4)) lattice operator.
- b] The four one-dimensional irreps are in correspondence with the J even states. M ore precisely:

 $0^{+}$  ! A<sub>1</sub>; 0 ! A<sub>1</sub>;  $2^{+}$  ! B<sub>1</sub>; 2 ! B<sub>2</sub>

This means that the discreteness of the lattice splits the degeneracy between  $2^+$  and 2 which we discussed above. The splitting between these two states gives us a rough estimates of relevance of the breaking of the full rotational group due to the lattice discretization. As we shall see below this splitting is essentially zero within the errors, in agreement with our expectation that approaching the continuum limit the full continuum symmetries should be recovered. Notice however that this is a very non-trivial result since the operators associated to  $2^+$  and 2 on the lattice turn out to be very di erent.

c]All the odd parity states are grouped together in the two-dimensional irreducible representation E. This means that we cannot distinguish among them on the basis of the lattice symmetries. We can conventionally assume, say, that the J = 3 states have a mass lower than the J = 1 ones (this would agree with

the pattern which emerges from the Isgur-Paton model, see below), and that the J = 1 thus appear as secondaries in the J = 3 fam ily. However in the following we shall avoid this assumption and shall denote the states belonging to this fam ily as J = 1=3 states. In agreement with the above discussion, if the full rotational symmetry is recovered, we expect that the states belonging to this fam ily are degenerate in parity and thus that the lowest mass states, which are the ones that we can measure more precisely appear as a doublet. This prediction will be in fact con rm ed by our results.

The simplest lattice operators, constructed according to the character table, are shown in g.1. Notice however that these are only a small subset of the operators that we actually measured in our simulations. In particular we studied 27 di erent operators for the  $0^+$  channel, and 15, 9, 5, 16 for the  $2^+$ ; 2; 0 and 1=3 channels respectively.

#### 3.3 The data sam ple.

First we carefully checked for = 0.72484 the dependence of the masses on the lattice size. In table 2 we give results for the 0<sup>+</sup> channel for various spatial extensions N<sub>s</sub> of the lattice. The results become stable within our numerical accuracy for N<sub>s</sub> 16.

Table 2: Study of nite size e ects for the Z<sub>2</sub> gauge model at = 0.72484 (which corresponds to = 0.2391 for the spin model). 10000 m easurem ents, t =  $3.N_t = 48$  throughout.

N <sub>s</sub>	0+	0 0+	00 0+
8	1.485(3)	0.699(7)	0,59(5)
10	1.408 (3)	0.836(6)	0.52(2)
12	1,313 (3)	0.800(7)	0.58(2)
16	1,298 (3)	0.721 (8)	0.53(3)
20	1,295 (3)	0.717(8)	0.52(3)
24	1,296 (3)	0.705 (8)	0.52(3)

In order to be safe of nite size e ects we have chosen N<sub>s</sub> 15<sub>0+</sub> for the following simulations. We denote with N<sub>t</sub> the \time" direction in which we calculate the correlations. In these simulations we have always chosen N<sub>t</sub> > N<sub>s</sub>.

Next we perform ed simulations for = 0.74057, 0.74883, 0.752023 and 0.75632 (the corresponding (dual) couplings for the spin model are reported in tab. 3) on lattices of the size 72  $36^2$ , 60  $40^2$ , 70  $50^2$  and 100  $70^2$ . We perform ed 4790, 11890, 5000 and 2080 m easurem ents on each of the 64 systems for the four values respectively. A measurem ent was perform ed after 200, 200, 400 and 500

update-sweeps. We made no attempt to study carefully the autocorrelation times of W ilson-bops. Some rough tests indicate that they are of the same order as the number of update-sweeps which we performed for one measurement. All the information on our simulations are summarized in tab.3.

The total am ount of CPU-time for the run of the  $100 \quad 70^2$  lattice took about 55 days on a DEC 3000 M odel 400 AXP W orkstation. The ratio of CPU time spent in updating and m easurement was about 3=1.

Table 3: Some inform ations on the data sample for the glueball spectrum : is the coupling constant of the gauge Ising model and  $\sim$  the corresponding (dual) coupling for the spin model. N<sub>t</sub> and N<sub>s</sub> are the lattice sizes. W ith u.s. we denote the num ber of update sweeps between two measures and with m.s. the total num ber of measured sweeps.

	~	Nt	N $_{\rm s}^2$	u.s.	m.s.
0.74057	0,23142	72	36 <sup>2</sup>	200	4790
0.74883	0.22750	60	40 <sup>2</sup>	200	11890
0.75202	0.22600	70	50 <sup>2</sup>	400	5000
0.75632	0.22400	100	70 <sup>2</sup>	500	2080

Our results are collected in table 4. The data presented correspond to the inverse masses:  $\frac{1}{m_i}$ . In the rst row we have reported the dom inant state for each family while in the subsequent rows are reported the various secondary excitations. For each mass we have also reported the pair  $(t_0;t)$  used to extract the mass from the data. When the statistical uctuations were too large to obtain a meaningful statistical error, we tried to x anyway an approxim ate estimate for the masses. In the tables these estimates are reported in square brackets, to remind that they are certainly a ected by large errors. Empty boxes denote the cases in which even this approximate estimate was impossible to nd. Looking at the data one can immediately see the announced degeneration of the 2<sup>+</sup> and 2 families and the fact that the rst two states of the 1/3 family appear as a doublet.

### 4 The low est m ass state

#### 4.1 Comparison with strong coupling expansions

In this section we concentrate on the lowest mass state: the  $0^+$  glueball. As mentioned above this state coincides with the inverse of the correlation length of the spin Ising model. For this observable, very long strong coupling series have recently been obtained by H A risue and K .Tabata [19]. To extract from these series estimates for at the values of in which we are interested in we used the so called

	0+	0	2+	2	1=3
0.74057	(0,3)	(0,2)	(0,2)	(0,2)	(0,1)
	1.864 (5)	0.60 (5)	0.77(1)	0.75(1)	[0.46]
	(0,3)	(0,1)	(0 <b>,</b> 2)	(0 <b>,</b> 2)	(0,1)
	1.03(2)	[0.42]	0.65(2)	[0.60]	[0.46]
	(0 <b>,</b> 2)	(0 <b>,</b> 1)	(0 <b>,</b> 2)	(0 <b>,</b> 1)	(0,1)
	0.77(2)	[0.37]	[0.60]	[0.44]	[0.38]
0.74883	(0,3) (1,2)	(0,2) (1,2)	(0,2) (1,2)	(0,3) (1,2)	(0,2) (1,1)
	2,592 (5)	[0.75]	1.04(2)	1.05(3)	0.66(3)
	(0,2) (0,3)		(0,2)	(0,2) (1,2)	(0,2)(1,1)
	1.42(1)		[0.82]	0.82(3)	0.63(3)
	(0,3)			(0,2) (1,2)	(0,1)(1,1)
	1.06(2)			[0.63]	[0.50]
0.75202	(0,4) (1,3)	(0,3)	(0,3) (1,3)	(0,3) (1,3)	(0,3)
	3.135 (9)	0.96(7)	1,27(4)	1,23 (3)	0.8(1)
	(0,4) (1,2)	(0 <b>,</b> 2)	(0,3) (1,3)	(0,4) (1,3)	(0,3)
	1.72(1)	0.69(3)	1.00(5)	1.0(1)	0.8(1)
	(0,4)	(0 <b>,</b> 2)	(0 <b>,</b> 1)(0 <b>,</b> 2)	(0 <b>,</b> 2)	(0,2)
	1,20(4)	[0.65]	[0.8]	[0.72]	[0.62]
0.75632	(0,7) (1,4)	(0 <b>,</b> 2)	(0,4) (1,2)	(0,4)	(0,3) (1,2)
	4.64 (3)	[1,1]	1.76(3)	1.69(3)	12(1)
	(0,5) (1,3)	(0,1)	(0,3) (1,2)	(0,3) (1,2)	(0,3) (1,2)
	2.50 (3)	[0.80]	1,39(3)	1,38(5)	1.1(1)
	(0 <b>,</b> 4) (1 <b>,</b> 2)	(0 <b>,</b> 1)	(0 <b>,</b> 3)	(0,2)(1,2)	(0,2)(1,1)
	1.72(4)	[0.58]	[1.07]	1,1(1)	[0.9]

Table 4: G lueball spectrum . The discussion is given in the text.

\double biased inhom ogeneous di erential approxim ants" (DA). The techniques of DA is well described in [20, 21], to which we refer for notations and further details. In order to keep the uctuations of the results under control, we have chosen to use double biased DA, namely we have xed both the critical coupling and to their most probable values  $_{\rm c} = 0.221655$  and = 0.63 [22] (for a discussion of these double biased DA see again ref. [21]). Following ref. [21] we use the notation [K/LM] for the approximants. In g2 approximants of at = 0.75632 are given for a large range of [K/LM]. Certainly the values for a recentered around a value of about 4.6, which is consistent with our M ontecarlo result. W e m ade no attempt to extract an error-estim ate from the spread of the values of the DA's.

In table 5 results for = 0.72484, 0.74057, 0.74883, 0.75202 and 0.75632 for three choices of K, L, M which give estimates consistent with our M ontecarlo estimate for

#### = 0:75632 are sum m arized.

For comparison we give in addition the values of in the last column, which are taken from tab.2 and table 4. The important observation is, that these three

	~	[4/6 <b>;</b> 7]	[6/6 <b>;</b> 5]	[6/5 <b>;</b> 6]	
0.72484	0,23910	1,2995	1,2998	1,2977	1,296 (3)
0.74057	0.23142	1.8739	1.8751	1.8699	1.864 (5)
0.74883	0.22750	2.5946	2.5974	2.5876	2.592 (5)
0.75202	0.22600	3.1299	3.1343	3.1208	3.135(9)
0.75632	0.22400	4.6237	4.6325	4.6084	4.64 (3)

Table 5: Comparison with the strong coupling expansion

approximants also give results that are consistent with our M ontecarlo estimates for = 0.72484, 0.74057, 0.74883 and 0.75202.

#### 4.2 Scaling behaviour and <sup>4</sup> theory

In the neighbourhood of the critical tem perature the correlation length in the low tem perature phase of the spin Ising model scales as

$$f \quad \frac{\sim \sim c}{\sim c} : \qquad (14)$$

M ost of the recent estimates for the critical exponent range from 0.629 to 0.632 [22], however in a recent MCRG study = 0.625(1) was found [23]. This uncertainty can be eliminated by boking at adimensional combinations like <sup>2</sup> (where denotes the interfacial tension in the spin model or, equivalently, the string tension in the gauge model). In the scaling limit this product should be constant. An interesting feature of this adimensional product is that its value in the continuum limit can be evaluated in the framework of the <sup>4</sup> theory [24], which gives:

$$^{2} = 0:1024(88)$$
 (15)

Recently, very precise estimates of have been obtained in the same range of values in which we are interested  $[26, 27]^1$ . The results obtained by using these values and our estimates of are reported in tab.6.

The value of  $2^{\circ}$  increases as approaches its critical value. This trend is the signature of the presence of a correction to scaling term. This type of corrections

<sup>&</sup>lt;sup>1</sup>The values of for  $\sim = 0.2391; 0.2314$  and 0.2260 are obtained by interpolation of nearby values. The quoted errors take also into account the system atic uncertainty due to the fact that we only know the rst non-G aussian contributions in the functional form of the interface tension (see [27] for a discussion).

Table 6: Scaling behaviour of  $\cdot$  In the second column we report the values of extracted from [26] and [27].

~		2
0.23910	0.05558 (10)	0.0934 (6)
0.23142	0.02752(10)	0.0956 (9)
0.22750	0.01473(10)	0.0990(11)
0,22600	0.01011(10)	0.0994 (16)
0,22400	0.00478(10)	0.1029(34)

is always present (see for instance the discussion in [21]) but becomes visible only if the data sample is precise enough. We expect the following behaviour for  $^2$ :

$$^{2} = (^{2})_{0} + ^{!}$$
 (16)

where ! 0.8 [22]. ( ${}^{2}$ )<sub>0</sub> is the continuum limit value and an unknown constant. Fitting our ve data with eq.(16) we nd: = 0.015(3) and ( ${}^{2}$ )<sub>0</sub> = 0.1056(19) with a reduced  ${}^{2}$ :  ${}^{2}_{red}$  = 0.42 which corresponds to a condence level of 70%. This continuum limit value for ( ${}^{2}$ )<sub>0</sub> is in perfect agreement with the  ${}^{4}$  prediction of eq.(15). It also implies that m  ${}_{0^{+}}$  =  ${}^{-}$  = 3.08(3). We shall use this result in the following section. Recently S.-Y. Zinn and M E.Fisher [25] published a rather smaller result:  ${}^{2}$  = 0.0965(20), based on the data of ref. [26] and a low temperature expansion. However most of the discrepancy between their result and our one can be explained by the fact that they use, in contrast to us, the second moment correlation length.

## 5 The whole glueball spectrum

#### 5.1 Num erical R esults

In order to obtain a meaningful result for the continuum theory we have to measure the various masses of the spectrum in physical units. C ommonly the (square root of the) string tension is used for this purpose. Our results are reported in tab.7 where we used the -values listed in tab.6. It can be seen that the scaling behaviour is well established within the statistical errors for the whole spectrum (except for the low est state that we have discussed in the previous section). Thus, to extract the continuum values (except for  $0^+$ ) we have chosen the simplest possible attitude, and took the weighted mean of the masses at the four values of as our nal result. If we assume that corrections to scaling are of about the same size as for the  $0^+$  state, where we have the by far most accurate results, this procedure is justi ed. These continuum values are reported in the sixth column of tab. 7. In the last column we have reported, for the reader's convenience the continuum values of the masses measured in units of the lowest mass  $0^+$ . W ith the notation  $(J^P)^0$  and  $(J^P)^0$  we denote the second and third excitation in the  $J^P$  channel. The continuum value for the  $0^+$  state, reported in tab.7 is that extracted in the previous section.

Table 7: The glueball spectrum in units of the square root of the string tension. In the sixth column we report our extrapolation to the continuum limit. In the last column we report the same quantity, measured in units of the lowest excitation.

$J^P$	= 0:74057	= 0:74883	= 0:752023	= 0:75632	m =	m <b>=</b> m ₀+
0+	3,23 (1)	3.18(2)	3.17(1)	3.12(5)	3.08(3)	1
(0 <sup>+</sup> ) <sup>0</sup>	5.85 (12)	5.80 (6)	5.78 (6)	5.79(13)	5.80(4)	1.88(2)
(0 <sup>+</sup> ) <sup>00</sup>	7.8(2)	7.8(2)	8.3 (3)	8.4 (3)	7.97 (11)	2.59(4)
(0)	10.0(7)		9.9(8)		10.0(5)	3,25 (16)
<b>(</b> 0) <sup>0</sup>			13.8(6)		13.8(6)	4.48 (20)
2+	7.8(1)	7.9(2)	7.8(3)	8.2(2)	7.88 (8)	2.56(4)
2	8.0(1)	7.8(2)	8.1(3)	8.6(2)	8.07 (8)	2.65(4)
(2 <sup>+</sup> ) <sup>0</sup>	9,3(3)		9.9(5)	10.4 (3)	9.86 (20)	3,23(7)
(2) <sup>0</sup>		10.0(4)	9.9(9)	10,5(5)	10.16(30)	3,33 (10)
1=3		12,5(6)	12.4(1.6)	12.1(1.1)	12.4 (5)	4.07 (16)
(1=3) <sup>0</sup>		13.1(6)	12.4 (1.6)	132(1.3)	13.0(5)	426(16)

As already discussed above, our data clearly con m the degeneration between states of di erent parity, for J > 0.

If we assume this degeneration as an input information we can obtain more precise estimates for the spectrum, thing together all the  $2^+$  and 2 states and the rst pair of 1=3 states. The resulting spectrum is reported in tab.9.

Besides these states we also obtained estimates for the third excitation in the  $2^+$ ; 2; 1=3 and 0 channels (see tab.4). However these estimates are a ected by a large uncertainty and we did not try to extrapolate a continuum limit value for the corresponding masses.

#### 5.2 The Isgur-Paton model

M ore than ten years ago Isgur and Paton suggested to describe the glueball spectrum of a generic gauge theory within the fram ework of a ux tuber odel. Up to our know ledge this is the only model which also incorporates the elects of the quantum uctuations of the ux tube in a consistent way (see below). We shall describe the IP model, directly in the (2+1) dimensional case in which we are interested. For a more detailed discussion and for the extension to (3+1) dimensions we refer to the original paper [4] and to [9]. An appealing feature of the IP models is its simplicity.

The starting point is the assumption that the glueballs are \rings of glue", namely that they are described by thin, oscillating, ux tubes which close upon them selves. This is the natural extension to the glueball case of the ux tube model which describes the mesons as ux tubes which end on quarks. The second, important, assumption of the model is the so called \adiabatic approximation" (which allows to explicitly quantize it). To understand this approximation, let us think for sim plicity of a circular ux loop of radius R. It can have two type of uctuations: phonon-like uctuations at a xed radius, and collective radial excitations. In the adiabatic approximation these two types of excitations are treated in a completely di erent way. The phonons are quantised as free harm onic oscillators, neglecting the radial excitations. Taking into account their contribution we can construct the total energy E<sub>tot</sub> of the ux loop. Then we quantize the radial excitations using the energy provided by the phonons as a xed background potential. Thus the problem of nding the mass eigenstates is reduced to the solution of a suitable radial Schrodinger equation in the only remaining variable R. To this end let us rst explicitly write E tot. The various phonons can only have frequencies which are multiples of 1=R. Since the circular loop is embedded in the 2+1 dimensional space, a phonon of frequency m = R will im ply an angular m om entum for the glueball of m (the sign depending on the clockwise or counter-clockwise nature of the phonon). Hence the total angular momentum due to the phonons is

$$J = \int_{m}^{X} m (n_{m}^{+} n_{m})$$
 (17)

where  $n_m^+$ ;  $n_m$  is the number of phonons with angular momentum + m and m respectively. The corresponding energy is

$$M = \int_{m}^{X} m (n_{m}^{+} + n_{m})$$
(18)

Som e rem arks are in order at this point.

- a] The role of the parity operator in this context is to interchange + and phonons. Thus we see that (for J > 0) excitations with the same angular momentum but di erent parity are degenerate in energy.
- b] As it always happens when looking to the quantum uctuations of a ux tube, the zero point energy of the oscillators gives a divergent contribution to the total energy. This divergence can be regularized for instance with the function regularization. The resulting, nite, contribution to the total energy is 13 = 1 where 1 = 2 R is the loop length. This term is the equivalent in this context of the well known \Luscher" term which is present in the ux tube m odels for the interquark potential [2, 3].
- c] In writing the total energy of the ux loop we must also take into account, in analogy to the interquark case, a contribution proportional to the length

of the loop and to the string tension: 2  $\,$  R and the possible existence of a constant term :  $c_0$  .

d] In the sum s of eq.(17,18) we must neglect the m = 1 phonons, since the oscillations with m = 1 are equivalent to in nitesim al rotations and translations. This has the important consequence that it is more di cult to construct a J = 1 or J = 3 excitation than the J = 2 one, which hence has a lower mass. This is indeed con m ed by the simulations and is one of the most appealing results of the IP model. The realization of the various angular momenta, with the sm allest possible total energy are listed in tab. 8.

Table 8: Phonon content of the various glueballs. The states are listed in order of increasing energy. For som e states we have listed som e possible di erent realizations.

$J^P$	$n_2$	n <sub>3</sub>	n <sub>4</sub>	М
0+	0	0	0	0
2	1	0	0	2 3
2 3 0 <sup>+</sup>	0	1	0	3
0+	2	0	0	4
1	1	1	0	5
1 0 <sup>+</sup> 2	0	2	0	5 6 6
2	1	0	1	
0	2	0	1	8

Taking into account all these features the total energy turns out to be:

$$E_{tot}(R) = 2 \quad R + q + \frac{M \quad 13=12}{R}$$
 (19)

However in working out eq.(19) we have considered the ux tube as an \ideal" string without thickness. We know that this is not the case. In fact such nite thickness of the ux tube has been recently observed with high precision exactly in the (2+1) dimensional Ising model that we are studying now [7] and has been found to be (for the range of scales typical of these glueball states) of the order of  $p^{-1}$  (see below for a more detailed discussion). This is actually a general feature of gauge models and a similar behaviour is expected also, for instance, for (3+1) dimensional SU (3) gauge theory. This fact is taken into account in the IP model, following the original suggestion in [4], by introducing a phenomenological parameter f which should soften the 1=R divergence as R ! 0. The nal form of E<sub>tot</sub> is thus:

$$E_{tot}(R) = 2 \quad R + q + \frac{M \quad 13=12}{R} (1 \quad \exp[f^{P} - R])$$
 (20)

The resulting radial Schrödinger equation can then be solved num erically so as to obtain the glueball spectrum and compare it with the Montecarlo results.

### 5.3 Comparison with Ising and SU (2) spectra and discussion.

The glueball spectrum that one obtains by solving the Schrödinger equation depends on the two phenom enological parameters  $c_0$  and f, and in principle one could try to tune these parameters so as to t the results of the M ontecarlo data. However there are some features of the model which are largely independent from these parameters and allow to discuss the reliability of the model in a more general way. We have reported in the fourth column of tab.9 the IP spectrum obtained by choosing the \ideal" string model with f = 1 and  $c_0 = 0^2$ . This could help to follow the forthcom ing analysis and the comparison between the IP model and our M ontecarlo results.

Let us rst distinguish the splitting among di erent angular momenta from that among di erent radial excitations at xed J. The pattern of the states with di erent angular momenta can be already seen, without solving the Schrodinger equation, looking at the  $E_{tot}$  behaviour as a function of J. In fact the  $E_{tot}$  pattern is essentially respected by the nalmass spectrum. In this respect we can see some peculiar features of the IP m odel (see tab.8):

- 1] The parity degeneration of the spectrum is present also in the IP model, and is one of its constituent features.
- 2] The lowest excitation (neglecting the radial excitations) above the  $0^+$  is the 2, while the 3 doublet (which are the lowest states in the 1=3 fam ily) has a higher mass.

3] The 0 state has a mass which is much larger than that of the 3 doublet.

W hile the rst two features agree very well with the M ontecarlo results (and in particular the second point is probably them ost appealing feature from a theoretical point of view of the IP m odel), the third one completely disagrees. Since it is a structural and unavoidable consequence of the IP m odel, it indicates that some drastic in provem ent of the m odel is needed to reach a m ore realistic description of the glueball pattern<sup>3</sup>

Let us now turn to the splitting of the radial excitations. By solving the the Schrodinger equation one can see the following features (see tab.9):

1] The radial splittings are, in general, sm aller than those between di erent angular momentum families. This agrees with the adiabatic approximation, which

 $<sup>^{2}</sup>$  A suitable tuning of f and  $c_{0}$  could lead to a better agreem ent with the M ontecarlo results, which how ever would probably be ctious and m isleading.

 $<sup>^{3}</sup>$ N otice, as a side rem ark, that the e ect of the f parameter is to increase the m asses of the 0+ fam ily and to decrease that of all the other angular m om enta, as f is decreased from 1 to 0. Thus point (3) above is not a ected by f.

however should require the radial splitting to be much sm aller than the angular momentum one, while in the spectrum the dierence is only of a factor of about two.

- 2] The radial splittings show a small monotone dependence on the value of the masses. They become smaller and smaller as the masses increase. Since the overall values of the masses at a xed J changes as f is changed, also the radial splittings show a corresponding small dependence on f.
- 3] C om paring the splittings predicted by the IP m odel and those found in the M ontecarlo simulation we see that the order of m agnitude is essentially the same, the IP ones being in general a bit larger than the M ontecarlo ones.

Table 9: C on parison between the Ising, SU (2) and  $\mathbb{P}$  spectra. In the last column we report the  $\mathbb{P}$  predictions for the glueball radii.

$J^{\mathbb{P}}$	Ising	SU (2)	$\mathbb{P}$	R <sub>m ax</sub> P —
0+	3.08(3)	4.763 (31)	2.00	0.50
(0 <sup>+</sup> ) <sup>0</sup>	5.80(4)		5.94	
(0 <sup>+</sup> ) <sup>00</sup>	7.97 (11)		8.35	
2	7.98 (8)	7.78(10)	6.36	0.65
(2) <sup>0</sup>	9.95 (20)		8.76	
0	10.0(5)	9.90 (27)	13.82	1.20
<b>(</b> 0) <sup>0</sup>	13.8(6)		15.05	
(1=3)	12.7 (5)	10.75 (50)	8.04	0.75

Looking at tab.9 we see that the major disagreement in the mass values is for the lowest state which is predicted to be too light. This is certainly a consequence of the fact that in this ideal string picture we have introduced no self repulsion term for the ux tube. Thus the lower states, and in particular the 0<sup>+</sup> ground state, are smaller (and consequently lighter) in the IP model than in the actual gauge model. It would be interesting, to test this picture, to have some idea of the \m ean radius" of the various glueball. This is indeed possible in the fram ework of the IP model, since from the num erical solution of the radial Schrödinger equation one can extract not only the eigenstates but also the eigenfunctions of the various glueballs which should coincide with the position  $R_{max}$  of the maxima in the corresponding probability distributions. The results for the lowest excitations (with the same choice  $c_0 = 0$  and f = 1 as above: \ideal" string), measured in units of 1= are reported in the last column of tab.9. These eigenfunctions are plotted (with the radial coordinate measured in units of 1= ) in g.3 for the lowest excitation

in each channel, while in g.4 we have plotted the rst three excitations in the  $0^+$  channel.

The fact that we have studied in particular the Ising model, allows us to give a somehow more quantitative evidence in favour of the above discussion. In fact a lower bound for the radius at which the free ux tube picture should break down, and some self-interaction of the ux tube must be taken into account, is certainly given by the thickness of the ux tube itself. The value of this thickness has been studied in great detail, in the case of the three dimensional Ising model in [7]. It turns out that the thickness is a function of the length of the tube (in our case 2 R). and that the functional form of the dependence of on R is an universal function which only depends on the type of boundary conditions of the ux tube. In the case in which we are interested the law is [3, 7]:

$$^{2} = \frac{1}{2} \log (2 P R) + b$$
 (21)

where b is a non-universal constant which depends on the details of the m odel. In the case of the Ising m odel this constant has been measured with high precision in [7]. Plugging its value in eq.(21) and choosing  $P^{-} = 0.50$ , namely the radius predicted by the IP m odel for the 0<sup>+</sup> glueball, we nd that  $P^{-}$  0:6. This gives an independent evidence that exactly for the lowest m assistate the ux tube picture m ust necessarily break down, and that som e kind of self-interaction of the ux tube with itselfm ust be taken into account.

The ux tube picture which emerges from the above considerations is strongly supported by the comparison, made in tab.9, with the SU (2) spectra in (2+1) dimensions (data taken from ref.[8, 9]). It is in fact very interesting to see that, again, the major disagreem ent between the two spectra is in the lowest state, which is the one with the smallest radius, while states with higher mass (and larger size) show a remarkable agreem ent, not only in the pattern of the various states, but also in their numerical value. As mentioned above, for the lowest state, it is the ux picture itself that breaks down and the gauge group becomes important. On the contrary for the higher states the choice of the gauge group seem s to be inin uent. This observation supports the idea, discussed in the introduction, that these massive spectra share some sort of \super-universality" as a consequence of the fact that their general features are all described by the same ux tube model. This \super-universality. It would be very interesting to test this conjecture with some other glueball spectra in (2+1) dimension.

The overall in pression from this analysis is that in general, the idea that the glueball spectrum could be described by some type of ux tube model is strongly supported by our results, and in particular by the fact that the higher states of the spectrum seems to be independent from the gauge group. The IP model, which is the simplest possible realization of such a ux tube, seem s able to catch (at least at a qualitative level) some of the relevant features of the glueball spectrum. However

it has also some serious draw backs which cannot be solved by simply tuning the  $c_0$  and f parameters and certainly require some improvements and new ideas.

### 6 Conclusions

For the rst time we present a detailed study of the glueball-spectrum of the Isinggauge theory in 2+1 dimensions. The simulations have been performed with a local dem on-algorithm in Multi-spin-coding technique. In order to obtain accurate results for the spectrum , and in particular to obtain results for secondary states in a given channel we used the variational technique discussed in refs. [16, 17]. We obtained reliable estimates for 11 m asses in total for 5 channels. We compared our M ontecarlo results for the 0<sup>+</sup> state with those of biased inhom ogeneous di erential approximants of a low temperature expansion [19]. The results are consistent, but certainly our M C result is more accurate for close to criticality. We studied the scaling of the masses with the square root of the string tension and extrapolated their values to the continuum limit. These results were then compared with those obtained in perturbation theory for the (2+1) dimensional <sup>4</sup> model. We found an excellent agreem ent, and our error-bars are considerably sm aller than those of the estimates obtained with perturbation theory. In order to test the ux-tube picture of the glueball discussed in the introduction we com pared our M ontecarlo results for the Ising m odelwith m asses obtained from the IP m odeland M ontecarlo results for the SU (2) gauge theory [4, 8]. We found a remarkable agreem ent between the SU (2) and the Ising spectra except for the lowest state  $0^+$ . We also observed that the IP model is able to describe (at least at a qualitative level) some of the relevant features of the glueball spectrum. These results support the idea that the large distance properties of any (lattice) gauge theory in the con ning phase can be described by a very general and simple ux tube model, and that such a picture breaks down on scales comparable with the ux tube thickness, where the selfinteraction of the ux tube becomes in portant. This scale, in the Ising case seem s to coincide with that of the  $0^+$  glueball. The fact of working in (2+1) dimensions allowed us to deal with a simpli ed theoretical setting and thus to test in a rather rigorous way the IP model, which is the simplest possible realization of a ux tube m odel. A sm entioned above the IP m odel correctly describes som e of the features of the spectrum, how ever it has also some serious draw backs which cannot be solved by simply tuning the various phenom enological param eters of the model and certainly require som e im provem ents and new ideas.

F inally it is important to stress that, by means of a suitable duality transform ation, all our results are also valid in three dimensional spin Ising model. It would be very interesting to see if the know ledge of the rst states of the spectrum could give us some hint toward a better understanding of the three-dimensional Ising model.

#### A cknow ledgem ents

W e thank F G liozzi, K P inn, P P rovero and S.V intiform any helpfuldiscussions. M.Haænbusch expresses his gratitude for support by the Leverhulm e Trust under grant 16634-AOZ-R 8 and by PPARC.

### References

- [1] P.Olesen, Phys. Lett. B 160 (1985) 144.
- [2] M. Luscher, K. Sym anzik, and P. Weisz, Nucl. Phys. B 173 (1980) 365.
- [3] M. Luscher, Nucl. Phys. B 180 (1981) 317
- [4] N. Isgur and J.Paton, Phys. Rev. D 31 (1985) 2910
- [5] For a review of m ost recent results see for instance:

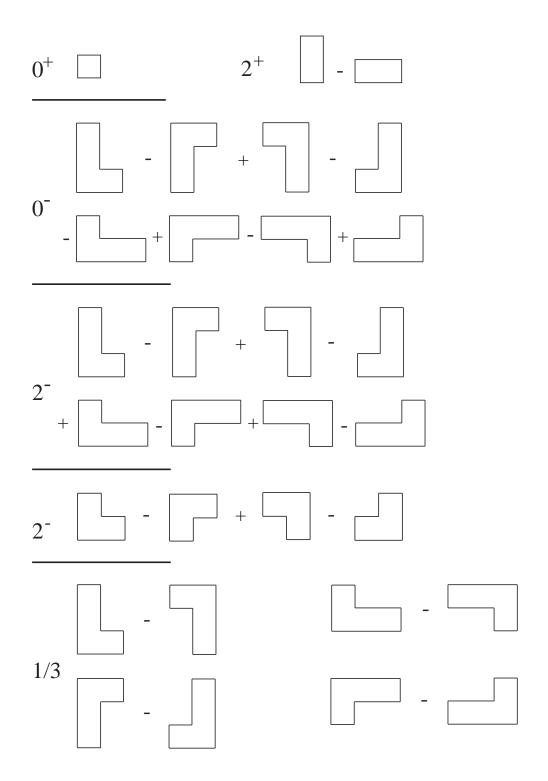
M.Baker, J.S.Ball, N.Brambilla, G.M.Prosperiand F.Zachariasen, preprint hep-ph/9602419 and references therein.

- [6] See for instance: M Caselle, R Fiore, F G liozzi, P Provero and S.V inti, Int. Journal of M od. Physics 6A (1991) 4885
- [7] M Caselle, F G liozzi, U. Magnea and S.V inti, Nucl. Phys. B 460 (1996) 397.
- [8] M. Teper Phys. Lett. 289B (1992) 115
- [9] T.M oretto and M. Teper, preprint hep-lat/9312035
- [10] M Caselle and M Hasenbusch, in preparation
- [11] M. Creutz, Phys. Rev. Lett. 50 (1983) 1411, M. Creutz, G. Bhanot and H. Neuberger, Nucl. Phys. B 235 [FS11] (1984) 417
- [12] K.Rummukainen, Nucl. Phys. B 390 (1993) 621
- [13] R. Ben-Av, D. Kandel, E. Katznelson, P.G. Lauwers and S. Solomon, J. Stat.Phys.58 (1990) 125
- [14] G Carlino and M Hasenbusch, in preparation
- [15] M. Henkel, J.P. Mys. A 20 3969 (1987) M.A. Novotny, Nucl. Phys. B (proc. suppl.) 20, 122 (1991);
- [16] A.S.K ronfeld Nucl. Phys. B 17 (Proceeding Supplement) (1990) 313
- [17] M.Luscher and U.W ol, Nucl. Phys. B 339 (1990) 222.

- [18] M. Hamermesh, Group Theory and its Application to Physical Problem s, Reading Mass.: Addison-Wesley, 1962
- [19] H A risue and K .Tabata, Phys. Lett. B 322 (1994) 224; Nucl. Phys. B 435 (1995) 555
- [20] M E.Fisher and H.Au-Yang, J.Phys. A 12 (1979) 1677
- [21] A J. Liu and M E. Fisher, Physica A 156 (1989) 35
- [22] J.C. Le Guillou and J.Zinn-Justin, Phys.Rev.B 21 (1980) 3976.
  For a review of most recent results on the critical indices and coupling of the three dimensional Ising model see:
  H W. Blote, E. Luijten and J.R. Heringa, J. Phys. A 28 (1995) 6289, and references therein.
- [23] R.Gupta and P.Tam ayo, LAUR-96-93, cond-m at 9601048.
- [24] G.Munster, Nucl. Phys. B 340 (1990) 559
- [25] S.-Y. Zinn and M. E. Fisher, Physica A 226 (1996) 168
- [26] M Hasenbusch and K Pinn, Physica A 192 (1993) 342.
- [27] M Caselle, R Fiore, F G liozzi, M Hasenbusch, K Pinn and S.V inti, Nucl. Phys. B 432 (1994) 590.

#### Figure Captions

- Fig.1 Some lattice realizations of the operators discussed in sect.3.2. To clarify the role of the various sym metries, for the 2 and 1/3 channels we have shown respectively two and four dierent realizations. For the  $0^+$ , 0 and  $2^+$  only the simplest possible realizations are shown.
- Fig.2 Approximants of at = 0:75632 for a large range of  $[K/L_{1}M]$ . The continuum line and the two dotted lines denote the mean value and the error of our montecarlo estimate : = 4:64(3). The sym bols correspond to di erent values of K.O pen circles: K = 4, squares: K = 5, black circles: K = 6, triangles: K = 7.
- Fig.3 Eigenfunctions obtained with the \idealstring" IP model ( $c_0 = 0, f = 1$ ) for the lowest excitation in each channel. The radial coordinate is measured in units of 1=<sup>P</sup>. The four curves correspond, in order of increasing radius, to the 0<sup>+</sup>, 2, 3 and 0 states.
- Fig.4 Same as g.3, but for the ground state and the two rst radial excitations of the  $0^+$  channel.



4.85 4.75 4.65 0 Ο 0 ▲ 0 0 4.55 × 0 0 4.45 0 4.35 4.25 6 M 2 4 8 10 12 0

Fig. 2

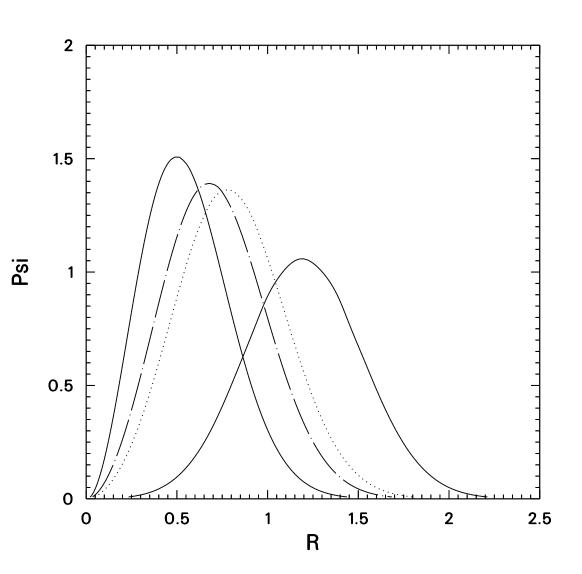


Fig. 3

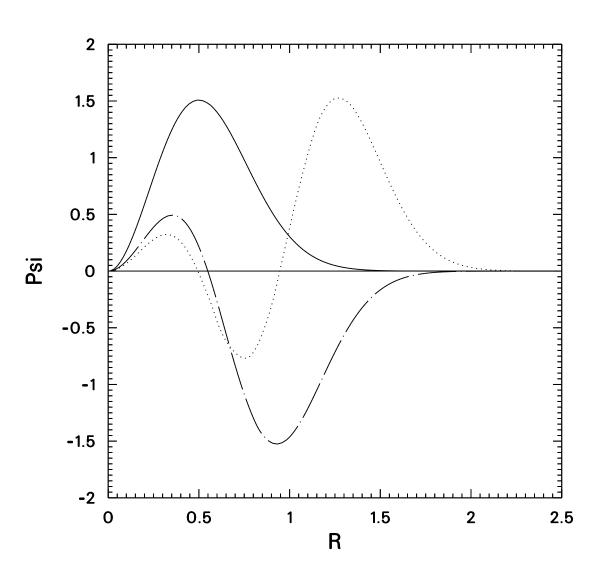


Fig. 4