# Heavy quark free energies, potentials and the renorm alized Polyakov bop

O.Kaczmarek<sup>a</sup>, F.Karsch<sup>a</sup>, P.Petreczky<sup>b</sup>, F.Zantow<sup>a</sup>

<sup>a</sup>Fakultat fur Physik, Universitat Bielefeld, D-33615 Bielefeld, Germany

<sup>b</sup>Physics Department, Brookhaven National Laboratory, Upton, NY 11973 USA

We discuss the renormalized free energy of a heavy quark anti-quark pair in the color singlet channel for quenched and fullQCD at nite temperature. The temperature and mass dependence, as well as its short distance behavior is analyzed. U sing the free energies we calculate the heavy quark potential and entropy in quenchedQCD. The asymptotic large distance behavior of the free energy is used to de ne the non-perturbatively renormalized Polyakov loop which is wellbehaved in the continuum lim it. String breaking is studied in the color singlet channel in 2- avorQCD.

#### 1. Introduction

Polyakov loop correlation functions are generally used to analyze the tem perature dependence of con nement forces and the screening in the high temperature phase of QCD. The Polyakov loop correlation functions are directly related to the change in free energy arising from the presence of a static quark anti-quark pair in a thermal medium, hTrL (x)TrL<sup>y</sup>(0)i exp (  $F_{qq}(\dot{j}x\dot{j}T)=T$ ) [1,2]. Nonetheless, over the years it has become custom ary to call this observable the heavy quark potential at nite tem perature. The role of any additional entropy contribution at nite tem perature thus has been ignored. Wewill discuss here a rst calculation of the access energy (potential) from the access free energy of static heavy quark sources.

We will concentrate on results from calculations of the singlet free energy,  $F_1$  ( $\dot{x}$ , $\dot{y}$ T)=T =

 $\ln \operatorname{Fr}(\mathbf{x}) \operatorname{L}^{\vee}(0)$  i and will present results on color averaged and octet free energies elsewhere. The operator used to calculate  $\operatorname{F}_1$  is not gauge invariant. Calculations thus have been performed in Coulomb gauge. It has been shown in [3] that this approach is equivalent to using a suitably dened gauge invariant (non-local) operator for the singlet free energy. The Polyakov loop, calculated on the lattice, is ultra-violet divergent and needs to be renorm alized to become a meaningful observable in the continuum limit. We will do so by renorm alizing the free energies at short distances. Considering that no additional divergences arise from therm alle ects and that at short distances the heavy quark free energies will not be sensitive to medium e ects, renorm alization is achieved through a matching of free energies to the zero tem perature heavy quark potential. U sing the large distance behavior of the renorm alized free energies we can de ne the renorm alized Polyakov loop which is well de ned also in the continuum limit.

#### 2. The renorm alized free energy

At small distances the free energy of a quark anti-quark pair should essentially be tem perature

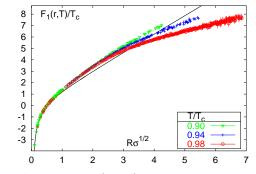


Figure 1. Renorm alized singlet free energy below  $T_c$ . The solid line indicates the T = 0-potential [4].

P resented by O.Kaczm arek. This work is supported by BM BF under grant No.06B IIO2 and DFG under grant FOR 339/2-1.PP.isGoldhaberFellow supported by the contract DE-AC02-98CH10886 with the U.S.D epartment of E nergy.

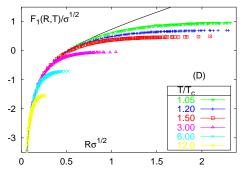


Figure 2. Renorm alized singlet free energy above  $T_c$  together with the potential at T = 0 [4].

independent at distances which are smaller than the average separation between partons in the thermal medium. Therefore, in the limit of small R =  $j_{R}j_{j}$  the heavy quark free energy  $F_1(R;T)$  is supposed to be given by the heavy quark potential,  $V_{qq}(R)$ , at zero tem perature. By m atching  $F_1(R;T)$  to the T=0-potential small R, the divergent self-energy contributions to the free energy are rem oved.

The singlet free energy (Fig. 1) coincides with the T = 0-potential at short distances and shows no temperature dependence up to  $R^{1}$  1. There is a signi cant overshooting of  $F_1$  relative to the T = 0-potential which m ay be understood in terms of string uctuations. At large separation  $F_1$  shows con ning behavior with a string tension that is decreasing with increasing tem – perature. This is a rst indication that there are entropy contributions at large separations, while at sm all R the entropy is zero.

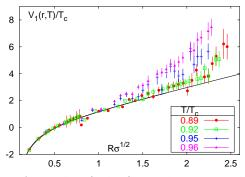


Figure 3. Color singlet internal energy at three di erent values below  $T_c$ . The solid line is the zero tem perature potential.

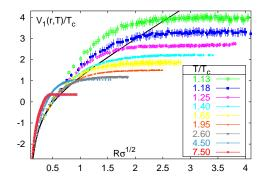


Figure 4. Color singlet internal energy above  $T_c$ .

Above  $T_c$  (Fig. 2) the free energy is again T-independent at small distances and coincides with the T = 0-potential at su ciently small R. W ith increasing temperature screening sets in at shorter separation.

# 3. Internal energy and entropy

The free energy has a quite complex Rdependence. It is not only determined by the potential energy but contains entropy contributions, which are also R-dependent ( $F_1(R;T) = V_1(R;T)$ ) TS<sub>1</sub>(R;T)). The singlet free energy is temperature independent at su ciently small distances, while it gets T-dependent at large R. This leads to a vanishing entropy at small separation and a non-vanishing entropy at large R.

In order to separate both contributions to the free energy, we calculate the derivatives with respect to T ,

$$V_1 (R;T) = T^2 \frac{(\theta F_1 (R;T))=T}{(\theta T)}$$
 (1)

In Fig. 3 the internal energy for three di erent tem peratures below  $T_c$  is shown. At small distances the data coincide with the T = 0-potential, while at large separations they tend toward larger values with increasing tem perature. This is in contrast to the behavior of the free energy (Fig.1) and shows that entropy contributions play a major role at nite tem perature.

The internal energies above  $T_c$  (Fig. 4) also show major di erences compared to the free energy. In the limit of small separations they turn into the T = 0-potential. At intermediate R the potential becomes narrower (overshooting) which is a consequence of screening and nally leads to a at potential at large distances. This behavior indicates that also above  $T_c$  the free energy is not only controlled by the internal energy itself.

## 4. The renorm alized Polyakov loop

U sing the renorm a lized free energies from Fig.2 we can de ne the renorm a lized Polyakov loop [2],

$$L^{ren} = exp \qquad \frac{F_1 (R = 1;T)}{2T}$$
 : (2)

In quenched QCD it is zero below  $T_{\rm c}$  by construction. L  $^{\rm ren}$  does not depend on N  $\,$  and is well behaved in the continuum limit.

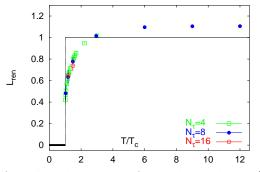


Figure 5. The renorm alized Polyakov loop, L<sup>ren</sup>.

### 5. FullQCD

The concepts presented above can be extended to the case of full QCD, where string breaking has been observed in Polyakov loop correlation functions in [5]. In Fig. 6 the renormalized singlet free energies in 2- avorQCD for three di erent quark masses are shown. They tend towards the T = 0-potential at sm all R and get constant at large distances due to the breaking of the string. This behavior m ight be explained by the model for string breaking proposed in [6],

$$F_1(R) = R \frac{12R}{12R} e^{!R^2} 1 e^{!R^2} A (3)$$

The lines in Fig.6 show the results of a t of (3) using the zero tem perature string tension, , and

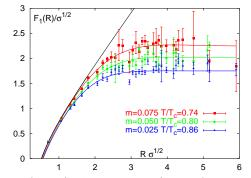


Figure 6. Singlet free energies for 2- avor full QCD at = 3.48 on  $16^3$  4 lattices.

two t parameters ! and A. The data seem to be well described by this Ansatz.

## 6. Conclusions

W e have discussed the renorm alized color singlet free energy in quenched QCD as well as 2avor QCD. It was shown that F<sub>1</sub> is not only given by the potential energy, but entropy contributions play a major role at large distances. First results for the potential energy were presented and show a quite di erent behavior com pared to the free energy.

The results in 2- avorQCD show that the concepts, developed in quenched QCD, can be extended to full QCD. The data can be well described by a string model inspired Ansatz proposed in [6]. A more detailed analysis of the tem perature and m ass dependence, as well as a closer look to the short distance regime, is needed.

The large distance behavior of the free energy was used to calculate the renorm alized Polyakov loop, which is well behaved in the continuum lim it.

#### REFERENCES

- L.G.M cLerran and B.Svetitsky, Phys.Rev. D 24 (1981) 450
- O.Kaczmarek et al., Phys.Lett.B 543 (2002)
  41
- 3. O.Philipsen, Phys. Lett. B 535 (2002) 138
- S.Necco and R.Sommer, Nucl. Phys. B 622 (2002) 328
- C. DeTar et al., Phys. Rev. D 59 (1999) 031501
- 6. D.Antonov et al, JHEP 0308 (2003) 011