On the continuum lim it of gauge- xed com pact U (1) lattice gauge theory

Subhasish Basak^a, Asit K De^{by}and Tilak Sinha^{bz}

^aD epartm ent of Physics, University of Maryland, College Park, MD 20742, USA ^bT heory G roup, Saha Institute of Nuclear Physics, 1/AF, Salt Lake, Calcutta 700064, India

A bstract

We investigate the continuum lim it of a compact formulation of the lattice U (1) gauge theory in 4 dimensions using a nonperturbative gauge- xed regularization. We indicker evidence of a continuous phase transition in the pure gauge theory for all values of the gauge coupling (with gauge symmetry restored). When probed with quenched staggered fermions with U (1) charge, the theory clearly has a chiral transition for large gauge couplings. We identify the only possible region in the parameter space where a continuum lim it with nonperturbative physics may appear.

Introduction

A lthough quantum eld theories were rst form ulated on the lattice regulator to investigate the nonperturbative properties of Q uantum C hrom odynam ics, the lattice regulator can be useful in general to study nonperturbative behavior of any eld theory, in particular the theories involving nonasym ptotically-free couplings. In this paper, we have looked at Q uantum E lectrodynam ics (QED) which on the lattice can be form ulated in terms of compact group-valued gauge elds in the usual W ilson approach, or in terms of noncompact gauge elds as in the continuum. The noncompact form ulation does not allow any nonperturbative behavior in the pure gauge sector (it does show nonperturbative behavior only in the presence of ferm ions). However, the compact form ulation allows for self-interaction of gauge elds on the lattice regulator and hence it is interesting to study its phase structure and possible continuum lim its. O bviously for it to be a viable regularization, the lattice theory m ust have a weak coupling continuum lim it that would produce free photons in the pure gauge sector. O nce it has the expected weak coupling continuum lim it, one is interested in nding a continuum lim it with possible nonperturbative properties.

It is well known that compact form ulation of U (1) gauge theory (with or without ferm ions) on the lattice has at least two di erent phases: a weak coupling phase (with usual QED -like properties on the regulator) called the C oulom b phase and a strong coupling con ning phase which resembles QCD (again on the lattice regulator) in m any ways - existence of gauge balls, con nem ent, nonzero chiral condensate, appearance of G oldstone bosons etc. To rem ove the regulator, there ought to be a continuous phase transition in the interm ediate region. Num erical studies have found the existence of such a phase transition [1, 2], but the order of the phase transition is generally accepted as rst order.

em ail: sbasak@physics.um d.edu

^yem ail: de@ theory.saha.emet.in

^zem ail: tilak@ theory.saha.emet.in

A continuum lim it from the con nem ent phase sustaining the properties of the con nem ent phase would imply a hitherto unknown continuum abelian gauge theory which is likely to correspond to a non-trivial xed point.

As far as continuum limits from the C oulom b phase is concerned, one would have to imagine that the critical manifold (obtained by appropriately expanding the parameter space) is not too far away from the weak coupling region since perturbative results on lattice match excellently with our familiar continuum QED. However, the lack of a continuum limit for compact lattice QED in the weak coupling region means that the issue of triviality (existence of Landau poles etc.) cannot really be answered in a genuine (nonperturbative) way.

W ith the addition of a nonm in in alplaquette term in the gauge action [3], there is new evidence that the C oulom b-con nem ent transition in the pure gauge theory is rst order [4]. Only with inclusion of ferm ions (with a four ferm ion interaction [5, 6]), there is indication of a continuous phase transition.

In this paper we make an exploratory study of possible continuum limits of a compact lattice form ulation of pure U (1) gauge theory using a di erent regularization in 4 space-time dimensions. We also probe the pure gauge theory by quenched staggered fermions which have U (1)-charge. This regularization of lattice U (1) theory was originally devised to 'tame' the 'rough gauge' problem of lattice chiral gauge theories [7]. Because of the gauge-invariant measure and the lack of gauge-invariance of the lattice chiral gauge theories, the longitudinal gauge degrees of freedom (lgdof) couple nonperturbatively to the physical degrees of freedom. To decouple the lgdof which are radially frozen scalar elds, a nonperturbative gauge xing scheme (corresponding to a local renorm alizable covariant gauge xing in the naive continuum limit) for the compact U (1) gauge elds was proposed [8]. A key feature of this gauge xing scheme is that the gauge xing term is not the exact square of the expression used in the gauge xing condition and as a result not BRST-invariant (as required by N euberger's theorem [9] for compact gauge xing). It has, in addition, appropriate irrelevant terms to make the perturbative vacuum U $_x = 1$ unique. Because the gauge xing term obviously breaks gauge invariance, one needs to add counterterms to restore manifest gauge symmetry.

The parameter space of this regularization of compact U (1) theory now includes the gauge coupling, the coe-cient of the gauge xing term and the coe-cients of the counterterm s. In this extended parameter space it has been shown [10] that for a weak gauge coupling (g = 0.6) there exists a continuous phase transition at which the U (1) gauge symmetry is restored and the continuum theory of free photons emerge. In this study, determ ination of the phase diagram and the critical region as extensively as possible is very important because we are dealing with a gauge-noninvariant theory in general and it is necessary to have freedom along the critical manifold so that irrelevant parameters can be appropriately tuned to restore gauge invariance (protecting the theory from a violation of unitarity).

Scanning a wide range of all the three param eters, in the pure gauge theory we have found phase transitions between a phase with broken rotational symmetry (FM D phase) and one with rotational symmetry (FM phase). The FM FM D transition is the place where the gauge symmetry gets restored. To recover Lorentz invariance in the continuum, the FM FM D transition needs to be approached from the FM side.

Probing the pure gauge theory with quenched U (1)-charged ferm ions, we have also found evidence for a chiral transition for large gauge couplings although in this exploratory study we could assess its approximate location in a limited region of the parameter space. We have looked for chiral condensates only near the FM -FM D transition, because this is where the gauge symmetry is restored.

From our num erical evidence we expect that the chiral phase transition intersects the FM -FM D phase transition at the tricritical line where the order of the FM -FM D transition changes. The region of the FM -FM D transition where the chiral condensate is nonzero seem s to be rst order. The intersection region of the chiral and the FM -FM D transitions thus seem s to be the only candidate where a continuum limit with nonperturbative properties m ay be achieved.

A prelim inary account of our work can be found in [11].

2

The Regularization

The action for the compact gauge- xed U (1) theory [8], where the ghosts are free and decoupled, is:

$$S[U] = S_{\alpha}[U] + S_{\alpha f}[U] + S_{ct}[U]; \qquad (1)$$

 S_q is the usual W ilson plaquette action,

$$S_{G} = \frac{1}{g^{2}} X_{x < x} (1 \text{ ReU } x)$$
 (2)

where g is the gauge coupling and U $_{\rm x}$ is the group valued U (1) gauge eld.

 S_{gf} is the BRST-noninvariant compact gauge xing term,

$$S_{gf} = \sim \begin{pmatrix} X & X & X \\ 2 & (U)_{xy} 2 & (U)_{yz} & B_x^2 \\ xyz & x \end{pmatrix}$$
 (3)

L

where \sim is the coe cient of the gauge xing term, 2 (U) is the covariant lattice Laplacian and

$$B_{x} = \frac{X}{2} + \frac{A_{x} + A_{x}}{2}^{2};$$
(4)

where A $_x = \text{Im U}_x$. As mentioned in the Introduction, S_{gf} is not just a naive transcription of the continuum covariant gauge xing term, it has in addition appropriate irrelevant terms. This makes the action have an unique absolute minimum at U $_x = 1$, validating weak coupling perturbation theory around g = 0 or $\sim = 1$ and in the naive continuum limit reduces to 1=2 d^4x (@ A $)^2$ with $= 1=(2\sim g^2)$.

Validity of weak coupling perturbation theory together with perturbative renormalizability helps to determ ine the form of the counter term s to be present in S_{ct} . It turns out that the most important gauge counterterm is the dimension-two counterterm, namely the gauge eld mass counterterm given by,

$$S_{ct} = \bigcup_{x} + \bigcup_{x}^{y} :$$
 (5)

In the pure bosonic theory there are possible marginal counterterms including derivatives. However, in the investigation of the gauge- xed theory as given, the dimension-two counterterm has been mostly considered, because it alone could lead to a continuous phase transition that recovers the gauge symmetry. It was argued that the marginal counterterm s would not possibly create new universality classes for the continuum theory corresponding to large ~ (for a discussion on other counterterms, please see [8, 10]).

O urphilosophy here has been an usualone, i.e. to take a lattice theory given by (1) having the expected weak coupling results, and then try and nd out the strong coupling properties of the same theory.

Inform ation about the phase diagram of the model can be obtained in the constant eld approximation, rst by expanding the link eld U $_x$ = exp igA $_x$ around U $_x$ = 1 and then requiring the gauge potential A to be constant (thus all the term s containing derivatives of A vanish). Since the W CPT is de ned around U $_x$ = 1, the classical potential V_{cl} is the leading order approximation of the eld vector potential and is given by,

$$V_{cl} = g^{2} A^{2} + +$$

$$\frac{g^{4}}{2} A^{2} A^{2} + \frac{g^{4}}{4} + \frac{g^{4}}{4} A^{2} A^{4} + \frac{g^{4}}{4} + \frac{g^{4}}{4} A^{2} A^{4} + \frac{g^{4}}{4} + \frac{g^{4}}{4} A^{2} A^{4} + \frac{g^{4}}{4} + \frac{g^{4}}{4} A^{4} + \frac{g^{4}}{4} A^{4}$$

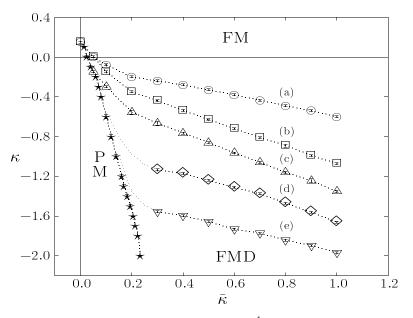


Figure 1: Phase diagram of pure U (1) gauge xed theory on 10^4 lattice. FM -FM D transition for di erent gauge couplings: (a) g = 0.8 (), (b) g = 1.0 (2), (c) g = 1.1 (4), (d) g = 1.2 (3), (e) g = 1.3 (5). The line joining the ?-symbols separates the PM phase from the FM and the FM D phases. The PM transition line does not depend too much on the gauge coupling and an average line is drawn here for clarity.

where the dots represent term s of higher order in g^2 . Since the perturbation theory is de ned around g = 0 or $\sim = 1$, the classical potential is expected to be reliable at least for the region of large \sim .

From (6) it follows that for > 0, the gauge boson mass is nonzero and V_{cl} has a minimum at A = 0. The region > 0 therefore is a phase with broken gauge symmetry { the FM phase.

For < 0, the m in imum of V_{cl} shifts to a nonzero value:

$$A = \frac{j j^{\frac{1}{4}}}{3q^2} \quad \text{for all}$$

im plying an unusual phase with broken rotational symmetry in addition to the broken gauge symmetry { we call it the directional ferrom agnetic phase (FMD) [8].

For = 0 _c the m in imum of V_{cl} is at A = 0 and at the same time the gauge boson m ass vanishes, thus gauge symmetry is restored which signals a continuous phase transition or criticality.

For large enough ~ the presence of the A^6 term in the gauge xing action (3) produces a continuous phase transition FM & FM D at which the gauge boson m ass scales to zero and hence the gauge sym m etry is restored. The continuum limit now can be taken by approaching FM -FM D transition from within FM phase.

Numerical Simulation and Results

To obtain the phase diagram of the gauge- xed pure U (1) theory, given by the action (1), in (; ~) -plane for xed values of the gauge coupling g, we de ned the following observables (for a L⁴-lattice):

$$E_{P} = \frac{1}{6L^{4}} X ReU_{X}$$
(7)

$$E = \frac{1}{4L^4} X ReU_x$$
(8)

$$V = \begin{array}{c} & V \\ & \mu \\ & \mu \\ & \frac{1}{4} \\ & \frac{1}{L^4} \\ & x \end{array} \quad \text{Im } U_x \\ & x \end{array} \qquad (9)$$

 E_P and E are not order parameters but they signal phase transitions by sharp changes. We expect $E \notin 0$ in the broken symmetric phases FM and FM D and E = 0 in the symmetric (PM) phase. Besides, E is expected to be continuous at a continuous phase transition (in nite slope in the in nite volum e limit) and show a discrete jump at a rest order transition [10, 12]. The true order parameter is V which allows us to distinguish the FM D phase (where V $\notin 0$) from the other phases where V = 0.

The M onte C arlo simulations were done with a 4-hit M etropolis algorithm on a variety of lattice sizes from 4^4 to 16^4 , although investigations were mostly done on 10^4 lattices. The phase diagram was explored in (;~)-plane at gauge couplings g = 0.6; 0.8; 1.0; 1.1; 1.2; 1.3 and 1.4 over a range of 0.30 to -2.30 for and 0.00 to 1.00 for ~. The autocorrelation length for all observables was less than 10 for 10^4 lattices and each expectation value was calculated from about a thousand independent con gurations.

Figure 1 collectively shows the phase diagram in (;~)-plane for the di erent gauge couplings. The diagram looks qualitatively the same for all gauge couplings. For zero or sm all values of ~, there is a FM -PM transition. The FM -FM D transition which ensures recovery of the gauge sym metry is obtained at larger nite values of the coupling ~. As seen from the gure, the FM -FM D transition can be approached by tuning just one parameter, namely, for given values of g and ~.

The phase diagram and behavior of the theory at g = 0.6 was investigated before [10]. We have recon m ed the results of [10] and for reasons of clarity g.1 does not include the data for g = 0.6. At weaker gauge couplings g = 0.6; 0.8; 1.0 the FM -FM D transition (the dotted lines roughly parallel to the ~-axis) appears to be continuous. On the other hand, for stronger gauge couplings g = 1.1; 1.2; 1.3and also g = 1.4 (although not shown in g.1) this transition is rst order for smaller values of ~ and is continuous for larger values of ~. The critical value of ~ at which the order changes shifts to larger values with increasing gauge coupling. In this exploratory study we have not determ ined the precise value of the above m entioned critical ~ for the whole range of gauge couplings investigated.

The order of the FM -FM D phase transition is inferred from the change of E with . A E versus plot is shown here only for a stronger gauge coupling, discussed next.

Figure 2 which depicts the nature of change of E versus across the FM -FM D transition at g = 1.3, $\sim = 0.4$ for (a) 10^4 and (b) 16^4 lattices, shows a discrete jump, implying a rst order transition. A lthough the gure is presented only for g = 1.3, our observation is that at ~ 0.4 and g & 1.1 the FM -FM D transition seems to be rst order, whereas for g < 1.1 and any \sim (large enough to accome odate a FM -FM D transition) this transition is continuous.

At large gauge couplings (g & 1:1), when we increase the value of ~, however, the discrete jump of E , as changes across the FM -FM D transition, disappears. This is clearly shown in g.3 for g = 1:3 and ~ = 0:8 for (a) 10^4 and (b) 16^4 lattices. This actually would indicate a revival of a continuous FM - FM D transition at these couplings. From our experience it is reasonable to expect that for a larger gauge coupling, the transition would still remain continuous if ~ is made large enough.

C learly there is a huge qualitative di erence between gs2 and 3 in the nature of change of E versus across the FM -FM D transition. P lease note that the scales of the gs. 2 (a) and 3 (a), which show data for only the 10^4 lattices, are exactly the same. In addition, although the gs. 2 and 3 are shown only for 10^4 and 16^4 lattices, we have actually looked at all the observables on lattices from 4^4 all the way up to 16^4 , and we have seen that the qualitative di erence discussed above gets only m ore pronounced at larger lattices. At ~ = 0.4, as shown in gs. 2 (a) and (b), the discrete jump of E gets distinctly sharper on

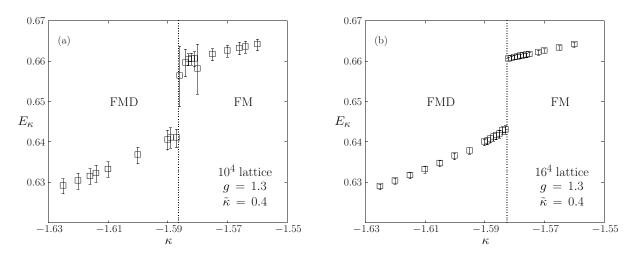


Figure 2: Discontinuity in E (for large gauge coupling) across FM -FMD transition (the dotted line) for (a) 10^4 and (b) 16^4 lattices

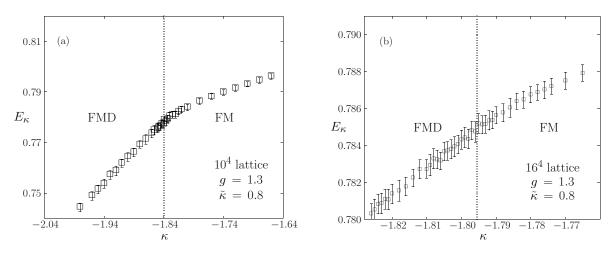


Figure 3: Continuous change in E (for large gauge coupling) across FM -FMD transition (the dotted line) at larger \sim , for (a) 10^4 and (b) 16^4 lattices

the 16^4 lattice. On the other hand, at ~ = 0.8 as shown in g. 3(a), E is quite continuous across the FM -FM D transition on 10^4 lattices. Even a ne resolution of data points separated by = 0.001 does not show any discontinuity. A swe go to 16^4 lattices as shown in g. 3(b), we critically investigate only the region around the transition (which obviously shifts a little with the change of lattice size) and absolutely no discontinuity is found with our resolution. In addition, a hint of a S-shape around the transition is visible which promises to evolve into an in exion with in nite slope at the transition in the therm odynam ic lim it.

W e have probed the gauge- xed pure gauge system by quenched staggered ferm ions with U (1) charge by m easuring the chiral condensate

h
$$i_{m_0} = \frac{1}{L^4} \bigwedge_{x} M \bigwedge_{xx}^{1} i$$
 (10)

as a function of vanishing ferm ionic bare mass m_0 . M is the ferm ion matrix. The chiral condensates are computed with the Gaussian noise estimator method [14]. Anti-periodic boundary condition in one direction is employed.

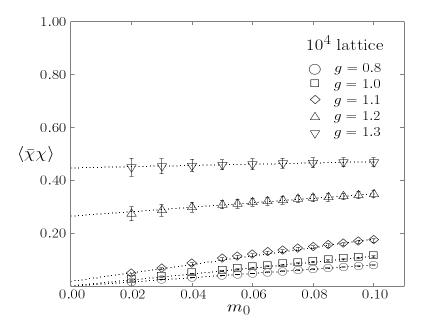


Figure 4: Quenched chiral condensate on 10^4 lattice as a function of m₀ for di erent g at ~ = 0.4.

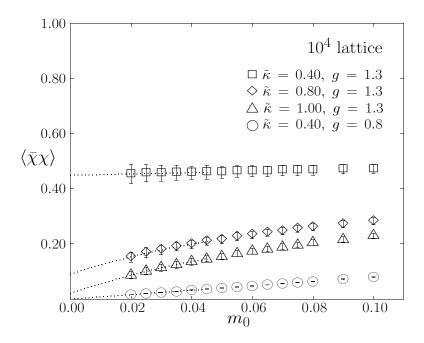


Figure 5: Quenched chiral condensate on 10^4 lattice as a function of m₀ for di erent ~.

Figure 4 shows quenched chiral condensates near the FM -FM D transition (rem aining in the FM phase) obtained on 10^4 lattice for di erent gauge couplings as a function of staggered ferm ion bare mass m₀ at $\sim = 0.4$. Figure 4 clearly indicates that for weaker gauge couplings (g < 1:1) the chiral condensates vanish in the chiral lim it. For stronger gauge couplings (g > 1:1) the chiral condensates are clearly not zero in the chiral lim it. The dotted lines in g. 4 (and in g. 5 to follow) are only to guide the eye. It is to be noted that at ~ 0.4 as g changes from below 1.1 to above, the FM -FM D transition changes from continuous to rst order (see g.2).

Figure 5 also shows chiral condensates near the FM -FMD transition again as function of the bare ferm ion m ass but this time for di erent values of ~. Here we observe, interestingly, that for ~ & 0.8 and large gauge coupling (g = 1.3) the chiral condensates tend to vanish in the chiral limit. It is to be noted again that at g = 1.3 as ~ changes from roughly below 0.8 to above, the FM -FMD transition changes from rst order to continuous.

The above discussion strongly suggests that inclusion of ferm ions here leads to a chiral phase transition that intersects the FM -FM D phase transition. For a xed ~ there is chiral transition as g is changed, and for a xed g the chiral transition shows up as ~ is changed (the third parameter is used to stay on the FM -FM D transition). A similar phenom enon occurs for the order of the FM -FM D transition with respect to changes in g and ~.

There is no chiral condensate in regions where we can take a continuum limit in the pure gauge theory (which is the expected perturbative result). On the other hand, chiral condensates appear where there is no continuum limit for the pure gauge theory.

The tricritical point (or line in the 3 dimensional parameter space) where the FM -FM D transition changes its order seems to be the likely place where the chiral transition intersects the FM -FM D transition. The tricritical line is therefore the only candidate where there is a possibility of a continuum limit with nonperturbative properties like the chiral condendsate.

Conclusion

W ith the particular regularization of compact pure U (1) gauge theory with an extended parameter space, we have shown that there is clearly a continuum limit for the whole range of the bare gauge coupling g. Evidence of a continuum limit in other regularizations of a compact lattice U (1) gauge theory is either absent, inconclusive [1, 2, 4] or dependent on inclusion of ferm ionic interactions [5, 6, 13].

Given the long history of speculation about a con ning strong coupling U (1) gauge theory and related issues of non-triviality, we have probed the pure gauge system by quenched staggered ferm ions and found a clear evidence for a chiral phase transition. However, the region with a nonzero chiral condensate does not allow a continuum limit. The continuum limit in the pure gauge theory is only attained with no chiral condensate. This is consistent with perturbative expectations.

We have found reasonable evidence to expect that the tricritical line at which the the order of the FM -FM D phase transition changes in the pure gauge theory, coincides with the line where the chiral phase transition intersects the FM -FM D transition. This line is the only candidate for a possible continuum limit with nonperturbative properties like chiral condensates.

The authors thank M .G olterm an and P B.P al for reading the m anuscript and comments. This work is funded by a project under the DAE.One of the authors (SB) adknow ledges the support of the U S.D ept. of Energy under grant no. D E - FG 02 - 93ER - 40762.

References

- [1] V.Azcoiti, NuclPhysB (Proc. Suppl.)53 (1997) 148 and references therein
- [2] J. Jersak, hep-lat/0010014 and references therein

- [3] J.Cox, W .Franzki, J.Jersak, C.B.Lang, T.Neuhaus, NuclPhysB532 (1998) 315
- [4] M. Vettorazzo, P. de Forcrand, hep-lat/0311006
- [5] V.Azcoiti, G.DiCarlo, A.Galante, A.Grillo, V.Laliena, PhysLett B416 (1998) 409
- [6] JB.Kogut and CG.Strouthos, PhysRevD 67 (2003) 034504
- [7] W.Bock, M.F.L.Golterm an and Y.Sham ir, PhysRevLett 80 (1998) 3444; S.Basak and A.K.De, PhysRevD 64 (2001) 014504; S.Basak and A.K.De, PhysLett. B522 (2001) 350
- [8] M F L.Golterm an and Y.Sham ir, PhysLett B 399 (1997) 148
- [9] H.Neuberger, PhysLett.B183 (1987) 337; M.Testa, Phys.Lett.B429 (1998) 349
- [10] W.Bock, K.C.Leung, M.F.L.Golterm an and Y.Sham ir, PhysRev D 62 (2000) 034507
- [11] S.Basak and A.K.De, NuclPhys. (ProcSuppl.) 106 (2002) 730
- [12] W.Bock, M.F.L.Golterm an and Y.Sham ir, PhysRev D 58 (1998) 054506
- [13] W .Franzki, C Frick, J. Jersak and X Q. Luo, NuclPhysB453 (1995) 355
- [14] K.Bitar, A.D.Kennedy, R.Horsley, S.Meyer and P.Rossi, Nucl. Phys. B 313 (1989) 348