G ravitom agnetic resonant excitation of R ossby m odes in coalescing neutron star binaries

Eanna E.Flanagan¹ and Etienne Racine^{1,2}

¹Center for Radiophysics and Space Research, Cornell University, Ithaca, New York, 14853
²Theoretical A strophysics, California Institute of Technology, Pasadena, California, 91125

In coalescing neutron star binaries, r-m odes in one of the stars can be resonantly excited by the gravitom agnetic tidal eld of its com panion. This post-N ew tonian gravitom agnetic driving of these m odes dom inates over the New tonian tidal driving previously computed by Ho and Lai. To leading order in the tidal expansion parameter R /r (where R is the radius of the neutron star and r is the orbital separation), only the l = 2; in j = 1 and in j = 2 r-m odes are excited. The tidal work done on the star through this driving has an e ect on the evolution of the inspiral and on the phasing of the em itted gravitational wave signal. For a neutron star of m ass M , radius R , spin frequency $f_{\rm spin}$, modeled as a = 2 polytrope, with a companion also of mass M, the gravitational wave phase shift for the m = 2 m ode is $0.1 \text{ radians } (R = 10 \text{ km})^4 (M = 1.4 \text{ M})^{10-3} (f_{spin} = 100 \text{ Hz})^{2-3}$ for optimal spin orientation. For canonical neutron star parameters this phase shift will likely not be detectable by gravitational wave detectors such as LIGO, but if the neutron star radius is larger it m ay be detectable if the signal-to-noise ratio is moderately large. The energy transfer is large enough to drive the mode into the nonlinear regime if fspin & 100 Hz. For neutron star - black hole binaries, the e ect is sm aller; the phase shift scales as companion m ass to the -4/3 power for large companion m asses. The net energy transfer from the orbit into the star is negative corresponding to a slowing down of the inspiral. This occurs because the interaction reduces the spin of the star, and occurs only for modes which satisfy the Chandrasekhar-Friedman-Schutz instability criterion.

A large portion of the paper is devoted to developing a general form alism to treat m ode driving in rotating stars to post-N ew tonian order, which m ay be useful for other applications. We also correct some conceptual errors in the literature on the use of energy conservation to deduce the e ect of the m ode driving on the gravitational wave signal.

I. INTRODUCTION AND SUMMARY

A. Background and motivation

O ne of the m ost prom ising sources for ground-based gravitational wave observatories such as LIGO [1] and VIRGO [2] are coalescences of compact binary systems [3]. The rst searches for these systems have already been completed [4], and future searches will be m ore sensitive. For neutron star-neutron star (NS-NS) binaries, the most recent estimate of the Galactic m erger rate is 83^{+209}_{-66} M yr¹ [5, 6]; extrapolating this to the distant U niverse using the m ethod of Ref. [7] yields a rate of 28^{+70}_{-22} yr¹ within a distance of 200 M pc. The range of next-generation interferom eters in LIGO is expected to be 300 M pc β]. Coalescing binaries m ay well be the rst detected sources of gravitational waves.

The gravitationalwaveform swill carry a variety of different types of inform ation [3, 8]: First, in the early, low frequency phase of the signal, the binary can be treated to a good approximation as consisting of two spinning pointmasses. The corresponding waveform sgive detailed information about the deviations of general relativity from New tonian gravity, and they have been computed to post-3.5-New tonian order [9]. Second, toward the end of the inspiral (frequencies of order several hundred H ertz, see Fig. 1) the internal degrees of freedom of the bodies start to appreciably in uence the signal, and there is the potential to infer inform ation about the nuclear equation of state. This has prompted m any num erical simulations of the hydrodynam ics of NS-NS m ergers using various approximations to general relativity (see, eg, Ref. [10] and references therein). Equation of state information can also potentially be extracted from the waves energy spectrum [11], and from the NS tidal disruption signal for neutron star-black hole (NS-BH) binaries [12].

A third type of inform ation potentially carried by the gravitational waves is the e ect of the internal structure of the bodies on the early, low frequency (10 Hz.f. 100 H z) portion of the signal, via the excitation of internal modes of oscillation of one of the neutron stars by the tidal gravitational eld of its companion. In this regime the waveform's phase evolution is dominated by the point-m ass dynam ics, and the perturbations due to the internal m odes are sm all corrections. N evertheless, if the accumulated phase shift due to the perturbations becomes of order unity or larger, it could impede the matched-ltering-based detection of NS-NS signals [8]. A Itematively the detection of a phase perturbation could give information about the neutron star structure. For these reasons the excitation of neutron star modes has been studied in detail.

A given m ode can be treated as a dam ped, driven harm onic oscillator, described by the equation

$$q + q + !_{m}^{2} q = A (t) \cos[m (t)]$$
: (1.1)

Here q is a generalized coordinate describing the mode, $!_m$ is the mode frequency, is a damping constant, (t) is the orbital phase of the binary, m is the azim uthal quantum number of the mode, and A (t) a slow ly varying

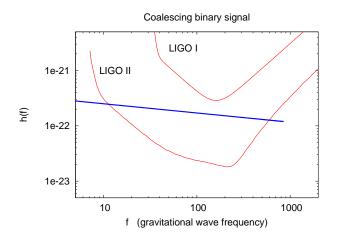


FIG.1: Noise curves $h_{rm\,s}(f) = \sqrt{fS_h(f)}$ for initial and nextgeneration LIGO interferom eters [13] (shown in thin lines) together with the signal strength $h_c(f)$ for an inspiralling binary of two 1:4M neutron stars at a distance of 200 Mpc (thick line) [14]. The signal will term in the near the frequency of the innerm ost stable circular orbit, which is 850 Hz as shown here if the neutron stars have radii of 10 km and are modeled as = 2 polytropes [15]. Resonantly excited modes can give rise to sm all but potentially measurable corrections to the phase of the waveform in the early portion 10 Hz. f. 100 Hz of the signal.

am plitude. As the inspiral of the binary proceeds, the orbital frequency $! = -\operatorname{gradually}$ increases with time. Su ciently early in the inspiral, therefore, the mode will be driven below resonance: m ! $!_m$. Because the inspiral is adiabatic we also then have A=A $!_m$ and !=! $!_m$. Using these approximations Eq. (1.1) can be solved analytically in this pre-resonance regime, and one nds that the total energy absorbed by the mode up to time t is

$$E(t) = \frac{A(t)^{2}}{2!_{m}^{2}} + \int_{1}^{2} dt^{0} \frac{!(t^{0})^{2}A(t^{0})^{2}}{!_{m}^{4} = m^{2} + !(t^{0})^{2}} : (1.2)$$

This energy absorption causes the orbit to inspiral slightly faster and changes the phase of the gravitational wave signal.

M ode excitations can have three di erent types of effects on the gravitational wave signal:

D issipative: There is a phase perturbation due to the second term in Eq. (12), corresponding to energy dissipated by the mode. This is a cumulative e ect. It is dom inated by the l = 2;m = 2 fundam ental modes of the neutron star, and its magnitude depends on the size of the dam ping constant , which is determ ined by the uid viscosity. This effect was exam ined by B ildsten and Cutler [16], who showed that the phase perturbation is negligible for all physically reasonable values of the viscosity.

Adiabatic: There is a phase perturbation due to the rst term in Eq. (12). This corresponds to the instantaneous energy present in the mode, as it adjusts adiabatically to sit at the minimum of its slow ly-evolving potential. The perturbation to the waveform is again dominated by the l = 2;m =

2 fundam ental modes [7]. This e ect has been studied analytically in Refs. [16, 18, 19, 20, 21] and num erically in Refs. [17, 22, 23, 24, 25]. It can also be inferred from sequences of 3D num erical quasiequilibrium models of NS-NS binaries [11, 26, 27]. The phase perturbation grows like ! (t)⁵⁼³ and is of order a few cycles by the end of inspiral. It may be m arginally detectable for som e nearby events [28].

Resonant: The frequencies of internal modes of a neutron star are typically of order ! m $M = R^{3}$, where M and R are the stellar m ass and radius. (W e use units with G = c = 1 throughout this paper). For a NS-NS binary, this is of order the orbital frequency at the end of the inspiral, 1000Hz. Therefore, most modes are driven at frequencies below their natural frequencies throughout the inspiral, and are never resonant. How ever, som e m ode $M = R^{3}$, and do have frequencies !m with !m these modes are resonantly excited as the gradually increasing driving frequency m ! sweeps past !m. During resonance the e ect of dam ping is negligible, and the width ! of the resonance is determ ined by the inspiral tim escale. The energy deposited in the mode is thus enhanced compared to the equilibrium energy [the rst term in Eq. (12)] by the ratio of the inspiral timescale to the orbital period. This can be a signi cant enhancem ent.

R esonant driving ofm odes in NS-NS binaries has been studied in Refs. [17, 23, 24, 25, 29, 30, 31], and in the context of other binary systems in Refs. [32, 33, 34, 35]. O ne class of m odes with suitably small frequencies are g-m odes; how ever the overlap integrals for these m odes are so small that the gravitational phase perturbation is small compared to unity [17, 29, 30]. Another class are the f and p-m odes of rapidly rotating stars, where the inertial-fram e frequency $M = R^3$. Ho and Lai [31] show ed that the phase shifts due to these m odes could be large compared to unity. How ever, the required NS spin frequencies are several hundred Hz, which is thought to be unlikely in inspiralling NS-NS binaries.

A third class of m odes are Rossby m odes (r-m odes) [36, 37], for which the restoring force is dom inated by the C oriolis force. For these m odes the m ode frequency $!_m$ is of order the spin frequency of the star, and thus can be suitably sm all [10 H z . $!_m = (2)$. 100 H z]. Ho and Lai [31] com puted the N ew tonian driving of these m odes, and show ed that the phase shift is sm all com pared to unity.

In this paper we compute the phase shift due to the post-Newtonian, gravitom agnetic resonant driving of the r-modes. Normally, post-Newtonian e ects are much smaller than Newtonian ones. However, in this case the post-Newtonian e ect is larger. The reason is that the Newtonian driving acts via a coupling to the mass quadrupole moment

$$Q_{ij} = d^3 x (x_i x_j - \frac{1}{3} i_j x^2)$$
 (1.3)

of the mode, where is the mass density. For r modes, this mass quadrupole moment vanishes to zeroth order in the angular velocity of the star; it is suppressed by a factor 2R ³=M. By contrast, the gravitom agnetic driving acts via a coupling to the current quadrupole moment

$$S_{ij} = \frac{1}{2} d^{3}x [(x v)_{i}x_{j} + (x v)_{j}x_{i}]; \quad (1.4)$$

where v is the velocity of the uid. This current quadrupole moment is nonvanishing to zeroth order in , and the gravitom agnetic coupling is therefore enhanced over the Newtonian tidal coupling by a factor of ${}^{2}R^{3}=M$. This enhancement factor can exceed the usual factor $\sqrt[2]{ec^{2}}$ by which post-Newtonian e ects are suppressed, where v is a velocity scale. It is for this same reason that the radiation-reaction induced instability of r-m odes in new ly born neutron stars [38, 39] is dom inated by the gravitom agnetic coupling and not the m ass quadrupole coupling.

B. E ect of resonance on gravitational wave signal

W e now discuss the observational signature of a mode resonance in the gravitational wave signal. W e denote by (t) the phase of the waveform, which is twice the orbital phase (t). W e denote by $_{\rm pp}$ (t) the phase that one obtains from a point particle model, neglecting the e ects of the internal modes of the stars. To the leading post-N ew tonian order, this point-particle phase is given from the quadrupole form ula by the di erential equation [40]

$$\underline{!} = \frac{96}{5} \, \mathrm{M}_{\mathrm{t}}^{2=3} \, \underline{!}^{11=3}; \qquad (1.5)$$

where ! = - is the orbital angular velocity, and M_t and are the total mass and reduced m ass of the binary.

Consider now the phase (t) including the e ect of the mode. We neglect the phase shift caused by the adiabatic response of the mode at early times before the resonance [the rst term in Eq. (1.2)], as this phase shift is small compared to the e ect of the resonance. We also neglect the cumulative phase shift due to damping. Therefore at early times we have (t) = pp(t). The duration of the resonance is short compared to the inspiral timescale (see Sec. IC below). A fler the resonance, the mode again has a negligible in uence on the orbit of the binary, and Eq. (1.5) applies once more. How ever, the two constants of integration that arise when solving Eq. (1.5) need not m atch between the pre-resonance and

post-resonance waveform s. Therefore, the phase can be written \mbox{as}^1

$$(t) = \begin{array}{ccc} pp (t) & t & t & t_{res}, \\ pp (t+t) & t & t_0 & t_{res}. \end{array}$$
 (1.6)

Here t_0 is the time at which resonance occurs, and t_{res} is the duration of the resonance². The e ect of the resonance is thus to cause an overall phase shift , and also to cause a time shift t in the signal. If energy is absorbed by the mode, then the inspiral proceeds more quickly and t is positive.

It turns out that the two parameters t and characterizing the e ect of the resonance are not independent. To a good approximation they are related by

$$= -pp(t_0) t;$$
 (1.7)

as argued by Reisenegger and Goldreich [29], and as derived in detail in Sec. IV below. Inserting this relation into Eq. (1.6) and expanding to linear order in the sm all parameter typelds for the late-time phase

$$(t) = p_{pp}(t) + -p_{pp}(t) -p_{pp}(t_0) t: (1.8)$$

The physical meaning of the condition (1.7) is thus that the resonance can be idealized as an instantaneous change in frequency at $t = t_0$ with no corresponding instantaneous change in phase. Rewriting the phase (1.8)in terms of using (1.7) and using $-p_p = 2!$ gives

(t) =
$$_{pp}(t) + \frac{!(t)}{!_0} = 1$$
; (1.9)

where $!_0 = !$ (t₀) is the orbital frequency at resonance. The phase perturbation due to the resonance therefore grows with time after the resonance, and can become much larger than when $! !_0$.

O ne can alternatively think of the phase correction as being non-zero before the resonance, and zero afterwards [29]. This is what would be perceived if one m atched a tem plate with the portion of the observed waveform after the resonance. In other words, if we de ne a point-particle waveform phase $\sim_{\rm pp}$ (t) with di erent conventions for the starting time and starting phase via

$$f_{pp}$$
 (t) $_{pp}$ (t+ t) ; (1.10)

then we obtain

$$(t) = \begin{array}{ccc} & h & i \\ & & & \\ & & & \\$$

¹ The sign of the term in Eq. (1.6) is chosen for later convenience.

² At interm ediate times jt to jtres, the phase (t) is not related in a simple way to pp (t). However, since the duration of the resonance is typically a few tens of cycles (short compared to the 10° cycles of inspiral in the detector's frequency band), the phase perturbation in this interm ediate stage will not be observable.

The phase correction $\sim_{\rm pp}$ is now a linear function of frequency, interpolating between at ! = 0 to zero at resonance ! = !₀. Since this phase correction never exceeds , we see that the detectability criterion for the resonance e ect is & 1. Thus, the phase shifts

predicted by Eq. (1.9) are ctitious in the sense that they are not measurable.

C. Order of m agnitude estim ates

W e now turn to an order of magnitude estimate of the mode excitation and the phase shift $\,$, both for the New tonian driving studied previously and for the gravitor om agnetic driving.

We consider a star of m ass M and radius R with a companion of m ass M⁰. The orbital angular velocity at resonance is $!_0$; this is also the mode frequency (up to a factor of the azim uthal quantum number m which we neglect here). The separation r of the two stars at resonance is then given by $!_0^2$ M_t=r³, where M_t = M + M⁰ is the totalm ass.

Let the magnitude of the tidal acceleration be a_{tid} , and let the duration of the resonance be t_{res} . The mode can be treated as a harmonic oscillator of mass M and frequency $!_0$. During the resonance, the mode absorbs energy at the same rate as a free particle would, so the total energy absorbed is

E
$$M a_{tid}^2 t_{res}^2$$
: (1.12)

Now the gravitational wave lum inosity E_{gw} is to a good approximation una ected by the resonance. Therefore the loss of energy E from the orbit decreases the time taken to inspiral by an amount $t = E = E_{gw}$. From Eq. (1.7) the corresponding phase shift is $t=t_{orb}$, where t_{orb} 1=!0 is the orbital period. This gives

$$\frac{t_{rr} E}{t_{ob} E_{ob}}; \qquad (1.13)$$

where $E_{\rm orb}$ is the orbital energy and $t_{\rm rr}$ is the radiation reaction timescale. This phase shift is just the energy absorbed divided by the energy radiated per orbit.

Next, using E_{orb} M M⁰=r and the form ula (1.12) for E gives

$$\frac{r}{M_0} a_{\text{tid}}^2 \frac{t_{\text{res}}^2 t_{\text{rr}}}{t_{\text{orb}}}$$
(1.14)

The resonance time t_{res} is the geometric mean of the orbital and radiation reaction times t_{orb} and t_{rr} . This follows from the fact that the orbital phase near resonance can be expanded as

$$_{0} + !_{0} (t t_{0}) + \frac{!_{0}}{t_{rr}} (t t_{0})^{2} + :::;$$
 (1.15)

from the de nition of the radiation reaction timescale t_{rr} . The mode is resonant when the quadratic term in Eq. (1.15) is small compared to unity, so that the force on the mode is in phase with the mode's natural oscillation. This gives $t_{res} = \frac{1}{t_{oub}t_{rr}}$, and we get

$$\frac{r}{M_0}a_{tid}^2t_{rr}^2$$
: (1.16)

Finally, we use the scaling t_{rr} $r^4 = (M_t^2)$ for the radiation reaction time given by the quadrupole formula, where is the reduced mass. This gives

$$\frac{r^9}{M^{0.2}M_t^4}a_{tid}^2:$$
 (1.17)

W e now consider various di erent cases. For the Newtonian driving of a mode via a tidal eld of multipole of order l, we have

$$a_{tid} = \frac{M^0}{r^2} \frac{R}{r}^{11}$$
 : (1.18)

[The leading order, quadrupolar driving is l= 2.] Inserting this into Eq. (1.17) and elim inating r using $!_0^2 r^3$ M $_t$ gives

$$\frac{M^{3}}{M_{t}^{2}} = \frac{R}{M} = \frac{5}{M_{t}^{2}} = \frac{!_{0}^{2}}{M_{t}^{2} = R^{3}} ; \quad (1.19)$$

which agrees with previous analyses [29, 30] for g and f m odes.

For the New tonian driving of r-m odes, the leading order driving is l = 3 rather than l = 2 [31]. A loo the tidal acceleration a_{tid} should be multiplied by the suppression factor $l_0^2 R^3 = M$ discussed in Sec. IA above, and the nal phase shift (1.19) should be multiplied by the square of this factor. This gives in the equal mass case $M = M^0$

$$\frac{R^{10}!_{0}^{10=3}}{M^{20=3}}:$$
 (1.20)

Now the frequency m $!_0$ of the dom inant, l = m = 2 rmode is related to the spin frequency f_{spin} of the neutron star by $2!_0 = 8$ $f_{spin}=3$, so we obtain

$$= k \frac{R^{10} f_{spin}^{10=3}}{M^{20=3}}; \qquad (1.21)$$

where k is a dimensionless constant of order unity. Equation (1.21) agrees with the results of Ho and Lai [31], who show that k 0.4 for a = 2 polytrope, and for the l = m = 2 r - m ode.³ This gives

$$r m ode; N = 8 10^{5} R_{10}^{10} f_{s100}^{10=3} M_{1:4}^{20=3}$$
; (1.22)

 $^{^3}$ See equation (4.13) of R ef. [31], specialized to the equal m ass case and m axim ized over the angle between the spin of the star and the orbital angular m om entum .

where the subscript N denotes Newtonian and we have de ned R = $10R_{10}$ km , M = $1.4M_{1.4}$ M , and f_{spin} = $100f_{s100} Hz$.

For the gravitom agnetic driving of r-m odes, the tidal acceleration is given by

$$a_{tid} = \frac{M^{0}R}{r^{3}} v_{spin} v_{orb} : \qquad (123)$$

Here the rst factor in brackets is tidal acceleration (1.18) for Newtonian quadrupolar 1 = 2 driving. Since the interaction is gravitom agnetic, it is suppressed by two pow ers of velocity relative to the New tonian interaction. One power of velocity is associated with the source of the gravitom agnetic eld, and is the orbital velocity vorb !₀r. The second power of velocity is that coming from the Lorentz-type v B force law, and is the internal uid velocity in the neutron star due to its spin, v_spin !0R . C om bining these estim ates with Eq. (1.17) and elim inating $!_0$ in favor of f_{spin} gives

$$\frac{R^{4}f_{spin}^{2=3}}{M^{0}M^{2}M_{+}^{1=3}}$$
: (1.24)

In the equal mass case $M = M^{0}$ this gives

$$r_{mode;PN}$$
 3:4 $R_{10}^4 f_{s100}^{2=3} M_{1:4}^{10=3}$: (1.25)

Here the subscript PN denotes post-New tonian.

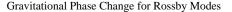
D. Results and im plications

The fact that the order-of-m agnitude estimate (1.25)of the phase shift is of order unity, and thus potentially detectable in the gravitational wave signal via matched Itering [8], is the prim ary motivation for the computation of this paper. W e com pute the dim ensionless coefcient in Eq. (1.24), and nd for the case of a = 2polytrope for the l = 2, m = 2 m ode [cf. Eq. (5.42) below, multiplied by two to convert from orbital phase shift

to gravitational wave phase shift]

$$r_{\text{mode};\text{PN}} = 0.06 R_{10}^4 f_{\text{s100}}^{2=3} M_{1:4}^{10=3}$$
: (1.26)

This is somewhat smaller than the estimate (1.25). Figure 2 com pares this result to the New tonian phase shift (1.22). In Table I we show the phase shift $_{22} = 2$ that will occur at coalescence for the ve known double neutron starbinaries.⁴ ForB 1913+ 16 we used the known value = 22 of the angle between the pulsar spin and



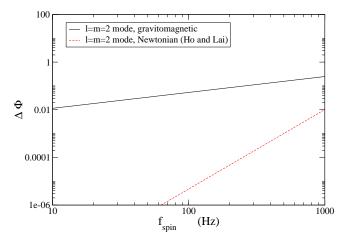


FIG.2: The magnitude of the gravitational-wave phase shift due to the r-m ode resonance as a function of the spin frequency f_{spin} of the neutron star, for both the Newtonian and gravitom agnetic driving, for a binary with m asses M = $M^{0} = 1.4M$, and for a neutron star radius of R = 10 km . The star is modeled as a = 2 polytrope. The mode plotted is l = 2, m = 2 in each case. The angle between the spin and the orbital angular momentum has been chosen in each case to maxim ize the phase shift; is 34:4 in the New tonian case and 60 in the post-New tonian case. The resonance occurs at an orbital frequency of $4f_{spin}=9$ in the New tonian case and at $4f_{spin}=3$ in the post-New tonian case. The corresponding gravitational wave frequencies are $8f_{spin}=9$ and $8f_{spin}=3$ respectively. It can be seen that the gravitom agnetic driving dom inates.

System	spin period	М	M 0	phase lag	22
B1913+16	59.0	1.441	1.387	-0.005	
B1534+12	37.9	1.339	1.339	-0.009	
B 2127+ 11C	30.5	1.358	1.354	-0.010	
J0737–3039	22.7	1.34	1.25	-0.013	
J1756-2251	28.5	1.40	1.18	-0.011	

TABLE I: List of gravitational wave phase lag param eters that will occur for the 1 = 2; m = 2 resonance for the known double neutron star binaries when they coalesce. For B1913+16, the known value for the m isalignment angle (22) was used; for the others, the average value of the angular factors was used. The pulsar mass M and companion m ass M $^{\circ}$ are in solar m asses and the pulsar spin period is in m illiseconds. The param eter values were taken from Ref. [42].

the orbital angular m om entum [41], and for the rem aining binaries for which is unknown we took an average of the angular factors appearing in the phase lag (5.37b). W e assumed a = 2 polytrope equation of state and a radius of 10 km for all pulsars.

The phase shift (1.26) is su ciently sm all that it is unlikely to be detectable in the gravitational wave signal for m ost detected binary inspirals. Even for the most favorable conceivable neutron star parameters of M = 1.0 M

⁴ The orbital motion of these ve systems is eccentric today, but radiation reaction will have circularized the orbits by the time resonance occurs. It is thus consistent to use our circular-orbit results for these binaries.

and R = 15km, the phase shift is 0.8 radians. An analysis of the detectability of mode resonances indicates that the minimum detectable value of is 2 for $f_{\rm spin} = 100\,{\rm H\,z}$ at a signal to noise ratio of S=N = 10 [43]. Therefore the minimum signal to noise ratio necessary for detection of the e ect is between 30 and

300, depending on the neutron star param eters. It is conceivable that the e ect could be detected in some of the closest detected binary inspirals with advanced interferom eters.

O ne of the interesting features of the interaction is that the phase shift is negative, corresponding to energy being transferred from the star to the orbit rather than the other way around. This arises because the star is rotating and the interaction reduces the spin of the star, tapping into its rotational kinetic energy.⁵ In Sec. IV B below we show that this sign of energy transfer is only possible for modes which satisfy the Chandrasekhar-Friedm an-Schutz mode instability criterion [44, 45] of being retrograde in the corotating fram e and prograde in the inertial fram e.

A lthough the r-m ode resonance m ay not be detectable, it is nevertheless probably the strongest of all the m ode resonances in the early phase of the gravitational wave signal. The energy transfer corresponding to the phase shift (1.26) is from Eq. (1.13)

E (1:4
$$10^{48}$$
 erg) R ${}^{4}_{10}$ f ${}^{3}_{s100}$; (1.27)

which is fairly large. The corresponding dimensionless amplitude of the r-m ode in the notation of R ef. [46] is

$$0:3R_{10}^2 f_{s100}M_{1.4}^{-1}:$$
 (1.28)

This amplitude is su ciently large that nonlinear modemode interactions should be important, as in the case of unstable r-modes in new ly born neutron stars and in low mass X-ray binaries [46]. In those contexts the modemode coupling causes the mode grow that o saturate at

10 4 [47, 48, 49, 50, 51, 52]. Here how ever the r-m ode is driven on much shorter tim escales, and the mode-mode coupling likely does not have time to operate e ciently. It is possible that the type of nonlinear e ects studied numerically in Refs. [53, 54] (generation of di erential rotation, shocks, wave breaking) could occur.

E. Organization of this paper

The remainder of this paper is organized as follows. In Secs. II, III and IV we analyze resonant driving of modes in Newtonian gravity, building on the previous studies of Refs. [29, 30, 31, 34, 35]. The time delay parameter t can be derived using energy conservation which we discuss in Appendix B, but the relation (1.7) between the phase shift parameter and t requires an analysis of the orbital equations of motion, which we give in Sec. IV. In Sec. V and Appendix A we show that the gravitom agnetic driving of modes can be computed to leading order using New tonian stellar perturbation theory supplemented by a gravitom agnetic external acceleration, and we deduce the phase shifts generated by the driving of r-modes.

II. NEW TONIAN MODE-ORBIT COUPLING

In this section we describe a model dynamical system that describes the Newtonian excitation of modes in inspiralling binary systems. We generalize previous treatments [34, 35] to allow for stellar rotation. The dynamical system will actually be general enough to encompass the post-Newtonian driving of r-modes, as we discuss in Sec.V below.

A. M ode expansions in rotating N ew tonian stars

W e start by review ing the evolution equations form ode am plitudes in rotating New tonian stars, follow ing the treatment in Ref. [47]. We assume that the background star is uniform ly rotating with angular velocity and mass M. We denote by (x;t) the inertial frame coordinates and by (x;t) the co-rotating frame coordinates. These coordinate systems are oriented so that is in the z direction. Below we will use spherical polar coordinates (r; s; s) for x; the corresponding inertial fram e coordinates are (r; s; s) where

$$s = s + t$$
: (2.1)

A mode of a rotating star is a pair (x);! of a mode function (x) and a rotating-frame frequency !, such that the rotating-frame Lagrangian displacement given by

$$(x;t) = (x)e^{i!t}$$
 (2.2)

is a solution to the linearized hydrodynam ic equations. We label the di erent modes with $! = 0^6$ by an index j; the jth mode is $(j(x);!_j)$. It can then be shown that the Lagrangian displacement (x;t) and its time derivative -(x;t) can be expanded in the phase-space mode

⁵ This follows from the fact that at xed angular momentum, the energy of a star is minimized at uniform rotation. Therefore the only way the total energy of a rotating star can be reduced is via a reduction of the spin.

⁶ In a rotating star, to obtain a com plete set of modes for the phase space mode expansion, one can either choose all the modes with !
0 or all the modes with !
0. Here we choose the latter (so the relevant r-modes have m
0); the opposite convention was used in Ref. [47].

expansion [47]

In rotating stars, one cannot in general nd a basis of modes which are real, so the expansion coe cients $c_j(t)$ are complex in general.

If there is an external acceleration $a_{ext}(x;t)$ acting on the star, then the equation of motion for the jth mode is [47]

$$\underline{c}_{j} + i!_{j}c_{j} = \frac{i}{b_{j}}h_{j}; a_{ext}i; \qquad (2.4)$$

where the inner product is de ned by

$$h_{j;a_{ext}i} = d^3 x_{j} a_{kt}$$
 (2.5)

and (x) is the background density. The constant \mathbf{b}_j is given by

$$b_j = h_j; 2!_{j j} + 2i_{j i}$$
 (2.6)

W e norm alize the m odes using the convention

$$h_{i}; i = M R^{2};$$
 (2.7)

where R is the stellar radius.

A n equivalent second-order form of the equation of motion can be obtained by di erentiating Eq. (2.4) and elim inating \underline{c}_i in the result using Eq. (2.4). This gives

$$c_{j} + !_{j}^{2}c_{j} = f_{j} i!_{j}f_{j};$$

where $f_j(t)$ ih $_j$; a_{ext} i= b_j : This is the form of the equation of motion discussed in the Introduction, cf. Eq. (1.1).

B. M ode-orbit coupling equations

W e now consider a binary system of a star of m ass M , whose m odes are excited, and a companion of m ass M 0 which we treat as a point m ass. We denote the total m ass M + M 0 by M t, and the reduced m ass M M 0 =M t by . We denote by x = (r; ;) the displacement of M 0 with respect to M in polar coordinates. We orient these polar coordinates so that the m otion is con ned to the equatorial plane = =2. The equations of m otion describing this system are

$$\underline{c}_{j} + i!_{j}c_{j} = f_{j};$$
 (2.8a)

$$r = r^{2} + \frac{M_{t}}{r^{2}} = a_{t}^{m \text{ odes}} + a_{t}^{d \text{ iss}};$$
 (2.8b)

$$r + 2\underline{r} = a_{\uparrow}^{m \text{ odes}} + a_{\uparrow}^{d \text{ iss}}$$
: (2.8c)

Here c_j and $!_j$ are the amplitude and rotating-fram e frequency of the jth mode. The right hand sides of Eqs.

(2.8b) and (2.8c) are the components of the total relative acceleration $a^{m \text{ odes}} + a^{d \text{ iss}}$ on the orthormom albasis $e_{\hat{r}}$, $e_{\hat{r}}$, where $a^{m \text{ odes}}$ describes the back-reaction of excited m odes onto orbitalm otion and $a^{d \text{ iss}}$ is the back-reaction of em ission of gravitational radiation onto orbital motion. The latter acceleration term is obtained from the Burke-Thome radiation-reaction acceleration [55]

$$a_{i}^{diss}(t;x) = \frac{2}{5} \frac{d^{5}Q_{ij}^{TF}}{dt^{5}}(t)x_{j};$$
 (2.9)

where Q_{ij} is the quadrupole m on ent of the binary and TF m eans trace-free part. In evaluating this expression we include only the contribution Q_{ij} = $x_i x_j$ to the quadrupole from the orbital degrees of freedom, neglecting the contribution from the modes. To evaluate the time derivatives of Q_{ij} we use the Newtonian orbital equations of motion with the mode coupling terms or itted. We also neglect the e ect of gravitationalwave dam ping on the modes them selves. This yields the components of the dissipative acceleration

$$a_{\underline{r}}^{diss} = \frac{16 M_{t}}{5r^{3}} \underline{r} \underline{r}^{2} + 6r^{2} \underline{-}^{2} + \frac{4M_{t}}{3r}$$
(2.10)

and

$$a_{\uparrow}^{diss} = \frac{8 M_{t}}{5r^{2}} - 9\underline{r}^{2} + \frac{2M_{t}}{r} :$$
 (2.11)

The function f_j in Eq. (2.8a) describes the coupling between mode j and the tidal gravitational eld of the companion object. For Newtonian mode-orbit coupling, it can be derived as follows [31]. Insert into the right hand side of Eq. (2.4) the acceleration $a_{ext} = r_{ext}$, where the external potential is

$$ext = r \frac{M^{0}}{jk} \frac{X^{(1)}}{X(t)} j$$

$$= M^{0} \frac{X^{1}}{r^{0}} \frac{X^{1^{0}}}{r^{0}} W_{1^{0}m} \circ \frac{r^{1}e^{jm}}{r(t)^{1+1}} Y_{1^{0}m} \circ (;) :$$

$$(2.12)$$

Here the coe cient W $_{1^{m}}$ \circ is given by Eq. (2.2) of Ref. [31], and x (t) = (r(t); =2; (t)) is the location of the companion. The spherical harmonics that appear in Eq. (2.12) are related to to spherical harmonics of the inertial-fram e coordinates (r; s; s) which are aligned with the spin axis of the star by

$$Y_{1^{0}m^{\circ}}(;) = \sum_{m}^{X} D_{m m^{\circ}}^{(1^{0})} Y_{1^{0}m}(;;); \qquad (2.13)$$

where $D_{mm0}^{(1^0)}$ is the W igner D-function [31]. Finally use the relation (2.1) between the inertial and corotating frame coordinates s and s. The result is

$$f_{j} = \frac{X}{\sum_{1^{0}m^{0}} Q_{j;1^{0}m^{0}} \frac{e^{im^{0}}(t) + im_{j}(t)}{r(t)^{1^{0}+1}}; \qquad (2.14)$$

where m_j is the azum ithal quantum number of the mode j, and

$$Q_{j;1^{0}m} \circ = \frac{iM}{b_{j}}^{0} W_{1^{0}m} \circ D_{m,jm}^{(1^{0})} \int_{j;r}^{D} [r^{1^{0}}Y_{1^{0}m,j}(s;s)] :$$
(2.15)

Note that there are two di erent azim uthal quantum num bers in the nalexpression (2.14), the quantum num - berm $_{\rm j}$ of the mode which controls the num ber of factors of the phase eⁱ t, and the quantum num berm ⁰ which controls the num ber of factors of the phase eⁱ (t)</sup>. These two quantum num bers coincide when the spin axis of the star is aligned with the orbital angular momentum, but not in general.

For the Newtonian case, in the absence of dissipation, the dynamical system (2.8) can be derived from the H am iltonian

$$H = \frac{p_r^2}{2} + \frac{p^2}{2r^2} - \frac{M_t}{r} + \frac{X_j}{j} b_j + \frac{1}{j} \dot{p}_j \dot{f}_j + i f_j c_j \quad i f_j c_j ;$$
(2.16)

where $p_r = \underline{r}, p = r^2$, together with the Poisson brackets $fc_j; c_k g = 0, fc_j; c_k g = i_{jk} = b_j$. This allows us to read o the orbital acceleration $a^{m \text{ odes}}$ due to the m odes:

$$a_{\hat{r}}^{\text{m odes}} = -\frac{i X}{b_j} b_j c_j \frac{\varrho f_j}{\varrho r} - g \frac{\varrho f_j}{\varrho r} ; (2.17a)$$

$$a_{\uparrow}^{m odes} = \frac{i}{r} \sum_{j}^{X} b_{j} c_{j} \frac{\theta f_{j}}{\theta} - g \frac{\theta f_{j}}{\theta} : (2.17b)$$

From the form ula (2.14) we see that a given mode j is driven by a sum of terms labeled by $(l^0;m^0)$, the e ects of which superpose linearly. For the remainder of this section and in Secs. III and IV we will focus attention on a particular mode j and on a particular driving term $(l^0;m^0)$. Using the notations $A_j(r) = \mathcal{D}_{j;l^0m^0} j = r^{l^0+1}$ and $e^{i_j} = \mathcal{Q}_{j;l^0m^0} j$ the coupling function (2.14) and the orbital acceleration (2.17b) can be written as

$$f_{j} = A_{j}[r(t)]e^{im \circ (t) + im j t + i j}; \qquad (2.18a)$$

$$a^{m odes}_{\wedge} = \frac{2m {}^{0}b_{j}A_{j}[r(t)]}{r(t)} < {}^{h}c_{j}e^{im \circ (t) + im j t + i j}; \qquad (2.18b)$$

A lthough these form ulae (2.18) were derived for New tonian tidal driving, we shall see in Sec.V below that they also apply to gravitom agnetic driving in the vicinity of a resonance, with appropriate choices of the functions $A_{i}(r)$ and phases i.

C. New orbital variables

In order to analyze the e ects of the mode coupling on the orbital motion it is useful to make a change of variables, from r(t), (t), $\underline{r}(t)$, -(t) to new variables p(t), (t), e(t) and $_0$ (t) that characterize the Newtonian ellipse that is instantaneously tangent to the orbit. Here p is the instantaneous sem ilatus rectum and e is the instantaneous eccentricity. These variables are de ned by the equations

$$r = \frac{p}{\frac{1+ec}{s}};$$
 (2.19a)

$$\underline{\mathbf{r}} = \frac{M_{t}}{p} es ; \qquad (2.19b)$$

$$- = \frac{M_{t}}{p^{3}} [1 + ec]^{2}; \qquad (2.19c)$$

where $c = cos(_0)$ and $s = sin(_0)$. In terms of these variables the orbital equations become

$$\underline{p} = \frac{p 2p^{3-2}}{\frac{M_{t}}{p} (1 + ec)} a_{n}$$
(2.20a)

$$- = \frac{{}^{1} M_{t}}{p^{3=2}} (1 + ec)^{2}; \qquad (2.20b)$$

$$\underline{e} = \frac{p}{2^{P} M_{t} (1 + ec)}$$

$$(3e + 4c + ec_2)a_{\uparrow} + (2s + es_2)a_{\uparrow}$$

$$p_{0} = \frac{p_{\overline{p}}}{2e^{P} M_{t} (1 + ec)}$$

$$(e + 2c + ec_{2})a_{t} \quad (4s + es_{2})a_{n} :$$

$$(2.20d)$$

Here $c_2 = \cos[2(a_0)]$, $s_2 = \sin[2(a_0)]$, and $a_r = a_r^{m \text{ odes}} + a_r^{d \text{ iss}}$ and $a_r = a_r^{m \text{ odes}} + a_r^{d \text{ iss}}$ are the components of the total acceleration in the radial and tangential directions.

D. The circular approxim ation

In this paper we restrict attention to situations where the eccentricity e is negligibly sm all before, during and after the mode resonance. We will justify this assum ption in Sec. IV C below by estimating the magnitude of the eccentricity generated during the resonance. Using this approximation we can simplify the set of equations as follows. We can drop Eqs. (2.20c) and (2.20d), and we simplify the remaining equations (2.8a), (2.20a), and (2.20b) using e = 0. Using the expressions (2.10) and (2.11) for the dissipative components of the acceleration, and the mode-orbit coupling terms (2.18), now gives

$$\frac{c_{j} + i!_{j}c = A_{j}(p) e^{im \circ (t) + im_{j} t + i_{j}}; (2.21a)}{p_{j} + \frac{64}{5p^{3}} \frac{M_{t}^{2}}{p_{j}} = \frac{4m \circ b_{j}A_{j}(p)^{p} \overline{p}}{p_{M_{t}}} \\ + \frac{64 M_{t}^{2}}{p_{M_{t}}} = \frac{4m \circ b_{j}A_{j}(p)^{p} \overline{p}}{M_{t}}; (2.21b) \\ - \frac{p_{M_{t}}}{p^{3=2}} = 0; (2.21c)$$

Note that only the component of the acceleration contributes in this approximation.

E. The no-backreaction approxim ation

W hen the amplitude of the mode coupling A $_{\rm j}$ is small we can solve the system (2.21) of equations by neglecting the backreaction of the mode excitation on the orbital motion. More precisely, we (i) solve the orbital equations (2.21b) and (2.21c) for the zeroth order solutions p(t) and (t), neglecting the mode coupling; (ii) insert those zeroth order solutions into Eq. (2.21a) to compute the evolution of the mode am plitude c(t); and (iii) insert that mode am plitude c(t) into Eqs. (2.21b) and (2.21c) to obtain the linearized perturbations p(t) and (t) to the orbitalmotion. Steps (i) and (ii) are carried out in Sec. III, where we extend previous results in the vicinity of resonance by Rathore, B landford and B roderick [34, 35]. Step (iii) is carried out in Sec. IV. We justify the use of this no-back reaction approximation in Sec. IV D.

III. MODE AMPLITUDE EVOLUTION

A. Zeroth order solutions

W e start by review ing the zeroth order solutions of the orbital evolution equations (2.21b) and (2.21c) that apply in the lim it A_j ! 0 of no modal coupling. W e denote by t_0 the time when mode j enters resonance, and by !₀ the orbital angular velocity at resonance. W e de ne the radiation reaction timescale at resonance $t_{\rm rr}$ to be

$$t_{\rm rr} = \frac{5}{256M^{5=3}!_0^{8=3}}$$

= 157 s $\frac{M}{1:2M}^{5=3} \frac{f_0}{10 \, {\rm Hz}}^{8=3}$; (3.1)

where M = ${}^{3=5}M_t^{2=5}$ is the chirp mass and f_0 = ! $_0$ =(2). We also de ne the resonance timescale trees via [cf. Sec. IC above]

$$t_{res} = 96M^{5=3}!_{0}^{11=3}=5^{1=2}$$
$$= 2.5 \text{ s} \frac{M}{12M}^{5=6} \frac{f_{0}}{10 \text{ Hz}}^{11=6} : (3.2)$$

W e de ne the dim ensionless tim e param eters

$$=\frac{t}{t_{res}}$$
(3.3)

(time from resonance in units of the resonance time), and

$$=\frac{t}{t_{rr}}$$
(3.4)

(tim e from resonance in units of the radiation reaction tim e). These variables will be useful in our computations below. We also de ne the dimensionless sm all parameter

$$= \frac{t_{res}}{t_{rr}} = \frac{32}{3} \frac{c}{5} M^{-5=6}!_{0}^{5=6}$$
(3.5)

$$= 0.015 \frac{M}{12M} \frac{5=6}{10 H z} \frac{f_0}{10 H z} : (3.6)$$

W e will use as an expansion parameter throughout our computations below. It follows from these de nitions that is also the ratio of the orbital and resonance times, up to a constant factor

$$!_{0}t_{res} = \frac{8}{3};$$
 (3.7)

W e also have

 $\ensuremath{\mathsf{U}}\xspace$ solutions, the zeroth order solutions can be written as

(t) =
$$_{0} + \frac{64}{15^{2}}^{n} 1$$
 (1 $5^{-8}_{-8}^{1}$; (3.9a)

$$! (t) = -= !_0 (1)^{3=8};$$
 (3.9b)

$$p(t) = p_0 (1)^{-4} :$$
 (3.9c)

Here $_0$, $!_0$ and p_0 are the values of , ! and p at resonance, related by

$$!_{0} = \frac{p_{\frac{M}{t}}}{p_{0}^{3=2}};$$
 (3.10)

B. M ode am plitude evolution

In the rest of this section we will solve Eq. (2.21a) for the mode amplitude analytically using matched asymptotic expansions. We will divide the inspiral into three regimes: an \early time" regime before resonance, the resonance regime, and a \late time" regime after resonance. We will compute separate solutions in these three regimes and match them in their common domains of validity.

The evolution equation (2.21a) for the mode am plitude can be written as

$$\underline{c}_{j} + i!_{j}c_{j} = A_{j}(p) \exp[im_{j}t im^{0}(t) + i_{j}];$$
 (3.11)

where p(t) and (t) are given by Eqs. (3.9). It can be seen from this equation that resonance occurs at an orbital angular frequency $!_0$ given by

$$m^{0}!_{0} = m_{j} + !_{j}$$
: (3.12)

Note that the right hand side of this equation is just the inertial-frame frequency of the mode. We will restrict attention to cases for which the sign of m^0 is the same as the sign of $m_j + !_j$, so that the solution $!_0$ of Eq. (3.12) is positive and resonance does occur.

1. Early time solution

W ellbefore the resonance the am plitude and frequency of the forcing term on the right hand side of Eq. (3.11) are changing on the radiation reaction tim escale t_{rr} , which is much larger than the mode period $!_j^{-1}$ and the period $!_j^{-1}$ and the period $!_j^{-1}$ of the tidal forcing. Therefore to a rst approximation we can neglect the time-dependence of $A_j(t) = A_j[p(t)]$ and !(t) = -(t). This gives the following approximate solution to Eq. (3.11):

$$c_{j}^{e}(t) = \frac{A_{j}(t)e^{[im_{j} t im_{0}^{o}(t)+i_{j}]}}{i[m_{j} m_{0}^{0}!(t)+!_{j}]}$$

$$1 + O = \frac{2!_{j}^{2}}{(! !_{0})^{2}}; \quad (3.13)$$

Here the superscript e denotes "early time", and we have used the initial condition that the mode excitation van-1. The error estimate in Eq. β .13) can be ishes as t.! obtained by writing the mode am plitude as $c^{e}(t) + c^{e}(t)$ with c^{e} (t) given by Eq. (3.13), substituting into Eq. (3.11) and solving for the linearized correction c^{c} (t) using the sam e m ethod of neglecting the tim e dependence of ! (t) and A (t). The error terms show that Eq. (3.13) is valid in the regime j! !₀j j!j From the explicit solution (3.9b) for ! (t) this condition can also be written as , or, using Eq. 3(.8), as j j ήİ 1. (Recall that are negative before resonance). and

For later use it will be convenient to specialize the expression (3.13) for the early time solution to the regime \pm to j t_{rr} or equivalently j j 1= . Expanding the zeroth order expressions (3.9) about t = t₀, writing the result in term softhe rescaled time and using Eq. (3.7) gives

(t) =
$$_0 + \frac{8}{3} + \frac{1}{2}^2 + 0 (^3);$$
 (3.14a)

$$! (t) = !_0 1 + 3 = 8 + 0 (2^{2}); (3.14b)$$

$$A_{j}(t) = A_{0;j}[1 + O()]:$$
 (3.14c)

where $A_{0,j}$ is the value of A_j at resonance. Substituting these expansions into the early time solution (3.13) and

using Eq. (3.7) and the resonance condition (3.12) gives

$$c_{j}^{e}() = \frac{8iA_{0;j}}{3m^{0}!_{0}} \exp[i(u_{r} + \frac{1}{j}t_{res} - m^{0} + 2]]$$

$$1 + O - \frac{1}{2} + O(3); \quad (3.15)$$

where $u_r = j m^0 + m_j t_0$. Here the error term $0 (1=^2) com es$ from the error term in Eq. (3.13), while the second term $0 (^3)$ arises from expanding the exponential in the expression (3.14a).⁷ The expression (3.15) is therefore valid for 1 j j $^{1=3}$.

2. Late time solution

The late-time solution after resonance can be found using the same method as for the early time solution. The only di erence is that we need to add an arbitrary solution of the hom ogeneous version of Eq. (3.11), which will be determ ined by m atching onto the solutions in the resonance and early time regions. The late-time solution can be written as

$$c_{j}^{l}(t) = \frac{A_{j}(t)e^{[im_{j} t im^{0}(t)+i_{j}]}}{i[m_{j} m^{0}!(t)+!_{j}]}$$

$$1+O = \frac{2!_{j}^{2}}{(! !_{0})^{2}} + B_{l}e^{i[!_{j}(t t_{0})+i_{l}]};$$
(3.16)

where B_1 and $_1$ are constants param eterizing the hom ogeneous solution and the superscript \l" denotes \late time". As before, this solution is valid in the regime t_{res} or j_j 1; in the late time regime is positive. Also as above we can further expand the solution in the near-resonance regime 1 j_j 1=3 as

$$c_{j}^{1}() = \frac{8iA_{0;j}}{3m^{0}!_{0}} \exp[i(u_{r} !_{j}t_{res} m^{0} ^{2}=2)]$$

$$1 + O \frac{1}{2} + O(^{3}) + B_{1}e^{i(!_{j}t_{res} + 1)};$$
(3.17)

3. Resonance time solution

Finally we turn to the resonance regime t_{res} or jj 1. In this regime we can expand the di erential equation (3.11) using the expansions (3.14) and the

⁷ Since 1 here the O () error term from the expansion (3.14c) of the amplitude is negligible in comparison to the O (³) error term from the expansion (3.14a) of the phase.

formulae (3.3) and (3.7) to obtain

$$\frac{dc_{j}^{r}}{d} + i!_{j}t_{res}c_{j}^{r} = A_{0;j}t_{res} [1 + O()]$$
(3.18)
$$e^{i[\mu_{r} !_{j}t_{res} m^{0} 2 = 2 + O()]}$$

The solution to this equation consists of a hom ogeneous solution which will be determined by matching to the early-time solution, together with a particular solution

$$c_{j}^{r}() = \frac{r}{\frac{1}{jn} c_{j}^{0}} A_{0;j} t_{res} C \frac{jn}{\frac{1}{jn} c_{j}^{0}} isgn(m^{0})S$$

$$\begin{pmatrix} & & \\ & & \\ & C & (z) \\ & S & (z) \\ & & \\ &$$

as discussed by Rathore, Blandford and Broderick [34, 35]. The solution is

$$() = \frac{r}{j\pi^{0}j}A_{0;j}t_{res}C = \frac{r}{j\pi^{0}j} + \frac{r}{j\pi^$$

Here the superscript r denotes resonance and B $_r$ and

r are constants param eterizing the hom ogeneous part of the solution. The error term $O(^2)$ in Eq. (3.20) comes from the correction term in the argum ent of the exponential in Eq. (3.18). Note also that the error term s generated from the errors in the amplitude expansion (3.14c) scale as $\exp(i^2)$ or i^2 and can be neglected. It follows from Eq. (3.20) that this resonance solution is valid 1=2 in the regime j j

For later use it will be convenient to specialize the expression (3.20) for the resonance time solution to the regimejj 1. In this regime the arguments of the Fresnel integrals are large, and we can use the asymptotic form ulae

This gives

$$c_{j}^{r}() = A_{0;j}t_{res} \frac{1}{2jn^{0}j}sgn()e^{i(u_{r} ! jt_{res} - sgn(m^{0}) = 2)} + \frac{i}{m^{0}}e^{i(u_{r} ! jt_{res} - m^{0} ^{2} = 2)} [1 + O(^{3}) + O(^{2})] + B_{r}e^{i(! jt_{res} + r)};$$

$$(3.22)$$

This form of the resonance solution is valid in the regime 1 jj ¹⁼².

4. M atching com putation

W e now m atch the expressions (3.15) for the early time solution and (3.22) for the resonance solution within their $^{1=3}$ with < 0. common domain of validity 1 jj For both expressions the dom inant error terms in c_i (), which are obtained by multiplying the fractional errors by the corresponding expressions for c_i (), are of order $O(^2)$ and $O(^1 - ^3)$. Using Eq. (3.7) one can show that expression (3.15) matches the second term inside the square brackets in Eq. (3.22). Dem and ing that the remaining terms in Eq. (3.22) cancel one another determ ines the constants B_r and r:

$$B_{r}e^{i} = \frac{1}{2jn^{0}j}A_{0;j}t_{res}e^{i(u_{r} - sgn(m^{0}) - 2)} [1 + 0()];$$
(3.23)

r

Here we have used the fact that sgn() = 1 before resonance. In a similar way we match the expressions (3.17) for the late time solution and (3.22) for the resonance solution within their common domain of validity $^{1=3}$ with > 0. This yields $B_1 = 2B_r$ and ίi 1 $_{1} = _{r}, or$

$$B_{1}e^{i_{1}} = \frac{2}{j\pi^{0}j}A_{0;j}t_{res}e^{i(u_{r} - sgn(m^{-0}) = 2)} [1 + O()];$$
(3.24)

The size of B_1 in plies that at late times when $\frac{1}{2}$!₁j& ! i, the hom ogeneous term in the late time solution (3.16) is larger than the particular solution by a factor 1= . Therefore in this regime the late-time solution is a freely oscillating m ode.

IV. PERTURBATION OF ORBITAL MOTION

In this section we solve the orbital evolution equations (221b - 221c), treating the tidal terms as linear perturbations on top of the quasi-circular binary inspiral motion. We look for solutions of the form

$$p(t) = p^{(0)}(t) + p(t);$$
 (4.1a)

$$(t) = {}^{(0)}(t) + (t);$$
 (4.1b)

where $p^{(0)}$ (t) and (0) (t) are the zeroth order inspiral solutions (3.9c) and (3.9a). It will be su cient to specialize

to the regime j j = 1 near resonance. Linearizing Eqs. (2.21b - 2.21c) yields the following evolution equations for the perturbations p and :

$$\underline{p} \quad \frac{3}{4t_{rr}(1)} \quad p = s(t); \qquad (4.2a)$$

$$-+\frac{3^{5} M_{t}}{2p_{0}^{5=2} (1 \ 5^{=8})} p = 0: \qquad (4.2b)$$

Here the source term s(t) is

$$s(t) = 2s_0A_{0;j} < c_j e^{im^{0}(t) + im_j t + i_j} [1 + 0()];$$
(4.3)

where

$$s_0 = \frac{2m {}^{\theta} b_j {}^p \overline{p_0}}{p \overline{M_t}} : \qquad (4.4)$$

A. Evolution of sem i-latus rectum

Equation (4.2a) is a rst order di erential equation and its solution is easily found to be

$$p = \int_{1}^{Z} t s(t^{0}) \frac{1}{1} \int_{1}^{0} dt^{0}; \qquad (4.5)$$

where ${}^{0} = t_{\rm Tr}^{0}$. In evaluating integral (4.5), we use the early time approximation (3.13) for the mode amplitude c(t) for $1 < t < t_0$ $t_{\rm R}$, the resonance time approximation (3.20) for t_0 $t_{\rm R} < t < t_0 + t_{\rm m}$, and the late time approximation (3.16) for $t > t_0 + t_{\rm m}$. We denote by s^e(t), s^r(t), and s¹(t) the corresponding approximations to the driving term (4.3), and by p^e(t), p^f(t) and p^j(t) the corresponding approximation to the three regimes. We choose the parameter $t_{\rm m}$ governing the times at which we switch from one approximation to the next to be

$$t_{m} = t_{rr}^{4=5};$$
 (4.6)

where is a dimensionless constant of order unity. The corresponding values of $= (t \ t_{c})=t_{rr}$ and = = are $_{m} = {}^{4=5}$ and $_{m} = {}^{1=5}$. The choice (4.6) of scaling with of t_{m} maximizes the overall accuracy, as can be seen from the scalings of the error estimates in the mode amplitude solutions (3.15), (3.17) and (3.22). The nal results are independent of the choice of .

Performing integral (4.5) is straightforward, albeit a little tedious. The result of interest to us here is the expansion of $p^{1}(t)$ in the regime 1 $^{1=2}$. This is

$$p^{1}(t) = \frac{2}{jn^{0}j} s_{0} A_{0;j}^{2} t_{res}^{2} 1 \frac{1}{2} \frac{1}{jn^{0}j} \cos \frac{jn^{0}j^{2}}{2} + \frac{1}{4} + \frac{1}{2 jn^{0}j^{2}} + 0(^{3}) + 0(^{2}) :$$
(4.7)

B. Phase evolution

W e obtain the phase perturbation by inserting into Eq. (4.2b) the perturbation p of the sem i-latus rectum and integrating. W e rst discuss the leading order phase shift and then discuss the magnitude of the corrections.

To leading order we take p(t) = 0 for $t < t_0$, and for $t > t_0$ we use the expression for p(t) given by the 1st term in the brackets in Eq. (4.7). This approximate form of p(t) satisfies for $t > t_0$ the hom ogeneous version of the equations of motion (4.2). It coincides at j = 1 with the hom ogeneous solution obtained by taking $t_0 ! t_0 = t$ in the zeroth-order solution given by Eqs. (3.4) and (3.9c) and linearizing in t:

$$p(t) = \frac{p_0 t}{4(1 \ \vartheta^{=4} t_{rr}}:$$
(4.8)

By expanding Eq. (4.8) in the regime 1 $$^{1=2}$$, and comparing with the rst term in Eq. (4.7), we can read o the parameter t:

$$t = \frac{8}{j_{n}^{0} \dot{p}_{0}} s_{0} A_{0;j}^{2} t_{res}^{2} t_{rr} [1 + 0 ()]: \qquad (4.9)$$

 ${\tt W} \mbox{ ediscuss below the O}$ () error term .

The corresponding solution for the phase perturbation

is also a solution of the hom ogeneous system of equations, and therefore must be of the form discussed in the introduction, param eterized by the time delay param eter t and an overall phase shift :

$$(t) = {}^{(0)}(t) + (t) = {}^{(0)}(t + t)$$
 : (4.10)

In this approximation the relation (1.7) between and t follows from the continuity of (t) at $t = t_0$, which follows from Eq. (4.2b):

$$= !_{0} t:$$
 (4.11)

C om bining this with the expression (4.9) for t and the form ula (4.4) for s_0 gives the phase shift form ula⁸

= 16 sgn (m⁰)
$$\frac{A_{0,j}^2 b_j t_{res}^2 t_{rr}}{p_0^2}$$
 [1 + 0 ()]: (4.12)

 8 The gravitational wave phase shift used in the introduction is related to the orbital phase shift used here by = 2. We next discuss the sign of the phase shift . We shall see later [cf. Eqs. (4.11) and (B9)] that the sign of the phase shift is the same of the sign of the net energy transferred from the orbit to the star. The sign of the parameter b_j in Eq. (4.12) coincides with the sign of $!_j$ for inertial modes, and probably also in general [56]. Therefore we obtain

$$sgn() = sgn(m^{0}!_{j}) = sgn(m_{j} + !_{j})sgn(!_{j})$$
$$= sgn(+!_{j}=m_{j})sgn(!_{j}=m_{j}); \quad (4.13)$$

where on the st line we have used the resonance condition (3.12). Since > 0 by convention it follows that

is negative if and only if both $!_{j}=m_{j}$ is negative (the mode is retrograde in the corotating fram e) and $!_{j}=m_{j}+$ is positive (the mode is prograde in the inertial fram e), i.e., the Chandrasekhar-Friedm an-Schutz mode instability criterion [44, 45] is satis ed.

Consider now the magnitude of the corrections to the leading order result (4.12). First, there is a nonzero phase perturbation in the early tim e regim e, generated by the perturbation p. This phase perturbation grows like 1=j j but is smaller than the phase shift (4.12) by a facwhen the growth saturates at j j 1. Second, torof there is a phase perturbation which is generated by inserting the second and third term s in the approxim ation (4.7) for $p^{r}(t)$, and integrating using Eq. (4.2b). This phase perturbation is also is sm aller than by a factor . Third, there are fractional corrections of order of 0 () due to higher order contributions to the m atching parameters B_r , $_r$, B_1 and $_1$ indicated by the error term s in Eqs. (323) and (324). Finally, there are phase perturbations generated at late times by the coupling between the freely oscillating m ode and orbitalm otion. These can also be shown to be smaller than the leading order by a factor of at most .

C. Validity of circular approximation

W hen solving the orbital evolution equations (2.20a) and (2.20b) we set the eccentricity e to zero. We now determ ine the dom ain of validity of this approxim ation.

First, in the absence of mode coupling, there is a nonzero instantaneous eccentricity e $t_{\rm orb} = t_{\rm rr}$ ² due to the gradual inspiral. To compute this eccentricity we start with the orbital equations of motion (2.8b) and (2.8c) with the mode coupling terms dropped, and solve using a two timescale expansion. The result is that the zeroth order inspiral solution (3.9) is accurate up to fractional corrections of order O (⁴):

$$r(t) = r_0 (1)^{1=4} + O(4);$$
 (4.14a)

(t) =
$$dt!_0 (1)^{3=8} 1 + 0 (4) : (4.14b)$$

Transform ing to the variables p(t), e(t), (t) and $_0(t)$

using the de nition (2.19) gives

$$p(t) = r_0 (1)^{1=4} + O(4); \quad (4.15a)$$

$$e(t) = \frac{1}{(1-1)^{5=8}} + O(2); \quad (4.15b)$$

$$_{0}$$
 (t) = [(t) 3 =2]1 + O (²) : (4.15d)

We now denote this solution by $p^{(0)}(t)$, $e^{(0)}(t)$, ${}^{(0)}(t)$, and ${}^{(0)}_{0}(t)$, and linearize the equations (2.20) to solve for the perturbations p(t), e(t), (t) and ${}^{0}(t)$ generated by the mode coupling. We retain only terms that are zeroth order in . The resulting equation for e(t) is

$$-e = \frac{p \frac{p}{p^{(0)}}}{M_{t}} a_{t}^{m \text{ ode}}; \qquad (4.16)$$

where $a_{f}^{m ode}$ is the radial acceleration due to the mode coupling, given by Eqs. (2.17a) and (2.18a). We now use the expression (3.20) for the mode amplitude in the resonant regime, simplify using the expansions (3.14), and in the resulting expression drop all the term s that do not accumulate secularly. The result is

$$e(t) = \underset{\text{max}}{\text{p}} J \left(\frac{\text{p}}{\text{jn}} \right); \quad (4.17)$$

where the function J () is given by

$$\begin{array}{cccc} & Z \\ J() & d & \sin(^2=2) & C & p= +\frac{1}{2} \\ & & & \\ & & +\cos(^2=2) & S & p= +\frac{1}{2} & : \end{array}$$

This function satis es J ()! 0 as ! 1, from the fact that the Fresnel functions C and S are odd and using the approximate formulae (3.21). Therefore in this approximation the naleccentricity generated by the resonance vanishes, in agreement with a previous result of R athore Eq. (6.104) of R ef. [35] specialized to e = 0].

The quantity $q_{n ax}$ is, up to a factor of order unity, the maximum eccentricity achieved during the resonance. It scales as

$$e_{hax} = 2$$
 : (4.18)

This eccentricity is transient and lasts only for a time

 t_{res} . From the equations of motion (2.20a) and (2.20b) we can estim ate the corrections to the parameters and t characterizing the resonance that are generated by this transient eccentricity. We not that the corrections to both and ! 0 t are of order [e_{max} times the number of cycles 1= of resonance] or sm aller, and thus can be neglected.

We note that this computation is valid only in the regime 1 for which e $e^{(0)}$ throughout the resonance. In the regime 1, both e(t) and $_0(t)$ are

signi cantly perturbed away from their zeroth order solutions, and it is not a good approximation to evaluate the right hand side of Eq. (4.16) using the zeroth order solutions as done here. We conclude that the circular approximation is valid for this paper, since 1 for all the cases we consider.

D. Validity of no-backreaction approxim ation

The no-backreaction approximation is valid when the phase perturbation (t) accumulated over the resonance is small compared to the phase accumulated over the same period in the absence of mode coupling [35], i.e., when

$$\frac{(t_{0} + t_{res})}{!_{0} t_{res}} (t_{res}) = 1: (4.19)$$

This ensures the sm allness of the backreaction fractional corrections to the mode driving term s on the right hand side of Eq. (3.11). From Eq. (4.2b) we have

$$(t_{p} + t_{res})$$
 $(t_{t} = t_{res})$ $\frac{p_{M_{t}}}{p_{0}^{5=2}} t_{res} p(t_{p})$: (4.20)

Using Eq. (4.5) to estimate p(t_b) now gives

$$\frac{t_{rr}A_{0;j}^{2}b_{j}}{p_{0}^{2}!_{0}^{2}}: \qquad (4.21)$$

C om paring this with the form ula (4.12) for the resonance phase shift and using Eq. (3.7) gives

The estimate (4.22) shows that in general there is a non-empty regime where the no-back reaction approximation is valid, 1, and where in addition the phase shift due to the resonance is large, 1. For the r-m odes studied here, by combining the numerical estimate (1.26)of with the numerical estimate (3.5) of we obtain

10 ³ M
$$_{1:4}^{5=3}$$
 f $_{s100}^{7=3}$ R $_{10}^{4}$: (4.23)

T hus the no-backreaction approximation is valid for the mode driving considered here.

V. APPLICATION TO GRAVITOMAGNETIC TIDALDRIVING OF ROSSBY MODES

A. O verview

In this section we compute the parameters t and that characterize the perturbation (1.6) to the gravitational wave phase due to the resonant post-1-N ew tonian tidal driving of r-m odes.

In our computations we will use a harmonic, conform ally Cartesian post-1-N ewtonian coordinate system adapted to the star whose modes are being driven. We can specialize this coordinate system so that (i) the post-1-New tonian mass dipole of the star vanishes, so that the origin of coordinates coincides with the star's center of mass; (ii) the angular velocity of the coordinate system as measured locally using C oriolis-type accelerations vanishes (the angular velocity with respect to distant stars will not vanish due to dragging of inertial frames); and (iii) the normalization of the time coordinate is such that the l = 0 piece of the Newtonian potential outside the star is of the form = M = r w ithout any additional additive constant [56, 57]. In such body-adapted reference fram es (also called local asym ptotic rest fram es) the e ect of the external gravitational eld on the internal dynam ics of the star can be param eterized, in post-1-New tonian gravity, by a set of gravitoelectric tidal tensors $E_{i_1 i_2 \dots i_l}$ (t) and gravitom agnetic tidal tensors $B_{i_1 i_2 \dots i_1}$ (t), for 1 2. These tensors are symmetric and tracefree on all pairs of indices, and are invariant under the remaining post-1-Newtonian gauge freedom [56].

In New tonian gravity the gravitoelectric tidal elds are just the gradients of the external potential $_{\rm ext}$ evaluated at the spatial origin:

$$E_{i_{1}} ::::i_{1}}(t) = \frac{1}{(1-2)!} \frac{\theta^{1}}{\theta^{1}} ext}{ext}(0;t): (5.1)$$

In post-1-N ewtonian gravity the de nition of the tidal tensors is more complicated, since the eld equations are nonlinear and so the potentials can not be written as the sum of interior and exterior pieces as in the N ew tonian case. The post-1-N ew tonian de nitions are discussed in detail in Refs. [56, 57].⁹ The tidal tensors $E_{i_1 i_2 ... i_1}$ and $B_{i_1 i_2 ... i_1}$ can also be de ned in the more general context of a small object in an arbitrary background metric [58].

In this section we will compute the driving of the rm odes by the leading order gravitom agnetic tidal tensor $B_{ij}(t)$. The e ects of the higher order tensors B_{i_1} ... i_i (t) for 1 3 are suppressed by one or more powers of the tidal expansion parameter R = r, where R is the radius of the star and r is the orbital separation. Therefore we will neglect these higher order tensors.

A key point about the gravitom agnetic tidal tensors is that they vanish identically at Newtonian order. Therefore when computing the driving of the r-m odes, it is sufcient to use New tonian-order stellar perturbation theory supplemented by post-1-New tonian tidal driving terms. This is su cient to compute the mode driving to post-1-New tonian accuracy, and constitutes a signi cant sim pli cation.¹⁰

⁹ W e follow here the notational conventions of R ef. [58] for the tidal tensors E_{i1}...i₁ (t) and B_{i1}...i₁ (t). A di erent notational convention is used in R efs. [56, 57], where these tensors are denoted G_{i1}...i₁ (t)=(1 2)! and 3H_{i1}...i₁ (t)=[2 (l+1) (1 2)!] respectively.

¹⁰ Note that the validity of this approximation depends on the

For the N ew tonian m ode driving discussed in the previous sections, we used the H am iltonian (2.16) to deduce driving terms (2.17) in the orbital equations of m otion. H ere, for the post-N ew tonian case, we will instead com – pute those driving terms directly, by evaluating the current quadrupole S_{ij} induced by the r-m ode and using the post-1-N ew tonian equations of m otion including m ultipole couplings derived in R ef. [56]. We will verify that these driving terms take the same form (2.18b) as in the N ew tonian case and as analyzed in Secs. III and IV.

The remainder of this section is organized as follows. We review the properties of r-m odes in Sec.VB. Section VC and Appendix A compute the mode-orbit coupling term responsible for driving the mode, as well as the resonant response of the modes. Next in Sec.VD we analyze the e ect of the mode on the orbit and derive the parameters t and , using the results of Sec. IV.

B. Rossby modes

In this section we review the relevant properties of Rossby modes (r-modes). We will use the notations of Sec. IIA above, in particular the inertial frame coordinates are $x = (r; _s; _s)$ and the coordinates that corotate with the starare $x = (r; _s; _s)$ with $_s = _s + t$. In the remainder of this section we will drop them ode index j for simplicity, and we will write the rotating-frame mode frequency $!_j$ as $!_m$.

For r-m odes, the rotating fram e m ode frequencies are [36]

$$!_{m} = !_{lm} = \frac{2m}{l(l+1)};$$
 (5.2)

where = j jand l_{im} are the usual spherical harm onic indices. The m ode eigenfunctions are [36]

$$I_{m}(\mathbf{x}) = \frac{p \frac{i f_{Im}(\mathbf{x})}{1(1+1)}}{\mathbf{x}} \mathbf{x} \mathbf{y}_{Im}(\mathbf{x}) \mathbf{1} + O(\mathbf{x}^{2});$$
(5.3)

where Y_{lm} is a spherical harmonic and f_{lm} (r) is a real radial mode function. Here $\$ = {}_{cr}$ is the angular yelocity in units of the break-up angular velocity ${}_{cr} = {}_{M} = \mathbb{R}^{3}$. The mode normalization condition (2.7) can be written in terms of the radial mode function f_{lm} (r) as Z_{rn}

$$drr^{2} (r)f_{lm} (r)^{2} = M R^{2}:$$
 (5.4)

U sing the mode function (5.3) in the de nition (2.6) of the constant by jelds

$$b = !_m M R^2$$
: (5.5)

We de nead in ensionless coupling parameter $\mathtt{I}_{\mathtt{lm}}$ for the mode by

$$I_{lm} = \frac{1}{M R^3} \int_{0}^{Z_R} r^4 f_{lm} (r) (r) dr; \qquad (5.6)$$

this parameter will arise in our computations below.

We next express the mode function (5.3) in inertial coordinates (x;t), in which it simply acquires a factor of $e^{im t}$:

$$lm(x) = \frac{p \stackrel{\text{in t}}{=} t}{1(1+1)} f_{lm} x \quad r Y_{lm}(;) 1 + O(\$^2) ;$$
(5.7)

For each 1, m we de ne the symmetric tracefree tensors Y $_{s_{1}s_{2}\, :::s_{1}}^{lm}$ by the equation [59]

$$Y_{lm}$$
 (;) = $Y_{s_1 s_2 ... s_1}^{lm} n^{s_1} n^{s_2} ... n^{s_1}$; (5.8)

where $n^{i} = x^{i} = r$ is the unit radial vector.

C . C om putation of force term s and resonant response of m odes

We now turn to the analysis of the mode am plitude driving term sh $_{\rm in}$; $a_{\rm ext}$ i. We restrict attention to modes $_{\rm lm}$ with m > 0; the m < 0 driving terms are just the complex conjugates of the m > 0 terms. In order to derive the form of the external acceleration $a_{\rm ext}$ (x;t) to be added to the New tonian perturbation equations, we consider, tem porarily, post-1-New tonian stellar perturbation theory. The argument which follows is a slightly more rigorous version of the argument given in Appendix A of Ref. [60].

In post-1-N ew tonian gravity in conform ally C artesian gauges, the m etric is expanded in the form

$$ds^{2} = [1 + 2^{n^{2}} + 2^{n^{4}} (^{2} +) + 0 (^{n^{6}})](dt=^{n})^{2} + [2^{n^{3}}_{i} + 0 (^{n^{5}})]dx^{i}(dt=^{n}) + [_{ij} 2^{n^{2}}_{ij} + 0 (^{n^{4}})]dx^{i}dx^{j}: (5.9)$$

Here , and are the New tonian potential, the post-New tonian scalar potential and the gravitom agnetic potential, respectively. The quantity " is a form al expansion parameter which can be set to unity at the end of the calculation; it can be thought of as the reciprocal of the speed of light.

We consider a uniform ly rotating background star, characterized by a pressure p_0 , density $_0$, uid 3-velocity v_0 , and by gravitational potentials $_0$, $_0$, and $_0$. We assume that the star is subject to an external perturbing gravitom agnetic tidal eld $B_{ij}(t)$. The linear response of the star can be param eterized in terms of the Eulerian perturbations p, v, , and , which satisfy the linearized post-1-N ew tonian hydrodynam ic and E instein equations. The solution is determined by the

choice of coordinate system . It is valid for the coordinate system s used here, but would not be valid for a coordinate system $(t; x^i)$ obtained from the standard global inertial-fram e harm onic coordinate system $(t; x^i)$ by a N ew tonian-type transform ation of the form $t = t, x^i = x^i \quad z^i(t)$.

boundary conditions on the gravitational potential perturbations at large r, which are

$$_{i}(x;t) ! \frac{2}{3} _{ijk} B_{k1}(t) x^{j} x^{1}$$
 (5.10a)

$$(x;t) ! 0$$
 (5.10b)

$$(x;t) ! 0$$
 (5.10c)

as r $!\,$ 1 . [See, for example, Eqs. (3.5) of Ref. [56], where we drop all the tidal tensors except for H $_{\rm ij}$ =

 $2B_{\rm ij}$.] Next, the linearized equation satis ed by \$ in harm onic gauges is

$$r^{2}$$
 ⁱ 16 $_{0}$ ^{vi} 16 ^{vi} = 0: (5.11)

W e can neglect the second and third terms in this equation for the reason explained in Sec. V A above: the perturbations and v will be proportional to B_j and thus of post-1-N ew tonian order, so the corrections to they generate will be of post-2-N ew tonian order. Solving Eq. (5.11) without the second and third terms and subject to the boundary condition (5.10a) yields

$$_{i}(x;t) = \frac{2}{3} _{ijk} B_{k1}(t) x^{j} x^{1}$$
: (5.12)

A lso, since the perturbation has no Newtonian part, we have

Next, we take the eld equation for , the post-1-Newtonian continuity equation, and the post-1-Newtonian Euler equation in harmonic gauge. We linearize these equations about the background solution ($_0; p_0; v_0; _0; _0; _0; _0$), use Eq. (5.13) and drop all terms of the type discussed above that give rise to post-2-Newtonian corrections. The results are

$$r^2 = 4$$
 ; (5.14)

$$- + r \quad (_{0} \neq _{0} v) = 0; \quad (5.15)$$

and

$$-v = (v_{r} r) v (v_{r}) \frac{r p}{v} + \frac{r p_{0}}{\frac{2}{0}}$$

r + a_{xt} ; (5.16)

where

$$a_{ext} = - + v_0$$
 (r): (5.17)

F inally, we can replace the post-1-N ew tonian background solution $(_0; p_0; _0; v_0)$ by its N ew tonian counterpart;

the corresponding changes to , p, v and are of post-2-N ew tonian order and can be neglected.

Equations (5.14), (5.15) and (5.16) together with the boundary condition (5.10c) are precisely the standard N ewtonian perturbation equations supplemented by the external acceleration a_{ext} . We have therefore shown that the leading order e ect of the external gravitom agnetic tidal eld B_{ij} (t) on the star can be computed using N ewtonian perturbation theory. The expression (5.17) for the external acceleration a_{ext} can be rewritten using the form ula (5.12) for as

$$a_{ext}^{i} = \frac{2}{3} i_{jk} B_{Rl}(t) x^{j} x^{l} 2 i_{jk} v_{j}^{0} B_{kl}(t) x^{l}$$
: (5.18)

U sing this expression together with the mode function (5.7) and $v_0 = x$ in the coupling integral (2.5) written in inertial frame coordinates show s that the only non-vanishing driving terms occur for l = 2, and we obtain

$$h_{2m}; a_{ext}i = \frac{16 \text{ iM } \mathbb{R}^{3}I_{2m}}{15^{6}6} e^{im t} (Y_{ij}^{2m})$$

$$= \frac{16 \text{ iM } \mathbb{R}^{3}I_{2m}}{15^{6}6} \frac{d}{dt} e^{im t} (Y_{ij}^{2m}) B_{ij}(t) :$$
(5.19)

Here I_{2m} are the dimensionless coupling parameters (5.6), and we have used = (0;0;).

So far the analysis has been valid for a star placed in an arbitrary gravitom agnetic tidal eld $B_{ij}(t)$. We now specialize to a star in a binary. We denote by z (t) and z (t) the coordinate location and velocity of the com panion star of m ass M⁰; these quantities are the relative displacement and relative velocity since we are working in the center of m ass frame of the star M. In Appendix A we show that

$$B_{ij} = 6M^{0} z_{(i j)kl} z_k \underline{z_l} = r^5 :$$
 (5.20)

W e param eterize the quasi-circular orbit as

$$z(t) = r(t) [\cos \cos (t); \sin (t); \sin \cos (t)]:$$

(5.21)

Here (t) is the orbital phase of the binary, and is the inclination angle of the orbital angular momentum relative to the spin axis of the star. Inserting this param eterization into the formula (5.20) for B_{ij} and then into the expression (5.19) for the overlap integral gives the following results for the l= 2;m = 1 and l= 2;m = 2 r-m odes

$$h_{21}; a_{ext}i = \frac{1}{5} \frac{1}{r^2} M M R^3! e^{it} (!+) \sin \frac{3}{2} \sin \frac{1}{2} e^{i(t)} + (!) \cos \frac{3}{2} \cos \frac{1}{2} e^{i(t)};$$
(5.22a)

$$h_{22}; a_{ext}i = \frac{16}{5} \frac{I_{22}}{r^2} M M^0 R^3! e^{i2t} \sin((2 + !)) \sin^2(\frac{1}{2}) e^{i(t)} (2 + !) \cos^2(\frac{1}{2}) e^{i(t)}; \quad (5.22b)$$

where ! = -.

These driving terms are each a sum of two terms proportional to $e^{im t i}$ (t) which oscillate at di erent frequencies. From the equation of motion (2.4), resonant driving will occur at ! (t) = !₀ if

$$l_m = m \qquad !_0: \qquad (5.23)$$

Now the mode frequency $!_m$ is negative and by Eq. (5.2) satis es $j!_m j < .$ A loo the orbital angular velocity ! (t) is by convention positive. It follows that only the terms proportional to e^{im} t i (t) can produce resonant driving. The other non-resonant terms s / e^{im} t i (t) will produce corrections to the late time phase evolution that are at least a factor of sm aller than those due to the resonant terms, and can be safely dropped. Thus the resonant orbital frequency is

$$!_0 = m + !_m :$$
 (5.24)

U sing the form ula (5.2) for the mode frequencies $!_m = !_{lm}$ we nd for the two modes we consider

$$m = 1;$$
 $!_m = =3;$ $!_0 = 2 =3;$ (5.25a)
 $m = 2;$ $!_m = 2 =3;$ $!_0 = 4 =3:$ (5.25b)

W e next substitute the resonant term s from the overlap integrals (5.22) into Eq. (2.4) and use the formula (5.5) for b. This nally gives

$$\underline{c}_{21} + \underline{i}_{21} c_{21} = \frac{\underline{i}}{!_{21}} \frac{16}{5} \frac{\underline{I}_{21} M^{0} R}{r^{2}} ! (!)$$

$$\cos \frac{3}{2} \cos \frac{1}{2} e^{\underline{i} t \cdot \underline{i} (t)}$$

$$\underline{c}_{22} + \underline{i}!_{22} \underline{c}_{22} = \frac{\underline{i}}{!_{22}} \frac{16}{5} \frac{\underline{I}_{22} M^{0} R}{r^{2}}! (! 2)$$

$$\sin \cos^{2} \frac{1}{2} e^{2\underline{i} t \underline{i} (t)}:$$
(5.26b)

Note that for the aligned case = 0, only the l = 2;m = 1 m ode is excited. No modes are resonantly excited in the anti-aligned case = .

The mode amplitude evolution equations (5.26) are exactly of the form (3.11), with $m^0 = 1$. We can therefore

directly use the results of section III to obtain the resonant response of each mode. From Eq. (3.22) the quantities needed to characterize this resonant response are the resonant timescale t_{res} [Eq. (3.2)] and the amplitude $A_{0;j}$ of the forcing term at resonance. From Eqs. (5.26) and (5.25) we obtain for the values of these parameters

$$t_{res;21} = [96M^{5=3}(2=3)^{11=3}=5]^{1=2};$$
 (5.27a)

$$A_{0;21} = \frac{16}{5} \frac{I_{21}M^{\circ}R}{r_0^2} \frac{2}{3} \cos \frac{3}{2} \cos \frac{2}{2};$$
(5.27b)

$$t_{res;22} = [96M^{5=3} (4 = 3)^{11=3} = 5]^{1=2};$$
 (5.27c)

$$A_{0;22} = \frac{16}{5} \frac{I_{22}M^{0}R}{r_{0}^{2}} \frac{4}{3} \sin \cos^{2} \frac{1}{2} : (5.27d)$$

D. E ect of current quadrupole on orbital m otion

Since r-m odes do not generate m ass multipole m om ents to linear order in the Lagrangian uid displacem ent¹¹, the New tonian equation of m otion for the star's center of m ass worldline (and its companion's as well) rem ain unchanged when such modes are driven. The leading order correction to the equations of m otion is a post-1-New tonian tidal interaction term involving the current quadrupole m om ent induced in the star by the r-m ode. The equations of m otion including the e ect of this current quadrupole were derived in Ref. [56]. We specialize Eq. (6.11) of Ref. [56] to two bodies with m asses $M_1 = M$, $M_2 = M^0$, positions z_1 (t) and z_2 (t), current quadrupoles S_{ij}^1 (t) = S_{ij} (t) and S_{ij}^2 (t) = 0, and with all other m ass and current m om ents equal to zero. This gives

$$z_{1}^{i} = M \frac{{}_{0} z_{i}}{r^{3}} - \frac{M {}_{0}}{M {}_{t}} a^{i}$$
 (5.28a)

$$z_{2}^{i} = M \frac{z_{i}}{r^{3}} + \frac{M}{M_{t}} a^{i};$$
 (5.28b)

¹¹ This is correct only to leading order in the star's spin frequency. There are corrections to the leading order mode eigenfunction (5.3) that scale as ²R³=M. As discussed in the introduction, these correction term s can couple to the New tonian tidal eld and induce m assmultipole moments to linear order in the Lagrangian uid displacement [31].

where $z = z_2$ z_1 , $v = \underline{z}_2$, and the contribution a to the relative acceleration z due to the current quadrupole is

$$a^{i} = \frac{4 \frac{M_{t}}{M}^{h}}{M_{ipq}} S_{qr} \frac{Z_{p} Z_{r}}{r^{5}} 5_{jpq} V_{p} S_{qr} \frac{Z_{(i} Z_{j} Z_{r})}{r^{7}}$$

$$5_{ipq} V_{j} S_{qr} \frac{Z_{(j} Z_{p} Z_{r})}{r^{7}}^{i} : (5.29)$$

Here the angular brackets denote taking the symmetric trace-free part of the corresponding tensor, thus

$$z_{} = z_{i}z_{j}z_{r} - \frac{r^{2}}{5}(i_{j}z_{r} + i_{r}z_{j} + i_{r}z_{i}):$$
 (5.30)

In Sec. II we showed that only the tangential com ponent a[^] of the relative acceleration is needed to com pute the leading order phase lag param eter in the circular approxim ation. That tangential com ponent is given by

$$a_{\wedge} = \frac{1}{r!} v \quad a$$
$$= \frac{4M_{t}}{M!r^{6}} (v \quad z)_{I} S_{qr} z_{r} : \qquad (5.31)$$

Now for an axial uid displacement (t;x), the induced current quadrupole moment to linear order in is given by the following integral in inertial coordinates

$$S_{qr} = (r) + x_{< q} x_{r>} + r^{2} + r^{2$$

U sing the m ode expansion (2.3) and the m ode function (5.3) we evaluate the integral (5.32) for an l = 2 r-m ode. Only the term proportional to -survives, and we obtain

$$S_{qr} = \frac{8}{5} \frac{2}{3} I_{2m} M R^{3}!_{m} < e^{im} c_{2m} (t) Y_{qr}^{2m};$$
(5.33)

Substituting the current quadrupole (5.33) into the acceleration (5.31) and using the orbit parameterization (5.21) gives for the m = 1 case

$$a_{21} = \frac{4}{3} \int \frac{1}{5} I_{21} \frac{1}{r^3} M_{t} R^{3}$$

$$\cos(3 = 2) \cos(=2) e^{i i t} (\underline{c}_{21} i c_{21})$$

$$\sin(3 = 2) \sin(=2) e^{i i t} (\underline{c}_{21} i c_{21})$$

$$+ cc. \qquad (5.34)$$

Next we use the fact that in the vicinity of the resonance we have $\underline{c}_j = i!_j c_j [l + O()]$, from Sec.IIIB, to elim inate the time derivative terms. We also drop the terms proportional to sin (3 =2) sin (=2) as they cannot give rise to secular contribution to the phase shift. This yields

$$a_{i;21} = \frac{4}{3} \frac{r}{h} \frac{1}{5} I_{21} \frac{(!_{21} + ...)}{r^{3}} M_{t} R^{3} \cos(3 = 2) \cos(=2)$$

$$ie^{i} (t) i t} C_{21} (t) + cc. \qquad (5.35)$$

Similarly we nd for the m = 2 m ode

$$a_{j22} = \frac{8}{3} \frac{r}{15} \frac{1}{5} \frac{(!_{22} + 2)}{r^3} M_{t} R^3 \sin \cos^2(12)$$

$$ie^{i} \frac{(!_{22} + 2)}{r^3} M_{t} R^3 \sin \cos^2(12)$$

$$ie^{i} \frac{(!_{22} + 2)}{r^3} M_{t} R^3 \sin \cos^2(12)$$

$$ie^{i} \frac{(!_{22} + 2)}{r^3} M_{t} R^3 \sin \cos^2(12)$$

These tangential accelerations (5.35) and (5.36) coincide with the prediction (2.18b) of the Newtonian model of Sec. II, when we use the formulae (5.27b) and (5.27d) for the amplitudes at resonance $A_{0;j}$ of the mode forcing term s. We can therefore use the results of this New tonian model. Substituting the amplitudes and resonance tim escales (5.27) into the formula (4.12) for the phase shift and using Eqs. (5.5) and (5.25) nally yields

$${}_{21} = \frac{5}{192} \frac{2}{3} \frac{2}{3} I_{21}^2 \cos^2 \frac{3}{2} \cos^2 \frac{2}{2}$$

$$\frac{2^{-3}R^4}{M^{0}M^{2}M_{t}^{1-3}}; \qquad (5.37a)$$

$${}_{22} = \frac{5}{192} \frac{2}{3} \frac{4}{3} I_{22}^{2-3} \sin^2 \cos^4 \frac{2}{2}$$

$$\frac{{}^{2=3}R^{4}}{M^{0}M^{2}M^{1=3}_{t}}:$$
 (5.37b)

E. Numerical values for speci c neutron star m odels

1. Barotropic stars

In the case of barotropic stars (i.e. stars without buoyancy forces) the form ula (5.3) for the mode function only applies for jn j = 1, in which case f_{lm} (r) / r^1 . In this case, using the norm alization condition (5.4), the form ula (5.6) for the parameter I_{22} evaluates to

$$I_{22} = \frac{1}{M R^4} \begin{bmatrix} Z_R & \#_{1=2} \\ & (r)r^6 dr \end{bmatrix} : (5.38)$$

This gives

$$I_{22} = \frac{r}{\frac{3}{28}} / 0.185$$
 (5.39)

for constant density stars, while for a = 2 polytrope for which $(r) = M \sin(r=R) = (4R^2r)$ we obtain

$$I_{22} = \frac{p}{\frac{120 \quad 20^2 + 4}{2^{5=2}}} / 0.128;$$
 (5.40)

For other stable polytropes, one needs to solve the Lane-Em den equation num erically to obtain the number I_{22} . For = 4=3;3=2 and 3 respectively, the num ber I_{22} turns out to be equal to 0.0437, 0.0812 and 0.155, a variation of about a factor of 5 over the range of all polytropic indices. Evaluating the phase shift (5.37b) for the equal mass case $M = M^{0}$ and at the value = = 3 of the inclination angle which maxim izes the mode driving gives

$$_{22} = 0.05 R_{10}^4 f_{s100}^{2=3} M_{1:4}^{10=3}$$
 (5.41)

for the constant density case and

$$_{22} = 0.03 R_{10}^4 f_{s100}^{2=3} M_{1:4}^{10=3}$$
(5.42)

for the = 2 case. Here we have de ned R = $10R_{10}$ km, M = $1.4M_{1:4}M$, and =(2) = $100f_{s100}$ Hz. As discussed in the introduction, these phase shifts may be marginally detectable by gravitational wave interferom eters for nearby inspirals.

Consider next the case $m \in 1$. As discussed above there are no purely axialm odes of this type in barotropic stars. There are modes analogous to the r-modes which have both axial and polar pieces; these are the inertial or hybrid modes [61]. These modes are somewhat di cult to compute in barotropic stars, but are easier to com pute in stars with buoyancy where they are purely axial. Therefore for the m \notin 1 case we will switch to using a slightly more realistic neutron starm odel which includes buoyancy.

2. Stars with buoyancy

In stars with buoyancy, the form ula (5.3) for the mode functions is valid for all m and l. How ever in this case the radial mode function f_{lm} (r) is not a simple power law, but instead must be obtained from solving num erically a complicated Sturm-Liouville problem [36]. The stellarm odel we use consists of a = 2 polytrope for the background star, with the perturbations characterized by a constant adiabatic index $_1 \in$ chosen so that the Brunt-V aisala frequency evaluated at a location halfway between the center of the star and its surface is 100 Hz. See Refs. [30, 62, 63] for detailed models of the buoyancy force and corresponding g-m odes of which our chosen model is representative. Our results below are fairly robust with respect to the choice of buoyancy model, varying by no more than 20% for a 50% change in the Brunt-Vaisala frequency evaluated at a location halfway between the center of the star and its surface.

We compute the radial mode function f_{lm} for modes with di erent numbers n of radial nodes. The net phase shift is obtained by sum ming over all these modes, so we use an elective value of I_{21}^2 obtained by sum ming over n. We nd that it is su cient to sum over n = 0;1 and 2 in order to obtain two digits of accuracy in I_{21}^2 , and we obtain

$$I_{21}^2 = 0.016$$
: (5.43)

We substitute this into Eq. (5.37a) and evaluate the phase shift for the equal mass case, and at the value

= 0 of the inclination angle which m axim izes the m ode driving. This gives

$$_{21} = 0.03 R_{10}^4 f_{s100}^{2=3} M_{1:4}^{10=3}$$
: (5.44)

VI. CONCLUSIONS

In this paper we have studied in detail the gravitom agnetic resonant tidal excitation of r-m odes in coalescing neutron starbinaries. We rst analyzed the simpler case of Newtonian resonant tidal driving of norm alm odes. W e showed, by integrating the equations of motion of the mode-orbit system, that the e ect of the resonance to leading order is an instantaneous shift in the orbital frequency of the binary at resonance. The e ect of the modes on the orbital motion away from resonance is a small correction to this leading order e ect. We then showed that for the case of gravitom agnetic tidal driving of r-m odes, the equations of motion for the modeorbit system can be manipulated into a form analogous to the Newtonian case. We then made use of the Newtonian results to compute the instantaneous change in frequency due to the driving of the r-m odes. This shift in frequency is negative, corresponding to energy being removed from the star and added to the orbital motion. This sign of energy transfer occurs only for modes which satisfy the Chandrasekhar-Friedm an-Schutz instability criterion. We also argued that the resonances are at best m arginally detectable with LIGO.

A cknow ledgm ents

W e thank M arc Favata and D ong Lai for helpful discussions and for comments on the manuscript. This research was supported by the Radcli e Institute and by N SF grants PHY-0140209 and PHY-0457200. ER was supported by NATEQ (Fonds quebecois de la recherche sur la nature et les technologies), form erly FCAR.

APPENDIX A : COM PUTATION OF THE GRAVITOM AGNETIC TIDAL TENSOR

In this appendix we compute the gravitom agnetic tidal tensor $B_{ij}(t)$ using two di erent methods, rst using the global inertial frame, and second directly in the star's local asymptotic rest frame.

We denote by $(t; x^i)$ the global harm onic center-ofm ass fram e. In this fram e the New tonian potential and gravitom agnetic potential are

$$(t;x) = \frac{M}{jk} \frac{M^{0}}{z_{1}(t)j} \frac{M^{0}}{jk} (A la)$$

$$(t; x) = \frac{4M \ z_1 (t)}{j x \ z_1 (t) j} \frac{4M^{0} z_2 (t)}{j x \ z_2 (t) j}$$
: (A lb)

The post-New tonian scalar potential will not be needed in what follows. We now transform to a body-adapted coordinate system $(t; x^i)$ of the star of mass M . We use the general coordinate transform ation from one harmonic, conformally Cartesian coordinate system to another given by Eq. (2.17) of R ef. [56] with $(t; x^i)$ replaced by $(t; x^i)$ and $(t; x^i)$ replaced by $(t; x^i)$. That coordinate transform ation is param eterized by a num ber of free functions: a function c (t) governing the normalization of the tim e coordinate at N ew tonian order; a function dⁱ (t) goveming the translational freedom at New tonian order (denoted z^{i} in Ref. [56]); a function R_{k} (t) governing the angular velocity of the coordinate system; a function $h_c^i(t)$ governing the translational freedom at post-New tonian order, and a free harm onic function $_{c}(t;x^{i})$. The rst four of these functions are xed by the requirem ents listed at the start of Sec. V A above. The fin function c param eterizes the remaining gauge freedom, under which the tidal tensors are invariant. In fact the gravitom agnetic tidal tensors do not depend on h_{c}^{i} , so we can use a coordinate transform ation with $h_c^i = c = 0$. The required values of the other functions are given by

$$d(t) = z_1(t);$$
 (A 2b)

$$R_{-}(t) = \frac{1}{2}r_{ext}[t;z_{1}(t)] + 2\underline{z}_{1}(t) r_{ext}[t;z_{1}(t)] + \frac{1}{2}z_{1}(t) \underline{z}_{1}(t); \qquad (A 2c)$$

where $_{ext}$ and $_{ext}$ denote the second term s on the right hand sides of Eqs. (A 1).

U sing this coordinate transform ation we can compute the transform ed gravitom agnetic potential (t;x) in the body frame $(t;x^i)$. We can then extract the gravitom agnetic tidal m on ent $B_{ij}(t) = H_{ij}(t)=2$ by comparing with the general multipolar expansion of given in Eq. (3.5c) of Ref. [56]. That extraction m ethod is equivalent to throw ing away the pieces of that diverge at the origin x = 0 and evaluating $B_{ij} = B_{(i;j)}$ at x = 0, where B = r is the gravitom agnetic eld. A fler eliminating the acceleration term s using the N ew tonian equations of m otion the result is the expression (5.20).

An alternative, simpler method of computation is to solve the post-1-Newtonian eld equations directly in the body frame. The only complication here is that the boundary condition on the potentials and as $r \ge 1$ are no longer ≥ 0 , ≥ 0 , since the body frame is accelerated and rotating with respect to the global inertial frame. In the body frame the two stars are located at x = 0 and at x = z (t) z_2 (t) z_1 (t). The solutions to the eld equations are thus

$$(t;x) = \frac{M}{jxj} \frac{M^{0}}{jx z(t)j} + bc(t;x);$$
 (A 3a)

$$(t;x) = \frac{4M \frac{dz}{dt}}{jx} + b_{c}(t;x):$$
 (A 3b)

Here $_{\rm bc}$ and $_{\rm bc}$ are solutions of the Laplace equation that are determ ined by the large-r boundary conditions. They are determ ined by the functions $_{\rm c}$, $d^{\rm i}$, $h^{\rm i}_{\rm c}$ and R $^{\rm k}$ discussed above. The key point is that these terms do not contribute to the gravitom agnetic tidal tensors; this can be seen from the explicit form of these term s given in Eq. (3.38c) of R ef. [56]. Therefore we can drop the term s $_{\rm bc}$ and $_{\rm bc}$ and extract the gravitom agnetic tidal tensors B_{ij}(t) using the m ethod discussed above; the result is again given by Eq. (5.20).

APPENDIX B:ALTERNATIVE DERIVATION OF TIME DELAY PARAMETER USING CONSERVATION OF ENERGY

In this appendix we give an alternative derivation of the time delay parameter t using conservation of energy, for the New tonian model of Secs. II, III and IV and also for the r-m ode driving of Sec. V. The energy conservation method is simpler to use than the method of integration of the orbital equations of motion used in the body of the paper. However, it only gives information about the time delay parameter t, and says nothing about the phase shift parameter . In order to derive the relation (4.11) between these two parameters, an analysis of the orbital equations of motion is necessary.

1. New tonian mode driving

Consider the evolution of the binary from some initial frequency $!_i$ below resonance to some nalresonance $!_f$ after resonance. We denote by

$$\underline{!}(!) = \underline{!}_{pp}(!) + \underline{!}(!)$$
 (B1)

the time derivative of the orbital frequency ! as a function of !; this consists of a sum of the inspiral rate $!_{pp}$ (!) for point particles [Eq. (1.5) above] together with a perturbation !(!) due to the mode coupling. The total time taken for the binary to evolve from $!_i$ to $!_f$ can be written as

$$t(!_{i}!_{f}) = \frac{\sum_{i=1}^{l_{f}} \frac{d!}{!_{f}}}{\sum_{i=1}^{l_{i}} \frac{d!}{!_{f}}} = \frac{\sum_{i=1}^{l_{f}} \frac{d!}{!_{f}}}{\sum_{i=1}^{l_{f}} \frac{d!}{!_{f}}} \sum_{i=1}^{Z_{i=1}} \frac{\sum_{i=1}^{l_{f}} \frac{!_{f}}{!_{f}}}{\sum_{i=1}^{l_{f}} \frac{!_{f}}{!_{f}}} \frac{1}{!_{f}} \frac{(!_{f})}{!_{f}} d! : (B2)$$

Here on the second line we have linearized in !. The rst term in Eq. (B2) is the time it would take for point particles, and by comparing with Eq. (4.10) we can identify the second term with the negative of the time delay parameter t:

$$t = \frac{\sum_{i=1}^{Z} \frac{1}{I_{pp}}}{\frac{1}{I_{pp}}(1)^2} d! :$$
 (B3)

Consider next the total energy radiated into gravitational waves between $!_i$ and $!_f$. This radiated energy

21

can be written as

$$E_{rad}(!_{i}!_{f}) = \frac{\sum_{i=1}^{L_{if}} \frac{E_{gw}(!)}{!_{i}!_{f}!_{gw}(!)} d!}{\sum_{i=1}^{L_{if}} \frac{E_{gw}(!)}{!_{pp}(!)} \frac{E_{gw}(!)!_{gw$$

where E_{gw} (!) is the gravitational wave lum inosity and as before we have linearized in !(!). A key point now is that the gravitational wave lum inosity E_{gw} (!) is to a good approximation una ected by the mode coupling, so that it is the same function for the point-particle inspiral and for the true inspiral.¹² Therefore the rst term in Eq. (B5) is just the energy radiated between $!_i$ and $!_f$ for a point-particle inspiral, nam ely

$$E_{orb}$$
 (! i) E_{orb} (! f):

Here $E_{\text{orb}}\left(!\right)$ is the orbital energy of the binary at frequency ! .

Consider now the evaluation of the second term in Eq. (B5). The function !(!) is peaked around the resonance $! = !_0$ with width $! !(!_0)t_{res}$ b. The fractional variation in the lum inosity E_{rgw} (!) over this frequency band is of order , so to a good approximation we can replace E_{rgw} (!) with E_{rgw} (!) and pull it outside the integral.¹³ The remaining integral is just the form ula (B3) for the time delay parameter t, and we obtain

$$E_{rad}(!_{i}!_{f}) = E_{orb}(!_{i}) \quad E_{orb}(!_{f})$$

 $E_{raw}(!_{0}) t[1 + O()]: (B6)$

Finally global conservation of energy gives

$$E_{orb} (!_{i}) + E_{star} (!_{i}) = E_{rad} (!_{i} !_{f}) + E_{orb} (!_{f}) + E_{star} (!_{f}); \quad (B7)$$

where E_{star} is the total energy of the star.¹⁴ De ning

$$E_{star} = E_{star}(!_{f}) \quad E_{star}(!_{i})$$
 (B8)

and combining this with Eq. (B6) yields

$$E_{star} = E_{gw} (!_0) t[1 + O()]:$$
 (B9)

Note that a simple interpretation of the form ula (B6) is that the resonance can be treated as an instantaneous change of frequency of magnitude $! = !_{pp} (!_0)$ t and corresponding instantaneous change in orbital energy of $E_{gw} (!_0)$ t. However this interpretation is not com – pletely valid since the resonance is not instantaneous: the energy radiated during resonance is larger than the energy $E_{m ode}$ absorbed by the mode by a factor 1=. The form ula (B6) must therefore be derived by integrating over the resonance as we have done above.

The change in the energy of the star E $_{\rm star}$ consists of the rotating-fram e energy in the m ode E $_{\rm m \ ode}$, the remaining portion of the energy in the m ode due to its angularm om entum, and the change in the rotationalkinetic energy of the star. The total change can be computed from a prescription detailed in Appendix K ofRef. [47], which gives 15

$$E_{star} = \frac{E_{mode}}{!_{j}} [!_{j} + m_{j}]:$$
 (B10)

Here $E_{m ode}$ is given by $E_{m ode} = b_j !_j c_j j^2 = b_j !_j B_1^2$, cf. Eq. (2.16) above. Combining this with Eq. (B9) gives a formula for twhich agrees with our earlier formula (4.9). Equation (B10) is computed as follows. Equation (K 17) of [47] gives the formula for the physical energy due to the uid perturbation. The rst term of (K 17) is the rotating-fram e energy of the mode and the two other terms are angular momentum contributions to the total energy of the perturbation. The rotating-fram e energy is given by (K 21) and the angular momentum contribution is computed using the binary's orbital equations of m otion including mode coupling, along with conservation of total angular momentum ¹⁶, following the work of R ef. [65].

We conclude that using energy conservation gives a simple method to evaluate the time delay parameter t, without computing the evolution of the orbital variables. However, energy conservation does not give any direct inform ation about the phase shift parameter ; for that

¹² This approximation is valid for computing the resonance phase shift. It is not valid, however, for computing the much smaller orbitalphase correction in the adiabatic regime before resonance. In that regime one must include the gravitational radiation from the mode, which is phase coherent with that from the orbit [19, 28].

¹³ N ote that this approxim ation can only be applied to the second term in Eq. (B 5) and not to the entire integral (B 4); the corresponding errors in energy would in that case be larger than the energy we are com puting here.

¹⁴ W e neglect here the tidal interaction energy corresponding to the last two terms in the H am iltonian (2.16). A lthough this energy is comparable to the mode energy during resonance, at late times after resonance it is sm aller than the mode energy by a factor

¹⁵ N ote that the splitting of the total energy of a perturbed star into m ode and rotational contributions depends on the choice of a background or reference uniform ly-rotating star. In the form alism of Ref. [47], such a choice is determ ined by the use of Lagrangian displacement as the fundamental variable. O ther choices such as Eulerian velocity perturbation yield di erent results for this splitting. The same issue applies to angular m om entum, and explains why the angular momentum of r-m odes w as found to be zero in Ref. [64], in disagreement with the results of Ref. [47].

¹⁶ O ver the resonance tim escale, the am ount of angular m om entum radiated away by gravitational waves is negligible for this com putation.

one must analyze the resonance itself. As we have discussed, the result of this analysis is the relation (4.11) between and t, and using this relation together with Eq. (B9) we obtain a form ula for the phase shift in terms of the mode energy:

$$= \frac{m_{j!0}}{!_{j}} \frac{!_{0}E_{mode}}{E_{cw}(!_{0})}:$$
 (B11)

In Ref. [B1] energy conservation was used to compute the phase shift, although there was misinterpreted as the asymptotic value of the phase perturbation after the resonance. The fact that the phase perturbation grows at late times [cf. Eq. (1.9) above] was noted in Refs. [29, 66].

2. G ravitom agnetic m ode driving

The argum ent of the previous subsection can be carried over to post-1-New tonian gravity with a few minorm odi cations. First, the total conserved post-1-New tonian energy E can be split up into two pieces, an \orbital" piece E orb and a remaining piece, as follows. On a given constant tim e slice w e can com pute the post-1-N ew tonian positions and velocities of the stars' center-ofm assworldlines, and also the post-1-N ew tonian m asses of the bodies [56, 57]. The post-1-New tonian masses will evolve with time, so we choose the values of these masses at t! 1 when the stars are far apart. We then compute the total post-1-New tonian energy for a system of point particles with the same positions, velocities and (constant) m asses; this de nes the orbital energy E orb of the system. The remaining piece of the total energy consists of the mode excitation energy $E_{\,m\,\,ode}\text{,}$ together with an interaction energy E $_{\rm int}$ / $\rm S_{ij}B_{ij}$ which we can neglect for the same reason as in the Newtonian case. 17 W ith these de nitions the argum ents of the last subsection are valid for gravitom agnetic driving.

 17 At late tim es it is sm aller than $\rm E_{\,m\,ode}$ by a factor of $% \rm C_{\rm m}$.

In the New tonian case it was most convenient to evaluate the energy $E_{m ode}$ transferred into the stellar modes by using the explicit form ula (B10) for the mode energy. In the post-New tonian case it is more convenient to use a di erent technique. A form ula for total tidal work done on the star by the gravitom agnetic driving can be derived by surface integral techniques [67]; the result is

$$\frac{dE_{mode}}{dt} = -\frac{2}{3}B_{ij}(t)S_{ij}(t):$$
 (B12)

See Refs. [68, 69, 70, 71] for further discussion of the derivation m ethod and of sim ilar tidal work form ulae.

We now use the explicit formula (5.20) for the gravitom agnetic tidal m om ent B_{ij} , and com pare the resulting expression with the formula (5.31) for the tangential acceleration a_{\wedge} due to the current quadrupole m om ent, specializing to a circular orbit. The result is

$$\frac{dE_{m ode}}{dt} = ! ra_{\wedge}: \qquad (B13)$$

U sing the form ula (B9) for t and integrating over the resonance gives

$$t = \frac{!_{0}r_{0}}{E_{gw}(!_{0})}^{Z} dta_{(t)}:$$
 (B14)

This is the same result as was obtained in Secs. IV B and V D for the time delay parameter; those sections also involved integrating a_{\wedge} with respect to time, and it can be checked that the prefactors match. Thus energy conservation gives the same result as the method of direct integration of the equations of motion in the gravitom agnetic case.

- [1] A.Abram oviciet al, Science 256, 325 (1992).
- [2] C.Bradaschia, Nuc. Instrum .M ethods 289, 518 (1990).
- [3] C. Cutler and K. S. Thome, in Proceedings of General Relativity and Gravitation XVI, edited by N.T. Bishop and S.D. Maharaj (Singapore, World Scientic) (2002).
- [4] B.Abbott et al, Phys.Rev.D 69, 122001 (2004).
- [5] V.Kalogera et al, Astrophys.J. 601, L179 (2004).
- [6] V.Kalogera et al, Astrophys.J.Lett.614, L137 (2004).
 [7] V.Kalogera, R.Narayan, D.N.Spergel, and J.H.Taylor,
- A strophys. J. 556, 340 (2001). [8] C. Cutler et al, Physical Review Letters 70, 2984 (1993).
- [9] L.Blanchet, T.Damour, G.Esposito-Farese, and B.R.
- Iver, Phys. R ev. Lett. 93, 091101 (2004).
- [10] T.W. Baum garte and S.L. Shapiro, Phys. Rept. 376, 41 (2003).
- [11] J. A. Faber, P. Grandclem ent, F. A. Rasio, and K. Taniguchi, Physical Review Letters 89, 231102 (2002).

- [12] M. Vallisneri, Physical Review Letters 84, 3519 (2000).
- [13] The LIGO II noise curve shown here is the wideband noise curve of R ef. [3].
- [14] This signal strength $h_c(f)$ is de ned so that the squared signal to noise ratio, averaged over the orientations of source and detector, is given by $\int d(\ln f)h_c(f)^2 = h_{\text{rm s}}(f)^2$.
- [15] P. Marronetti, M. D. Duez, S. L. Shapiro, and T. W. Baum garte, Phys. Rev. Lett. 92, 141101 (2004).
- [16] L.Bildsten and C.Cutler, A strophys.J.400, 175 (1992).
- [17] K. D. Kokkotas and G. Schafer, Mon. Not. Roy. Astr. Soc. 275, 301 (1995).
- [18] C.S.Kochanek, Astrophys. J. 398, 234 (1992).
- [19] D. Lai, F. A. Rasio, and S. L. Shapiro, Astrophys. J. Lett 406, L63 (1993).
- [20] K.Taniguchi and M.Shibata, Phys. Rev. D 58, 084012 (1998).
- [21] T.Mora and C.M.W ill, Phys.Rev.D 69, 104021 (2004).

- [22] M. Shibata, Progress of Theoretical Physics 91, 871 (1994).
- [23] L.Gualtieri et al, Phys.Rev.D 64, 104007 (2001).
- [24] J.A.Ponsetal, Phys.Rev.D 65, 104021 (2002).
- [25] E.Bertiet al, Phys. Rev. D 66, 064013 (2002).
- [26] P.M arronettiand S.L.Shapiro, Phys. Rev. D 68, 104024 (2003).
- [27] M.Bejger et al., A stron. A strophys. 431, 297 (2005).
- [28] T.Hinderer and E.E.Flanagan, In preparation .
- [29] A.Reisenegger and P.Goldreich, Astrophys.J. 426, 688 (1994).
- [30] D.Lai, Mon.Not.Roy.Astr.Soc.270, 611 (1994).
- [31] W .C.G.Ho and D.Lai, Mon.Not.Roy.Astr.Soc.308, 153 (1999).
- [32] B.W illem s, T.Van Hoolst, and P.Sm eyers, A stron. Astrophys. 397, 973 (2003).
- [33] Y. Rathore, A. E. Broderick, and R. Blandford, Mon. Not.Roy.Astr.Soc.339, 25 (2003).
- [34] Y. Rathore, R.D. Blandford, and A.E.Broderick, Mon. Not. Roy. A stron. Soc. 357, 834 (2005).
- [35] Y. Rathore, Ph.D. Thesis (California Institute of Technology, Pasadena, California, 2005).
- [36] J. Provost, G. Berthom ieu, and A. Rocca, Astron. and Astrophys.94, 126+ (1981).
- [37] H. Saio, Astrophys. J. 256, 717 (1982).
- [38] N.Andersson, Astrophys. J. 502, 708+ (1998).
- [39] J. L. Friedm an and S. M. Morsink, Astrophys. J. 502, 714+ (1998).
- [40] P.C. Peters and J.M athews, Phys. Rev. 131, 435 (1963).
- [41] M.Kramer, Astrophys. J. 509, 856 (1998).
- [42] D.R.Lorimer, Living Reviews in Relativity 8,7 (2005).
- $\left[43\right]$ P.Balachandran and E.E.Flanagan, gr-qc/0701076 .
- [44] S. Chandrasekhar, Physical Review Letters 24, 762 (1970).
- [45] J.L.Friedm an and B.F.Schutz, A strophys. J. 222, 281 (1978).
- [46] L.Lindblom, B.J.Owen, and S.M. Morsink, Phys. Rev. Lett. 80, 4843 (1998).
- [47] A.K.Schenk et al, Phys.Rev.D 65, 024001 (2001).
- [48] S.M. Morsink, Astrophys. J. 571, 435 (2002).

- [49] P.Arras et al., A strophys. J. 591, 1129 (2003).
- [50] J.Brink, S.A. Teukolsky, and I.W asserm an, Phys. Rev. D 70, 121501 (2004).
- [51] J.Brink, S.A. Teukolsky, and I.W asserm an, Phys. Rev. D 70, 124017 (2004).
- [52] J.Brink, S.A. Teukolsky, and I.W asserm an, Phys. Rev. D 71, 064029 (2005).
- [53] P.G ressm an et al., Phys. Rev. D 66, 041303 (2002).
- [54] L.Lindblom, J.E.Tohline, and M. Vallisneri, Phys. Rev. D 65, 084039 (2002).
- [55] C.W. M isner, K.S. Thome, and J.A.W heeler, G ravitation (W.H.Freem an and Company, New York, New York, 1973).
- [56] E.Racine and E.E.Flanagan, Phys. Rev. D 71, 044010 (2005).
- [57] T.Damour, M.So el, and C.Xu, Phys. Rev. D 43, 3273 (1991).
- [58] K. S. Thome and J. B. Hartle, Phys. Rev. D 31, 1815 (1985).
- [59] K. Thome, Rev. M od. Phys. 52, 299 (1980).
- [60] M.Favata, astro-ph/0510668 (2005).
- [61] K.H.Lockitch and J.L.Friedman, Astrophys. J. 521, 764 (1999).
- [62] L.S.Finn, Mon. Not. Roy. A str. Soc. 227, 265 (1987).
- [63] A. Reisenegger and P.G oldreich, A strophys. J. 395, 240 (1992).
- [64] Y. Levin and G. Ushom irsky, Mon. Not. Roy. Astron. Soc. 322, 515 (2001).
- [65] E.Racine, E.S.Phinney, and P.Arras, astro-ph/0610692
- [66] S. M orsink, unpublished num erical simulations, private communication.
- [67] X.H.Zhang, Phys.Rev.D 31, 3130 (1985).
- [68] K.S.Thome, Phys. Rev. D 58, 124031 (1998).
- [69] P.Purdue, Phys. Rev. D 60, 104054 (1999).
- [70] I. S. Booth and J. D. E. Creighton, Phys. Rev. D 62, 067503 (2000).
- [71] M .Favata, Phys.Rev.D 63, 064013 (2001).