## Statistical A nalysis of M agnetic Field Spectra

Jian W ang

Department of Physics, The University of Hong Kong, Pokfulam Road, Hong Kong.

Hong Guo

Centre for the Physics of Materials, Department of Physics, McGill University, Montreal, Quebec, Canada H 3A 2T 8.

We have calculated and statistically analyzed the magnetic-eld spectrum (the \B-spectrum ") at xed electron Ferm ienergy for two quantum dot systems with classically chaotic shape. This is a new problem which arises naturally in transport measurements where the incoming electron has a xed energy while one tunes the magnetic eld to obtain resonance conductance patterns. The \B-spectrum ", de ned as the collection of values fB<sub>i</sub>g at which conductance g(B<sub>i</sub>) takes extrem alvalues, is determined by a quadratic eigenvalue equation, in distinct di erence to the usual linear eigenvalue problem satis es the distribution belonging to G aussian U nitary Ensemble, while the higher part obeys a Poisson-like behavior. We also found that the \B-spectrum " uctuations of the chaotic system are consistent with the results we obtained from random matrices.

Due to recent advances in controlled crystal growth and lithographic techniques, it is now possible to fabricate various \arti cial atom s" or quantum dots whose size is so small such that transport is in the ballistic regim e[1]. Am ong the many interesting phenom ena associated with quantum ballistic transport, it was proposed [2] that these quantum dots could be used to exam ine the theoretical notion of \quantum chaos" [3, 4, 5]. M ore recently, Taylor et.al. fabricated an electronic Sinai billiard [6] and investigated uctuations of the resistance as an external magnetic eld is tuned. An important discovery of this work is the apparent fractal resistance uctuations [7] which maybe discussed on the basis of a sem iclassical theory [8].

The problem of quantum chaos is a very interesting theoretical physics issue, and our theoretical understanding of it has been advanced by Random Matrix Theory (RMT) which classi es the statistics of the eigen-spectrum of a quantum system according to the W igner-D yson ensembles[9]. It is well established that, for a classically non-chaotic system such as a particle con ned to move inside a rectangular box, the normalized nearest neighbor energy spacings fsg obey a Poisson distribution [10] P (s) = e<sup>-s</sup>. On the other hand, for a classically chaotic system such as a spinless particle con ned to move inside a stadium shaped box [11, 12], the spacings follow the W igner distribution which belongs to the G aussian O rthogonalEnsemble (GOE) in the language of RMT [13]. Furtherm ore, when time reversal invariance is broken, say by applying a magnetic eld, the system is described [14] by G aussian Unitary Ensemble (GUE), where P<sub>2</sub> (s)  $\frac{32s^2}{2}e^{-\frac{4s^2}{2}}$ .

In order to study certain aspects of quantum chaos using quantum transport techniques[2, 15, 6], one must deal with open system s where a scattering problem of charge carriers by som e peculiar boundary must be solved. Experimentally it is quite dicult to study conduction as a function of the incoming electron energy in a quantitatively accurate fashion [16], although measurements on tunnel junctions made of Alnanoparticles have recently be made[17] and its relation to quantum chaos discussed [18]. Using 2D electron gas fabricated with compound sem iconductors, experiments usually measure conductance as a function of external magnetic elds[2, 15, 6, 19], g(B), at a xed electron Fermi energy E  $_{\rm o}$ . When a quantum dot is weakly coupled to the external leads, the magneto-conductance g(B) may show resonance like behavior as the magnetic eld B is varied [5], if the measurement is indeed in a regime which probes the internal electronic states[17]. This behavior may be understood as follow s. A sB is varied, the energy levels f ig of the scattering states labeled by indices i = 1;2; ::: in the quantum dot change

with it:  $_{i} = _{i}(B)$ . These levels are well separated since the the dot region is weakly coupled to the leads. For an incoming electron with a xed Ferm i energy  $E_{o}$ , each time when the internal state energy  $_{i}(B)$  is tuned to equal to  $E_{o}$  as B is varied, a resonance peak occurs in g(B) due to a junction resonance. This was indeed observed in numerical simulations[5] by solving the quantum scattering problem. Clearly this behavior should be observable if the Coulomb blockade e ects are small, which happens when the system has a large capacitance thus small charging energy. We shall assume this to be the case.

Hence in this junction resonance regime, it is interesting to de ne a B-spectrum " as the collection of values of the special magnetic elds  $B = fB_{i}g$  at which  $g(B_{i})$  is peaked [5]. It is important to ask the following questions: what are the statistical properties of this B-spectrum "? How do its statistical properties change with the system shape? These are also useful questions to answer because it is increasingly possible to directly probe the internal electronic states of an isolated quantum dot, as demonstrated by the experiment reported in Ref. [17].

M otivated by these questions, in this paper we report our studies on closed quantum dot systems where these questions can be answered clearly. Sim ons, Szafer and A ltshuler[4] have investigated the correlations of slopes of the energy levels as a function of an external parameter such as the magnetic eld B. We how ever emphasize that in their studies, the focus is on how a particular energy level E i varies with the external parameter B . Our investigation, on the other hand, is completely di erent as it does not focus on any energy level: the energy  $E_{o}$  is a xed parameter in the Schrödinger equation by the equilibrium Fermi energy of the system . Rather, we investigate the statistical properties of the set fB<sub>i</sub>g which makes E<sub>o</sub> an eigenvalue of the Ham iltonian. Indeed, we note that xing B and study energy levels fE  $_{i}$ g, or xing E  $_{o}$  and study the \B-spectrum " fB<sub>i</sub>g, are two di erent problem s. The form er is about the energy eigenvalue spectra and its relation to an external param eter B, while the latter is relevant for transport situations where the incoming electron has energy  $E_{o}$  which is xed by the electron reservoir and cannot change, while one tunes B to special values fB ig where conductance  $q(B_i)$  is peaked. To our know ledge the statistical ensemble which is satis ed by the \B-spectrum " has not previously been determ ined. As we shall see below, this \B-spectrum " is determined by a quadratic eigenvalue problem, in distinct contrast to the usual energy spectrum at a xed B which is a linear eigenvalue problem. W hen a quantum dot is weakly coupled with the external leads, our answers are valid since in the weak coupling regime the levels

are well separated and statistical properties should not change [20, 21].

To make the problem at hand clearer, the inset of Fig. (3) shows the twodimensional quantum dot systems we have studied: a Sinai-like billiard and a stadium-shaped quantum dot. These systems are classically chaotic systems. Experimentally transport measurements have been reported through these quantum dots which were fabricated using the split-gate technology [15, 6, 2]. Fig. (1) shows the energy levels of a Sinai-like billiard as a function of magnetic eld B. For a given  $B = B_o$ , the levels satisfy GUE as mentioned above. These are the intersections of the line  $B = B_o$  (the vertical solid line) with the spectrum. However, for a xed energy  $E = E_o$ , we are interested in the intersections of the horizontal solid line with the spectrum which de ne the \B-spectrum ". From the curves of Fig. (1) it is clearly not obvious what statistics the \B-spectrum " will satisfy.

In the presence of a magnetic eld, the single-particle Schrodinger equation can be written as

<sup>n</sup> 
$$r^{2} e_{0} + b^{2}A_{0}^{2} + 2biA_{0}^{2}$$
  $r^{2} = 0$ ; (1)

where  $A = BA_0 = Bx_1^2$  is the vector potential, B is the magnetic eld,  $E = h^2e_0=2m$  is the energy, b = eB = hc, and  $i^2 = 1$ . D iscretizing the spatial derivative, Eq.(1) can be cast into a matrix form,

$$(M_1 + ibM_2 + b^2M_3) = e_0$$
; (2)

where M<sub>1</sub>, M<sub>2</sub>, M<sub>3</sub> are real matrices and M<sub>3</sub> is also diagonal. From Eq.(2) it is clear that for a xed magnetic eld the solution of all the allowed energies form s the usual linear eigenvalue problem which has been studied intensively. However for a xed energy  $e_0$ , the solution of all the allowed magnetic elds B, the \B-spectrum ", form s a quadratic eigenvalue problem .

There are two methods to nd the B-spectrum ". The rst method is by brute force: one directly calculates the energy eigenvalues E for a given magnetic eld B and traces out the curves of E versus B. These curves may cross over each other. One then calculates, from this E versus B curve, the set of magnetic elds B for a xed energy  $E_o$ . Fig. (1) shows the E versus B curves for the rst 40 eigenstates obtained using the Lanczos eigenvalue technique [22] for the Sinai-like billiard system. How ever, this method gets time consuming very quickly if higher and higher states are needed.

The second method is to transform the quadratic eigenvalue problem Eq. (2) into a usual linear eigenvalue problem [23]. Let  $(t) = e^{ibt}$  and de ne N<sub>1</sub> =

 $M_3^{1}$  ( $M_1$  e<sub>0</sub>),  $N_2 = M_3^{1}M_2$ , so that Eq. (2) becomes  $I^{0} + N_2^{0} + N_1 = 0$ where  $^{0} =$  ib is the rst derivative with respect to the parameter t, and I is the unit matrix. With  $^{0} = (^{0} = ib)$ , we have  $= ^{0} = ib$  and  $N_2 + N_1 = I^{0} = ib$ , or

$$\begin{array}{cccccccc}
 & ! & ! & ! \\
 & 0 & I & & \\
 & N_1 & N_2 & & = ib & : \\
\end{array}$$
(3)

This is a linear eigenvalue problem for b. The matrix in Eq. (3) is however not H erm itian, hence its eigenvalues may or may not be real. To obtain the physical solution, we look for all in aginary eigenvalues so that b is real. W e veri ed that the results coincide with those obtained with the conventional Lanczos technique described above. In this way we have calculated the B-spectrum " from Eq. (3) for the two chaotic systems (inset of Fig. (3)), for di erent energies  $e_0$ . The con ning potential is assumed to be hard wall.

For the Sinai-like billiard, we considered a 4:7 m 4:3 m rectangular quantum dot with three hard disks inside the dot. The radius of the disks were xed at 0:9 m, 0:8 m, and 0:5 m with their centers random ly chosen but without the disks overlapping each other. Random ly changing positions of the disks allow sus to generate di erent con gurations for ensemble averaging to obtain reasonable statistics. The number of physical solutions N obtained from Eq.(3) depends on the xed energy  $e_0$ , with N increasing with the value of the energy  $e_0$ . For instance, when  $e_0$  is xed at 30m eV, we have N 1433 physical solutions for the B-spectrum " out of a total of about 3000 eigenvalues. We found that the statistics of the \B-spectrum " behaves di erently for the low er and higher part of 300 \B-levels" give GUE statistics the spectrum respectively. The lowest [24] and the highest 800 \B-levels" give a Poisson-like behavior. Fig. (2) plots the distribution function obtained from our num erical data of the nearest neighbor B-level" spacings for the Sinai-like billiards. W ith the ensemble average of 20 di erent con gurations, the distribution determ ined from the lower part of the \B-spectrum " agrees well with GUE statistics (solid line) P<sub>2</sub> (s) discussed above. On the other hand, the higher part of the spectrum, shown in the inset of Fig. (2), has a Poisson-like behavior.

A nother offen used m easure in studying level statistics is the spectral rigidity  $_3$ , de ned as[9, 25] the mean square deviation of the best local t straight line to the staircase cumulative spectral density over a normalized energy scale. This quantity measures longer range correlations of the level spectrum and offen provides a more critical test of the level statistics. To compute  $_3$  we followed a scheme presented in Ref. [26], and the numerical data is compared with the

analytical form ula from random matrix theory [27]. Fig (3) shows the  $_3$  analysis of the lower part of the \B-spectrum ". It is clear that the data is in very good agreem ent with the GUE statistics [28].

To test the statistical properties of the  $\B$ -spectrum " further, we studied another chaotic system, namely a stadium-shaped quantum dot (inset of Fig. (3)). The distribution function and  $_3$  for its  $\B$ -spectrum " are included in Figs. (2) and (3). Here we did not use an ensemble average and the data is for one system only. The general trend is the same as for the Sinai-like billiards, and still clearly shows the two distinct behaviors for di erent parts of the  $\B$ spectrum ", namely a GUE behavior of the lower part and a Poisson-like behavior for the higher part. Finally, we have veri ed that the same statistical behavior is observed for both the Sinai-like billiard and the stadium-shape billiard with m any di erent values of the xed energy  $e_0$ , and conclude that the lower part of the  $\B$ -spectrum " of both system s satis es GUE statistics.

It is not di cult to understand that the higher part of the \B-spectrum " should behave di erently. The higher part corresponds to larger values of the magnetic elds, which are known to destroy chaos[29, 3]. For the particular sizes of the Sinai-like billiard and the stadium -shaped dot, the magnetic eld B<sub>c</sub> that roughly separates the low lying and high lying part of the \B-spectrum " is about B<sub>c</sub> 3 to 4T. The classical cyclotron radius of the electron at and above this eld strength is quite small compared with the system size. Hence the electron \skips" along the wallof the con ning potential orm akes circularm otion inside the quantum dot, thereby reducing the elect of chaotic scattering by the geom etry [30]. Nevertheless, the eld range up to B<sub>c</sub> is quite wide and it should be possible to investigate the \B-spectrum " experimentally using resonant m agneto-conductance m easurem ents for system s having weak coupling to the leads.

W hile the quadratic eigenvalue problem s reported above were for billiard systems where the continuum Schrodinger equation is discretized to obtain the matrix equation (3), we also studied a similar quadratic eigenvalue problem using random matrices to replace the matrices M<sub>1</sub>, M<sub>2</sub> and M<sub>3</sub> in Eq. (2). Two requirements must be satistical: rst, the matrices M<sub>1</sub>, M<sub>2</sub>, and M<sub>3</sub> must be real; second, M<sub>1</sub> must be symmetric and M<sub>2</sub> antisymmetric so that the Hamiltonian be Hermitian. The random matrices were set up in the standard fashion: for a N matrix, M<sub>1</sub> has N (N + 1)=2 independent matrix elements and M<sub>2</sub> has N (N - 1)=2, where the matrix elements are G aussian random numbers. We then diagonalized Eq.(3) using the same numerical methods discussed above and found all the physical solutions. We chose N = 1500 so that the matrix which must

be diagonalized is 3000 3000. Typically we obtained about 700 physical B- levels" for various energies  $e_0$ . The results are included in Figs. (2) and (3). It is clear that the B- level" statistics from the random matrices is completely consistent with the GUE statistics. W e may conclude that B- spectra" coming from the quantum billiard systems and from random matrices are still consistent with each other and a universality can still be established for this quadratic eigenvalue problem using the random matrices.

In sum m ary, we have num erically investigated the statistical properties of the magnetic eld spectra (the \B-spectrum "), which is determ ined by a quadratic eigenvalue problem. This spectrum is de ned by the allowed magnetic elds for an electron moving in a quantum dot with its xed ferm i energy. This problem arises for systems with weak coupling to the leads in which the scattering states are well separated in energy. For two di erent chaotic billiards, e.g. twodimensional quantum dots in the shape of a Sinai-like billiard and a stadium billiard, the \B-spectra" have distinctly di erent statistical behavior at the lower and higher parts of the spectra. In particular, the lower part is well described by the GUE statistics while the higher part is Poisson like. We found that the same quadratic eigenvalue problem can be studied using random matrices as well, and the eigenvalues from the random matrices have precisely the same behavior as those of the billiards. Thus the notion of universality classes using the random matrix theory can be carried over to this new problem. While our numerical data provided clear evidence of the statistical properties of the present quadratic eigenvalue problem, it is not at all obvious a priori that such statistical properties are controlled by the GUE universality. Further work is needed to provide an analytical understanding.

Experimentally the statistical properties of the \B-spectra" could be examined for quantum dot systems which couple weakly to the external leads and thus the transmission is controlled by junction resonances. The weak coupling could be provided by adding constrictions at the connections of the leads with the quantum dot for which only the lowest few subbands of the leads can propagate. In typical experimental situation on submicron structures the single particle level spacing is around 0.05m eV, thus they can be measured if the tem perature is kept to less than 500m K. We thus conclude that for a magnetic eld strengths fB ig at which g(B i) takes extrem al values, should satisfy GUE statistics.

## A cknow ledgm ents

W e thank Prof. R. Harris for useful discussions and a critical reading of the manuscript. W e gratefully acknowledge support by a research grant from the C roucher Foundation, a RGC grant from the G overnment of H ong K ong under grant number HKU 261/95P, the N atural Sciences and Engineering Research C ouncil of C anada and le Fonds pour la Formation de Chercheurs et l'A ide a la Recherche de la Province du Quebec. W e also thank the C om puter C enter of the U niversity of H ong K ong for com putational facilities.

## References

- For a review of m esoscopic physics, see C W J.B eenakker and H.van Houten, Solid State Phys. 44, 1 (1991) and references therein; M A.Kastner, Physics Today, 46, 24 (1993).
- [2] C.M.Marcus, A.J.Rimberg, R.M.Westervelt, P.F.Hopkins, and A.C. Gossard, Phys. Rev. Lett. 69, 506 (1992); C.M.Marcus, R.M.Westervelt, P.F.Hopkins and A.C.Gossard, Phys. Rev. B 48, 2460 (1993).
- [3] M.Gutzwiller, Chaos in Classical and Quantum Mechanics (Springer Verlag, New York, 1991).
- [4] B D. Sim ons, A. Szafer, and B L. Altshuler, JETP Lett. 57, 276 (1993); A. Szafer and B L. Altshuler, Phys. Rev. Lett. 70, 587 (1993); B. D. Sim ons and B. L. Altshuler, Phys. Rev. Lett. 70, 4063 (1993).
- [5] Y J.W ang, J.W ang, H.Guo, and C.Roland, J.Phys.Condens. M atter 6, L143 (1994).
- [6] R P. Taylor, R. Newbury, A S. Sachrajda, Y. Feng, P.T. Coleridge, C. Dettm ann, Ningjia Zhu, Hong Guo, A. Delage, P.J. Kelly and Z.W asilewski, Phys. Rev. Lett., 78, 1952 (1997).
- [7] For a short review of the fractal resistance uctuations observed in Ref. [6], see, M ark From hold, Nature, 386, 123 (1997).
- [8] Roland Ketzmerick, Phys. Rev. B. 54, 10841 (1996); A.S. Sachrajda et. al., cond-m at/9709091.
- [9] F.J.Dyson, J.M ath. Phys. 3, 140 (1962); ibid, 157 (1962); ibid 166 (1962);
   F.J.Dyson and M.L.Mehta, J.M ath. Phys. 4, 701 (1963); M.L.Mehta and F.J.Dyson, ibid, 4, 713 (1963).
- [10] M.V.Berry and M. Tabor, Proc. Roy. Soc. London, A 356, 375 (1977).
- [11] Y.G. Sinai, Fanct. Anal. Appl. 2, 61 (1968); Russ. M ath. Surveys 25, 137 (1970).
- [12] LA.Bunim ovich, Funct. Anal. Appl. 8, 254 (1974); Commun. Math. Phys. 65, 295 (1979); LA.Bunim ovich and Y.G.Sinai, Commun. Math. Phys. 78, 247 (1980).

- [13] For a general review, see O. Bohigas, in Proceedings of the Les Houches Summer School, Session LII (Elsevier Science Publishers, New York, 1989).
- [14] A. Pandey and M.L. Mehta, Commun. Math. Phys., 87, 449 (1983); M.L.
   Mehta and A. Pandey, J. Phys. A, 16, 2655 (1983); J.B. French, V.K.B.
   Kota, A. Pandey, and S. Tom sovic, Ann. Phys., 181, 198 (1988).
- [15] R P. Taylor, R. Newbury, A S. Sachrajda, Y. Feng, P.T. Coleridge, A. Delage, P.J. Kelly, Z. W asilewski, P. Zawadzki, Ningjia Zhu and Hong Guo, Superlattics and M icrostructures, 20, 297 (1996).
- [16] M.W.Keller, O.Millo, A.Mittal, D.E.Prober, and R.N. Sacks, Surf. Sci. 305, 501 (1994).
- [17] D.C.Ralph, C.t.Black and M.Tinkham, Phys. Rev. Lett. 78, 4087 (1997).
- [18] Oded Agam, Ned S.W ingree, Boris L.Altshuler, D.C.Ralph and M.Tinkham, Phys. Rev. Lett. 78, 1956 (1997).
- [19] M.J.Berry, J.H.Basky, R.M.Westervelt, and A.C.Gossard, Phys.Rev.B 50, 8857 (1994); M.J.Berry, J.A.Katine, C.M.Marcus, R.M.Westervelt, and A.C.Gossard, Surf. Sci. 305, 480 (1994); I.H.Chan, R.M.Clarke, C.M.Marcus, K.Campman, and A.C.Gossard, Phys.Rev.Lett. 74, 3876 (1995).
- [20] J.W ang, Y.J.W ang, and H.Guo, Appl. Phys. Lett. 65, 1793 (1994); Y.J.
   W ang, N.J.Zhu, J.W ang, and H.Guo, Phys. Rev. B 53, 16408 (1996).
- [21] \Param etric Correlations of Phase Shifts and Statistics of T in e D elays in Quantum Chaotic Scattering: Crossover between Unitary and Orthogonal Symmetries", Yan V. Fyodorov, Dm itry V. Savin, and Hans-Jurgen Som – mers, preprint, (1997).
- [22] J.Cullum and R.A.W illoughby, J.Compt. Phys. 44, 329 (1981).
- [23] M.Abo-Hamdetal, Journalofthe Engineering Mechanics Division 104, 537 (1978).
- [24] For B 0 the energy levels E (B) satisfy GOE statistics, and it changes to GUE when B is such that approximately one ux quanta is enclosed by the quantum dot area. In our case here, below this transition eld there are

about 16 to 17 B-levels". Thus in allour data analysis, we have not included the lowest twenty B-levels".

- [25] M.V.Berry, Proc. Roy. Soc. (London), A 400, 229 (1985).
- [26] G.Casati, B.V.Chirikow and I.Guameri, Phys. Rev. Lett. 54, 1350 (1985).
- [27] A.Pandey, In Quantum Chaos and StatisticalNuclear Physics, Lecture notes in Physics, 263, E.T.H. Seligm an and H.Nishioka, (Springer-Verlag, Berlin, 1986), p98.
- [28] A departure from random matrix prediction was observed in Fig. (3) when L becomes larger than 20. This is similar to that happens in energy level analysis.
- [29] M.Robnik, J.Phys. A 14, 3195 (1981).
- [30] For the high lying part of the \B-spectrum ", the precise distribution form is di cult to determ ine from our numerical analysis. However a Poissonlike behavior, namely a \B-level" attraction, is clearly observed here. The numerical t to a Poisson distribution is nevertheless not good, due in part to two reasons. First, there is a gradual crossover from the GUE distribution of the low lying part of the spectrum . Second, for very high part of the \Bspectrum ", the electron wavefunction form s edge states with nearly equal level spacings (the Landau levels) where the energy versus B is nearly linear. These lead to a deviation from a perfect Poisson distribution.

## Figure Captions

- Figure 1. Typical curves of the energy levels as a function of the magnetic eld, E = E (B), for the Sinai-like billiard. The vertical solid line at  $B = B_o$ intersects the spectrum and the intersections give the usual energy levels E = E (B<sub>o</sub>). The \B-spectrum " is the collection of intersections of the horizontal solid line at a xed energy  $E = E_o$ .
- Figure 2. The distribution function of the nearest neighbor B-level" spacings obtained from the lower part of the B-spectrum ". The solid line is the analytical formula for GUE  $P_2$  (s). Solid squares: ensemble averaged data for 20 independent Sinai-like billiards; open circles: for a stadium -shaped

quantum dot; triangles: for random matrices averaged over 13 con gurations. Insert: the distribution function obtained from the higher part of the B-spectrum " of the same system s (symbols) and the solid line is the Poisson distribution P (s). The energy is xed at  $e_0 = 30m \text{ eV}$ .

Figure 3. The spectral rigidity <sub>3</sub>(L), where L is the number of the \B-levels" involved in computing <sub>3</sub>. The solid line is the analytical expression for GUE statistics, taken from Ref.[18]. Solid squares: ensemble averaged data for 20 independent Sinai-like billiards; open circles: for a stadium -shaped quantum dot; triangles: from the random matrices averaged over 13 con gurations. Insert: sketch of the chaotic structures studied here, a Sinai-like billiard with three hard disks con ned inside a rectangle; and a stadium -shaped quantum dot.

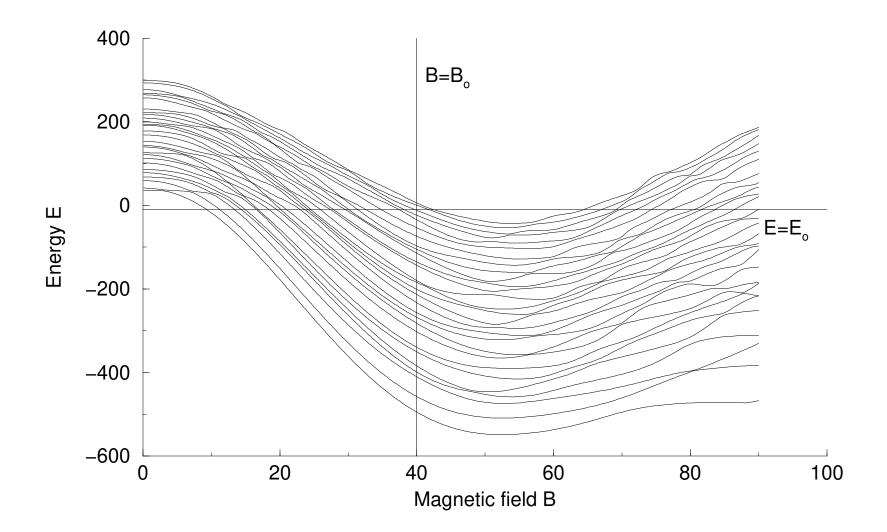
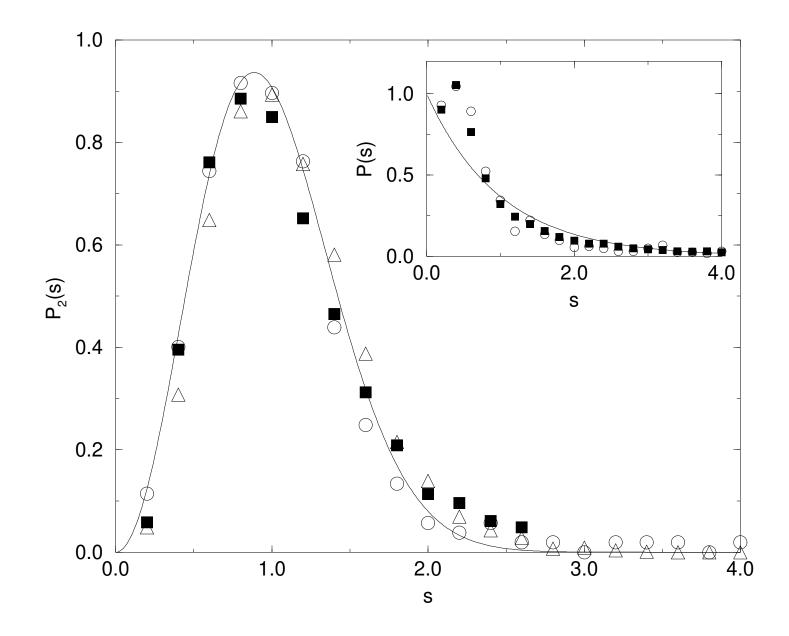


Fig. (1)

Fig. (2)



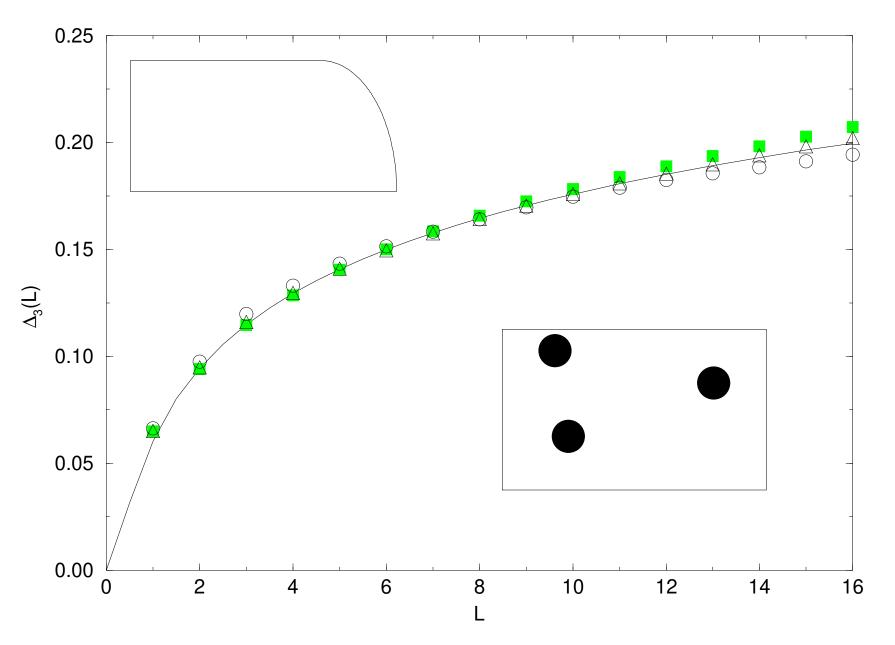


Fig. (3)