Selection of the scaling solution in a cluster coalescence m odel

DanielKandel¹

D epartm ent of Physics of C om plex System s, W eizm ann Institute of Science, Rehovot 76100, Israel

The scaling properties of the cluster size distribution of a system of di using clusters is studied in term sofa simple kineticm ean eld model. It is shown that a one parameter family of mathematically valid scaling solutions exists. D expite this, the kinetics reaches a unique scaling solution independent of initial conditions. This selected scaling solution is marginally physical; i.e., it is the borderline solution between the unphysical and physical branches of the family of solutions.

68.35 Fx, 82.20 M j

Phenom ena of di usion, aggregation and coalescence of clusters of particles occur in various scienti c areas [2]. O fparticular interest to us is the relevance of these phenom ena to the physics of thin lm s. In recent years, m aterial scientists have been able to observe [3] clusters of atom s or vacancies di using on thin lm surfaces. The di usion and coalescence of these clusters a ect the m orphology of the lm, which in turn a ects its electrical properties and the possibilities to use it in the fabrication of electronic devices.

In many systems, the time-dependent cluster-size distribution exhibits a scaling behavior, which has been the subject of several existing studies [4,5]. The theoretical studies start from a kinetic model of the di using clusters, and then determ ine the scaling exponents by making a scaling ansatz. Finally, the scaling function is found by solving the kinetic model num erically starting from som e initial cluster size distribution.

The purpose of this work is to investigate the properties of the scaling function. In particular, the questions answered in this Letter are: Does the scaling function depend on initial conditions? Starting from a scaling ansatz, is there a unique solution for the scaling function? The answers to both questions turn out to be no. W e show, on the one hand, that simulations of a cluster coalescence model starting from dierent initial cluster size distributions approach the same scaling function in the long time limit. On the other hand, solving the equation for the scaling function that results from a scaling ansatz, we obtain a one param eter fam ily of scaling functions. This implies that out of all the solutions for the scaling function, one is selected dynam ically. A selection criterion is proposed and veried num erically. The applicability of this selection criterion to other models, which exhibit a scaling behavior, will be studied in future work.

The simplest model that describes di usion and coalescence of clusters is the model of M eakin [4], where D dim ensional spherical clusters di use in a d-dim ensional space with di usion constants, D (s), that depend on the cluster size, s (the number of particles in the cluster). W hen two clusters with s_1 and s_2 particles touch, they m erge irreversibly and form a new spherical cluster of size $s = s_1 + s_2$. Thus, the cluster size distribution depends on time, and the average cluster size growth is limited only by the nite number of particles in the system. Following Meakin, we assume an algebraic decay of the cluster di usion constant with size:

In the present work we use D = d = 2. This is the case of two-dimensional clusters di using on a twodim ensional surface, appropriate for di usion of islands (or voids) of atom s on the surface of a thin lm, for example. In this case, it is possible to show that the cluster di usion constant indeed decays algebraicly with cluster size. The di erent values of the exponent correspond to various m icroscopic m echanism s responsible for island diusion [6]. For example, = 3=2 when mass transport on the surface is dom inated by di usion of atom s along island boundaries. If, how ever, mass transport is dom inated by exchange of atom s between islands and nearby terraces, one obtains = 1 or = 1=2. When this exchange process is fast com pared with the di usion of atom s on the terraces, = 1. The case = 1=2 is obtained in the opposite lim it, when surface di usion is fast compared with the exchange kinetics.

To analyze the scaling behavior of such a system, we adopt a mean eld approximation due to Smoluchowski [7]. In this approach, the time-dependent density of clusters of size s, (s;t), is assumed to obey the following rate equation:

$$\frac{\partial}{\partial t} (s;t) = \begin{bmatrix} X & 1 \\ D & (s^0) & (s^0;t) & (s & s^0;t) \\ s^{0-1} & X^{1} & \\ & & D & (s) + D & (s^0) \end{bmatrix} (s;t) (s^0;t) : (2)$$

The rhs. of this equation consists of a gain term due to the coalescence of clusters of sizes s^0 and $s s^0$ into a cluster of size s, and a loss term due to the coalescence of clusters of size s with clusters of all sizes.

Simulations of various versions of this model have shown (see, e.g. [4]) that, in the long time lim it, the density of clusters obeys the scaling relation

$$(s;t) = t f \frac{s}{s(t)}$$
; $s(t) t$; (3)

where s(t) is the time dependent average cluster size, and the exponents and depend on the form of the di usion constant: = 2=(+ 1) and = 1=(+ 1). These values of the exponents can be easily veried by substituting the scaling ansatz (3) in Eq. (2) (see below).

Here we show that the Sm oluchow skiequation together with the scaling ansatz are not su cient to nd the scaling function f, since they lead to a one parameter fam ily of scaling functions. To show this, we start from the generalized scaling ansatz

$$(s;t) = g(t)f \frac{s}{s(t)}$$
 : (4)

W e substitute this form of (s;t) into Eq. (2), and change variables from s and t to u = s=s(t) and t. W e also replace summation over s by integration over u. This is justi ed, since in the long time limit s(t) is very large. Therefore, when s changes by one, the change in u is much smaller than one. These algebraic manipulations together with the functional form of the di usion constant, D (s) = K = s, lead to the following equation:

$$\frac{g^{0}(t)}{K g(t)^{2}} s^{-1} f(u) \frac{s}{K g(t)} \frac{ds}{dt} u f^{0}(u)$$

$$= \int_{0}^{u} \frac{1}{u^{0}} f(u^{0}) f(u - u^{0}) du^{0}$$

$$Z_{1} \frac{1}{u} + \frac{1}{u^{0}} f(u) f(u) f(u^{0}) du^{0};$$
(5)

where $g^0(t)$ and $f^0(u)$ are the rst derivatives of g(t) and f(u), respectively.

Now we take into account the conservation of the total number of particles in the clusters, : $\begin{bmatrix} 1 \\ s=1 \end{bmatrix} s$ (s;t) = , where does not depend on time. Using the scaling ansatz (4), we obtain a relation between g(t) and s(t):

$$g(t) = \frac{R_1}{0} uf(u) du \frac{1}{s^2}$$
 : (6)

This result can now be combined with Eq. (5) to get the following equation for the scaling function f:

$$\frac{1}{K} s \frac{ds}{dt} \int_{0}^{Z_{1}} u^{0} f(u^{0}) du^{0} [2f(u) + uf^{0}(u)] = \int_{0}^{Z_{u}} \frac{1}{u^{0}} f(u^{0}) f(u - u^{0}) du^{0}$$
(7)
$$Z_{1} = \int_{0}^{Z_{1}} \frac{1}{u^{0}} f(u^{0}) f(u - u^{0}) du^{0}$$
(7)

The rhs. of Eq. (7) depends on u, but not on t. Hence, the lhs. of the equation cannot depend on time, and we can rewrite Eq. (7) in the form

$$\begin{bmatrix} Z \\ u^{0} f (u^{0}) du^{0} [2f (u) + uf^{0} (u)] = \\ 0 \end{bmatrix}$$

$$Z_{1}^{U} = \frac{1}{u^{0}} f(u^{0}) f(u^{0}) du^{0} +$$
(8)
$$Z_{1}^{U} = \frac{1}{u} + \frac{1}{u^{0}} f(u) f(u^{0}) du^{0} ;$$

where $s \frac{ds}{dt} = K$ is a constant that does not depend on toru. This immediately implies that $s t^{1=(+1)}$, and therefore = 1=(+1) as stated above. Since $g s^2$, the value of the exponent is also con rm ed.

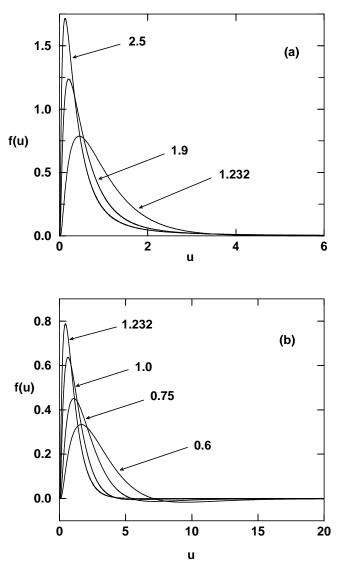


FIG.1. Numerical solutions of the equation for the scaling function with = 1=2. The dimensional curves represent solutions with various values of (the number near the curves): (a) $_{0}$ and (b) $_{0}$.

In addition, we can now not the scaling function f(u) by solving Eq. (8) with the appropriate boundary condition. In this case, it is an integral condition that we derive from the de nition of the average cluster size, $s = \frac{1}{s=1} s$ (s;t)= $\frac{1}{s=1}$ (s;t). Using the scaling ansatz

(4) in this de nition, we obtain the integral condition

$$Z_{1} \qquad Z_{1} \qquad Z_{1} \qquad f(u)du = uf(u)du : \qquad (9)$$

Before we actually solve for the scaling function f, it is important to note that one can multiply any solution of Eq. (8) by a constant to get a new solution that satises the same integral condition. To elim inate this trivial (and physically meaningless) freedom, we enforce another integral condition:

$$Z_{1}$$
 f(u)du = 1 : (10)

Interestingly, the constant is a free parameter in the problem of nding the scaling function as de ned above. Our aim now is to show that there is a range of values of the constant , for which there are legitim ate solutions of Eq. (8) that obey the integral conditions (9) and (10). They are all valid scaling functions for this system .

W e solved the equation for the scaling function num erically for = 1=2, using a method that will be outlined elsewhere [8], and a few examples of solutions are plotted in Fig. 1. We found that there is a special value of , which we denote by $_0$ 1:232, such that for 0 the solutions are perfectly valid. Three examples of such solutions with = 1:232, 1:9 and 2:5 are shown in Fig. 1 (a). The solutions with < 0, on the other hand, are unphysical, since f(u) < 0 in these cases in a range of values of u. This can be seen in Fig. 1(b) in the cases = 0:6, 0:75 and 1:0. In fact, for even sm aller values of , the scaling function develops oscillations, and its lim iting behavior at large values of u becom es ill-de ned. W e conclude that there is a one param eter fam ily of valid and physical scaling functions which correspond to 0.

Our question now is which of these scaling functions are actually reached by the physical system? This is of course a question about the kinetics of the system, and in order to answer it we should solve the kinetic Sm oluchow ski equation (2) starting from di erent initial cluster size distributions. This turns out to be a di cult task that consum es enorm ous am ounts of com puter tim e, since the am ount of com puter tim e required for every tim e step is proportional to the square of the num ber of possible values of cluster sizes.

To circum vent this di culty, we used a much more efcient simulation method. Each simulation started with a set of $10^6 \{10^7 \text{ clusters of various sizes picked according}$ to the chosen initial cluster size distribution. At each time step a pair of clusters were picked at random. Let us denote their sizes by s_1 and s_2 . The two clusters were merged into a single cluster of size $s_1 + s_2$ with probability P (s_1 ; s_2) proportional to D (s_1) + D (s_2). The clock was then advanced by t 1=N (t)², where N (t) is the total number of clusters in the system at time t. This process was repeated many times thus leading to an evolution of the cluster size distribution. It will be shown elsewhere [B] that the evolution of the average num ber of clusters of size s, induced by this kinetic model, follows the Smoluchow skiequation. This procedure is much more e cient than a simple integration of Eq. (2), and the only price we have to pay is the statistical error induced by the stochastic nature of the model.

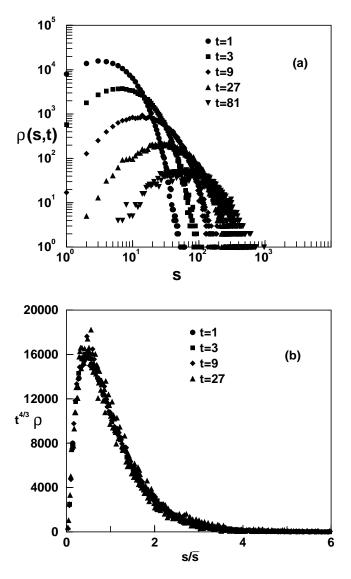


FIG.2. (a) A log-log plot of island size distributions resulting from the simulations with = 1=2, at various stages of the evolution of the system. (b) The scaled island size distributions of (a) form a single curve to a very good accuracy.

The simulations were carried out for the case = 1=2 (results for other values of will be presented elsewhere [8]), starting from several di erent initial cluster size distributions. For example, we started from clusters which were all of size 25, and also from a uniform distribution of clusters between the sizes 1 and 50. All the simulations we did exhibited a scaling behavior, and the scaling

function was independent of the initial distribution to the degree of accuracy of the results. In Fig. 2 (a) we show the cluster size distributions, at di erent tim es, obtained from one of the simulations starting from a set of 10^6 clusters, all of size 1. We see from the gure that the most probable cluster size as well as the width of the distribution grow with time. Fig. 2(b) shows t (s;t) as a function of the scaled cluster size u = s=s(t), with = 4=3 as deduced from the scaling analysis for = 1=2(see above). C learly, there is excellent data collapse and all the distributions fall on top of a single curve, which is the scaling function f (u) up to a multiplicative constant. Exam ination of the average cluster size as a function of time shows that s(t) t with = 2=3 as expected from the scaling analysis for = 1=2 (see above).

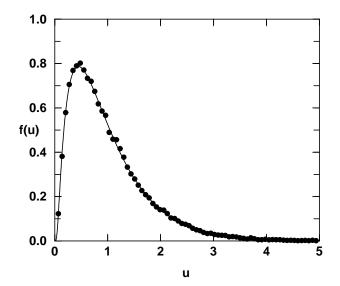


FIG.3. The scaling function obtained from the simulations is shown as full circles. The solid line is the solution of the scaling function equation with = 0 1232.

Our simulation results indicate that the scaling function is not sensitive to the initial cluster size distribution. This intriguing result in plies that one scaling function (and a unique value of the parameter) is selected dynam ically out of the one param eter fam ily of possible physical scaling functions. W hich one is it? W hat is the selected value of ? The solution to this puzzle can be inferred from Fig. 3, which shows the scaling function obtained from simulations (normalized so that f(u)du = 1) as full circles, and the scaling function 0 for = 0 1:232 as a solid line. The resemblance of the two functions suggests that the kinetically selected scaling solution is the one at the border between the physical and unphysical branches of the fam ily of solutions, i.e., the scaling function that corresponds to = 0.

One can argue that this selection principle is reasonable, since the initial cluster size distribution is cut o at some nite size. A ssum ing that the tail of the distribution develops gradually, the system will approach the physically legitim ate distribution with the shortest tail. A close exam ination of the family of solutions leads to the conclusion that the scaling function with $= _0$ has the shortest tail, since it decays to zero faster than all the scaling functions with $> _0$.

A sim ilar selection principle was proposed by Stavans et al. and Segel et al. [9] in relation with the selection of the steady state in the coarsening of cells in twodim ensional soap froths, and by M aggs et al. [10] in connection with steady state length distributions of living polym ers. This suggests that the selection principle proposed here m ay apply to a class of problem s. In future work, we intend to investigate its applicability in various non-equilibrium system s that exhibit a scaling behavior.

This research was supported by grant No. 95-00268 from the United States-Israel Binational Science Foundation (BSF), Jerusalem, Israel. I would like to thank E.Domany, T.L.Einstein, Y.Manassen, D.Mukamel, Z.Olami, J.Stavans and J.D.W eeks for discussions. D.Kandel is the incumbent of the Ruth Epstein Recu Career Development Chair.

- [1] E -m ail address: fekandel@ w eizm ann w eizm ann ac.il.
- [2] See, for example, B. J. Mason, The Physics of C buds, (O xsford Univ. Press, O xsford, 1957); N. A. Fuchs and S. G. Sutugin, Highly Dispersed Aerosols, (Ann Arbor Science Publications, Ann Arbor, 1970); D. Toussaint and F.W ilczek, J. Chem. Phys. 78, 2642 (1983).
- [3] J.M. Wen, S.L. Chang, J.W. Burnett, J.W. Evans and P.A. Thiel, Phys. Rev. Lett. 73, 2591 (1994); J.M. Wen, J.W. Evans, M.C. Bartelt, J.W. Burnett and P.A. Thiel, Phys. Rev. Lett. 76, 652 (1996); K.Morgenstern, G. Rosenfeld, B. Poelsem a and G. Com sa, Phys. Rev. Lett. 74, 2058 (1995); E. Ter-Ovanesyan, Y.Manassen, N. Ram esh Rao and Z.O lami, J. Vac. Sci. Tech. B (in press).
- [4] P.Meakin, Physica A 165, 1 (1980).
- [5] D.S.Sholland R.T.Skodje, Physica A 231, 631 (1996).
- [6] S.V.Khare, N.C.Bartelt and T.L.Einstein, Phys.Rev. Lett. 75, 2148 (1995); S.V.Khare and T.L.Einstein, Phys.Rev.B 54, 11752 (1996).
- [7] M. v. Smoluchowski, Phys. Z. 17, 585 (1916); M. v.
 Smoluchowski, Z. Phys. Chem. 92, 129 (1917).
- [8] D.Kandel, unpublished.
- [9] J.Stavans, E.D om any and D.M ukam el, Europhys.Lett. 15,479 (1991); D.Segel, D.M ukam el, O.K richevsky and J.Stavans, Phys. Rev. E 47,812 (1993).
- [10] A.C.Maggs, D.Mukameland C.A.Pillet, Phys. Rev. E 50, 774 (1994).