## Quantum Phase Transitions in Josephson-Junction Chains

M.-S.Choi<sup>1</sup>, J.Y<sup>2</sup>, M.Y.Chof<sup>2</sup>, J.Choi<sup>3</sup>, and S.-I.Lee<sup>1</sup>

<sup>1</sup> Department of Physics, Pohang University of Science and Technology, Pohang 790-784, Korea

<sup>2</sup> Department of Physics and Center for Theoretical Physics, Seoul National University, Seoul 151-742, Korea

<sup>3</sup> Department of Physics, Keim yung University, Taegu 704-701, Korea

(Oct.20 1997)

We investigate the quantum phase transition in a one-dimensional chain of ultra-small superconducting grains, considering both the self-and junction capacitances. At zero temperature, the system is transformed into a two-dimensional system of classical vortices, where the junction capacitance introduces anisotropy in the interaction between vortices. This leads to the superconductor-insulator transition of the Berezinskii-K osterlitz-T houless type, as the ratios of the Josephson coupling energy to the charging energies are varied. It is found that the junction capacitance plays a role similar to that of dissipation and tends to suppress quantum uctuations; nevertheless the insulator region survives even for arbitrarily large values of the junction capacitance.

PACS Numbers: 74.50.+ r, 67.40 D b

Quantum phase transitions, which are induced by quantum uctuations at zero temperature, are distinguished from classical phase transitions in several important respects; this has attracted much attention in recent years [1]. In particular, advances in fabrication techniques have m ade available arrays of ultra-sm all superconducting grains, where the charging energy dom inates the Josephson coupling energy and accordingly, quantum

uctuation e ects are of param ount im portance. Such Josephson-junction arrays have becom e a prototype system displaying quantum phase transitions between the superconducting and the insulating phases. In the vicinity of the superconductor-insulator transition, the uctuation e ects depend crucially on the dimensionality of the system . In the case of two-dimensional (2D) arrays, rich e ects of quantum uctuations and resulting phase transitions have been examined for a rather general form of the capacitance matrix, although there still exist unsettled issues in the quantum regime, such as low tem perature re-entrance [2{4]. On the other hand, onedimensional (1D) chains of Josephson junctions, where quantum uctuations should be more important, have been studied mainly in the two limiting cases: the selfcharging model and the nearest-neighbor model where only nearest neighboring charges interact [5,6]. In the 1D system with only self-capacitance, the role of dissipation on the quantum phase transition [7] as well as the persistence current and voltage [8] has also been considered.

This paper investigates the quantum phase transitions in general Josephson-junction chains with both the selfand junction capacitances. At zero tem perature, the system is transformed into a two-dimensional system of classical vortices, where the junction capacitance introduces anisotropy in the interaction between vortices. This leads to the superconductor-insulator transition of the Berezinskii-K osterlitz-Thouless (BKT) type [9,10], as the ratios of the Josephson coupling energy to the charging energies are varied. Interestingly, the junction capacitance here plays a role sim ilar to that of dissipation and tends to suppress quantum uctuations, enhancing superconductivity. However, the suppression is not strong enough, and the insulator region still remains even for arbitrarily large values of the junction capacitance.

We consider a one-dimensional array of N ultra-sm all superconducting grains, each of which is coupled to nearest-neighboring grains via Josephson junctions. The system is characterized by three energy scales, Josephson coupling energy  $E_J$  and charging energies  $E_0 = \hat{e}^2 = 2C_0$  and  $E_1 = \hat{e}^2 = 2C_1$ , where  $C_0$  is the self-capacitance of each grain and  $C_1$  is the junction capacitance between nearest-neighboring grains. It is described by the H am il-tonian

$$H = \frac{1}{2K_{0}} \frac{X^{N}}{i_{j} = 1} n_{i} C_{ij}^{1} n_{j} \qquad X^{N} \cos(i_{i+1} - i_{i}); \quad (1)$$

where the number  $n_i$  of Cooper pairs and the phase  $_i$  of the superconducting order parameter at site i are quantum mechanically conjugate variables:  $[n_i; _j] = i_{ij}$ , and the energy has been rescaled in units of the Josephson plasma frequency  $h!_p = \frac{P}{8E_0E_J}$ . Here we have introduced  $K_0 = \frac{P}{E_J=8E_0}$  to describe the case  $C_0 \in 0$ , and written the capacitance matrix in the form

$$C_{ij} = ij + {}^{2} (2_{i;j} i; j_{1} i; j+1);$$

where <sup>2</sup>  $C_1=C_0$ . On the other hand, when  $C_0 = 0$ , it is convenient to introduce  $K_1$   $E_J=8E_1$ . Note that can also be written in the form :  $= K_1=K_0$ .

In the imaginary-time path-integral representation, the partition function of the system reads

$$Z = \frac{Y X Z_{2}}{j; n_{j}; 0} \frac{d_{j};}{2} \exp \begin{bmatrix} X^{1} \\ L[n;] \end{bmatrix}$$
(2)

with the action

$$L[n;] = i \begin{cases} X^{N} \\ n_{j}; @ j; + \frac{1}{2K_{0}} X^{N} \\ i_{j}; & j \end{cases} n_{i_{j}} C_{i_{j}}^{1} n_{j}; K_{0} \cos(\theta_{x_{j}}; ; (3))$$

where the tem perature has been rescaled according to  $h!_p$  ! . In Eq. (3),  $\theta_x$  and  $\theta$  denote the difference operator with respect to the position x and to the im aginary time , respectively: Qx ;; j; and j+1;  $_{j; +1}$   $_{j;}$  , and the (im aginary) time slice 0 <sub>i</sub>, in the interval [0; ] has been chosen to be unity (in units ofh!<sub>p</sub>) [11]. Ourm ain concern here is the quantum phase transition at zero tem perature, and accordingly, the lim it ! 1 as well as the therm odynam ic lim it N ! 1 is to be taken. We then apply the Villain approximation [12] and integrate out f ;; g, to obtain the partition function in terms of an additional set of integer variables fm j; g (as well as fn; g). The corresponding action is given by

$$L[n;m] = \frac{1}{2K_0} \sum_{i,j}^{X} n_{ij} C_{ij}^{-1} n_{jj} + \frac{1}{2K_0} \sum_{j}^{X} m_{jj}^2; \quad (4)$$

where the two sets of integer variables satisfy the constraint  $@_xm_j$ ; +  $@n_j$ ; = 0. This constraint is conveniently taken into account by introducing an integer eld  $A_{j,\sim}$  de ned on the space-time dual lattice  $(j,\sim)$  (j + 1=2; + 1=2) in such a way that  $m_j$ ; =  $@A_{j,\sim}$  and  $n_j$ ; =  $@_xA_{j,\sim}$ . Henceforth we will work on the dual lattice, and drop for sim plicity the tilde sign over site indices. The partition function is thus written in terms of the unconstrained sum mation of expf L [A ]g over  $A_j$ ; 's, with the action

$$L[A] = \frac{1}{2K_0} X_{i;j} (@_xA_j; )C_{ij}^{1} (@_xA_j; ) + \frac{1}{2K_0} X_{j} (@A_j; )^2:$$
(5)

F inally, the P oisson sum m ation form ula, which decom – poses A  $_{j}$ ; into a real-valued eld and a new integer eld v $_{j}$ ; , allow s us to integrate out the real-valued eld A  $_{j}$ ; . This leads, apart from the spin-wave part, to the 2D system of classical vortices described by the H am iltonian

$$H_{v} = 2 {}^{2}K_{0} {}^{x} v_{i;} U (i j; ) y;$$
(6)

where the vortex interaction is given by

$$U(\mathbf{x}; ) = \frac{\sum_{i=1}^{2} \frac{dq}{2}}{\prod_{i=1}^{2} \frac{d!}{2}} e^{+iq\mathbf{x} - i!} \mathfrak{F}(q; !);$$
  
$$\mathfrak{F}(q; !) = \frac{(q)}{\mathfrak{E}(q)} + (!)$$
(7)

with the Fourier transforms of the lattice Laplacian  $(z) = 2(1 \cos z)$  and of the capacitance  $\mathfrak{E}(q) = 1 + {}^{2}(q)$ . Note that unless C<sub>0</sub> = 0, the diagonal piece U<sub>0</sub> U (x=0; =0) becomes arbitrarily large as N and are increased to in nity. Therefore the diagonal term  $2 {}^{2}K_{0}U_{0}(_{j}; v_{j}; )^{2}$  should vanish in Eq. (6), leaving the vorticity neutrality condition:  ${}_{j}; v_{j}; = 0$ , and the H am iltonian (6) may be written in the form

with  $\dot{\Phi}(x; )$  2 [4 U(x; )]. The behavior of the (reduced) vortex interaction  $\dot{\Phi}(x; )$  for several values of

is displayed in Figs. 1 and 2, which manifests the logarithm ic behavior at large length scales. In particular, the short-range anisotropy prom inent for large values of

decreases rapidly with the distance. A coording to the renorm alization group (RG) theory of the 2D C oulom b gas, such short-range anisotropy should not a ect the universality class. Thus in the spirit of the RG theory, the system is expected to exhibit qualitatively the same critical behavior as the 2D C oulom b gas [13].

W e now investigate the quantum phase transitions displayed by the H am iltonian in Eq. (6). First we consider the simplest case of  $C_1 = 0$ , which has been studied in Ref. [5]. In this self-charging limit, the interaction in Eq. (7) takes the simple form  $\mathfrak{G}(q; !) = [(q) + (!)]^{-1}$ or  $\mathfrak{G}(x; )$  In  $\frac{P}{x^2 + -2} + \frac{3}{2} \ln 2 + \frac{1}{E}$ , where  $\frac{1}{E}$  is the Euler num ber. Thus the H am iltonian (8) describes precisely the isotropic 2D C oulom b gas, and the system undergoes a BKT transition [9,10,12] from the insulating phase to the superconducting one as K<sub>0</sub> is increased [5].

We next consider the opposite lim it  $C_0 = 0$ , where the relevant (dim ensionless) coupling constant is K  $p \frac{instead}{8E_1E_J}$  of K<sub>0</sub>. A coordingly, it is proper to use h!  $p \frac{instead}{8E_1E_J}$  in rescaling the energy and the in aginary time, which in turn gives  $\mathfrak{E}(q) = 2 + (q)$  and  $\mathfrak{F}(q; !) = [1 + (!)]^{-1}$ . As a result, we obtain the Ham iltonian in the form

$$H_{v} = 2 {}^{2}K_{1} {}^{V_{i}} U (i j; )_{y};$$
(9)

where, in sharp contrast to the previous self-charging case, the vortex interaction  $\mathcal{D}(x; ) \quad 2 \quad [U \quad U(x; )]$  is short-ranged:

$$\frac{1}{9}(x;) \frac{2}{5}^{h} \frac{1}{x;0} e^{jj}$$
(10)

for j j 1. It is further of particular in portance that  $U_0$  in general does not diverge, which in plies that the diagonal term in the Ham iltonian (9) does not give the vorticity neutrality condition. Thus (unbound) free vortices become pervasive, and the system remains insulating for any nonzero value of K<sub>1</sub>. This can also be understood in the charge representation, where the partition function reads

$$Z = \sum_{j; n_{j;}}^{Y} X \left( \frac{1}{N} \sum_{q;!}^{X} j_{1}(q;!)^{2} G^{-1}(q;!) ; (11) \right)$$

with G (q; !) = (q) [(!) + 1]<sup>1</sup>. It follows from the analytic continuation of G (q; !) that the charge excitation has a gap  $E_g$  h!p. Thus the long-range interaction  $C_{ij}$  between charges gives rise to the gap, resulting in an insulator. It is also of interest to compare this case with the \nearest-neighborm odel" in Ref. [5]: In the latter, only the nearest-neighboring charges interact, which allows only bound vortices. Consequently, the system is superconducting for all nite values of the interaction strength.

We now turn to the more realistic case that is small but nonzero, i.e.,  $C_0$   $C_1$ . In this case, the vortex

interaction  $\frac{1}{9}$  is, to the order of <sup>2</sup>, isotropic and has the asymptotic behavior:  $\frac{1}{9}(x; )$  in  $\frac{1}{x^2 + 2} + ()$ , where "() is the vortex pair creation energy (per vortex) given by "() (3=2) h 2+  $_{\rm E}$  + (1)<sup>2</sup>+O (<sup>4</sup>). Hence the system again reduces to the 2D C oulom b gas, with the vortex fugacity y() exp[2 K<sub>0</sub>"()] diminished by the factor exp[2 K<sub>0</sub> (1)<sup>2</sup>]. The standard RG theory of the BKT transition [10,12] then predicts the transition point K  $_{0}^{c}$  () slightly decreased from K  $_{0}^{c}$  (0) by the am ount

$$\frac{K_0^{\,c}}{K_0^{\,c}(0)} = (1) \frac{2 K_0^{\,c}(0)}{2 K_0^{\,c}(0)} \frac{4}{3} + 0 (4)$$
 1:6<sup>2</sup>: (12)

In this limit ( 1), the Ham iltonian in Eq. (1) can also be represented in terms of phase variables, which yields a 2D XY model with an additional interaction for nonzero . To see this, we neglect O ( $^4$ ), and write the inverse capacitance matrix in the form

$$C_{ij}^{1}$$
 (1 2<sup>2</sup>)<sub>ij</sub> + <sup>2</sup> (<sub>i;j+1</sub> + <sub>i;j 1</sub>): (13)

Note that without the o -diagonal term in  $C_{ij}^{1}$ , the rst and the second terms in the action (3) would just be the Villain form of the cosine action along the direction [5,8]. To exam ine the e ects of the o -diagonal term, we use the identity

$$\exp \frac{2}{4K_0} (\mathcal{Q}_x n_{j})^2 = \frac{1}{\mathcal{P}_{1}} \int_{1}^{Z_1} dz_{j}, \exp \frac{2}{z_{j}}, \quad \frac{\mathcal{P}_{1}}{K_0} z_{j}, \quad \mathcal{Q}_x n_{j}, \quad ;$$

1

which allows to separate the charge variables at different sites. The resulting action then takes the Villain form of the cosine action with the argument  $(0_{j}; +i)^{\frac{p}{2}} = K_0 (0_x z_j; along the direction. To the order of <sup>2</sup>, the Gaussian integration over <math>z_j$ ; leads to the elective phase H am iltonian

$$H_{e}[] = K_{0} \frac{1}{p \frac{1}{1}^{2}} + \frac{2}{4K_{0}} X_{[\cos(\theta_{x} j; ) + \cos(\theta_{j}; )]} + \frac{2}{K_{0}} [\theta_{x} \sin(\theta_{x} j; )^{2}; (14)]$$

where the anisotropy has been rem oved by rescaling again the axis by the factor  $(1 \ ^2) \ ^{1=2} + \ ^2=4K_0$ . Note that Eq. (14) reduces, for = 0, to the standard 2D XY H am iltonian. Here the junction capacitance not only enhances the elective coupling of the XY model but also introduces an additional interaction given by the second term in Eq. (14). Interestingly, the latter is very sim ilar in form to the dissipation term in the e ective action, which is known to suppress quantum uctuations [3,7]. Therefore both e ects contribute to the enhancem ent of phase coherence, and it is concluded that the junction capacitance in general tends to suppress quantum uctuations induced by the self-capacitance, thus reducing the insulator region.

For larger values of , Figs. 1 and 2 (b) show that the

vortex creation energy "() and the short-range behavior of the interaction  $\dot{\Phi}(x; )$  are highly anisotropic. Still at large length/tim e scales,  $\dot{\Phi}(x; )$  becomes isotropic and logarithm ic, which can also be con rm ed by the asymptotic expansion for large :

$$\dot{\Phi}(0;) = \frac{2}{p-5} + \ln + E + 2\ln 2 - \frac{1}{2}\ln 5 - \frac{127}{150} + O(1=;1=^2):$$
 (15)

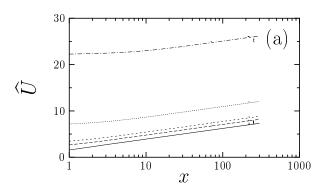
A lthough the anisotropy in the short-range behavior of may slightly alter the details of the RG ow, the qualitative features at large length scales are expected unaffected. Thus it is concluded that for any value of nite the system undergoes the superconductor-insulator transition of the BKT universality class.

Figure 3 displays the schem atic phase diagram on the K $_0$ -K $_1$  plane. A lthough the precise phase boundary, i.e., the detailed behavior of K $_0^{\rm c}$ ( ), in general depends on the microscopic length scales such as the (imaginary) time slice , the universal (large-length scale) behavior should not be a ected. Thus the phase boundary between the superconducting and the insulating phases is concluded to belong to the BKT universality class. As

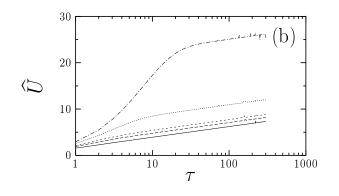
(  $K_1=K_0$ ) is increased, the vortex creation energy also grows m onotonically, resulting in the decrease of  $K_0^c$ () toward the limiting value 2= . (Note that the value 2= corresponds to the zero vortex fugacity or the in nite vortex creation energy.) This low ering of the transition point and the resulting enhancement of superconductivity releases the role of the junction capacitance: It tends to suppress the quantum uctuations induced by the selfcapacitance, as manifested in the phase representation given by Eq. (14). There has been few experimental studies of quantum phase transitions in 1D Josephson junction arrays. Recent interest in 1D tunnel junction arrays [14] and advances in submicron fabrication techniques strongly motivate experimenters in this eld.

M SC is grateful to W .G.Choe,G.S.Jeon, and K.H. W agenblast for helpful discussions. This work was supported in part by the Basic Science Research Institute Program, M inistry of Education of K orea and in part by the K orea Science and Engineering Foundation through the SRC Program.

- [2] R.Fazio and G.Schon, Phys.Rev.B 43, 5307 (1991); A.
   van Otterlo, K.-H.W agenblast, R.Fazio, and G.Schon,
   ibid. 48, 3316 (1993).
- [3] B.J.Kim and M.Y.Choi, Phys. Rev. B 52 (5), 3624 (1995); ibid. 56, 395 (1997).
- [4] C.Rojas and J.V. Jose, Phys. Rev. B 54, 12361 (1996).
- [5] R.M. Bradley and S.Doniach, Phys. Rev. B 30, 1138 (1984).
- [6] It should be noted that the second case (the nearestneighbor model in Ref. [5]) is rather unrealistic and in particular does not correspond to the case  $C_0 = 0$  and  $C_1 \notin 0$  shown schematically in Fig. 2 of Ref. [5]. In the latter case, the charge interaction  $C_{ij}^{\ 1}$  is long-ranged rather than between nearest neighbors.
- [7] P.A.Bobbert, R.Fazio, G.Schon, and G.T.Zimanyi, Phys.Rev.B 41, 4009 (1990); P.A.Bobbert, R.Fazio, G.Schon, and A.D.Zaikin, ibid. 45, 2294 (1992).
- [8] M.Y.Choi, Phys. Rev. B 48, 15 920 (1993).
- [9] V. L. Berezinskii, Zh. Eksp. Teor. Fiz. 59, 907 (1970)
   [Sov. Phys. JETP 32, 493 (1971)]; J. M. Kosterlitz and D. J. Thouless, J. Phys. C 6, 1181 (1973).
- [10] J.M. Kosterlitz, J. Phys. C 7, 1047 (1974).
- [11] The critical behavior of the system should not be a ected by the choice of (see Ref. [1]). Here all the dynam ics of the system occurs over the time scale 1=!p, making it proper to choose h!p.
- [12] J. V. Jose, L. P. Kadano, S. Kirkpatrick, and D. R. Nelson, Phys. Rev. B 16, 1217 (1977).
- [13] P.M innhagen, Rev.M od.Phys. 59, 1001 (1987).
- [14] See, e.g., P. Delsing, D. B. Haviland, and P. Davidsson, Czech. J. Phys. 46, 2359 (1996), and reference therein.



See, e.g., S.L. Sondhi, S.M. G irvin, J.P. Carini, and D. Shahar, Rev. M od. Phys. 69, 315 (1997) and reference therein.



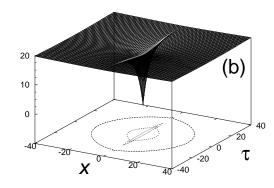
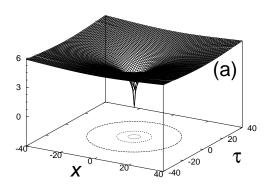


FIG.2. Plot of the vortex interaction  $\overset{1}{D}(x; )$  for (a)  $^{2}$  = 0.1 and (b)  $^{2}$  = 30.

FIG.1. Vortex interaction potential b along (a) the x-axis and (b) the -axis for = 0;0.5;1;5, and 50 (from the bottom to the top).



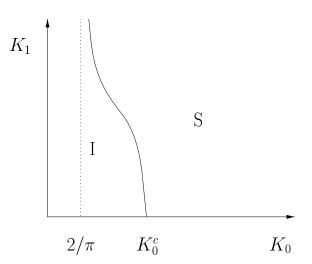


FIG.3. Schem atic phase diagram of a Josephson-junction chain at zero tem perature. As gets increased, K  $_0^{\rm c}$  decreases toward the lim iting value 2= .