## A Numerical Renormalization Group for Continuum One-D imensional Systems

Robert M . Konik and Yury Adamov

CMPMS Department, Brookhaven National Laboratory, Upton, NY 11973

(D ated: M arch 23, 2024)

W e present a renorm alization group (RG) procedure which works naturally on a wide class of interacting one-dimension models based on perturbed (possibly strongly) continuum conform al and integrable models. This procedure integrates K enneth W ilson's numerical renorm alization group with Al. B.Zam olddhikov's truncated conform al spectrum approach. Key to the method is that such theories provide a set of completely understood eigenstates for which matrix elements can be exactly computed. In this procedure the RG ow of physical observables can be studied both numerically and analytically. To demonstrate the approach, we study the spectrum of a pair of coupled quantum Ising chains and correlation functions in a single quantum Ising chain in the presence of a magnetic edd.

]

PACS num bers:

The num erical renorm alization group (NRG), as developed by K enneth W ilson [1], is a trem endously successful technique for the study of generic quantum im purity problem s, system s where interactions are con ned to a single point. But the NRG as such is not directly generalizable to system s where interactions are present in the bulk. The natural generalization of the NRG in real space treats boundary conditions between RG blocks inadequately, leading to qualitatively inaccurate results. To overcom e this di culty, Steven W hite developed the density m atrix renorm alization group (DMRG) [2]. This tool is now ubiquitous in the study of low dimensional strongly correlated lattice m odels and can access both static and dynam ic quantities [3].

In this letter we o er a distinct generalization realizing a renorm alization group procedure for a wide range of strongly interacting continuum one-dimensional systems. It can treat any model which is representable as a conformalor integrable eld theory (CFT/IFT), with Hamiltonian, H<sub>0</sub>, plus a relevant [4] perturbation (of arbitrary strength), H pert. Beyond this there is no real constraint on H  $_0$  or H  $_{pert}$ . In particular, the full theory, H  $_0$  + H  $_{pert}$ , need not be integrable or conform al. Thus the technique can handle a standard array ofm odels of perturbed Luttinger liquids or M ott insulators. It also capable of treating disordered systems, either by envisioning H<sub>pert</sub> as a random eld or, equally well, considering a non-unitary supersymmetric CFT, H<sub>0</sub> arising from disorder averaging a system with quenched disorder [6]. This technique also allows the study of coupled CFT / IFTs, allowing the study of system s between one and two dimensions. In all cases, the low energy spectrum and correlation functions of the model are computable.

O ur starting point is the truncated spectrum approach (TSA) pioneered by Al. B.Zam olodchikov. The TSA was developed to treat perturbations of simple conformal eld theories. W hile straightforward in conception, it has an advantage over other num erical techniques in that it analytically embeds strongly correlated physics

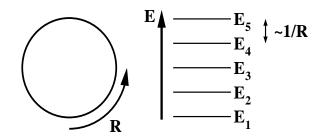


FIG.1: A schematic of the nite sized system, both in real space and in terms of energy levels, analyzed in the TSA procedure.

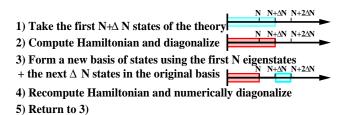
at the start, dram atically lessening the computational burden. In one of the TSA's rst applications, Al. B. Zam olodchikov studied a critical Ising chain in a magnetic eld §], a continuum version of the lattice model

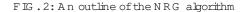
$$H_{0}^{\text{Ising}} = J_{i}^{X} \left( \begin{smallmatrix} z & z \\ i & i+1 \end{smallmatrix} \right); H_{\text{pert}} = h_{i}^{X}; (1)$$

where  $a^{i}$  are the standard Paulim atrices and i indexes the sites of the lattice. The continuum model, itself integrable, has a complicated spectrum of eight fundamental excitations. The TSA was able to produce the gaps of the rst ve excitations within 2% of the analytic, in nite volume values by diagonalizing a mere 39x39 matrix. To see how remarkable this is, consider that in a computationally equivalent exact diagonalization of the lattice model, one would be limited to studying a ve site chain.

The TSA begins by taking the model to be studied,  $H = H_0 + H_{pert}$ , and placing it on a nite ring of circum ference, R. Doing so makes the spectrum discrete (see Fig. 1). We nonetheless expect to be able to obtain in nite volum e results provided we work in a regim e where R 1 with a characteristic energy scale of the system. In the discrete system, the spectrum can then be ordered in energy, jli; jli; :::. Non-perturbative inform ation is input in the next step of the TSA where the matrix elements,  $H_{pertij} = hijH_{pert}jji$ , are computed exactly. It is important to stress this is always a practical possibility. If  $H_0$  is a CFT, the attendant V irasoro algebra (or, equally good, som e m ore involved algebraic structure such as a current or a W -algebra) perm its the computation of such matrix elements straightforwardly. If  $H_0$  is instead an IFT, such matrix elements are available through the form -factor bootstrap program m e [11]. In an IFT, the matrix elements which we will want to focus on involve states, jii, with few excitations and, as such, are readily computable.

W ith the matrix elements in hand, one can then express the full H am iltonian as a m atrix. The penultim ate step in the procedure is to truncate the spectrum at som e energy, E<sub>trunc</sub>, making the matrix nite. This matrix is then num erically diagonalized from which the spectrum and correlations functions can be extracted. W hen H<sub>0</sub> represents a theory with a relatively simple set of eigenstates, this procedure, even with a crude truncation of states, works remarkable well in extracting the spectrum. How everwhen the starting point H am iltonian, H  $_{0}$ , is more complicated (say a CFT based on a SU (2)<sub>k</sub> current algebra such as would be encountered in the study of spin chains), or one is interested in computing correlation functions in the full theory, H<sub>0</sub> + H<sub>pert</sub>, the sim ple truncation scheme ceases to produce accurate results at reasonable num erical cost. For example, errors in an excitation gap, , introduced by the truncation of states behave as power laws, 1). Thus in-E<sub>trunc</sub> ( creasing E<sub>c</sub> does not dram atically reduce Q while at the sam e tim e greatly increasing the cost of the exact diagonalization routine which should scale similarly to the partition of integers, i.e. as e<sup>E trunc</sup>=E trunc. It is the aim of this letter to outline an RG technique o ering a dram atic improvem ent on this truncation scheme.





O ur fram ework hews closely to the original W ilsonian conception of the NRG. In developing the NRG for the K ondo m odel, W ilson transform ed the original K ondo H am iltonian using the \K ondo basis" to a lattice m odel of an impurity situated at the end of a in nite half line with sites far from the end characterized by rapidly diminishing matrix elements. W e, in a sense, start in this position. The ordering in energy of the states provided by H  $_0$  is in direct analogy to the half-line on which the impurity lives in W ilson's K ondo work. The next step in W ilson's NRG is an iterative num erical procedure by

which at each step a nite lattice is expanded by one site, the model diagonalized, and high energy eigenstates thrown away. It is this iterative procedure that we m in ic.

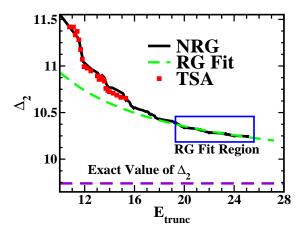


FIG . 3: P lots showing the behavior of  $_2$  as a function of the truncation energy, E  $_{\rm trunc}$  (for R = 5  $^{\sim}$   $^1)$  .

Let us denote the initial basis o ered by  $H_0$  as  $fjiig_{i=1}^1$ . We begin by keeping a certain number, say N + N, of the lowest energy states,  $fjiig_{i=1}^{N+N}$  (in blue in Fig. 2). We diagonalize the problem so extracting an initial spectrum and set of eigenvectors,  $fjiig_{i=1}^{N+N}$  (in red in Fig 2). We then toss away a certain number, N, of the eigenvectors corresponding to the highest energy, i.e.  $fjiig_{i=N+1}^{N+N}$ . A new basis is then form ed, consisting of the rem aining eigenvectors together with the rst

N states of fjilg\_{i=1}^{l} that we had previously ignored, i.e. fjilg\_{i=1}^{N} [ fjilg\_{i=N+N+1}^{N+1}, and the procedure is repeated. We present the technique schem atically in Fig. 2. Convergence of the procedure in the K ondo problem is promoted by the smallmatrix elements involving sites far from the impurity. While matrix elements in the procedure just described grow progressively smaller under the NRG (scaling as  $1=E_{\rm trunc}$ ), here num erical convergence is not necessarily the goal. Rather we aim to merely bring the quantity into a regime where its ow is governed by a simple ow equation.

The algorithm just described in plements a W ilsonian RG in reverse. It does so at all loop orders and so the RG ow it describes is exact. As the ow proceeds it, how ever, evolves closer and closer to a ow described by a one-loop equation. Analytically, the equation is nearly trivial as it is given solely in terms of the anom alous dimension,  $_{Q}$ , of the owing quantity, Q (whether it be an energy eigenvalue or a matrix element). M ore specifically,

$$\frac{d Q}{d \ln E_{trunc}} = g(Q) Q; \qquad (2)$$

where  $Q = Q (E_{trunc}) Q (E_{trunc} = 1)$  describes the deviation of the quantity as a function of the truncation energy from its 'true' value (i.e. the value where

the cuto in energy is taken to in nity). The function  $g(_{Q})$  can be determ ined exactly using high energy perturbation theory, well-controlled provided H<sub>pert</sub> is relevant. For example, if Q is some energy eigenvalue, then  $g(_{Q}) = _{Q} = 1$ .

The virtue of Eqn.(2) is that it allow sus to run the RG in two steps. We rst implement the NRG as described above until we reach a truncation energy placing us safely in the one-loop regime. We then continue the RG by merely integrating the above equation allow ing us to fully eliminate the elects of truncation.

We now consider two examples using this RG procedure, one where we compute the spectrum of a model and one where we analyze correlation functions. Both examples are chosen so that a straight application of the TSA leads to poor results.

Spectrum : In the st example, we consider a pair of quantum critical Ising chains coupled together:

$$H_0 = H_0^{\text{Ising 1}} + H_0^{\text{Ising 2}}; H_{\text{pert}} = dx_1^z \frac{z}{2};$$
 (3)

This model is known to be integrable and to have a spectrum equivalent to the sine-G ordon model at  $^2$  = [10], that is, a spectrum with a pair of solitons with gap,  $_{s1} = _{s2}$ , together with a set of six bound states with gaps,  $_{k} = 2 _{s} \sin(k=14), k = 1;$ ; 6. By comparing conform alperturbation theory with a therm odynamic Bethe ansatz analysis,  $_{s1;2}$  can be expressed in terms of the coupling constant, :  $_{s1;2} = 11.2205920^{\circ}$  with  $^{\circ} = ^{4=7} = (2)^{3=7}$  [7].

The underlying nite volume Hilbert space of  $H_0$  is considerably m ore complicated than that of single Ising chain. In a single chain there are four potential sectors of the Hilbert space [5]: a sector, I, com posed of even num bers of half-integer ferm ion ic modes acting over a unique vacuum, ji; a sector, F, com posed of odd num bers of half-integer m odes over ji; and nally two sectors, = , com posed of even num bers of both right and left m oving integer ferm ionic m odes over degenerate vacuua, j i=j i. The sectors and are connected by applying a product of an odd num ber of even m ode ferm ion ic operators. U nder periodic boundary conditions, however, the Hilbert space of a single chain is reduced to two sectors, I and . In the two chain case, this is no longer true. Not only do we have sectors of the form I I, I , I, and (such tensor products arising naturally from considering . U nlike a two chains), but F F, F F, and , single chain, all possible sectors are consistent with periodic boundary conditions. The Hilbert space that results is thus much larger and applying the TSA with a simple truncation scheme leads to poor results for the spectrum. Computing the spectrum of this model is thus an ideal testing ground for our proposed RG procedure.

In Figure 3 we outline the procedure by which we extract the values of the spectrum of the two coupled Ising chains focusing for speci-city on the second bound

exc.	Exact	TSA (10)	NRG	RG Improved
s1	11,2206	11.92/12.67	11.32/11.54	11.17(2)/11.15(5)
s2	11,2206	11.92/12.66	11.32/11.54	11.17(2)/11.16(6)
1	4.9936	5.29/5.61	5.03/5.12	4.97(1)/4.97(2)
2	9.7369	10.69/11.55	9.89/10.24	9.70(3)/9.7(1)
3	13.9918	15.58/16.65	14.33/14.84	14.02(5)/14.20(5)
4	17.5452	19.672/20.923	18.69/18.03	17.6(1)/17.7(1)
5	20,2188	23.64/24.64	20.80/21.62	20.2(2)/20.5(2)
6	21.8785	23.65/25.28	22.39/23.08	21.8(1)/21.8(2)

TABLE I: The excitation energies for two coupled Ising chains at values of  $R = 4=5^{-1}$ . (in units of  $^{-} = {}^{4=7}=(2)^{3=7}$ ).

state, 2, in the spectrum. We rst show the results of a straight TSA analysis (red squares) as a function of increasing truncation energies (given in units of 1=R). W hile the gap, 2, is converging towards its in nite volum e value, 9:7368648 :::~, it is doing so only slow ly and at exponentially increasing num erical cost. W e have perform ed the straight TSA analysis up to level 15 (i.e. keeping states with energies less than 15=R) where the Hilbert 3500 states. At this point, the TSA prospace contains reluces a result deviating by 20% from the exact value. We also plot the value of  $_2$  as given by the NRG algorithm as it iterates through states of ever higher energy. Here we have run the algorithm so as to take into account states up to level 25 (in total 150000/sector). W e see, reassuringly, that where the TSA results exists, the NRG algorithm produces matching results (at a fraction of the num erical cost). The NRG algorithm ends up producing a value of  $_2$  with a 5% error. Finally we plot the result of thing Eqn. 2) to the NRG results between level 20 and 25 (where we believe a one-loop RG equation describes the NRG ow). Extrapolating the t to  $E_{trunc} = 1$  gives  $_2 = 9:70^{\sim}$ , a value deviating from the exact result by 0.5%.

In Table 1 we present the results of our RG analysis on the complete spectrum of the two coupled chains. In the rst colum n we provide the exact value of spectrum as determined by integrability and the TBA analysis of Ref. [7]. In the second column we give the values of the spectrum at two di erent system sizes ( $R = 4=5^{-1}$ ) computed using a straight TSA analysis truncating at level 10 (i.e. keeping 600 states in each of the relevant sectors). We see that the disagreem ent with the exact result ranges up to 20%. In the third column we give the results coming from applying the NRG algorithm (again iterating until we have reached level 25). We see a marked improvement over the TSA analysis, but still we obtain results with errors ranging up to 5%. In the nalcolum n, we give the results for the spectrum arrived at by thing the one-loop RG equation (Eqn.(2)) to the NRG data. W e see that our errors are now less than 1% .

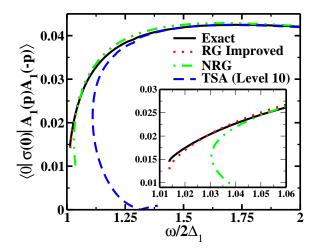


FIG.4: A plot of the matrix element, h0j (0) $A_1$  (p) $A_1$  (p)i as a function of energy,  $! = 2(p^2 + m_1^2)^{1-2}$ .

C orrelation Functions: We now turn to the computation of correlation functions using the above described RG m ethodology. For simplicity we consider only T = 0 response functions although a generalization to nite temperature multi-point functions is readily realizable. At zero temperature, the imaginary piece of a retarded correlation function,  $G_{ret}(x;t) = hO(x;t)O(0)i_{ret}$ , has a spectral decomposition,  $S_{OO}(x;!) = \frac{1}{2} \text{Im} G_{ret}(x;! > 0)$  equal to [12]

$$S_{00}(x;!) = \int_{n;s_n}^{X} e^{iP_{s_n}x} p_0 p(0;0) p;s_n if(!) E_{s_n});(4)$$

where  $\dot{n}_i s_n i$  is an eigenstate of the system with energy/m om entum E<sub>sn</sub> =P<sub>sn</sub> built out ofn fundam entalsingle particle excitations carrying internal quantum num bers  $s_n$ . Thus the computation of any response function is equivalent to the com putation of a num ber of matrix elements of the form  $h0 \neq (x; 0) \Rightarrow s_n i$ . O stensibly to compute the response function fully one would need to compute an in nite number of such matrix elements. In practice if one is interested in the response function at low energies only a small nite number of such matrix elements need be computed [12]. We will illustrate the com putation under the RG of one such non-trivialm atrix element for a critical Ising chain in a magnetic eld (i.e. Eqn.(1)). W hile the spectrum of this theory rapidly converges upon the increase of  $E_{trunc}$ , the matrix elements are less well behaved. And unlike the two-chain case, analytical results are available for comparison [9]. Thus this computation is a good test of our RG methodology.

We speci cally compute the two excitation contribution  $f_2(!) = h0j(0) A_1(p) A_1(p)$  with  $p = (!^2$ 

 $^{2}_{1I}$ ), to the spin-spin correlator, S (p = 0;! > 0). (Here  $_{1I}$  is the gap of the lowest lying single particle excitation, A<sub>1</sub>, in an Ising chain in a magnetic eld.) This contribution takes the form

S (!) = 
$${}^{1}! (! {}^{2} 4 {}^{2}_{1I})^{1=2} (! 2 {}_{1I}) j j_{2} (!) j^{2}: (5)$$

We are able to compute the necessary in nite volume matrix element over a continuous range of energies by studying a single matrix element in nite volume where the spectrum is discrete. We do so by continuously varying the system size, R. Under such variations, the energy  $! = 2 (p^2 + m_1^2)^{1=2}$  of the state,  $A_1(p)A_1(p)i$ , changes continuously due to the quantization condition of the momentum, p, (i.e. p = 2 n=R + (p; p) where (p; p) is a two-body scattering phase).

In Figure 4 by varying R we parametrically plot the results of our computations of  $f_2$  (p) vs its exact value [9]. A straight application of the TSA (with a level 10 truncation) produces acceptable results at higher energies but does poorly at energies around threshold, 2 1. At larger values of R (and so smaller energies), the TSA breaks down. The TSA curve in this region is then double valued. C om puting the sam e m atrix element with the NRG algorithm leads to a considerable in provem ent but at the low est energies a deviation from the exact result remains (see inset to Fig. 4). RG improving the computation of  $f_2$  (p) largely removes this discrepancy even at energies next to threshold. (In applying Eqn. (2) to  $Q = f_2(p)$ , perturbation theory yields,  $g(f_2) = 2(1)$ 1=8) where 1=8 is the anom alous dimension of the spin operator, ).

In conclusion we have presented an RG scheme by which a large number of one-dimensional continuum models can be studied with quantitative accuracy. W ith this methodology, both the spectrum and spectral functions of a model can be determined.

RMK and YA acknow ledge support from the USDOE (DE-AC02-98CH 10886) together with useful discussions with A.T svelik.

- [1] K.W ilson, Rev.M od. Phys. 47, 773 (1975).
- [2] S.R.W hite, Phys. Rev. Lett. 69, 2863 (1992).
- [3] T D. Kuhner and S R. W hite, Phys. Rev. B 60, 335 (1999).
- [4] Further studies need to be done on the e cacy of the m ethod for m arginal perturbations.
- [5] V.P.Yurov and Al.B.Zam olodchikov, Int.J.M od.Phys A 6, 4557 (1991).
- [6] K.Efetov, Adv.Phys. 32, 53 (1983).
- [7] V.A.Fateev, Phys.Lett.B 324 45 (1994).
- [8] A.B. Zam olodchikov, Adv. Studies in Pure M ath. 19, 641 (1989).
- [9] G. Del no and G. Mussardo, Nucl. Phys. B 455, 724 (1995).
- [10] A. Leclair, A. Ludwig, and G. Mussardo, Nucl. Phys. B 512, 523 (1998).
- [11] F. Sm imov, \Form Factors in Completely Integrable M odels of Q uantum Field Theory", W orld Scientic, Singapore (1992).
- [12] F.Essler and R.M.Konik in \From Fields to Strings: Circum navigating Theoretical Physics", ed. by M.Shifman, A.Vainshtein, and J.W heater, W orld Scientic, Singapore (2005).