Sym m etry considerations on the m agnetization process of the H eisenberg m odel on the pyrochlore lattice

K arlo $Penc^1$, N ic Shannon², Yukitoshi M otom e^3 and H iroyuki Shiba⁴

 1R esearch Institute for Solid State Physics and Optics, H -1525 Budapest, P \varOmega B .49, H ungary.

²H.H.W ills Physics Lab, Tyndall Av., Bristol BS8 1TL, UK

³D epartm ent of Applied P hysics, U niversity of Tokyo, B unkyo-ku, Tokyo 113-8656, Japan

⁴The Institute of Pure and Applied Physics, 2-31-22 Yushim a, Bunkyo-ku, Tokyo 113-0034, Japan

A bstract. We present a detailed sym metry analysis of the degeneracy lifting due to higher order spin exchanges in the pyrochlore lattice in applied magnetic eld. Under the assumption of the 4 sublattice ordering, the criteria for a stable half-magnetization plateau are deduced. The higher order exchange term smay originate from spin { lattice coupling, or can describe quantum and thermal uctuations.

PACS num bers: 75.10. Hk, 75.80.+ q

1. Introduction

The very special feature of the antiferrom agnetic nearest {neighbour H eisenberg m odel on a pyrochlore lattice is that it does not order m agnetically at any tem perature [1, 2]. This is a consequence of the high (continuous) degeneracy of its ground state m anifold, which for O (3) spins is too great even for order{from {disorder e ects to be e ective. N one the less, the vast m a prity of m agnetic m aterials with a pyrochlore lattice do order m agnetically. In these com pounds, m agnetic order is typically accompanied by a structural transition which lowers the crystal sym m etry and so lifts the ground state degeneracy. This \order by distortion" m echanism [3, 4] is a natural consequence of the m agnetoelastic interactions present in alm ost all m agnets. Examples m ay include YM n₂ [2, 5], Y₂M₂O₇ [6], but to date its m ost striking realization is in the high eld properties of the chrom ium spinels CdC r_2O_4 [7] and HgC r_2O_4 [8].

In these compounds a dram atic half{m agnetization plateau is accompanied by a collossal m agnetostriction and change of crystal symmetry. The basic physics of this m agnetization plateau can be understood by extending the simplest four{sublattice $\oldsymbol{\color}$ by distortion" model of the pyrochlore lattice [3, 4] to nite m agnetic eld [9]. Here we develop a complete symmetry analysis of them ost general four{sublattice order, and give additional details of the new phases which result when the assumptions m ade in [9] are relaxed to allow for m ore general spin{lattice interactions.

2. The e ective model

We start by assuming a simplest microscopic form of magnetoelastic coupling, in which the strength of exchange interactions between a pair of nearest neighbour classical spins hi; ji depends linearly on the change in length $_{ij}$ of the associated bond

$$H = \sum_{\substack{i;j \\ hi;ji}}^{X} J (1 \sum_{i;j}) S_{i} S_{j} + \frac{K}{2} \sum_{i;j}^{2} h S_{i}^{z} :$$
(1)

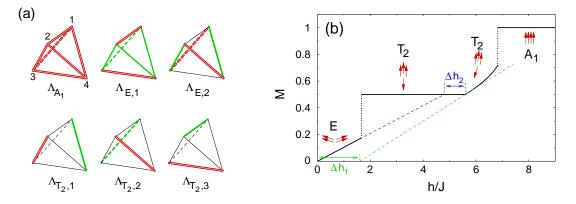
Here is the spin-lattice coupling, and K an elastic coupling constant. We choose the z-axis to coincide with the direction of applied magnetic eld. As the experiments point to an ordered state, we further assume that the simplest, four-sublattice order is stabilized, e.g. by longer range exchange interactions. Since we are interested in static quantities, we can then safely reduce the problem to that of a single tetrahedron embedded in a pyrochlore lattice z.

The symmetry group of this embedded tetrahedron is T_d , which has 24 elements and 5 irreps. Bond variables such as $_{i;j}$ and S_i § transform according to the A_1 , E

z In general, the changes in bond length $_{i;j}$ are not independent variables, but rather in plicit functions of the positions of all the magnetic ions. However, since in this special four{sublattice case the lattice is subject to a uniform distortion (an a ne transform ation), the lengths of the 6 bonds making up the tetrahedron can be treated as independent quantities.

and T_2 irreps:

In this approach we assume that the the spin { space and the real { space are decoupled, i.e. that the L { S coupling and crystalline anisotropies are negligible.



F igure 1. (a) Schem atic representation of the di erent irreps of the tetrahedron. Hollow red lines have positive weight; green lines have negative weight; thin black lines have zero weight. (b) M agnetization curve for $b_{A_1} = 0.1$, $b_E = 0.1$ and $b_{\Gamma_2} = 0.2$. The spin con gurations, together with the irrep they belong to are indicated.

Under these assumptions, the Hamiltonian of the embedded tetrahedron is given by

$$H = 2 \stackrel{F}{6} \overline{6} J_{A_{1}} 4hM 2J_{A_{1}A_{1}A_{1}} + E_{E} E_{E} + T_{2} T_{2} T_{2} + K_{A_{1}} \frac{2}{A_{1}} + K_{E} \frac{2}{E} + K_{T_{2}} \frac{2}{T_{2}} ;$$
(3)

M is the average magnetization per site. The energy minima are found for $_R$ = ($_RJ=K_R$) $_R$, so the energy above becomes

 $H = 2J \quad \stackrel{p}{=} a_{A_{1}} \quad b_{A_{1}} \quad \stackrel{2}{=} b_{E} \quad \stackrel{2}{=} b_{T_{2}} \quad \stackrel{2}{=} b_{M} \quad (4)$

with $b_R = J_R^2 = (2K_R)$. A ctually, for the simple model de ned by Equation (1), all the couplings turn out to be equal: $b_{A_1} = b_E = b_{\Gamma_2}$, and this is the case we have considered in Ref. [9]. This implied that only biquadratic terms of the form $(S_i \ S)^2$ were present in the H am iltonian. Once we allow nonequal couplings, we get three and four{site terms in the e extive H am iltonian of the form

$$H = 2J X_{ij} X_{ij}$$

$$\frac{J}{3}(b_{A_{1}} + 2b_{E} + 3b_{T_{2}}) (S_{i} + S_{i})(S_{k} + S_{i});$$
(5)

where the sum m ations are carried out such that every possible combination of spins in the tetrahedron appears exactly once, furtherm ore $i \notin j \notin k \notin l$.

This result is of a very general nature: Equation (4) is the most general H am iltonian at fourth order in spin operators describing a 4 sublattice long{range ordered state on the pyrochlore or fcc{lattice. As such, it is independent of the actual origin of the coupling, which may equally be due to quantum and therm al uctuations, or higher order exchange processes [10]. It could have been derived on purely phenom enologically grounds, as the sum of the group invariants $|_{A_1} = 8 (M^2 \ 1=4) = 6$ (and its powers) is itself invariant while we can construct the quadratic form s ${}_E^2 = {}_{E,1}^2 + {}_{E,2}^2$ and ${}_{T_2}^2 = {}_{T_2;1}^2 + {}_{T_2;2}^2 + {}_{T_2;3}^2$ from the E and T₂ irreps. There are six cubic invariants; three trivial ones ${}_{A_1}^3$, ${}_{A_1} {}_{E}^2$, and ${}_{A_1} {}_{T_2}^2$, and three nontrivial ones ${}_{B;1}^3 \ 3_{E;1} {}_{E;2}^2$, ${}_{T_2;1} \ T_2;2 \ T_2;3$ and

$$\frac{1}{2} \underset{E_{1}}{\overset{E_{1}}{=}} \frac{p_{-}}{2} \underset{E_{2}}{\overset{P_{-}}{=}} \frac{p_{-}}{T_{2},1} + \frac{1}{2} \underset{E_{1}}{\overset{E_{1}}{=}} + \frac{p_{-}}{2} \underset{E_{2}}{\overset{P_{-}}{=}} \frac{p_{-}}{T_{2},2} + \underset{E_{1}}{\overset{P_{-}}{=}} \frac{p_{-}}{T_{2},3} : (6)$$

These can also, in principle, be added to the H am iltonian, but resulting proliferation of parameters would make the problem intractable, and for that reason we neglect them here. A llof the invarients considered above are constructed from two{spin dot products: at 6th order more com plicated spin expression may appear.

3. Stability analysis of the collinear states

Both the plateau and the fully polarized states are realized with collinear spin con gurations, with spins pointing along the magnetic eld. At certain critical values of magnetic eld, these con gurations cease to be favorable, and the spins cant to optimize their energy. This can be a continuous transition, when the magnetization smoothly changes from the fractional value, or a rest order transition, in which case the magnetization jumps. Here we introduce a simple elective Hamiltonian to treat this elect, rest for the fully polarized state, and then for the plateau.

3.1. Instability of the fully polarized state

Sm all uctuations about the fully polarized state can be characterized by

$$S_{j} = j; j; \frac{1}{1} \frac{2}{j} \frac{2}{j} ;$$
 (7)

where j and j are small. The j and j are site variables, which transform according to the A_1 and T_2 irrepsx. Furtherm ore, since the model is isotropic, the magnetization always points along the magnetic eld, j = j = 0. This means that the A_1 x The bond variables, which are \squares" of site variables, can transform as A_1 , E and T_2 (as the product T_2 $T_2 = A_1$ E T_1 T_2).

irrep is zero, and we need to worry about the T₂ irrep only. A part from the space-group symmetry, the magnetic eld reduces the O (3) spin{symmetry to U (1), the rotation of spins around the axis parallel to the magnetic eld. Instead of the real $_j$ and $_j$ quantities it is useful to introduce the complex $_j + i_j$ quantity:

where the complex = $(_1; _2; _3)$ transform s according to the $3\{\dim ensional T_2 \text{ irrep.}\}$

A ssum ing a second order transition, the fully polarized state becomes unstable at a critical eld of

$$h_{\rm F} = 8J (1 \ 2b_{\rm A_1})$$
: (9)

Expanding to fourth order in at this critical eld, the energy per spin of the resulting canted state reads :

where $E_F = 3J(1 \ b_{A_1})$ h is the energy of a spin aligned with the magnetic eld. M inim izing this energy as a function of the coupling parameters we obtain the results shown in gure 2(a). In clockwise direction, we observe four phases: (i) The coplanar 2.2 canted phase of E symmetry with / (1;0;0) (and permutations) when $b_E > 0$ and $b_E > 2b_{T_2}$; (ii) The T_2 symmetric coplanar 3:1 canted state with $j_1 j = j_2 j = j_3 j$ and equal arguments modulo for $b_{T_2} > 0$ and $b_E < 2b_{T_2}$; (iii) T_2 symmetric umbrella like con guration with / (1; $e^{\frac{2i}{3}}$; $e^{\frac{2i}{3}}$) when $b_{T_2} < 0$ and $b_E < 2b_{T_2}$; (iv) An E symmetric 1:1:1:1 umbrella like con guration with / (1; i;0) when $b_E < 0$ and $b_E > 2b_{T_2}$.

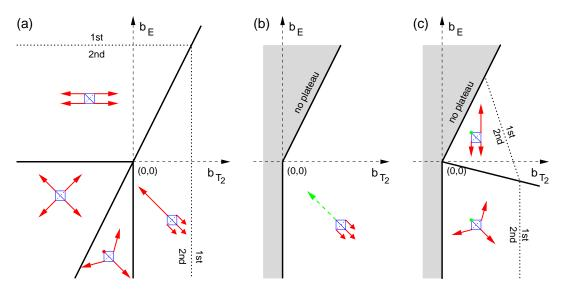
The transition changes from a continuous into a rst order one when the prefactor of the quartic term becomes negative. In the 2.2 phase, this happens for $8b_E > 3$ $22b_{A_1}$, while in the 3:1 state for $16b_{T_2} > 3$ $22b_{A_1}$. Similarly rst order transition takes place when $22b_{A_1} > 3$ $4b_{T_2}$ in case (iii) and $22b_{A_1} > 3$ $2b_E$ in case (iv).

3.2. Instability of the plateau

The analysis can be repeated for the stability of the plateau state: we assume that the spin at site 1 is down, $S_1 = {1 \atop 1}; {1 \atop 2}; {p \atop 1} {2 \atop 1}; {p \atop 1} {2 \atop 1}; {p \atop 1} {2 \atop 1}; {p \atop 1}; {p \atop 1} {2 \atop 1}; {p \atop$

$$h_1 = 4J (1 \quad 4b_{\Gamma_2}) \text{ and } h_u = 4J (1 + 2b_{\Gamma_2});$$
 (11)

i.e. the plateau is stable for $h_1 < h < h_u$, assuming a continuous phase transition, and its width is $24b_{\Gamma_2}$. Clearly instorder transitions, if they occur, will shrink the magnitude of the plateau. Let us consider what happens at the upper edge of the plateau. The selection of the position of the down pointing spin breaks the symmetry in the vector, and in our case, the soft mode is the / (1;1;1) direction. It is convenient to introduce



F igure 2. Instability of the (a) fully polarized state, and of the plateau at the (b) upper critical led h_i and (c) lower critical eld h_i . The magnetic eld is perpendicular to the plane, and the red arrows shows the spin canting (j; j) of the j-th spin. G reen dots and dashed arrows represent the down pointing spin in (b) and (c), while the shaded grey region where the plateau is not present.

the k = (1 + 2 + 3) = 3, and the $\frac{2}{1} = (2 + 2 + 3) = 6$ and $\frac{2}{2} = (2 + 3) = 2$ orthogonal to the k, the energy up to fourth order in (keeping the relevant quartic term only) reads

$$E = E_{P} - \frac{1}{4} (h - h_{u}) j^{k} j^{2} + 12Jb_{r_{2}} j^{2} j^{2} + j^{2} j^{2} j^{2} + \frac{J}{12} (3 - 4b_{A_{1}} + 2b_{r_{2}}) j^{k} j^{4} :$$
(12)

Here $E_P = h=2$ $3Jb_{\Gamma_2}$ is the energy of the plateau. The instability is toward the 3.1 coplanar state, with the up spins having all equal canting angles. The continuous transition becomes rst order once 3 $4b_{A_1} + 2b_{\Gamma_2} < 0$. This is the same 3.1 canted coplanar state found as the instability of the fully polarized solution, and there is no reason to suppose that the two states are not connected with each other - in other words, there is no symmetry requirement for an additional phase transition when moving from the plateau to the fully polarized statek.

Next, let us consider what happens at the lower edge of the plateau: the energy is

$$E = E_{P} \frac{1}{2}(h_{1} h) j_{1}^{2} j + j_{2}^{2} j + 6b_{r_{2}} j^{k} j$$

$$+ \frac{2J}{3}(4b_{E} + b_{r_{2}}) j_{1}^{2} j_{2}^{2} j_{1}^{2} j_{2}^{2}$$

$$+ \frac{J}{3}(3 4b_{A_{1}} 8b_{E} 24b_{r_{2}}) j_{1}^{2} j_{1}^{2} j + j_{2}^{2} j_{2}^{2}$$
(13)

and, contrast to what happened at the upper critical eld h_u , the softening occurs in the two modes perpendicular to ^k. The $\begin{pmatrix} 2 & 2 & 2 \\ 1 & 2 & 2 \end{pmatrix}^2$ term selects the relative phase of the $\begin{pmatrix} 2 & 1 \\ 1 & 2 \end{pmatrix}^2$ is $\begin{pmatrix} 2 & 1 \\ 1 & 2 \end{pmatrix}^2$, and a T₂ symmetric umbrella { like canting is realized for k. This need not be the case if we consider ordered states with more than four spins in the unit cell.

 $4b_{E} + b_{\Gamma_{2}} < 0$, while for $4b_{E} + b_{\Gamma_{2}} > 0$ the instability is against a degenerate coplanar canting (only the phase of the $\frac{2}{1}$ and $\frac{2}{2}$ is xed; their relative amplitude $\frac{2}{2} = \frac{2}{1}$ is not). In fact we need to go to 6th order to select the 2:1:1 state of mixed E and T₂ sym metry previously found numerically [9]. This has three solutions:(1; 2) / (1;0), or (1=2; $\overline{3}=2$). These transitions become rst order when $22b_{\Gamma_{2}} > 3$ $4b_{A_{1}}$ for the umbrella state, and when $8b_{E} + 24b_{\Gamma_{2}} > 3$ $4b_{A_{1}}$ for 2:1:1 state (see gure 2(c)).

4. Extrem a of the invariants and m agnetization curves

A ny given m agnetization can be realized by a large num ber of (continuously degenerate) spin con gurations. W ithin ourm odel, the energy of these states is uniquely determ ined by the second order invarients $_{R}^{2}$. Therefore, by m apping out the extrem a of these invariants, we exhaust all possible ground states selected by four spin interactions b_{R} . Doing so enables us not only to con m the results of the stability analysis above, but to m ake some further observations about the m agnetization process M (h) and possible rst order transitions.

Let us not consider the limiting case $\frac{2}{T_2} = 0$. Then, from (2), the exchange energy on the opposing bonds of the tetrahedron is equal. This condition is satistical by spins with equal S^z components, and the (S^x;S^y) = (1;0) and (cos; sin). The maximum of value of $\frac{2}{E}$ is obtained for a 22 canted state with = 0, while the minimum is obtained for a fully symmetric 1:1:1:1 canting with = =2 (see gure 3), such that

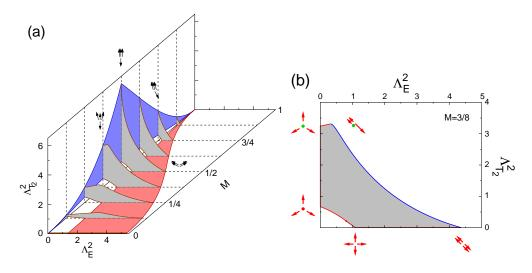
$$\frac{4}{3} 1 M^{2} E^{2} E^{2} \frac{16}{3} 1 M^{2} E^{2}$$
(14)

Next, let us consider the case of $_{\rm E} = 0$. The maximum value for $_{\rm T_2}^2 = 6$ is realized when all the $_{\rm T_2;i}$ take their maximal value $_{\rm T_2;i} = 2$ in the collinear usual (three up{, one down{spin} con guration with M = 1=2. For M > 1=2, $_{\rm T_2}^2$ is maximal for the coplanar 3:1 canted state. For M < 1=2 the maximal state is a a three-dimensional inverted umbrella type con guration (S_j = (sin # cos[j2 =3];sin # sin[j2 =3];cos#) for j = 1;2;3 and S_4 = (0;0; 1), while the minimal is obtained by inverting S_4 to obtain a folded umbrella con guration, and

$$\frac{32}{3}M^{2}(1 M)^{2} \qquad \begin{array}{c} 2\\T_{2}\end{array} \qquad \frac{32}{3}(1 M^{2})^{2}; \text{ if } 1=2 M 1; \\ \frac{32}{3}M^{2}(1+M)^{2}; \text{ if } 0 M 1=2. \end{array}$$
(15)

However, a slightly better energy can be obtained by allowing nite values for $\frac{2}{E}$, in which case the extrem alpoint corresponds to coplanar 2:1:1 canted state with a relatively complex analytic form.

The existence and stability of the plateau is related to the cusp of $\frac{2}{T_2}$ at M = 1=2. As a singular point, it will minimize the energy for a nite window of the magnetic eld when $2b_{T_2} > m \operatorname{ax}(b_E;0)$, also allowing for negative values of b_E . This is in agreement with the results of the stability analysis presented above. The extrem a in the $(\begin{array}{c}2\\E\end{array}; \begin{array}{c}2\\T_2\end{array})$ plane can clearly be related to the nature of instability of the plateau and the fully polarized state.



F igure 3. (a) The extrem al values of $\frac{2}{E}$ and $\frac{2}{T_2}$ as a function of the magnetization M. (b) The cut at M = 3=8. The degenerate manifold maps into the shaded region, and the border is outlined in blue for coplanar and red for non-coplanar states. The spin con gurations are shown from the direction of the magnetic eld, with red arrows canted in the direction of the eld, and the green dots represent spins pointing opposite to the eld.

However, we can also see that for $b_E > m ax (2b_{T_2}; 0)$ the T_2 order is not realized at all (here we allow for negative values of b_{T_2}). The system remains in the coplanar 2.2 phase for all values of applied eld up to saturation. The half magnetization plateau is also absent when both b_E and b_{T_2} are negative: the ground state in this case is a noncoplanar spin con guration. It is also possible to achieve a T_2 type solution for small eld, and an E type con guration for high eld, with a retorder transition between them.

In gure 1(b) we show the magnetization curve for a physically relevant set of parameters. To facilitate comparison with the experimentally measured curves, it is useful to extract the characteristic features of the magnetization curve. The energy per site of the 22 canted E symmetry state is:

$$E_{2:2} = hM \quad J(1 \quad 4M^2) \quad \frac{J}{3}(1 \quad 4M^2)^2 b_{A_1} \quad \frac{8J}{3}(1 \quad M^2)^2 b_E$$
 (16)

with zero eld susceptibility

$$\frac{M}{h}_{h=0} = \frac{3}{8J} \frac{1}{3+2b_{A_1}+4b_E} :$$
(17)

Similarly, the energy of the 3:1 canted state for M = 1=2 is :

$$E_{3:1} = hM \quad J(1 \quad 4M^2) \quad \frac{J}{3}(1 \quad 4M^2)^2 b_{A_1} \quad \frac{16J}{3}(1 \quad M^2)^2 b_{T_2}; (18)$$

with di erential susceptibility at the upper critical eld:

$$\frac{M}{h}_{h=4J+8b_{\Gamma_2}} = \frac{3}{8J} \frac{1}{3 - 4b_{A_1} + 2b_{\Gamma_2}} :$$
(19)

If we continue the tangent of the magnetization curve at the upper critical eld h_u of the plateau, it will cut the M = 0 axis at h = 16J ($b_{A_1} + b_{\Gamma_2}$)=3 (h₁ in gure 1(b)).

Sim ilarly, if we continue the linear magnetization at low eld, it will intersect the plateau at a distance $h_2 = 8J (3b_{T_2} b_{A_1} 2b_E)=3$ from h_u . These values are easily extracted from the experimentally measured magnetization curves, and together with the upper critical eld for the plateau, (11), allow to make a rough estimate of the strength of these parameters. Clearly, the cubic and higher order invariants will in uence these results, and could also be used to ne tune the magnetization curve. Furthermore, experimental evidence points toward more complicated, 8{ [11] or 16{sublattice [12] ordered state, which is not described by this study. However, our preliminary results on the 16 sublattice state seem to indicate that the shape of the magnetization curve may remain the same even in the case of 8 and 16 sublattice ordering in certain (possibly relevant) cases, where the b_R parameters of the invariants of the T_d group are replaced by the appropriate coupling constant of the invariants of the larger point group.

5. Extrem e quantum case

In this paper we have concentrated on classical spins. W hat changes when we take into account the quantum nature of the spins? W hen the spins are ordered, we expect some corrections to the theory coming from quantum uctuations (which are in fact electively taken into account by the b's [10]). However, in spin-1/2 quantum limit, it may happen that spins chose to form singlets, rather than ordering magnetically (similar physics for spin-1 has been studied in [4]). Even though the unit cell of the ordered state remains the 4 site unit cell, we need to extend our theory to take into account the inversion symmetry I broken by singlet bonds. We therefore need to classify bond parameters according of the irreps R⁰ of the cubic group O_h = f1;Ig T_d. Having done so, we can write an elective energy in terms of the $\frac{2}{R^0}$. For zero magnetization, the possible valence bond patterns are shown in gure 4: when $b_{A_{2u}} + 2b_{E_u} > 3b_{T_{1u}}$ {, the valence bonds occupy alternate tetrahedra, otherw ise they form a single valence bond in tetrahedron, with exchange energy distributed evenly am ong the tetrahedra.

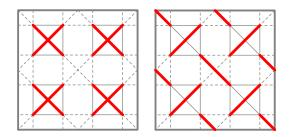


Figure 4. Possible valence bond con gurations which do not break translational symmetry.

{ Using the standard notation for the irreps of the O $_{\rm h}$. The irreps R of the $T_{\rm d}$ become R^0 = Rg of the O $_{\rm h}$.

6. Conclusions

In this paper, we have presented a complete symmetry analysis of all possible four{ sublattice phases of a classical pyrochlore antiferrom agnet in applied magnetic eld, and determ ined its magnetic phase diagram for the most general four{spin interactions. This theory captures the essential physics of spin{lattice coupling in spinel and pyrochlore materials, and provides considerable insight into the magnetization plateaux observed in Cr spinels. In a separate publication, we will consider the new complexities which arise when this symmetry analysis is generalized to the full sixteen{site cubic unit cell of the pyrochlore lattice [13].

A cknow ledgm ents

W e are pleased to acknow ledge helpful discussions with M.Hagiwara, H.A.Katori, H. Takagi and H.Ueda. This work was supported by the Hungarian OTKA G rants Nos. T049607 and K 62280, and EPSRC grant EP/C 539974/1 and G rant No. 16G S50219 from the M inistry of Education, Japan, as well as the HAS-JSPS bilateral project. K P. and N.S. are also grateful for the hospitality of MPI{PKS D resden, where a large part of this work was completed.

B ibliography

- M oessner R and Chalker JT 1998 Phys. Rev. B 58 12049; M oessner R and Chalker JT 1998 Phys. Rev. Lett. 80 2929
- [2] Canals B and Lacroix C 2000 Phys. Rev. B 61 1149; Canals B and Lacroix C 1998 Phys. Rev. Lett. 80 2933
- [3] Tchemyshyov O, Moessner R and Sondhi SL 2002 Phys. Rev. Lett. 88 067203; Tchemyshyov O, Moessner R and Sondhi SL 2002 Phys. Rev B 66 064403
- [4] Yam ashita Y and Ueda K 2000 Phys. Rev. Lett. 85 4960
- [5] Terao J 1996 J. Phys. Soc. Jpn. 65 1413
- [6] Keren A and Gardner JS 2001 Phys. Rev. Lett. 87 177201
- [7] Ueda H, Katori HA, Mitamura H, Goto T and Takagi H 2005 Phys. Rev. Lett. 94 047202
- [8] Ueda H, M itam ura H, Goto T and Ueda Y 2006 Phys. Rev. B 73 094415
- [9] Penc K, Shannon N and Shiba H 2004 Phys. Rev. Lett. 93 197203
- [10] NikuniT and Shiba H 1993 J. Phys. Soc. Jpn.62 3268; Shiba H, NikuniT and Jacobs AE 2000 J. Phys. Soc. Jpn.69 1484
- [11] Chung JH, M atsuda M, Lee SH, K akurai K, Ueda H, Sato TJ, Takagi H, Hong KP and Park S 2005 Phys. Rev. Lett. 95 247204
- [12] HiroakiUeda, private com munication
- [13] Penc K et al., in preparation