Extended Gutzwiller wavefunction for the Hubbard-Holstein

Extended Gutzwiller wavefunction for the Hubbard-Holstein model P.Barone¹, R.Rainond², M.Capone^{3/4}, C.Castellan⁴ and M.Fabrizio^{1,6} International School for Advanced Studies (SISSA), Via Beinut 2-4, T-34014 Trieste, Italy D partie neto di Fisia "E. Am Aliy" Università di Rom a Trx, Via della Vasca Navate 84 D partie neto di Fisia "E. Am Aliy" Università di Rom a Trx, Via della Vasca Navate 84 SM C, CNR-INFM and D partie ento di Fisica, Università di Rom a, Italy SM C, CNR-INFM and D partie ento di Fisica, Università "La Sapienza", P. & Alto M oro 2, 00185 Rom a, Italy SM C, CNR-INFM and D partie ento di Fisica, Università "La Sapienza", P. & Alto M oro 2, 00185 Rom a, Italy M C, CNR-INFM and D partie ento di Fisica, Università "La Sapienza", P. & Alto M oro 2, 00185 Rom a, Italy The Aldus Salam International Center for Theoretical Physics (ICTP), P.O. Box 586, F-34014 Trieste, Italy PACS 71.27.4a { Strongly correlated electron system s; heavy film ions. FACS 71.38.-K { Polarons and electron-phonon interactions M e bendm ark the wavefunction in the in nite-U Hubbard-Holstein model away from half-lling on a Bethe lattice, where we can dimctly compare with exact realts by Dynam ial M ean-Field Theory. For this odely, we ind that variational results argue perificity well with the exact ones. In particular the wavefunction correctly describes the crossover to a heavy polaron gas upon increasing the electron-phonon coupling. The coherent electron motion is strongly sloved down _ tis is desistable to have at disposal also analytic or sen in particular the wavefunction correctly describes has analytic approximate, where physical insights and shiftic coupling may be enhanced, since the lattice has may be extended to situations where num erical approximates more time to adjust following the electron motion. In become hardly fasable. Bact, the M ott transition in real system si is offen accom -

im ore time to adjust following the electron motion. In fact, the M ott transition in real system s is often accom panied by substantial structural changes that turn it into ○ a strong rst-order one, as it happens in the prototypi-> calexam ple of V₂O₃. [1] H ow ever, despite its relevance in m any strongly correlated m aterials, the electron-phonon (e-ph) interaction has been just touched on in the context of the M ott transition. This has happened partly because most theoretical e orts have focused mainly on the strong correlation alone, or on the purely e-ph driven polaron problem, but also because it is not obvious how to deal with the e-ph coupling once the electron-elecron repulsion slackens quasiparticle motion so much that the phonon dynam ics becom es com parable or even faster. For this reason, recent attem pts to understand the role of the e-ph coupling near a M ott transition have m ainly lim ited to \exact" num erical sim ulations using several techniques, including Quantum Monte Carlo [2{5], exact diagonalization [6], Density-Matrix Renormalization Group [7] and Dynamical Mean-Field Theory (DMFT) [8,9] or extensions [10]. However, besides accurate num erical results,

become hardly feasible.

A popular and simple tool for the study of strongly correlated electron systems, so far in the absence of e-ph interaction, is the Gutzwiller variational approach. In its simplest version [11], the Gutzwiller approach amounts to variationally modify the relative weights of the local electronic con gurations of an uncorrelated wavefunction. This variational wavefunction is able to describe a M ott transition only in the limit of in nite coordination [12], where the expectation value of the Ham iltonian can be calculated analytically. In nite-coordination lattices, it has been recently argued [13] that the Gutzwiller wavefunction m ay still describe a M ott transition once a longrange Jastrow factor is included. In this paper we propose an extension of the Gutzwiller wavefunction to account for the e-ph coupling, which we label G utzw iller P honon W avefunction (GPW).W e test the accuracy of this wavefunction in the Hubbard-Holstein model on a Bethe lattice, where analytical results can be obtained and com pared with \exact" DMFT calculations.

W e consider an Hubbard-Holstein model

$$H = \frac{t}{P_{z}} \sum_{\substack{\text{hi}; ji; \\ X \\ i}}^{X} (c_{j}^{v} + U n_{i''} n_{i\#} + !_{0}^{v} b_{j}^{v} b_{i})$$

$$+ !_{0} (n_{i} 1) (b_{j}^{v} + b_{i})$$
(1)

where $c_i (c_i^y)$ and $b_i (b_i^y)$ are ann initiation (creation) operators at site i for spin- electrons and for dispersionless phonons of frequency ! , respectively, U the on-site Hubbard repulsion while param eterizes the e-ph coupling. The hopping $t = \frac{P}{z}$ connects nearest neighbor sites on a Cayley tree with coordination number z. The calculations will actually be performed in the limit z ! 1, namely for the so-called Bethe lattice, which has a sem i-circular density of states with half-bandwidth D = 2t. The eph properties are conveniently param eterized through the adiabaticity parameter $= !_0 = D$, and the dimensionless coupling = $2^{2}!_{0}=D = 2^{2}$. The choice of a Bethe lattice has the advantage to allow for analytical calculations which can be compared directly with DMFT, which is exact in in nite-coordination lattices. In the DMFT calculations we use exact diagonalization as im purity solver, with the conduction bath approximated by a nite num ber of levels N_b = 9. We refer to Refs. [9] for more details on the practical in plem entation of this technique to the Hubbard-Holstein model. The phase diagram of the Ham iltonian (1) contains several di erent phases depending on the various parameters , , U=D as well as on the electron density. In order to simplify the analysis, we will assume a very large, actually in nite, U=D, which excludes superconductivity. Moreover we will discard the possible occurrence of ferrom agnetism very close to half-

lling. Under these assumptions, we expect, away from half-lling, an evolution from a strongly correlated metal at small into a gas of heavy polarons at large . Previous DMFT calculations [9] have shown that this evolution is continuous for large (but nite) U, although the crossover may be quite sharp, while variational Lang-Firsov transform ations within the slave-boson approach [14] nd instead a rst order phase transition between the two metallic phases [15]. We show that polaron form ation occurs as a crossover also for U=D ! 1, and that our novel variational approach agrees extrem ely well, also quantitatively with exact DMFT, correctly describing the crossover.

In analogy with purely electronic models [16,17], we introduce a G utzw iller wavefunction that depends also on the phonon coordinates $x_i = (b_i + b_i^y) = 2$ through:

$$j i = {}_{i} P_{i}(x_{i}) j_{0} i; \qquad (2)$$

where $j_{0}i$ is an uncorrelated ferm ionic wavefunction, here assumed to be the non interacting Ferm i sea. The Gutzwiller correlator is dened by

$$P_{i}(x_{i}) = \begin{array}{c} X & \overline{P} \\ = 0;1;2 & P^{(0)} \end{array} (x_{i}) \ ji; \ ihi; \ j; \qquad (3)$$

where j; ihi; j is the projection operator at site i onto the subspace with electron number = 0;1;2, P are variational parameters while P⁽⁰⁾ are the occupation probabilities of the Ferm i sea, i.e., $P_0^{(0)} = (1 \quad n=2)^2$, $P_1^{(0)} =$ n (1 n=2), and $P_2^{(0)} = (n=2)^2$, n being the average num – ber of electrons per site. Finally, (x_i) are norm alized functions associated to the di erent local electronic con-

gurations. The introduction of this variational freedom is the novelty of our approach. We emphasize that the wavefunction (2) can be easily modiled to account for other types of e-ph coupling as well as for the phonon dispersion, although that would likely require numerical evaluation of the energy and optimization of the variational parameters. For instance, phonon dispersion can be included if $j_0i!$ ($x_1; x_2; \ldots; x_N$) j_0i , where ($x_1; x_2; \ldots; x_N$) is a variational many-body phonon wavefunction that includes inter-site correlations.

W thout loss of variational freedom, we can impose that $dx_ih_0 jP_i^2 j_{0}i = 1$ and $dx_ih_0 jn_iP_i^2 j_{0}i = n$. These two constraints are fulled by $P_0 = d + \frac{1}{2}$, $P_1 = 1$ 2d, and $P_2 = d = 2$, having introduced the parameter $d = (P_0 + P_2)=2$ and the deviation from half-lling = 1 n. The variational approach amounts to compute the expectation value of the Ham iltonian (1) over the state (2). In in nite-coordination lattices such as our B ethe lattice the computation becomes straightforw and thanks to the parameterization in eq. (3) [16,17], and leads to a variational energy per site

$$E = \begin{cases} X & p & h_0(x)i + p - h & i \\ P & h_0(x)i + p - 2 & p_0 hxi_0 & p_2 hxi_2 \\ = 0;1;2 & & \\ \frac{2j^n j}{1 - 2}j p f + U & p_2 : \end{cases}$$
(4)

Here $h_0(x) = !_0=2$ ($\ell_x^2 + x^2$), h:: i indicates the average over (x), j"j is the Ferm i-sea average of the hopping energy per site. The hopping renorm alization, S, is proportional to the overlap between the phonon wavefunctions corresponding to two di erent electronic con gurations according to

$$S = \sum_{\substack{x = 0, 1}}^{X} p \frac{Z}{P P_{+1}} dx \quad (x)_{+1} (x): \quad (5)$$

M in imization with respect to d leads to

$$U + hh_0(x)i_0 + hh_0(x)i_2 = 2hh_0(x)i_1$$

$$+ \frac{p}{2} !_{0} hx_{i_{0}} hx_{i_{2}} \frac{2 J' j}{1 2} \frac{0 J j}{0 d} = 0; \quad (6)$$

while that with respect to the phonon wavefunctions yields the following non-linear second-order di erential equations

 $\frac{0}{P_0} = h_0(x) + \frac{p}{2} !_0 x_0 + \frac{2j''j}{1-2}S^{q} \frac{p_1}{p_0} ; (7)$

$$\frac{1}{P_1} = h_0 (x) + \frac{2j''_1}{1-2} = S + \frac{P_0}{P_1} + S + \frac{P_2}{P_1} + 2 ; (8)$$

$$\frac{2}{P_2} = h_0(\mathbf{x}) = \frac{P}{2} \cdot \frac{2}{1} \cdot \frac{2}{1} \cdot \frac{2}{1} \cdot \frac{2}{2} \cdot \frac{2}{1} \cdot \frac{P_1}{P_2} \cdot$$

where the 's are Lagrange multipliers introduced to enforce the normalization conditions of each (x). These equations describe a system of forced harmonic oscillators coupled together by a term proportional to J'j. The latter can be neglected in the antiadiabatic regime $!_0$ J'j so that the wavefunctions 's are just displaced oscillators whose displacement is associated to the di erent local electronic con gurations. In the opposite adiabatic regime, $!_0$ J'j the coupling term is instead dom inant. This introduces a tight entanglement between the di erent phonon-wavefunctions and strong anharmonicity.

As we mentioned we consider here the U ! 1 limit, where double occupation is not allowed, hence $P_2 = 0$ and $P_0 = P_1 = 1$, leaving us with the two coupled equations (7) and (8) for 0 and 1. We solve them iteratively by expanding the phonon wavefunctions in eigenstates of h_0 , jni, with energy $n!_0$ as $_0 = c_n$ jni and $_1 = d_n$ jni. The equations for the coe cients c_n and d_n are

$$\frac{0}{P_{0}} = n!_{0} = nn^{0} + \frac{p}{2}!_{0}x_{nn^{0}} + \frac{2jj}{1}P_{1}d_{n}d_{n^{0}} = 0;$$
$$\frac{1}{P_{1}} = n!_{0} = nn^{0} + \frac{2jj}{1}P_{0}c_{n}c_{n^{0}} = 0.$$

In practice n ' 100 is su cient to get accurate values for the ground state corresponding to the lowest $_0$ and $_1$.

A key quantity that characterizes the electronic properties is the electron mass m, obtained through m = m = 1 @ (!)=@!, being (!) the single-particle self-energy which, for in nite coordination, is momentum independent. W ithin the Gutzwiller approach, the electrice mass is commonly identied as the hopping renormalization factor, which, through eq.(5), is given by

$$m() = m(0) j_{1} j_{0} j_{2}^{2};$$
 (10)

where the overlap $h_1 j_0 i$ includes the e ect of phonons, while m (0) only the correlation e ects.

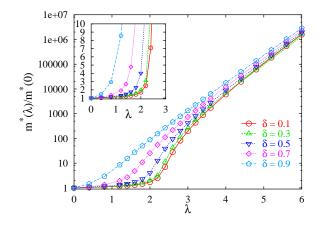


Fig.1: (Color online) E ective mass as a function of and for di erent values of at = 0.2.

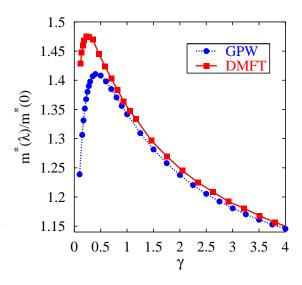


Fig.2: (Coloronline) m ()=m (0) as a function of at = 1.5 and = 0.3 in DMFT (squares) and GPW (circles).

In g. 1 we draw m ()=m (0), eq. (10), for di erent dopings as function of for = 0.2, in the adiabatic range. The logarithm ic scale on the vertical axis is used to show how the method reliably works for arbitrary value of the coupling. The linear scale in the inset emphasizes the onset of polaronic behavior, identi ed by a rapid grow th of m . As we anticipated, in our calculation the form ation of polarons occurs via a crossover, in agreement with DMFT calculations. A pproaching half-lling the crossover becomes sharper and it moves to larger 's due to the increase of correlation e ects.

To assess quantitatively the accuracy of the GPW, in g2 the evolution of m as a function of for = 1.5 and = 0.3 is compared with DMFT.Like in DMFT, the variationalm rst increases with in the adiabatic regime, reaches a maximum and nally decreases in the antiadiabatic regime. The GPW results closely follow DMFT for large 's, and deviate more appreciably only in the adiabatic region, although the di erence with the exact results is never larger than 20%. Yet, the qualitative behavior is correct for any ; in particular, as previously mentioned, the polaron-form ation remains a crossover also deep inside the adiabatic regin e.

The e ect of the e-ph coupling on the mass renorm alization is hidden in the variational calculation into the overlap $h_1 j_0 i$. In g.3 we plot $j_1 j_0 i j_0^2$ as a function of for two values of = 0.2; 0.6 within the adiabatic region, where the quantitative agreement with DMFT is poorer. Here we compare with the same quantity from DMFT, and with m (0)=m () calculated in DMFT from the derivative of the self-energy. O by ously within DMFT eq. (10) has no reason to hold. In both cases the variationalw avefunction is able to reproduce extrem ely well the exact value of the overlap. W hat is clearly di erent in the two cases is the ability of GPW to reproduce the results

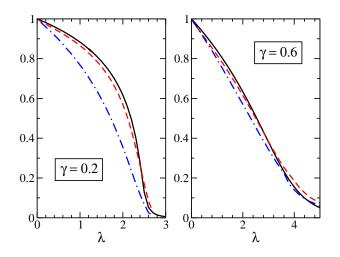


Fig. 3: (Color online) $f_{0j_1}if$ as a function of at = 0:3for = 0.2 and = 0.6 in GPW (solid black line) and DMFT (dashed red line), compared with m (0)=m () from DMFT (dot-dashed blue line)

for the e ective mass. While for = 0:6 the agreement is indicate the displacements in the atom ic limit. very good also as far as m(0)=m() is concerned, which also means that eq. (10) is almost valid within DMFT, for the smaller value of m (0)=m () and $\frac{1}{1}$ $\frac{1}$ quite di erent, and the accurate value of the overlap is not translated into an equally accurate estimate of the e ective mass. This result is consistent with the spirit of our variational approach which is not in principle accurate for a quantity related to excitations, such as m , while it correctly reproduces static quantities such as the overlap. Only when the phonon contribution to the mass renormalization m ()=m (0) can be expressed in terms of the overlap, the method becomes very accurate also for this quantity.

F inally, let us discuss in som e details the evolution of the phonon wavefunctions, which are easily accessible within the variational approach. In q.4 the behavior of $_0(x)$ and $_1(x)$ is shown as a function of doping at = 0.2 and for three di erent values of , representative of the weak to interm ediate to strong-coupling crossover. At = 5.6, deep into the polaronic regime, the phonon wavefunctions are basically harm on ic oscillators with a displacem ent very close to the atom ic lim it values (m arked by the vertical arrows in the qure), and with a negligible doping dependence. Sim ilarly, when the e-ph coupling is relatively sm all (= 0.8), the wavefunctions are still similar to displaced harm onic oscillators, although the doping dependence is more pronounced. The most interesting behavior occurs for = 2:4, which lies in the crossover region of q.3. Here the shape of the phonon wavefunction strongly deviates from the harm onic oscillator and the doping dependence is strong. In particular, 0 (x) develops a shoulder besides the main peak. The position of the shoulder roughly corresponds to the maximum of $_1(x)$. It is exactly this deform ation that makes the continuous evolution as a function of possible. We notice that a sim i-

lar behavior for the evolution of the phonon wavefunction is obtained by means of an exact numerical solution of the polaron problem on a two-site lattice in the Holstein m odel [18].

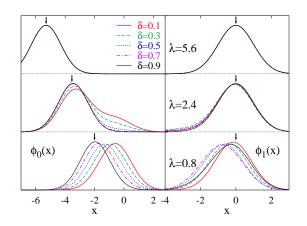


Fig. 4: (Color on line) Evolution of wavefunctions as a function of doping for dierent values of at = 0.2. The arrows

In this paper we have introduced a generalization of the Gutzwiller variational approach to account for the e-ph coupling besides strong electronic correlations. We have benchm arked the variational wavefunction in the in nite-U lim it of the Hubbard-Holstein model on the Bethe lattice, where the variational problem can be solved analytically and directly compared with exact DMFT calculations. We have found that the variational results are in perfect qualitative, and to a large extent also quantitative, agreem ent with the exact ones. We emphasize that the variational wavefunction (2) treats on equal footing both electronic and phononic coordinates, without assuming eitheraBom-Oppenheimerschemeorananti-adiabaticone. From this viewpoint, it may provide interesting insights about the way retardation e ects due to the lattice dynam ics show up in the ground state wavefunction, especially for strongly correlated system swhere the Gutzwiller approach is expected to work better.

W eacknow ledge precious discussions with S.C iuchi and G. Sangiovanni. This work has been supported by M IUR Co n 2004 and 2005 and by CNR-INFM.

REFERENCES

- [1] M cW han D.B. and Remeika J.P., Phys. Rev. B, 2 (1970) 3734.
- [2] Huang Z.B., Hanke W., Arrigoni E. and Scalapino D.J., Phys. Rev. B, 68 (2003) 220507 (R).
- [3] Rosch O. and Gunnarsson O., Phys. Rev. Lett., 93 (2004) 237001.
- [4] M ishchenko A.S. and Nagaosa N., Phys. Rev. Lett., 93 (2004) 036402.

- [5] A lexandrov A .S.and Kornilovitch P.E., Phys. Rev. Lett., 82 (1999) 807.
- [6] BaumlB., W ellein G., and Fehske H., Phys. Rev.B, 58 (1998) 3663; Capone M., GrilliM., and Stephan W., Eur. Phys. J.B, 11 (1999) 551.
- [7] Jeckelmann E., Phys. Rev. B, 57 (1998) 11838.
- [8] Koller W ., M eyer D. and Hew son A.C., Phys. Rev. B,70 (2004) 155103; Jeon G.S. et al, Phys. Rev. B, 70 (2004) 125114.
- [9] Capone M. et al., Phys. Rev. Lett., 92 (2004) 106401; Sangiovanni G., Capone M., Castellani C. and GrilliM., Phys. Rev. Lett., 94 (2005) 026401; SangiovanniG., Capone M. and Castellani C., Phys. Rev. B, 73 (2006) 165123.
- [10] M acridin A., M oritz B., Jarrell M. and M aier T., Phys. Rev. Lett., 97 (2006) 056402.
- [11] G utzwiller M C., Phys. Rev., 134 (1964) A 923. 137 (1965) A 1726
- [12] M etzner W .and Vollhardt D ., Phys. Rev. Lett., 62 (1989) 324; Phys. Rev. B, 37 (1988) 7382.
- [13] Capello M., Becca F., Fabrizio M., Sorella S., and TosattiE., Phys. Rev. Lett., 94 (2005) 026406.
- [14] Fehske H. et al, Z. Phys. B, 94 (1994) 91; PerroniC. A. et al, Phys. Rev. B, 71 (2005) 113107.
- [15] Barone P., RaimondiR., Capone M. and Castellani C., Phys. Rev. B, 73 (2005) 085120.
- [16] Bunemann J., W eber W .and Gebhard F., Phys. Rev. B, 57 (1998) 6896.
- [17] Attaccalite C. and Fabrizio M ., Phys. Rev. B, 68 (2003) 155117.
- [18] Ranninger J. and Thibblin U., Phys. Rev. B, 45 (1992) 7730.