# Stoke's e ciency of tem porally rocked ratchets

Raishma Krishnan, Jim Chacko, Mamata Sahoo, and A. M. Jayannavar Institute of Physics, Sachivalaya Marg, Bhubaneswar 751005, India

We study the generalized e ciency of an adiabatically mocked ratchet with both spatial and tem poral asymmetry. We obtain an analytical expression for the generalized e ciency in the deterministic case. Generalized e ciency of the order of 50% is obtained by netuning of the parameter range. This is unlike the case of therm odynamic e ciency where we could readily get an enhanced e ciency of upto 90%. The observed higher values of generalized e ciency is attributed to be due to the suppression of backward current. We have also discussed brie y the di erences between therm odynamic, recti cation or generalized e ciency and Stoke's e ciency. Tem perature is found to optimize the generalized e ciency over a wide range of parameter space unlike in the case of therm odynamic e ciency.

PACS num bers: 05.40.-a, 05.60.Cd, 02.50 Ey. Keywords: ratchets, e ciency

# I. IN TRODUCTION

Nonequilibrium uctuations can induce directed transport along periodic extended structures without the application of a net external bias. D iverse studies exist in literature which centralize on this phenom – ena of noise induced transport [1, 2, 3, 4]. The extraction of useful work by the recti cation of therm al

uctuations inherent in the medium at the expense of an overall increase in the entropy of the system plus the environment [5, 6, 7] have become a major area of research in nonequilibrium statistical mechanics. The key criterion for the possibility of such a transport are the presence of unbiased nonequilibrium perturbations and a broken spatial or temporal symmetry. With the increase in prominence of the study of nano-size particles, the concurrent thermal agitations can no longer be ignored. The perceptivity of the basic mechanism of ratchet operation has been disclosed through various models like ashing ratchets, rocking ratchets, tim e asymmetric ratchets, frictional ratchets etc [1, 2, 3, 4].

Extensive studies have been done to understand the nature of currents, their possible reversals and also the e ciency of energy transduction. These results are of immense utilization in the development of propermodels that e ciently separate particles of micro and nano sizes and also in turn for the development of machines at nano scales [8]. Processes in which the chemical energy stored in a nonequilibrium bath is transformed into useful work are believed to be the basis of molecular motors and are of great importance in active biological processes.

W ith the development of a separate subeld called stochastic energetics [5, 9], the reaction force exerted by the stochastic system on the bath is identi ed with the heat discarded by the system to the bath. W ith this definition, it has become possible to establish the compatibility between the Langevin or Fokker-P lanck form alism with the law softherm odynam ics. This fram ew ork helps to calculate various physical quantities like e ciency of energy transduction [10], energy dissipation (hysteresis loss), entropy production [11] etc., thereby rendering a new tool to study system s far from equilibrium.

In the present work we consider time asymmetric ratchet [12, 13, 14] where the ratchet potential is rocked adiabatically in time in such a way that a large force

eld F (t) acts for a short tim e interval of period in the forward direction as compared to a smaller force eld for a longer tim e interval in the opposite direction. The intervals are so chosen that the net external force or bias acting on the particle over a period is zero. W ith such a time asymmetric forcing, one can generate enhanced unidirectional currents even in the presence of a spatially symmetric periodic potential [13].

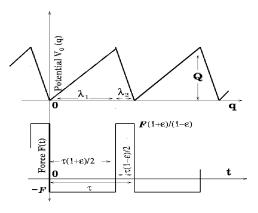


FIG.1: P lot of saw tooth potential as a function of coordinate q and the time asymmetric forcing F (t) as a function of t.

E lectronic address: jayan@ iopb.res.in

The schematic gure of the ratchet potential  $V_0(q)$  chosen for our present work and the time asymmetric forcing F (t) are shown in Fig.1. Time asymmetric force or harm onic mixing [15]. Theoretically, time asymmetric ratchets have been considered in earlier literatures under dimensional studies have also been explored such as generation of photo-currents in semiconductors [18], transport in binary mixtures [16], realization of Browmian motors using cold atoms in a dissipative optical lattice [19] etc.

One of the key concepts in the study of the performance characteristics of Brownian engines/ratchets is the notion of e ciency of energy transduction from the uctuations [20]. The primary need for e cient motors arises either to decrease the energy consumption rate and/or to decrease the heat dissipation in the process of operations and it is the latter concept which is of more importance in the present world of miniaturization of components [5]. As the ratchet operates in a nonequilibrium state there is always an unavoidable and irreversible transfer of heat via uctuations (in coordinate and accompanying velocity) thereby making it less e cient as a motor. Any irreversibility or nite entropy production will reduce the e ciency. For instance, the attained value of them odynamic e ciency in ashing and rocking ratchet are below the subpercentage regime (< 0:01). However, it has been shown that at very low tem peratures ne tuning of param eters could easily lead to a larger e ciency, the regime of param eters being very narrow [21]. P rotocols to optim ize the e ciency in saw tooth ratchet potential in presence of spatial symmetry and symmetric temporal rocking have been worked out in detail in [21, 22].

By construction of a special type of ashing ratchet with two asymmetric double-well periodic-potential states displaced by half a period [23] a high e ciency of an order of magnitude higher than in earlier models [5, 9, 10, 24] were obtained. The basic essence here was that even for di usive Brownian motion the choice of appropriate potential pro le ensures suppression of backward motion leading to a reduction in the accompanying dissipation. Similar to the case of ashing ratchets [23] we had earlier studied the motion of a particle in a rocking ratchet by applying a tem porally asymmetric but unbiased periodic forcing in the presence of a sinusoidal [12] and saw tooth potential [25]. The e ciency obtained was very high, much above the subpercentage level, about 40%, without 30 ne tuning for the case of sinusoidal and 90% for the saw tooth case in the presence of tem poral asym metry.

It is to be pointed that in all ratchet m odels the particles m ove in a periodic potential system and hence it ends up with the same potential energy even after crossing over to the adjacent potentialm in im um. There is no extra energy stored in the particle which can be usefully expended when needed. Hence to have an engine out of a ratchet it is necessary to use its system atic motion to store potential energy which intum is achieved if a ratchet lifts a load [5, 26]. Thus a load force L is applied in a direction opposite to the direction of current in the ratchet. With this de nition, the therm odynam ic e ciency assumes a zero value when no load force is acting [5, 27].

However, as not all motors are designed to pull the bads alternate proposals for e ciency have come up depending on the task the motor have been proposed to do without taking recourse to the application of a bad force. Some motors may have to achieve high velocity against a frictional drag. This consecutively im plies that the objective of the motor considered is to move a certain distance in a given time interval with minimal

uctuations in velocity and its position. In such a case one de nes the generalized e ciency [28] or recti cation e ciency [29] which in the absence of load is sometimes called as Stokes e ciency [30], given by the expression

$$_{\rm S} = \frac{E_{\rm m in}}{E_{\rm in}} : \qquad (1)$$

 $E_{m in} = \langle v \rangle^2$  is the minimum average power necessary to maintain the motion of the motor with an average velocity  $\langle v \rangle$  against an opposing frictional force.  $E_{in}$  is the average input power. In the presence of bad the generalized e ciency or rectingt cation e ciency is dened as [28, 29, 31], gr

$$g_{r} = \frac{L < v > + < v > ^{2}}{E_{in}}$$
 (2)

The numerator in the above equation is the sum of the average power necessary to move against the external load and against the frictional drag with velocity < v > respectively. The therm odynamic e ciency of energy transduction is given by

$$t = \frac{L < v >}{E_{in}}$$
 (3)

This de nition can be used for the overdam ped [29] as well as in the underdam ped case [27]. For the case of underdam ped B rownian motor there is an added advantage that the input power can be written in terms of experimentally observable quantities namely, < v > and its uctuations [27, 29]. This is independent of the model of the ratchet chosen.

In the present work we mainly analyze the nature of generalized e ciency in the absence of load, namely Stoke's e ciency. The behavior in presence of load is also brie y discussed. We obtain values of Stoke's ef-

ciency of the order of 50% by ne tuning the param – eters. In the generic param eter space, we obtain e – ciencies much above the sub percentage regime. The

earlier m odel for the case of ashing ratchet [29] gave a generalized e ciency of the order of 0.2. In a recent study [32], it has been shown that Stoke's e ciency exhibits a high value of around 0:75, when the m otor operates in an inertial regim e and at very low tem peratures. However, these inertial m otors do not exhibit high therm odynam ic e ciency. We also show that unlike therm odynam ic e ciency, the generalized e ciency is aided or optim ized by tem perature.

O ur paper is organized as follows. We st describe our model in Section II. Results and discussions are given in Section III which is consecutively followed by conclusions in Section IV.

# II. THE MODEL:

O urm odel consists of an overdam ped B row nian particle with co-ordinate q(t) in a spatially asym m etric potentialV (q) subjected to a tem porally asym m etric rocking. The stochastic di erential equation or the Langevin equation for such a particle is given by [33]

$$\underline{q} = \frac{(V^{0}(q) F(t))}{(q)} + (t); \qquad (4)$$

with (t) being the random ly uctuating Gaussian thermal noise having zero mean and correlation, <

(t)  $(t^0) > = (2 k_B T = )$  (t  $t^0$ ) with being the friction coe cient. We consider in the present work a piecew ise linear ratchet potential as in the case of M agnasco [34] with periodicity =  $_1 + _2$  set equal to unity, Fig. 1. This also corresponds to the spacing between the wells. W e later on scale all the lengths with respect to .

$$V (q) = \frac{Q}{1} q; \quad q = 1$$
  
=  $\frac{Q}{2} (1 - q); \quad 1 < q$  (5)

F (t) which is the externally applied time asymmetric force with zero average over the period is also shown in Fig. 1. The force in the gentler and steeper side of the potential are respectively  $f^+ = \frac{Q}{1}$  and  $f = \frac{Q}{2}$  and Q is the height of the potential.

We are interested in the adiabatic rocking regime where the forcing F (t) is assumed to change very slow ly, i.e., its frequency is smaller than any other frequency related to the relaxation rate in the problem such that the system is in a steady state at each instant of time.

Follow ing Stratonovich interpretation [35], the corresponding Fokker-P lanck equation [36] is given by

$$\frac{\partial P(q;t)}{\partial t} = \frac{\partial}{\partial q} k_{\rm B} T \frac{\partial P(q;t)}{\partial q}$$

$$+ V^{\circ}(q) F(t) + L P(q;t) :$$
(6)

The probability current density j for the case of constant force (or static tilt) F is given by

$$j(F_0) = \frac{P_2^2 \sinh f F_0 \quad L = 2k_B Tg}{k_B T (=Q)^2 P_3 \quad (=Q)P_1P_2 \sinh f F_0 \quad L = 2k_B Tg}$$
(7)

where

$$P_{1} = + \frac{2}{4} \frac{F_{0}}{Q} L$$
(8)

$$P_2 = (1 \quad \frac{\mathbb{F}_0 \quad L}{2Q})^2 \quad (\frac{\mathbb{F}_0 \quad L}{2Q})^2 \qquad (9)$$

$$P_{3} = \cosh (fQ = 2 \mathbb{F}_{0} L \mathbb{I}_{B} = k_{B} T)$$
  
$$\cosh f \mathbb{F}_{0} L \mathbb{I}_{B} = 2k_{B} T g \qquad (10)$$

where = 1 2 is the spatial asymmetry factor. In the above expression we have also included the presence of an external load L, which is essential for de ning thermodynamic e ciency. The current in the stationary adiabatic regime averaged over the period of the driving force F (t) is given by

$$< j> = \frac{1}{0} \int_{0}^{2} f(\mathbf{F}(t)) dt$$
 (11)

The form of the time asymmetric ratchets with a zero mean periodic driving force that we have chosen [12, 13, 14] is given by

$$F (t) = \frac{1+}{1} F; (n \quad t < n + \frac{1}{2} (1 \quad )); (12)$$
$$= F; (n + \frac{1}{2} (1 \quad ) < t \quad (n+1) ):$$

Here, the parameter signi es the tem poralasymmetry in the periodic forcing, the period of the driving force F (t) and n = 0;1;2:..: is an integer. For this forcing in the adiabatic limit the expression for time averaged current is [10, 13]

$$< j > = j^{+} + j ;$$
 (13)

with

$$j^{+} = \frac{1}{2} (1 ) j(\frac{1+}{1} F); \qquad (14)$$
$$j = \frac{1}{2} (1+) j(F)$$

where  $j^+$  is the current fraction in the positive direction over a fraction of time period (1)=2 of when the external driving force eld is  $\frac{1}{2}^+$ )F and j is the current fraction over the time period (1 + )=2 of when the external driving force eld is F. The input energy E in per unit time is given by [10, 12]

$$E_{in} = F[(\frac{1+}{1})j^{+} j]:$$
 (15)

In order for the system to do useful work, a load force L is applied in a direction opposite to the direction of current in the ratchet. The overall potential is then  $V(x) = [V_0(x) \ xL]$ . As long as the load is less than the stopping force  $L_s$  current ow s against the load and the ratchet does work. Beyond the stopping force the current ow s in the same edirection as the load and hence no useful work is done. Thus in the operating range of the load,  $0 < L < L_s$ , the B row nian particles move in the direction opposite to the load and the ratchet does useful work [26]. The average rate of work done over a period is given by [10]

$$E_{out} = L[j^+ + j]$$
: (16)

The therm odynam ic e ciency of energy transduction is [5,9]

$$t_{t} = \frac{L[j^{+} + j]}{F[(\frac{1+}{1})j^{+} j]}$$
(17)

At very low temperatures or in the determ inistic limit and also in the absence of applied load, the barriers in the forward direction disappears when  $\frac{(1+)}{(1-)}F > \frac{Q}{1}$  or  $F > \frac{Q(1)}{1(1+)}$ , and a nite current starts to ow in the forward direction. When F > Q = 2, the barriers in the backward direction also disappears and hence we now have a current in the backward direction as well leading to a decrease in the average current. In between the above two values of F, the current increases m onotonically and peaks around Q = 2. In this range, a high e ciency is expected [11, 12, 21, 25]. In the limit when there is only forward current in the ratchet i.e.  $j^+ >> j$  and L = 0 generalized e ciency reduces to Stoke's e ciency and is given by

$$_{\rm S} = \frac{(1)j^+}{(1+)F}$$
: (18)

In the present work we mainly focus on the case when the bad L = 0.

For the case of adiabatic rocking the ratchet can be considered as a recti er [21] and in the determ inistic lim it of operation and with zero applied load when F is in the range  $\frac{Q}{2} > F > \frac{Q(1)}{1(1+)}$ , nite forward current alone exists and the analytic expression for current is given by

$$j^{+} = \frac{1}{2}^{h} \frac{2}{(1+)F_{1} Q(1)} + \frac{2}{(1+)F_{2} + Q(1)}^{i 1}$$
(19)

Thus, Eqns. 18 and 19 give an analytical expression for the Stoke's e ciency in the determ inistic limit. We take all physical quantities in dimensionless units. The energies are scaled with respect to the height of the ratchet potential, Q; all lengths are scaled with respect to the period of the potential, , which is taken to be unity and we also set = 1. In the following section we present our results followed by discussions [12, 25, 33].

#### III. RESULTS AND DISCUSSIONS

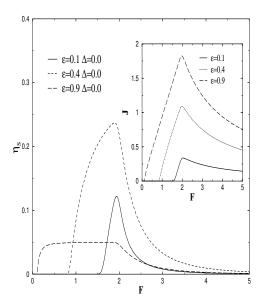


FIG. 2: Plot of e ciency as a function of F at T = 0.01 for dierent values with = 0.0. Inset shows the behavior of current for the parameters given in the gure

In Fig.2 and Fig.3 we plot generalized e ciency in the absence of bad or Stoke'se ciency as a function of F for di erent values of at T = 0.01 for symmetric = 0.0 and asymmetric potential = 0.9 respectively. A swe increase F in the interval from zero to  $F_{m in} = \frac{Q(1)}{Q(1+1)}$ 

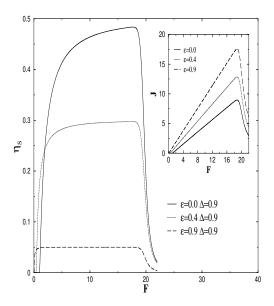


FIG. 3: Plot of e ciency as a function of F at T = 0.01for di erent values = 0.9. Inset shows the behavior of current for the parameters given in the gure.

the current is alm ost zero since barriers to motion exist in both forward (right) and backward (left) directions. This critical value of F will decrease as we increase as seen from Figs. 2 and 3. For  $F > F_{m in}$  barriers to the right disappears and as a consequence the current (inset) increases as a function of F till  $F_{max} = \frac{Q}{r}$  beyond which the current also starts ow ing in the backward direction. The behaviour of Stoke's e ciency re ects the nature of current (cf Eqn. 18). Note that the value of  $F_{\,m\,\,ax}$  does not depend on the time asymmetry param eter , as is clear from Figs. 2 and 3. Beyond  $F_{max}$ , barriers to motion in both the directions disappear and currents as well as generalized e ciency starts decreasing beyond F<sub>m ax</sub>. We have seen that input energy increases monotonically with F for all the parameters. Hence the qualitative behaviour of current is re ected in the nature of generalized e ciency. From the plot we see that the dependence of generalized e ciency on is not in a chronological manner. High value need not correspond to high generalized e ciency. For a given the current and Stoke'se ciency exhibits a peak around Fmax.

We see from Eqn.19 that for  $_1 >> _2$  (i.e., large spatial asymmetry) and  $F_{m in} < F < F_{m ax}$ , the analytical results from Eqn.19 for the forward current fraction is simply given by  $j_{+} = \frac{(1+)F}{2}$ , while the Stoke's efficiency becomes  $_{S} = \frac{1}{2}$ . It is obvious from Fig. 3 that in this domain,  $j_{+}$  is a linear function of F (inset) while  $_{S}$  exhibits a plateau in this regime. This plateau regime is clearly observable for = 0.9 and = 0.9 as

in Fig.3. For these parameters, the ranges between  $F_{m in}$ and  $F_{m ax}$  is large and moreover  $_1 >> _2$ . The value of <sub>S</sub> at the plateau is 0.05, which is consistent with the analytical result. In contrast to the nature of <sub>S</sub>, we see

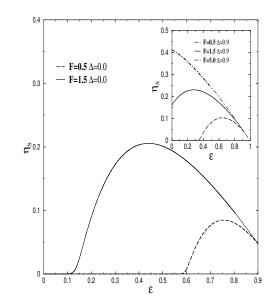


FIG. 4: Plot of Stoke's e ciency as a function of at T = 0.01 for F = 0.5 and 1.5 for = 0.0. Inset shows the behaviour of e ciency for F = 0.5; 1.5 and F = 5.0 but with = 0.9 for the parameters given in the gure.

that the average current, for a given F and , always increases as is increased, see insets of Figs. 2 and 3. However, we see from Eqn.18 that  $_{\rm S}$  also depends on through the factor  $\frac{(1)}{(1+)}$  which is a decreasing function

tion of and hence the existence of optimal value of for  $_{\rm S}$  is understandable. For a large spatial asymmetry, = 0.9, in the ratchet potential the magnitude of the average currents are quite large even for given as compared to the case when is small.

From Fig.2 we notice that the optim um value of generalized e ciency obtained is around 20%. This is the case of sym metric potential driven by tem porally asym metric force. From Fig. 3, we notice that the inclusion of spatial asym metry in the potential helps in enhancing the generalized e ciency and we can obtain an optimal value of nearly 50% for e ciency in a particular param eter space.

In Fig. 4 we plot the generalized e ciency with zero load (or Stoke'se ciency  $_{\rm S}$ ) as a function of fordi erent F and symmetric potential. We have taken T = 0.01 so as to be closer to the determ inistic limit. The inset shows the same plot with asymmetric potential. We observe that for a given value of F, only those values contribute to  $_{\rm S}$  for which F > F<sub>m in</sub>. The minimum value of is given by min =  $\frac{(0 - 1F)}{(0 + 1F)}$ . For larger F,

 $m_{in}$  shifts to a smaller value as can be seen easily from the gure. Moreover from Eqn.18 we can see that as

approaches 1, the  $_{\rm S}$  approaches zero (even though, strictly speaking, the ! 1 lim it is pathological). Thus, for the chosen parameter values the  $_{\rm S}$  exhibits a peaking behavior. Note that the current vanishes due to the spatial symmetry of the potential in the lim it ! 0.

We now study the case when there is a spatial asym – metry which is shown in the inset of Fig. 4. Here, a nite current can arise even when = 0 provided force  $F > \frac{Q}{1}$ . Thus <sub>S</sub> in this regime can have nite value at = 0 and can show a peaking behaviour. For  $F >> \frac{Q}{1}$ , e ciency shows a monotonically decreasing behavior as a function of . This clearly brings out the fact that in certain parameter ranges, time-asymmetric driving need not help in enhancing <sub>S</sub> in the presence of spatially asymmetric potential. In the range  $F < \frac{Q}{1}$ , currents are zero at = 0; thus <sub>S</sub> exhibits a peaking behaviour with a value of zero for = 0 and = 1 in accordance with Eqn.18. These results show that <sub>S</sub> is not a monotonically increasing function of .

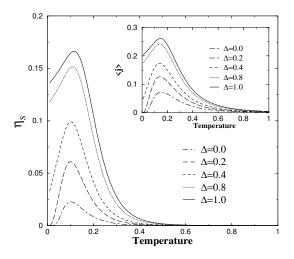


FIG.5: E ciency as a function of tem perature for F = 1.0and = 0.2 for varying . Inset shows the behaviour of current with tem perature for the same set of parameters.

We next discuss the behaviour of  $_{\rm S}$  with temperature. In Fig.5 we plot  $_{\rm S}$  as a function of temperature for a xed F = 0.1 and temporal asymmetry = 0.9 but with varying potential asymmetry . In most of the generic parameter space, we observe that temperature (or noise) facilitates  $_{\rm S}$  which quite is opposite to the generically observed behavior of therm odynamic effective.

ciency [25]. For example, if we take a particular curve say, = 0.0;F = 0.1; = 0.9, we can see that the value of e ciency is zero at T = 0. This is because of the presence of the barriers in either directions during rocking. Thus when  $F < F_{m in}$ , e ciency (current) is zero and as

6

tem perature is increased current starts to build up since B row nian particles can readily overcom e the barriers to the right in the adiabatic lim it. Beyond a certain T, current or e ciency will start to subside again as too m uch of noise will help the particle to overcom e the barriers in both directions, thereby reducing the ratchet e ect. Hence both current and generalized e ciency will fall. Thus for F < Fm in tem perature always facilitates s. W ith increase in spatial asymmetry we see a nite current current and generalized to be the spatial asymmetry we see a spatial asymmetry we see a nite current current and generalized to be a spatial asymmetry we see a nite current and generalized to be a spatial asymmetry we see a nite current and generalized to be a spatial asymmetry we see a nite current and generalized to be a spatial asymmetry we see a nite current and generalized to be a spatial asymmetry we see a nite current and generalized to be a spatial asymmetry we see a nite current and generalized to be a spatial asymmetry we see a nite current and generalized to be a spatial asymmetry we see a nite current and generalized to be a spatial asymmetry we see a nite current and generalized to be a spatial asymmetry we see a nite current and generalized to be a spatial asymmetry we see a nite current and generalized to be a spatial asymmetry we appear to be appeared to be a spatial asymmetry we appear to be a spatial asymmetry we appeared to be a spatial asymmetry we a

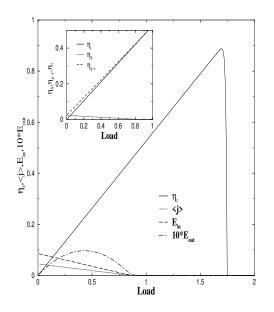


FIG.6: P bt of them odynam ic e ciency, input energy, current and output energy as a function of bad for = 0.9, F = 0.1, = 0.9 and T = 0.01. The E <sub>out</sub> is scaled by a factor of 10 to m ake it comparable to the scale chosen. Inset shows a comparison of the behaviour of therm odynam ic, generalized and Stoke's e ciency for the same set of parameter values.

rent even when tem perature is zero. This is because of the disappearance of the barriers to motion in the forward direction. How ever Stokes e ciency increases and shows a peaking behavior as a function of tem perature even in this range. In Fig. 5 note that peak value of current (inset) shifts to the right as we increase . W ith increase in barriers to the left increases and hence to overcom e these larger barriers higher tem perature is required. Only above these tem peratures does current in backward direction begin to ow causing decrease of average current. Hence it is understandable that peak in average current shifts to higher T with increase in .

W hen  $F > F_{m ax}$ , the barriers in both directions disappear. We have separately veri ed that in this case both  $_{S}$  and the net current decreases m onotonically as a function of tem perature.

In the end we discuss brie y the di erences between the nature of therm odynamic e ciency (t), generalized

e ciency  $(g_r)$  and stokes e ciency (s). For the sake of comparison, we apply a load to the system. In Fig. 6 we plot the t, net current  $\langle j \rangle$ , input  $(E_{in})$  and output  $(E_{out})$  power as a function of load for = 0.9, = 0.9, F = 0.1 and T = 0.01. In the inset we plot the  $g_r$ , s and t as a function of load for the same set of parameters so as to have a comparative idea of the behaviour of the di erent de nitions of e ciency.

We notice that the thermodynamic e ciency increases with load from zero and exhibits a high value (90%) just before the stopping force or critical load, the range within which t is de ned. In contrast, s (shown in the inset) has a nite value even when the load force is zero and then decreases monotonically with load. is alm ost zero and so is the velocity and current in the range where t is very high. The magnitudes of current, s, E in and E out are very sm all near the stopping force, and hence are not observable on Fig. 6 due to the scale used. Both gr or s starts with a nite value when load L = 0 and it di ers from t in the low load lim it. W hen the load value increases,  $_{\rm g\ r}$  also increases and at larger values of L (near stopping force) it coincides with t. The main contribution to gr comes essentially from the work done against the load since velocity of particle is alm ost negligible and thus average power needed to move against the frictional drag becomes very sm all.

A nother observation is that the average work done exhibits a peaking behavior where the therm odynam ic e ciency is small and it is vanishingly small where the latter peaks. The average input power and current m onotonically decreases with the load. The gure clearly indicates that high therm odynam ic e ciency does not lead to higher currents / work / Stoke's e ciency. These results clearly bring out glaring di erences between di erent de nitions of e ciency as they are based on physically di erent criteria of m otor perform ance [28, 29, 32, 37].

## IV. CONCLUSIONS

We have studied the generalized e ciency in an adiabatically rocked system in the presence of spatial and tem poral asym metry. The Stoke's e ciency exhibits a value of 50% by ne tuning the parameters. M oreover, in a wide range of parameters this e ciency is much above the subpercentage regime. We have shown that in a wider parameter space tem poral asymmetry may or may not facilitate the generalized e ciency whereas generically, tem perature facilitates it. In the regime of parameter space where the current is zero in the determ inistic lim it, tem perature always facilitates Stoke's e ciency. In contrast, if the current is non-zero in the determ inistic regime, depending on the parameters, it may happen that Stoke's e ciency monotonically decreases with tem perature. The obtained high values for both the therm odynam ic and generalized e ciency is attributed to the e ect of suppression of current in the backward direction. Recently, it has also been shown that the same e ect in these ratchet systems leads to enhanced coherency or reliability in transport. [38]. In conclusion, in suitable parameter ranges, our system exhibits high values for all the perform ance characteristics, namely, Stoke's e ciency, thermodynamic e ciency along with a pronounced transport coherency.

# V. ACKNOW LEDGEMENT

One of us (AM J) thanks Dr. M. C. M ahato for useful discussions.

- F. Julicher, A. A jdari and J. Prost, Rev. M od. Phys.
   69, 1269 (1997).
- [2] P.Reimann, Phys.Rep. 361, 57 (2002) and references therein.
- [3] A. M. Jayannavar, Frontiers in Condensed Matter Physics, Vol5, p215, ed. J. K. Bhattacharjee and B. K. Chakrabarti, Allied Publishers, India (2005); cond-m at 0107079.
- [4] Special issue on \R atchets and B rownian m otors: basics, experim ents and applications" ed.H.Linke, Appl. Phys. A 75 (2) 2002.
- [5] J. M. R. Parrondo and B. J. De Cisneros, Appl. Phys. A 75, 179 (2002).
- [6] M. M. M illonas, Phys. Rev. Lett. 74 p10 (1995); 75 p3027 (1997).
- [7] A.M. Jayannavar, Phys Rev E 53, p2957 (1996).

- [8] Raishm a K rishnan and A. M. Jayannavar, Natl. A cad. Sci. Lett. 27, 301 (2004).
- [9] K.Sekim oto, J.Phys.Soc.Jpn.66, 6335 (1997).
- [10] F.Takagiand T.Hondou, Phys.Rev.E 60, 4954 (1999);
  D.Dan, M.C. Mahato and A.M. Jayannavar, Int. J. Mod.Phys B,14, 1585, (2000); D.Dan, Mangal C.Mahato and A.M. Jayannavar, Physica A, 296, 375 (2001);
  K. Sum ithra and T. Sintes, Physica A, 297, 1 (2001);
  D.Dan and A.M. Jayannavar, Phys. Rev. E 66, 41106 (2002).
- [11] Raishma Krishnan and A.M. Jayannavar, Physica A, 345, 61 (2005).
- [12] Raishma Krishnan, Mangal C. Mahato and A. M. Jayannavar, Phys. Rev. E 70, 21102 (2004).
- [13] D.R.Chialvo, M.M. Millonas, Phys. Lett. A 209, 26 (1995); M.C.M ahato and A.M. Jayannavar, Phys.

Lett. 209 21 (1995); A.Adjari, D.Mukamel, L.Peliti and J.Prost, J.Phys., 1 (France) 4 1551 (1994).

- [14] Bao-Quan Ai, X.J.W ang, G.T.Liu, D.H.W en, H.Z. Xie, W. Chen and L.G.Liu, Phys. Rev. E 68, 061105 (2003).
- [15] F.M archesoni, Phys. Lett. A, 119 221 (1986).
- [16] S.Savel'ev, F.M archesoni, P.H anggiand F.N ori, EurophysLett 67 179 (2004); Phys. Rev. E 70 066109 (2004); Euro. Phys. J.B 40 403 (2004).
- [17] R. Chacon and R. Quintero, Preprint physics/0503125 and references therein.
- [18] G.M. Shm elev, N.H. Song and G.I.Tsurkan, Sov. Phys.J. (USA), 28 161 (1985); M.V.Entin, Sov.Phys. Sem icond. 23 664 (1989); R.Atanasov, A.Hache, J. L.P.Hughes, H.M. vanD riel and J.E.Sipe, Phys. Rev.Lett. 76 1703 (1996); A.Hache, Y.Kostoulas, R. Atanasov, J.L.P.Hughes, J.E.Sipe and H.M. van Driel, Phys.Rev.Lett. 78 306 (1997); K.N.Alekseev, M.V.Erem entchouk and F.V.Kusm artsev, Europhys. Lett. 47 595 (1999)
- [19] M. Schiavoni, L. Sanchez-Palencia, F. Renzoni and G. Grynberg, Phys. Rev. Lett.90 094101 (2003) and references therein; P.H. Jones, M.G oonaækera and F.Renzoni, Phys. Rev. Lett. 93 073904 (2004); R.G om mers, P.D ouglas, S.Bergam ini, M.G oonaækera, P.H. Jones and F.Renzoni, Phys. Rev. Lett. 94 143001 (2005)
- [20] H.Linke, M.D owntown and M.Zuckerm ann, Chaos 15, 026111 (2005).
- [21] I.M. Sokolov, Phys. Rev. E 63, 021107, (2001); I.M. Sokolov, cond-m at 0207685v1.
- [22] N. Sanchez Salas and A. C. Hemandez, Phys. Rev. E 68, 046125 (2003).
- [23] Yu A. Makhnovskii, V. M. Rozenbaum, D.-Y. Yang, S. H. Lin and T. Y. Tsong, Phys. Rev. E 69, 021102 (2004).

- [24] R.D.Astum ian, J.Phys.Chem. 100, 19075 (1999).
- [25] Raishman Krishnan, Soum en Roy and A.M. Jayannavar, J. Stat. Mech., P04012 (2005).
- [26] H. Kamegawa, T. Hondou and F. Takagi, Phys. Rev. Lett. 80, 5251 (1998); J.M. R. Parrondo, J.M. Blanco, F.J.Cao and R.Brito, Europhys. Lett. 43, 248 (1998).
- [27] L.Machura, M.Kostur, P.Talker, J.Luczka, F.Marchesoni and P.Hanggi, Phys. Rev. E 70, 061105 (2004).
- [28] I. Derenyi, M. Beir and R. D. Astum ian, Phys. Rev. Lett. 83,903 (1999).
- [29] D. Suzukiand T. M unakata, Phys. Rev. E 68, 021906 (2003).
- [30] H.W ang and G.Oster, Europhys. Lett. 57, 134 (1997).
- [31] L. Machura, M. Kostur, F. Marchesoni, P. Talker, P. Hanggiand J. Luzka, J. Phys. C ond . Matter 17, 33741-52 (2005).
- [32] M. Kostur, L. Machura, P. Hanggi, J. Luczka and P. Talker, cond-m at/0512152
- [33] D. Dan, M. C. M ahato and A. M. Jayannavar, Phys. Lett. A 258, 217 (1999); Int. J. M od. Phys. B 14 1585 (2000); Phys. Rev. E 60, 6421 (1999); Phys. Rev. E 63, 56307 (2001).
- [34] M.O.Magnasco, Phys. Rev. Lett. 71, 1477, (1993).
- [35] R.L. Stratonovich, Radiotekh. Elektron. (Moscow) 3, 497 (1958). English translation in Non-Linear Transformations of Stochastic Processes, edited by P.I. Kuznetsov, R.L. Stratonovich and V.I. Tikhonov (Pergamon, Oxford, (1965).
- [36] H.Risken, The Fokker-Planck Equation (Springer Verlag, Berlin, 1984).
- [37] T. M unakata and D. Suzuki, J Phys. Soc. Jpn 74, 550 (2005).
- [38] S Roy, D D an and A M Jayannavar, cond-m at/0511519