Phase Fluctuations in Strongly Coupled d-wave Superconductors

M atthias M ayr_{r}^{1} G onzalo A $barez_{r}^{2}$ C engiz Sen $_{r}^{3}$ and E bio D agotto⁴

¹M ax-P lanck-Institut fur Festkorperforschung, 70569 Stuttgart, Germ any.

²C om putational Sciences and M athem atics D ivision, O ak R idge N ational Lab, TN 37831, U SA

³Department of Physics, Florida State University, Tallahassee, FL 32310, USA

⁴D epartm ent of P hysics and A stronom y, T he U niversity of Tennessee, K noxville,

Tennessee 37996 and Condensed Matter Sciences Division, Oak Ridge National Lab, TN 37381, USA

W e present a num erically exact solution for the BCS H am iltonian at any tem perature, including the degrees of freedom associated with classical phase, as well as am plitude, uctuations via a M onte C and (M C) integration. This allows for an investigation over the whole range of couplings: from weak attraction, as in the well-known BCS limit, to the mainly unexplored strong-coupling regime of pronounced phase uctuations. In the latter, for the rst time two characteristic tem peratures T^2 and T_c , associated with short- and long-range ordering, respectively, can easily be identified in a mean-eld-motivated H am iltonian. T^2 at the same time corresponds to the opening of a gap in the excitation spectrum. Besides introducing a novel procedure to study strongly coupled d-wave superconductors, our results indicate that classical phase uctuations are not su cient to explain the pseudo-gap features of high-tem perature superconductors (H T S).

PACS num bers: 74.20.-z, 74.72.-h, 71.10.Li, 74.25.Jb, 03.75.Ss

One of the most fascinating aspects of the HTS is that a theoretical description in traditional BCS terms { using Cooper pairs { is feasible, yet in many other aspects these materials seem to deviate considerably from the standard BCS behavior. Most notorious in this respect is the curious \pseudogap" (PG) phase in the underdoped regime. The PG has attracted enormous interest in recent years and its e ects have been studied using a wide variety of techniques [1], [2]. It is identied as a dip in the density of states N (!) below a tem perature T?, which is higher than the superconducting (SC) critical tem perature T_c, and its presence is sometimes attributed to a strong coupling between the charge carriers and accom panying phase uctuations [3]. If this is the case, then conventionalmean-eld (MF) methods should not work in describing the cuprates, since they cannot distinguish between T $^{?}$ and T_c. For this reason, more elaborate techniques such as diagram m atic resum m ations or Q uantum M C approxim ations have been used to address the m any puzzling questions of strongly coupled superconductors. W hile for the case of superconductivity with s-wave sym metry (sSC) this e ort can be carried out with the attractive Hubbard model [4], the direct study of phase uctuations for d-wave superconductors (dSC) remains a challenge. To our know ledge, in the vast literature on cuprates there is no available m odel where the physics of a strongly coupled dSC with short coherence lengths and large phase uctuations can be studied accurately, with nearly exact solutions [5]. From the theory perspective, this is a conspicuous bottleneck in the HTS arena.

Here, we introduce a novel and simple approach to alleviate this problem. The proposed method allows for an unbiased treatment of phenomena associated with classical (therm al) phase uctuations and non-coherent pairbinding. It represents an extension of the original solution of the pairing H am iltonian and has been m ade possible m ostly due to the advance of com putational resources in the past decade. The focus is on the m ore interesting and important case -at least as far as H T S are concerned - of a nearest-neighbor (n.n.) attraction, necessary for dSC .W ith regards to the cuprates, this approach is only m eaningful to the extent that the relevant phase uctuations are therm al rather than quantum m echanical and in fact it has been argued [3] that phase uctuations in cuprates may be assumed as predom inantly classical, with quantum (dynamical) uctuations [6] suppressed.

O ur approach is built on the insight that H am iltonians that are quadratic in fermionic operators can be e ciently studied with the help of M onte C arlo techniques, as has been demonstrated in particular for the \double-exchange" m odel [7]. This is possible here because the original interacting m odel has been stripped of quantum uctuations in the pairing approximation. The H am iltonian H_{SC} describes an elective attraction between fermions on a 2D lattice and is given by

$$H_{SC} = \begin{array}{ccccc} X & X & X & X \\ t & c_{i}^{y} c_{i+} & + V & j_{i} f & n_{i} \\ & & i; & i; & i \\ & X & V & (c_{i+}^{y} & c_{i\#}^{y} + c_{i}^{y} c_{i+}^{y} &)_{i} + H c. \quad (1) \\ & & & i; \end{array}$$

where t - the energy unit - is the hopping am plitude for electrons c_i on n.n. sites. , the chemical potential, controls the particle density $m = 1/N_i n_i$, = x; y denotes n.n. on an N = L L lattice, and in the standard derivation $_i = m_{i \neq} c_{i +} n_i$ (h...i signals therm all averaging). In the usual MF approach to Eq.(1) the gap function $_i$ is assumed a real number, but here we retain the degrees of freedom associated with the phases and therefore write $_i = j_i j \exp(i_i)$. The am plitudes are regarded as site variables, whereas the phases are treated as link variables. V (> 0), the n.n. attraction, is assumed to be constant throughout the lattice, but inhom ogeneous generalizations can be implemented in a straightforward m anner. To calculate observables one needs to determ ine the corresponding partition function $\rm Z_{SC}$ at temperature T=1/,

$$Z_{SC} = \int_{i=1}^{2N} \frac{Z_{1}}{dj} \frac{Z_{2}}{i^{2}C_{1}} \frac{Z_{2}}{d_{i}^{2}C_{1}} \frac{Z_{1}}{d_{i}^{2}C_{1}} \frac{Z_{2}}{i^{2}C_{1}} \frac{Z_{2}}{d_{i}^{2}C_{2}} (fj_{i}) \frac{Z_{1}}{i^{2}C_{1}} \frac{Z_{2}}{i^{2}C_{1}}$$
(2)

which is calculated via a canonical MC integration over both j ij and the phases f $_{i}^{x,y}$ g. The electronic partition function $Z_c = Tr fe^{H_{Sc}^{0}(j_i;j;x;y)}g$ (H $_{Sc}^{0}$ being the purely ferm ionic part of (1)) is obtained after exactly diagonalizing H_{SC}^{0} for a given xed set of j i j's and f $_{i}^{x,y}$ g and noting the eigenvalues E_n^0 ; it is then calculated in a standard fashion as $Z_c = \sum_{n=1}^{2N} (1 + \exp(E_n^0))$ [8]. The classical part of Z_{SC} is $Z_{cl} = e^{(4 \nabla)(\frac{1}{2} i j j)}$. The most CPU-time consuming task is the diagonalization leading to the eigenvalues E_n^0 for a given set of classical elds, lim iting the lattice size. The results presented here were obtained for lattices up to N = 14 14, and for temperatures as low as T = 0.002t. Observables such as the spectral function A (k;!), N (!)= _kA (k;!) or the optical conductivity (!) can be calculated straightforw ardly [7]. Here, however, we focus on other quantities of particular interest, pnamely the phase correlation function ternal symmetry of the pairing electrons as shown below [9], and the gap $M_{C} = \frac{1}{N} i j$.

Figure 1(a) shows S (i_x, i_y) , F (0,0) on a 12 12 lattice, at hn i= 1 and T = 0.01. The di erent regim es em erging as V is increased can easily be identied: (i) a BCS phase extending up to V ' 3, where the correlation between n.n. sites (i, j=i+x) and (j=i+(L/2,0)) is virtually identical, (ii) an intermediate region 3.5.V.6, and (iii) the strongly coupled regime V & 6, with shortrange (SR) phase correlations only, at least at the lowest tem peratures of our simulations. For the BCS state, F (0) -1, equivalent to h x i' -h i, clearly exposing the d_{x^2} v^2 -character caused by strong scattering for the Ferm i surface (FS) points (,0), (0,). This regime is characterized by a unique global phase, with only therm al uctuations (and nite size e ects) responsible for the small deviations from a perfect dSC [10]. This is revealed by the phase histogram s, which feature two well-de ned G aussian curves centered around $\frac{X}{0}$ and $\int_{0}^{y} = \int_{0}^{x} +$, respectively. 0 n the other hand, the until now unexplored strong-coupling regim e of Eq.(1) is characterized by distributions with multiple peaks and no evident globalphase [11]. Such com plicated distributions appear irrespective of starting con gurations and other details of the M C process. Below, we will work with H_{SC} as well as with a d-wave-projected (\d-p") model where $\frac{y}{i} - \frac{x}{i}$ is

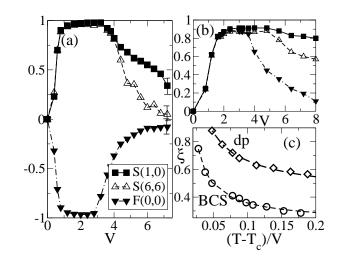


FIG.1: (a) The phase correlation functions S (V), F (V) at the shortest and maximum (linear) lattice distance at low T and hn i= 1. (b) Sam e functions as in (a), now for hni 0.18, leading to (extended) s-wave behavior. The symbols stand for S (1,0) (lled squares), S (5,0) (open triangles) and F (0,0) (lled triangles). The statistical error is much smaller than the symbols for V < 4, and roughly the symbol size for V . 6. (c) The correlation length (T) for V = 5.6 at hn i= 1 from the H $_{\rm SC}$ m odel. From the K osterlitz-Thouless t (broken line) we obtain T_c' 0.08. A lso shown are results for the d-p m odel at V = 4.8, that lead to T_c' 0.17.

enforced, a commonly used approximation for dSC.

To further explore the validity of the MC integration we have also performed calculations in the low-density limit, hni 0.18, with results for S (l), F (l) presented in Fig.1(b). Here, F (0,0) 1 emerges naturally (T sm all), and therefore the expected $d_{x^2+y^2}$ -symmetry ($\vec{s}, \cos k_x + \cos k_y$) is realized. A gain, it is possible to di erentiate between weak-and strong-coupling regimes, based on the same arguments as in (a).

 $_{MC}$ (T = 0.01, hn i= 1) is shown in the table below for both H_{SC} and the d-p model ($M_{C;dp}$). For small V, $_{\rm M\ C}$ barely deviates from its MF (dSC) value $_{\rm M\ F}$, but it is decidedly larger than M_F in the strongly uctuating regime [12]. This, together with the results shown in Fig.1(a), where F (0,0) is very dimension -1, signals the gradual transition from a dSC into what should be a $s^{2} + id-SC$ [13]. The SC properties for large V are not so much dictated by the FS topology (and band-lling) any m ore; instead the interaction V forces all electronic states to take part in the pairing and not just the \preferred" ones near the FS, driving the system away from the dwave state. Such a transition, believed to appear for any non-sSC, can easily be overlooked in studies biased towardsdSC.ForV 1, $_{MC}$ is slightly smaller than the MF gap for the simple s-wave state, MF;s; thus, in this regime both the d-and the s?-wave gap will have alm ost the same amplitude [14] and it may resemble a disordered sSC.Because of its s-wave component, the resulting state has a nodeless FS, i.e. no gapless excitations, and thus

TABLE I: C om parison of $_{\rm M\,C}$ ($_{\rm M\,C\,;dp})$ with the MF gap function, for both d- and conventional s-wave.

V	10 10 M F	10 10 MF;s	10 10 M C;dp	10 10 M C
12	0.322	0,241	0.32 0.02	0.32 0.02
2.0	0.627	0.666	0.62 0.02	0.62 0.03
4.0	1.420	1.747	1.42 0.03	1.63 0.18
4.8	1.743	2,213	1.90 0.20	2.05 0.18
5.6	2.066	2.636	2.50 0.20	2.50 0.20

is strinkingly di erent from the weak-coupling state.

The investigation of the tem perature dependence of S (1) for both H $_{\rm SC}$ and the d-p m odel allow s us to introduce for the st time in a BCS-like Ham iltonian two characteristic temperatures $T\,^{?}$ and $T_{\rm c}$ in the case of strong coupling, in contrast to the BCS regime, where this distinction does not exist. W e associate T? with the tem perature where SR phase correlations develop (dened here as S (1;0) 0.1, but other cuto s lead to quite sim ilar qualitative conclusions). On the other hand, T_c is commonly identied with the onset of long-range phase coherence (here we use the criterium S(L=2;0) 0.1). $T^{?}$ and T_{c} are essentially identical for V not too large (Fig 2 (a)), and they are only clearly dierent for V & 3, with T[?] larger than T_c by a factor of 3-4 for V > 5 (Fig.2(a)) [15]. Based on such MC results, a phase diagram, presenting T_c and T[?] as a function of the pairing attraction, is displayed in Figs 2 (b), (c). Remarkably, the values of T c reach a maximum T $_{\rm c}^{\rm max}$ / 0.2 for V $_{\rm max}$ 3 (sim ilar to other such reported values), whereas T? increases steadily with V [16]. For the \rigid" projected model (Fig2(c)), T_c^{max} , 0.3, accompanied by a more prominent regime of SR correlations. The regime of a d-wave PG (dPG) is indicated, and although it is sizeable for the d-p m odel, it is a rather sm all window for the more realistic ${\rm H}_{\rm SC}$. For the latter model, the state with a large di erence between $T^{?}$ and T_{c} (typical for HTS) is only found for values of V that do not lead to a dSC at low T, now adays widely accepted for HTS, owing to strong experimental evidence. For hni<1, the dPG should be even less prominent than shown in Fig.2(b). This disagreem ent between theory and experiment puts the therm alphase-uctuation scenario for HTS into serious doubt. T_c itself is a continuous function (Fig 2 (b), (c)), sm oothly connecting the lim its V ! 0,1 , as predicted in an early work [17]. A lthough the existence of T_c^{max} has long been known, this is - to our know ledge - the rst time it has been directly established in the fram ework of H $_{\rm SC}$, since self-consistent m ethods are tracking T $^{\rm ?}$ rather than T_c [18]. Yet, as demonstrated in Fig2, they work very well for V not excessively large.

For V & V_{m ax} one presum ably enters the realm of pronounced K osterlitz-Thouless (KT) physics [19], whence T_c is dictated by vortex binding rather than C coper pairing. The critical temperature T_{KT} T_c in such models is proportional to 1/V, following a perturbative anal-

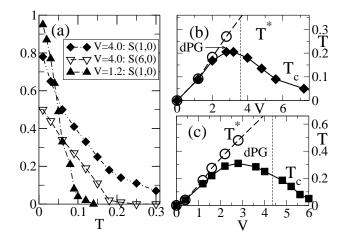


FIG.2: (a) SR and LR phase correlation functions vs. T for two di erent values of V, covering the weak- and strong-coupling regime, for hn i= 1.0 nce V.2, no di erence between short- and long-range correlations is observed, and S (6,0) (V = 1.2) is not shown for reasons of clarity. Symbol sizes roughly m atch the errors. (b) The phase diagram for H_{SC} derived from (a); T_c and T[?] as explained in the text. (c) shows the phase diagram for the d-p m odel. Note the di erences between (b) and (c). The d-wave PG regime (dPG) is indicated in both (b), (c). Beyond the dashed lines the d-wave character of H_{SC} is lost, whereas the d-p m odel incorporates higher harm onics as well.

ysis, similar to what is found in Fig2(b),(c). It is certainly non-trivial to establish whether or not KTbehavior is found for H_{SC} , which, unlike the standard X Y model, couples ferm ions to classical elds. For this purpose, we extract a correlation length by tting S(1) with an exponential, $S(r_x)/exp(r_x=)$, and explore its tem pergture dependence, which should behave as $(T)/\exp[A/T]$ T T_c]. In the case of V = 5.6, such a KT analysis (for 0.10 T 0.35) produces a very good t for (T) (see Fig.1 (c)) and yields $T_c = 0.08 \quad 0.01$, remarkably close to what has been established with our alternative de nition of T_c above. In addition, the exponential t is not possible for T. 0.08 - signalling that H_{SC} is entering a state with di erent scaling behavior. In a similar fashion, T_c is found to be 0.17(0.02) for the d-p m odel at V = 4.8, only slightly lower than its estim ate from S (1). A though the precise values cited above -having been obtained on relatively sm all lattices - need to be cautiously considered, our results are compatible with KT physics governing the region between T_c and $T^{?}$, even in the presence of ferm ions.

As the PG scenario would suggest, the e ect of T[?] is clearly visible in N (!), which is shown for V = 1.20 and V = 4.0 in Fig.3. In the BCS limit (a), a gap appears for temperatures T[?] T_c = 0.09 (compare to Fig.2 (b)), whereas N (!) shows non-correlated behavior and a van-Hove peak just above T_c . The remaining small peak at != 0 (T < T_c) is a nite size e ect. At V = 4.0 (Fig.3 (b)), how ever, there is a wide region below T[?] 0.30 (coinciding with the onset of SR uctuations (Fig.2 (b)) where a

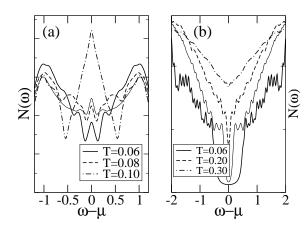


FIG. 3: The T-dependent N (!) (12 12) for weak- ((a), V = 1.2) and interm ediate-coupling ((b), V = 4) for H $_{\rm SC}$, illustrating the developm ent of the PG as T is low ered. In (a) the system is uncorrelated just above T $_{\rm c}$, whereas in (b) the PG appears at T[?] concurrently with SR ordering. For T = 0.06, the deviation from the d-wave state becomes evident, and a gap ! $_0'$ 0.6 opens up. A broadening = 0.05 was used. For reasons of com parison, the two thin lines represent the d-p m odel for T = 0.15 (V = 1.2), and T = 0.20 (V = 4), respectively.

PG exists in N (!) without LRO in the phase correlations. As T is lowered, spectral weight is continuously removed from small energies, and the dip centered around ! 0 deepens. N (!) has a true gap at lower T (nite spectral weight at ! 0 stems from broadening only), re ecting the deviations from the $d_{x^2 \ y^2}$ -symmetry noted before. In contrast, the projected model has a d-wave-like gap above T_c (Fig.3(b)). Finite size e ects in general in u-ence subtle signals such as d-wave gaps considerably, but the observations above strongly validate our de nition of T[?] and demonstrate the in uence of SRO on N (!), which we have observed for all values of V.

W e have also perform ed calculations for a m odel w ith diagonal hopping $t^0 = -1$. For densities mi 0.2, this produces electron pockets around (,0) (and related points) and, therefore, low-density dSC, con rm ed in the sam e way as shown in Fig.1(a), (b). Our results can be sum marized by stating that (a) the BCS region extends to very large V 12, (b) for V = 10, it remains in the BCS state even as hni! 0, and (c) T_c decreases concurrently, but so does M_{C} , and, thus would T[?], in disagreem ent with the well-established phase diagram . In addition, for intermediate V and larger, is found to be below the band m in im um . The resulting absence of nodes in A (k,!) is related to bound-pair form ation, as previously noted [20]. O verall, it seems very di cult to reconcile our results here with the observed behavior of the cuprates.

Sum m arizing, a M C technique has been introduced for an unbiased investigation of the SC state as described in the (d-wave) pairing H am iltonian. It reproduces both the BCS lim it as well as the strong-coupling regime at all tem peratures and densities. The establishment of a PG regime in the case of a strong pairing between two characteristic tem peratures T[?] and T_c and an associated non-trivial phase diagram, has been num erically dem onstrated. Our results for H_{SC} seem to indicate that the observed PG features of HTS cannot be reconciled with a (classical) phase- uctuation-dom inated dSC. The integration m ethod presented here can easily be extended to study disordered system s as well as to simultaneously investigate the com petition of several uctuation channels, such as dSC, antiferrom agnetism and charge order [21], in an unbiased fashion. As such, this m ethod (m aybe best dubbed \m ean-ekd M onte C arlo") should be an invaluable tool in unlocking the secrets of the cuprates and possibly other system s with strong-coupling aspects such as B ose-E instein condensates in cold ferm ions.

D iscussions with R. Zeyher, G. Khaliullin, P. Horsch, M. Randeria, R. M icnas and W. M etzner are gratefully acknowledged. E.D. is supported by grant NSF-DMR 0443144.

- [1] J.Corson et al., Nature (London) 398, 221 (1999).
- [2] A.D am ascelliet al., Rev. M od. Phys. 75, 473 (2003); Q. Chen et al., cond-m at/0404274.
- [3] V J. Emery and SA. K ivelson, Nature (London) 374, 434 (1995); Phys. Rev. Lett. 74, 3253 (1995).
- [4] R. Scalettar et al., Phys. Rev. Lett. 62, 1407 (1989); M.
 Randeria et al., Phys. Rev. Lett. 69, 2001 (1992); M.
 Keller et al., Phys. Rev. Lett. 86, 4612 (2001).
- [5] In A. Nazarenko et al., Phys. Rev. B 54, R768 (1996) it was shown that the t-U -jy jm odel (U > 0,V < 0) has PS at large jy j rendering it unsuitable for the study of strongly coupled dSC.
- [6] H.-J.Kwon et al, Phys.Rev.Lett. 86, 3875 (2001).
- [7] E.Dagotto et al, Phys.Rep. 344, 1 (2001).
- [8] For a hom ogeneous system without phase uctuations, the M F gap equations correspond to the saddle-point approximation of (2).
- [9] If only the phases are of interest, j jm ay be assumed constant (using, e.g., MF instead) and the integration perform ed over f ^{x;y}₁g on ly.
- [10] A.Param ekantiet al, Phys.Rev.B 62, 6786 (2000).
- [11] M F suggests that for H_{SC} (m i=1) dSC competes with phase separation (PS). In snapshots of the charge distribution we have not observed any indications of PS. One m ight have to explicitely allow pairing in the particle-hole channel to study this issue in depth; in principle, this could be done by extending the fram ework used here.
- [12] The curious transition region is characterized by slow M C therm alization and convergence for $_{\rm SC}$.
- [13] R.M icnas et al., J.Phys.Cond.M atter 14, 9631 (2002). This is also con med by an analysis of the respective energies as well as by snapshots that show ^x₁ ' i ^y₁.
- [14] G.Kotliar, Phys.Rev.B 37, 3664 (1989).
- [15] This works in the low-hni-limit, too. We nd, e.g. $T_c = 0.08$ (V = 4, hni 0.2), so T_c is smaller in this limit, as expected.
- [16] A similar phase diagram (with smaller T_c 's) can be found also in the t-U-V model (nni=1) for intermediate values of U, where both AF and SC coexist.
- [17] P.Nozieres and S.Schm itt-Rink, J.Low Temp. Phys. 59, 195 (1985).

- (1973).
- [20] M.Randeria et al., Phys. Rev. B 41, 327 (1990).
- [21] G.Alvarez et al, Phys. Rev. B 71, 014514 (2005).
- [18] $_{M \ C}$ (T) never drops to zero, unlike in M F calculations. R ather, at temperature T[?] and higher, $_{M \ C}$ is dom innated by thermal (statistical) e ects, leading to a spurious increase in $_{M \ C}$.
- [19] JM. Kosterlitz and D.J. Thouless, J. Phys. C 6, 1181