Entanglement between static and flying qubits in quantum wires

J.H. Jefferson¹, A. Ramšak², and T. Rejec^{2,3}

¹QinetiQ, Sensors and Electronics Division, St. Andrews Road, Great Malvern, England

² Faculty of Mathematics and Physics, University of Ljubljana, J. Stefan Institute, Ljubljana, Slovenia and

³Ben-Gurion University, Beer Sheva, Israel

(Dated: 12 August 2005)

A weakly bound electron in a semiconductor quantum wire is shown to become entangled with an itinerant electron via the coulomb interaction. The degree of entanglement and its variation with energy of the injected electron, may be tuned by choice of spin and initial momentum. Full entanglement is achieved close to energies where there are spin-dependent resonances. Possible realisations of related device structures are discussed.

PACS numbers: 03.67.Mn, 03.67.Pp, 73.63.-b

A major goal in the rapidly emerging field of quantum information processing is the controlled exchange of quantum information between propagating and static qubits. Purely electron systems have potential as entanglers due to strong Coulomb interactions and although charge-qubit systems suffer from short coherence times, spins in semiconductor quantum wires and dots are sufficiently long-lived for spin-qubits to be promising candidate for realizing quantum gates involving both static and propagating spins^{1,2,3,4,5}. Entanglement between propagating electron pairs has been proposed using an electron beamsplitter⁶, a double-dot electron entangler exploiting the singlet ground state⁷, the exchange interaction between conduction electrons in a single dot^{8,9} and the exchange interaction between electron spins in parallel surface acoustic wave channels¹⁰. In this letter we propose a scheme whereby a single propagating electron interacts strongly with a bound electron in a quantum wire. This differs from the quantumdot systems referred to above in several respects. Firstly, entanglement is induced between the spins of one propagating and one bound electron, rather than two propagating electrons, and this entanglement is detected directly by measuring electron spin, rather than indirectly through current-current correlations. Secondly, the entangling interaction between the propagating and bound electron in the quantum wire is enhanced compared with a quantum-dot system, giving rise to spin-dependent resonant bound states that are a consequence of the Coulomb interaction and electron antisymmetry, rather than externally imposed barriers. This allows considerable flexibility in controlling the entangling interactions via the kinetic energy of the incident electron.

Consider a semiconductor quantum wire in which there is a weak confining potential which is capable of binding one, and only one, electron. Slight deviation from a perfect 1D confining potential, either accidental or deliberate, can give rise to fully bound states for electrons. When the confining potential is very weak, such as occurs with a weak symmetric bulge in an otherwise perfect wire, there is one and only one bound state¹¹. Furthermore, only a single electron can be bound in this confining potential since the energy of a second electron will be in the continuum due to Coulomb repulsion. We have shown that the spin-dependent interaction between a single propagating electron and the weakly bound electron electron can induce entanglement between them, giving rise to a two-electron quantum gate. In this scenario, the flying qubit is realised as the spin of the propagating electron and the static qubit is the spin of the bound electron. A possible realisation of such a system is a clean semiconductor quantum wire in which the propagating electron is injected through a single-electron turnstile⁷ and the bound electron is trapped in a shallow potential well along the wire, controlled by a gate electrode.

The two-electron system may be modelled by the effective Hamiltonian

$$H = \sum_{i=1}^{X^2} \frac{e^2}{2m} \frac{e^2}{e^2_i} + v(x_i) + V(x_1;x_2); \quad (1)$$

where m is the effective mass of an electron in the lowest conduction miniband, v(x) is an effective one-electron potential and $V(x_1;x_2)$ is an effective two-electron potential. This effective hamiltonian accurately describes the system provided: (i) confinement in the transverse dimensions is sufficintly large and the kinetic energy sufficiently low that only the lowest miniband is occupied, (ii) the lowest transverse mode is non-degenerate, (iii) the energy scale is sufficiently low that non-parabolicity is negligible and (iv) the change in effective potential v(x) is sufficiently slow that coupling to higher minibands is negligible. The effective potential in Eq. (1) is generic in that it may be explicitly induced, using surface gates, or implicitly by an expansion in the transverse dimesions of the quantum wire, or a combination of both. It may also have contributions from remote charge centres or defects or other remote gates. The sources of this confining potential are unimportant, and even the condition that potential is slowly varying may be relaxed, e.g., by use of a very narrow nanoscale gate. However, the effective potential well must be sufficiently weak that to bind only a single electron, though may have more single-electron bound states. We may regard this system as an open quantum dot with Coulomb blockade precluding further electrons from being bound. Such a system can show exotic behaviour similar to the Kondo effect observed in more conventional quantum-dot systems with high confining barriers¹² and this behaviour has also been related to the conductance anomalies referred to earlier and considered previously by the present authors 13,14 and others 15 .

For the two-electron case we will show that the scattering of the flying qubit from the static qubit can induce entanglement in a controlled fashion and may thus be regarded as a candidate for realising a general two-qubit gate and explicitly demonstrating exchange of quantum information between a static qubit and a flying qubit. Consider an unentangled state in which the quantisation axis is chosen to be in the direction of the propagating electron spin and the boundelectron spin is in some general state on the Bloch sphere, i.e. $\cos(\#=2)j\#> + e^{i} \sin(\#=2)j">:We may write the antisym$ metrised incoming scattering states for the two electrons as

$$_{in} = c_{\#}^{+} + e^{i} s_{\#}^{+}$$
: (2)

where c = cos(#=2), s = sin(#=2) and

$$_{0} = \begin{array}{c} e^{ikx_{1}} & 1 & e^{ikx_{2}} & 2 \\ b(x_{1}) & 1 & 0 & b(x_{2}) & 2 & 0 \end{array}$$

Here $_{\rm b}(x)$ is the ground-state wavefunction of the bound electron and the injected electron has quasimomentum k and spinor ". After scattering, the propagating electron will be reflected or transmitted and, asymptotically, will have the same magnitude of momentum, k, leaving the bound electron again in its ground state, $_{\rm b}$, provided that the initial energy of the incoming electron is smaller than the energy separation,

E, from the the bound-state to the next allowable state. In cases where there is only one bound state, E is the ionisation energy, otherwise it is the threshold energy for inelastic scattering via intra-dot transitions. For elastic scattering, the reflected and transited part of the asymptotic states are

$$\begin{array}{l} {}_{\text{out}} = c(r_{n\,\text{sf}} \quad {}_{\#} + r_{\text{sf}} \quad {}_{\#}{}^{n}) + e^{1} \; \text{sr}{}_{\#}{}^{n} \; , \\ {}_{\text{out}}^{+} = c(t_{n\,\text{sf}} \quad {}_{\#}^{+} + t_{\text{sf}} \quad {}_{\#}^{+}{}^{n}) + e^{1} \; \text{st}{}_{\#}{}^{n} \; , \\ \end{array}$$

We see that both the reflected and transmitted waves show spin entanglement after scattering provided $\cos(\#=2)$ and the amplitudes for spin-flip and non-spin-flip scattering, r_{sf} ; r_{nsf} ; t_{sf} and t_{nsf} are non-zero. Furthermore, fully entangled states occur when # = 0 and $\dot{r}_{sf} j = \dot{r}_{nsf} j$ or $\dot{r}_{sf} j = \dot{r}_{nsf} j$ Although it is clear that the interaction between electrons will induce entanglement, it is not obvious that this can be controlled or indeed that maximum entanglement can be achieved. Full entanglement seems plausible for the following reasons. Writing the asymptotic states in the basis of spin eigenstates and comparing with Eqs. (3) we see directly that

$$t_{nsf} = \frac{t_T + t_s}{2}$$
; $t_{sf} = \frac{t_T - t_s}{2}$ and $t_{m} = t_T$: (4)

Now we know that this two electron system has at least a singlet resonance $(j_T j = 1)$ at some energy for which the triplet state is off resonance $(j_T j = 1)$. It follows that at this resonance, $j_{sf} j = j_{rsf} j = \frac{1}{2}$ and the state is close to being fully entangled when spins are initially antiparallel $(\cos(\#=2) = 1)$. Similarly, in reflection, $j_T j = 0$, $j_T j = 1$ and $j_{rsf} j = j_{rsf} j = \frac{1}{2}$, which is also close to being fully entangled. Note that at such a resonance, the propagating electron has approximately equal probability $(\frac{1}{2})$ of being either transmitted or reflected. The precise condition for full entanglement in transmission is # = 0; $j_T + t_S j = j_T$ to jand

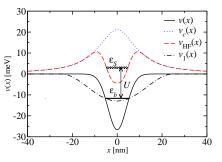


Figure 1: (color online) Shallow potential well v(x) (full line) and corresponding Hartree-Fock potential seen by a second electron of opposite spin(dashed line). The single resonant bound state, _b, and quasi-bound singet state, _s, within the double barrier structure are also indicated. The dotted line is the Coulomb repusition energy due to bound electron and the dashed-dotted line represents shallow potential well $v_1(x)$ corresponding for the results from Fig. 3.

this is satisfied when the complex numbers t_s and t_T are at right angles in the Argand diagram, i.e. $s = T = (2n + 1)\frac{1}{2}$, where is the phase shift due to scattering and n is an integer.

When the states are not fully entangled, a measure of their degree of entanglement is given by the concurrence¹⁶ which, for the pure states considered here, is defined as

$$C = \frac{2}{h j i h} j i h j i ; \qquad (5)$$

where j iand j i are orthogonal qubit base states in any representation. For transmitted electrons the asymptotic spinconcurrence after scattering is thus, from Eqs. (3), (4), and (5)

$$C_{t} = \frac{2c(T_{nsf})^{1-2}}{c^{2}(T_{sf} + T_{nsf}) + s^{2}T_{**}}$$
$$= \frac{2c[(T_{T} + T_{S})^{2} + 4T_{T} T_{S} \cos^{2}(T_{T} - S_{S})]^{1-2}}{T_{T} + T_{S} + s^{2}(T_{T} - T_{S})} ;$$
(6)

where $T = \pm \frac{2}{3}$ for corresponding labels . Similarly, jr_T + r_S j= jr_T for full entanglement in reflection with antiparallel spins initially. We again see that full entanglement is plausible at # = 0 for energies for which either pure singlet or pure triplet states are near a resonance since we know, for example, that the phase shift for resonant singlet scattering changes rapidly as we sweep through the resonance energy, whereas the phase shift for the triplet varies only slowly provided the overlap of the resonance widths is small. Thus, provided that singlet and triplet energies are not too close in energy, there will be some energy for which $\cos(\tau)$ $_{\rm S}$) = 0 in Eq. (6). We also note from Eq. (6) that the concurrence approaches unity when either $T_S = T_T$ or T_T T_S . This is simply due to the fact that one of the spin channels (singlet or triplet) is 'filtered out' leaving the other channel which is fully entangled.

Further illustration of this behaviour is seen by solving the scattering problem explicitly for specific cases. Numerical solutions for symmetrised (singlet) or antisymmetrised (triplet) orbital states yield directly the complex amplitudes t_s ; r_s ; t_T ; r_T from which the amplitudes for spin-flip and

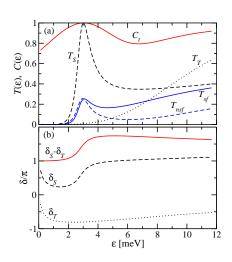


Figure 2: (color online) (a) Singlet and triplet transmission probability (T_s ; T_T), spin-flip and non-spin-flip transmission probability (T_{sf} , T_{nsf}) and corresponding concurrence C_t for confining potential v(x) from Fig. 1. (b) Phase shifts corresponding to transmission probabilities in (a).

non-spin-flip scattering may be calculated using Eq. (4). We have obtained results for GaAs quantum wires with an effective mass $m = 0.067 m_0$, a wire width of 10 nm giving an energy separation of 125 meV between the lowest and first excited transverse modes, and an effective Coulomb interaction V $(x_1; x_2)$ given by integrating the bare 3D Coulomb interaction over the lowest transverse mode. The shallow effective potential, v(x), is first chosen such that there is only a single one-electron bound state at energy $_{\rm b} =$ 12 meV with a well depth of 26 meV and a width of 20 nm (Fig. 1). As described in previous work^{13,14}, the bound electron has a longrange Coulomb interaction with the propagating electron and, when combined with the well potential, gives rise to a double barrier structure which has a singlet resonance energy at approximately s $_{\rm b}$ + U, where $_{\rm b}$ is the energy of the lowest bound state and U = 15 meV is the Coulomb matrix element for two electrons of opposite spin occupying this state. This is also shown in Fig. 1 where we have plotted the Hartree-Fock potential due to the bound electron, $v_{H F}$ (x), i.e. the self-consistent potential seen by the propagating electron in the 'frozen' potential due to the bound electron of opposite spin.

In Fig. 2 we plot the singlet and triplet transmission and reflection probabilities, showing a single maximum of unity for the transmission. We also plot concurrence, which is very close to the corresponding singlet resonance, occuring when the spin-flip probabilities are equal and approximately $\frac{1}{4}$ in both transmission and reflection. The phase angle of the singlet changes rapidly with energy through the resonance, whereas the triplet resonance is fairly flat. Since the total change in singlet phase angle is somewhat in excess of =2, there is point where the singlet-triplet phase difference is precisely =2 and the transmitted state is fully entangled. The behviour is similar in reflection. Note, however, that at low energy, the difference in phase angle for singlet and triplet tends to in transmission and the limiting concurrence is non-

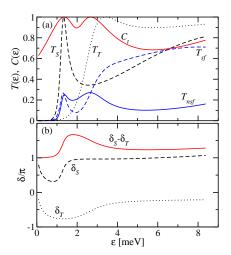


Figure 3: (color online) (a) Singlet and triplet transmission probability (T_s ; T_T), spin-flip and non-spin-flip transmission probability (T_{sf} , T_{nsf}) and corresponding concurrence C_t for confining potential v_1 (x) from Fig. 1. (b) Phase shifts corresponding to transmission probabilities in (a).

zero, whereas in reflection the limiting behaviour is zero phase shift and concurrence. This can be understood when we consider that at low-energy the total transmission probability is very small and hence this somewhat unexpected behaviour results from a very improbable transmission event. When this does occur, the spin-flip process dominates since the incoming up-spin electron simply displaces the down-spin electron due to Coulomb repulsion. Neglecting the non-spin-flip process we see, from Eq. [6] that t_s ±, i.e. a phase difference of . Actually, the limiting non-spin-flip process, though small, is not negligible, as can be seen from the finite concurrence. This shows a limiting value of around 0:7 giving $T_{nsf} = T_{sf}$ 0:1. In reflection, the non-spin-flip process is dominant at low energy by the same argument (as seen explicitly in the plot) and hence the phase difference tends to zero as does the concurrence.

In Fig. 3 we show results for a shallow potential well of depth 12 meV and width 40 nm. With these parameters there are two single-electron bound states at energies 8 meV 10 meV. This gives both a singlet and a triplet resoand nance, the latter corresponding to one electron in the lowest bound state and the other in the higher bound state which becomes a resonance obeying Hund's rule under Coulomb repulsion, with a further singlet resonance outside the energy window for elastic scattering. We see that there are two unitary peaks of concurrence in transmission with the second close to, but clearly discernable from, the peak of the rather broad triplet resonance. We have shown in other examples, where singlet and triplet resonances are very close, that the concurrence does not always reach the unitary limit, since both singlet and triplet phase shifts vary rapidly with energy with their difference not reaching =2:

In conclusion, we have shown that spin-entanglement and exchange of quantum information occurs via the Coulomb interaction when a propagating electron interacts Coulombically with a single bound electron in a shallow potential well in a one-dimensional semiconducting quantum wire. The degree of entanglement may be controlled by kinetic energy of the incoming electron and the shape of the effective potential well and unitary concurrence occurs near a singlet or triplet resonance. Potential realisations of such a system are semiconductor quantum wires and carbon nanotubes.

A possible sequence of operations to demonstrate that entanglement has been achieved would be as follows. Initialisation would consist of first loading the open quantum dot with a single electron using a turnstile injector with surface and back gates to control the shape and depth of the potential well. A second electron is then injected through the turnstile, incorporating a Zeeman quantum dot spin-filter¹⁷ in a global magnetic field. The spin filter is tuned such that only minority spins are resonant, resulting in a propagating electron with opposite spin to the bound electron. Alternatively, both static and propagating spins may have the same polarisation with the spin of the bound electron flipped by a microwave -pulse prior to

- ¹ D. Loss and D. P. DiVincenzo, Phys. Rev. A **57**(1), 120 (1998).
- ² J.M. Elzerman, R. Hanson, L.H. Willems van Beveren, B. Witkamp, L.M.K. Vandersypen, and L.P. Kouwenhoven, Nature **430** 431 (2004).
- ³ R. Hanson, B. Witkamp, L. M. K. Vandersypen, L. H. Willems van Beveren, J. M. Elzerman, and L. P. Kouwenhoven, Phys. Rev. Lett. **91** 196802 (2003).
- ⁴ R. Hanson, L. H. Willems van Beveren, I. T. Vink, J. M. Elzerman, W. J. M. Naber, F. H. L. Koppens, L. P. Kouwenhoven, and L. M. K. Vandersypen, Phys. Rev. Lett. **94**, 196802 (2005).
- ⁵ J.R. Petta, A.C. Johnson, A. Yacoby, C.M. Marcus, M.P. Hanson, and A.C. Gossard A C, cond-mat/0412048.
- ⁶ G. Burkard and D. Loss, Phys. Rev. Lett. **91**, 087903 (2004).
- ⁷ Xuedong Hu, and S. Das Sarma, Phys. Rev. B **69**, 115312 (2004).
- ⁸ A.T. Costa, Jr. and S. Bose, Phys. Rev. Lett. **87**, 277901 (2001).
- ⁹ W. D. Oliver, F. Yamaguchi, and Y. Yamamoto Phys. Rev. Lett. **88**, 037901 (2002).
- ¹⁰ C. H. W. Barnes, J. M. Shilton, and A. M. Robinson, Phys. Rev.

interaction. Any further spin rotation due to the global magnetic field may then be accounted for explicitly. This would, of course, depend on the group velocity of the injected electron which may be controlled by the source drain bias, enablling the kinetic energy of the incident electron to sweep the resonances. Measurement of spin for the propagating electron after interaction could also be done using a quantum-dot spin-filter in which a transmitted electron would be detected by a single-electron transistor. The static spin would then be inferred indirectly by injecting a second propagating spin of known polarisation and correlating its measured spin after interaction with that of the first propagating electron.

We thank Andrew Briggs, Crispin Barnes, Simon Benjamin, Mike Fearn, George Giavaras, Daniel Gunlycke, David Pettifor and Sandu Popescu for helpful discussions. Authors acknowledge support from the EU, the UK MoD, the UK IRC on QIP (GR/S82176/01), and the Ministry of Higher education, Science and Technology of Slovenia under grant Pl-0044.

B 62, 8410 (2000).

- ¹¹ L D Landau and E M Lifshitz, Quantum Mechanics: Non-Relativistic Theory, Volume 3, Pergamon (1977).
- ¹² D. Goldhaber-Gordon, H. Shtrikman, D. Mahalu, D. Abusch-Magder, U. Meirav, and M.A. Kastner, Nature **391**, 156 (1998).
- ¹³ T. Rejec, A. Ramšak, and J. H. Jefferson, Phys. Rev. B **62**, 12985 (2000); J. Phys.: Condens. Matter **12**, L233 (2000).
- ¹⁴ T. Rejec, A. Ramšak, and J. H. Jefferson, Phys. Rev. B 67, 075311 (2003).
- ¹⁵ Y. Meir, K. Hirose, and N. S. Wingreen, Phys. Rev. Lett. **89**, 196802 (2002); O.P. Sushkov, Phys. Rev. B **67**, 195318 (2003);
 A.A. Starikov, I.I. Yakimenko, and K.-F. Berggren, *ibid.* **67**, 235319 (2003); P.S. Cornaglia, C.A. Balseiro, and M. Avignon, *ibid.* **71**, 024432 (2005).
- ¹⁶ W. K. Wootters, Phys. Rev. Lett. **80**, 2245 (1998).
- ¹⁷ P. Recher, E.V. Sukhorukov, and D. Loss, Phys. Rev. Lett. 85, 1962 (2000).