# Instabilities and the roton spectrum of a quasi-1D Bose-E instein condensed gas with dipole-dipole interactions

Stefano Giovanazzi<sup>1</sup> and Duncan H.J.O'Dell<sup>2</sup>

<sup>1</sup>School of Physics & Astronomy, University of St Andrews, North Haugh, St Andrews KY 16 9SS, Scotland

<sup>2</sup>Dept of Physics & Astronomy, University of Sussex, Falmer, Brighton BN1 9QH, England

(D ated: January 17, 2022)

We point out the possibility of having a roton-type excitation spectrum in a quasi-1D Bose-E instein condensate with dipole-dipole interactions. Normally such a system is quite unstable due to the attractive portion of the dipolar interaction. However, by reversing the sign of the dipolar interaction using either a rotating magnetic eld or a laser with circular polarization, a stable cigarshaped con guration can be achieved whose spectrum contains a roton'm inim um analogous to that found in helium II.D ipolar gases also o er the exciting prospect to tune the depth of this 'roton' m inim um by directly controlling the interparticle interaction strength. W hen the m inim um touches the zero-energy axis the system is once again unstable, possibly to the form ation of a density wave.

PACS num bers:

#### I. IN TRODUCTION

Ultra-cold gases of atom s which interact with longrange anisotropic dipole-dipole interactions have been the subject of a number of theoretical analyses over the past few years [1, 2, 3, 4, 5, 6, 7, 8, 9, 10]. The very recent advent of Bose-E instein condensation of molecules [11] has renewed interest in the investigation of quantum gases with dipolar interactions since molecules can potentially possess large dipole moments. One of the novel properties that has been predicted for gaseous Bose-E instein condensates (BEC s) with dipole-dipole interactions is a 'roton' minimum in the excitation spectrum [12, 13], a feature which is absent in the usual case of repulsive short-range s-wave interactions, and seem s to originate in the long-range and partially attractive nature of dipolar interactions.

The 'roton' m inim um can be interpreted with the help of Feynm an's form ula for the dispersion relation for excitations of energy E and m om entum hk of a Bose liquid [14]

$$E(k) = \frac{h^2 k^2}{2m S(k)}$$
(1)

where m is the atom ic mass. This remarkable form ula relates the excitation spectrum to the two-particle correlation properties as encapsulated in the static structure factor S (k), which is the Fourier transform of the pair correlation function. A peak in S (k) due to strong two-particle correlations can lead to a minimum in the energy spectrum. The most fam ous example of a roton minimum (and the system for which the name was rst coined, by L D. Landau) is helium II where the roton minimum occurs at wavelengths coinciding with the average interparticle separation. The roton minimum in helium II has offen been regarded as indicating that the super uid is very close to crystallization [15, 16, 17] since the ordering of atom s on a crystal lattice would lead to a corresponding peak in S (k). How ever, many questions concerning this super uid to density-wave transition remain di cult to answer, essentially because liquid helium is a strongly correlated system. Our aim in this paper is to explore an analogous 'roton' spectrum in a quasi-1D BEC with dipole-dipole interactions. The tunability of the various parameters (interaction strength, density, e ective dimensionality etc) controlling these relatively simple quantum gases gives the exciting possibility to vary the depth of the roton minimum and hence explore the onset of this zero-tem perature phase transition.

# II. DIPOLE DIPOLE INTERACTIONS IN A BOSE EINSTEIN CONDENSATE

The long-range part of the interaction between two dipoles separated by r, and aligned by an external eld along a unit vector ê, is given by

$$U_{dd}(\mathbf{r}) = \frac{C_{dd}}{4} e_{i}e_{j} \frac{(i_{j} - 3f_{i}f_{j})}{r^{3}}; \qquad (2)$$

D ipoles induced by an electric eld  $E = E \hat{e}$  have a coupling  $C_{dd} = E^{2} = 0$ , where is the static polarizability, and  $_0$  the perm ittivity of free space. For atom s with a magnetic dipole moment  $d_m$  aligned by a magnetic eld  $B = B \hat{e}$ , one has  $C_{dd} = {}_0 d_m^2$ , where  ${}_0$  is the permeability of free space. The isotropic short-range part the interatom ic interactions are modelled by a pseudopotential,  $U_s(r) = (4 a_s h^2 = m)$  (r) g (r), where g incorporates the quantum aspects of low -energy scattering via the s-wave scattering length,  $a_s$ . In order to apply Bogoliubov (perturbation) theory to a BEC one generally needs to use such an e ective- or pseudo-potential rather than the bare interaction [19]. In what follows we shall assume, how ever, that the dipole-dipole interaction can be treated within the Born approximation, which corresponds to the Fourier transform of the bare potential (2). The Born approximation has been shown by Yi and You [1] to work reasonably well for the long-range

dipole-dipole interaction, but see D erevianko's work [6] for corrections, which can be substantial [7].

The basic quantity that then enters the Bogoliubov theory is the Fourier transform of the total e ective interaction,  $\Re_{tot}(k) = d^3 rexp[ik r]fg(r) + dJ(r)g$ ,

$$\hat{\mathfrak{G}}_{tot}(\mathbf{k}) = g \ 1 + \mathbf{U}_{dd} \hat{\mathfrak{e}}_{i} \hat{\mathfrak{e}}_{j} \ 3 \hat{k}_{i} \hat{k}_{j} \qquad ij \qquad (3)$$

where  $"_{dd}$  is a dimensionless measure of the strength of the dipolar interactions relative to the s-wave scattering

$$"_{\rm dd} \quad \frac{C_{\rm dd}}{3g} : \qquad (4)$$

The de nition includes a factor of 3 because for a hom ogeneous system (no con ning trap) one nds instabilities when  $"_{dd}$  1 2, 5, 10]. This can be seen directly from the Bogoliubov dispersion for phonon-like density perturbations in a hom ogeneous dipolar BEC [2]

$$E_{B} = \frac{h^{2}k^{2}}{2m}^{2} + 2gn fl + "_{dd} (3 \cos^{2} 1)g \frac{h^{2}k^{2}}{2m}$$
(5)

S

where n is the density. This dispersion relation (5) can become imaginary when  $"_{dd} > 1$ , indicating an instability. The interactions enter the dispersion in the second term under the square root via the e ective potential (3). The dispersion (5) relation has an angular dependence ( is the angle between the momentum of the phonon and the external polarizing eld) which further illustrates the richness of dipolar systems in comparison to the nondipolar case.

Santos et al [13] considered the case of a quasi-2D pancake-shaped BEC, where the dipoles are aligned (by an external static eld) along the sym m etry axis of the trap. They predicted that the analogous expression to (5) gives a roton m in im um in the excitation spectrum. In this paper, however, we want to see if a roton m in im um can be achieved in the quasi-1D case where the condensate is cigar shaped, being tightly con ned in the radial (x y) plane, say, and very elongated along the axial (z) direction. At rst sight this seems unlikely because the anisotropy of the dipole-dipole interaction m eans that the quasi-1D and -2D cases are very di erent. Two dipoles lying side-by-side in the radial plane are repulsive, whilst two lying end-to-end along the axial direction are attractive so, broadly speaking, a pancake shaped BEC tends to be more stable since the mean-eld energy is more posit ive (repulsive) than that of a cigar-shaped BEC. Indeed, an in nite quasi-1D BEC with only dipole-dipole interactions (no repulsive s-wave short range interactions) is unstable to density perturbations, as we shall see. Therefore we shall employ a special trick and reverse the sign of the dipole-dipole interaction (see also [5]). Two methods for achieving the reversed dipole-dipole interaction will be reviewed in the next section. With the sign of the dipole-dipole interactions reversed, two dipoles lying

end-to-end along the axial direction are now repulsive and in this way an in nite quasi-1D dipolar BEC can be stabilized som ewhat against collapse induced by density perturbations.

In our previous work on the possibility of a roton spectrum in a BEC [12] we took the case of laser-induced dipole-dipole interactions [18], which on top of the static interactions of Equation (2), also have a very long-range component  $(1=r^2)$ , or even 1=r, depending on the polarization direction) arising from retardation e ects due to the nite wavelength of the laser radiation. In principle this is a very general scheme since one can benet from the large polarizability of atom s/m olecules close to an electronic transition. The disadvantage of laserinduced dipole-dipole interactions, in atom ic system s at least, is the unavoidable presence of spontaneous em ission which heats the sample. In molecular system s one may be able to circum vent spontaneous em ission problems som ewhat by using transitions in the infra-red or even m icrow ave regions where spontaneous em ission rates are low and the long wavelength of the radiation allows one to have many particles in an 'interaction volum e' (given by  $\frac{3}{laser}$ ). In [20] we discussed how a BEC with light-induced dipole-dipole interactions is unstable to the form ation of a density wave. The periodicity of the modulation is determ ined by the wavelength of the laser light and in one interpretation can be understood in terms of the back-scattered light interfering with the incident light to form an optical grating which the atoms then m inim ize their energy in by trying to sit predom inantly in the wells. In this paper we are interested in the case of static dipole-dipole interactions. A lthough at rst sight there are many similarities between the two cases, in the light-induced case the optical wavelength provides the fundam ental (classical) scale in the problem whereas here the parameters we must form a length scale from are  $C_{dd}$  , n,m and h.

# III. REVERSING THE SIGN OF THE DIPOLE DIPOLE INTERACTION

i) In the case of magnetic dipoles the sign of the dipoledipole interaction (2) can be reversed by rapidly rotating a component of the external magnetic eld in the radial plane [5], sim ilarly to a well known technique from solid state NMR. The magnetic eld should have the form

B (t) = B fcos  $2 + \sin [\cos (t) x + \sin (t) y]g$  (6)

which is a combination of a static magnetic eld directed along z, and a eld rotating at frequency in the perpendicular radial plane. The frequency should be such that the dipoles practically do not move during the time <sup>1</sup>, but their moments adiabatically follow the external eld B (t). This corresponds to the condition  $!_{Larm or}$   $!_{r}; !_{z}$ , where  $!_{r}; !_{z}$  are the radial and axial trapping frequencies, respectively. Under these conditions the particles experience a tim e-averaged interaction whose form is exactly the same as E quation (2) except for being multiplied by  $3\cos^2$  1 =2. By varying the angle this factor can be continuously changed between -1/2 to 1, giving the possibility to reverse the sign of the interaction. At the so-called magic angle' of M = 54:7 the dipolar interaction averages to zero. This technique can be adapted to the case of heteronuclear m olecules polarized by a rotating electric eld. ii) For dipoles induced by the electric eld of a very long wavelength laser propagating along the z-direction, then one obtains a reversed dipolar interaction when the laser is circularly polarized. In the static lim it the laser induced dipole-dipole interaction gives

$$C_{dd} = I^{2} = (C_{0}^{2})$$
 (7)

where I is the laser intensity and c is the speed of light. For a laser with wavevector q = 2! = c, then application of the identity  $\hat{e}_i^{(\ )}(q)\hat{e}_j^{(\ )}(q) = \frac{1}{2}[(ij \quad \hat{q}\hat{q}_j) \quad i_{ijk}\hat{q}_k]$ , where + ( ) corresponds to left (right) circular polarizations, leads to the interaction

$$U_{dd}^{circ}(\mathbf{r}) = \frac{1}{2} \frac{I^{2}(0)}{4 c_{0}^{2}} \frac{1}{r^{3}} \frac{3 \cos^{2}}{r^{3}}$$
(8)

where is angle the interparticle separation vector r m akes with the z-axis. We see that the sign of the interaction has been reversed and multiplied by one half, corresponding to the maximal change possible in the magnetic case. In order to keep the notation as simple as possible, whenever reversed dipolar interactions are used in the rest of this paper C<sub>dd</sub> will be taken to include the multiplying pre-factors (such as 1/2).

#### IV. QUASI-1D ANSATZ

The dipole-dipole energy functional of the gas is given by

$$H_{dd} = \frac{1}{2} \int_{Z}^{Z} d^{3}r d^{3}r^{0}n(r) U_{dd}(r r^{0}) n(r^{0})$$
(9)

$$= \frac{1}{2} \frac{d^{3}k}{(2)^{3}} \mathbf{p}(k) \mathfrak{G}_{dd}(k) \mathbf{p}(k)$$
(10)

where n(r) and e(k) are the number density and its Fourier transform (F.I.), respectively. The F.I. of the dipole-dipole potential is given in (3).

Assuming an harmonic radial trapping  $V_{trap} = (1=2)m !_x^2 (x^2 + y^2)$  with h!<sub>x</sub> larger or equal to the m eaneld energy, we make a Gaussian ansatz for the radial part of the number density pro le

$$n(r) = N(w_x^2)^{-1}n^{z}(z) exp(x^2 + y^2) = w_x^2$$
 (11)

$$\mathbf{p}(\mathbf{k}) = N \mathbf{p}^{z}(\mathbf{k}_{z}) \exp[((\mathbf{k}_{x}^{2} + \mathbf{k}_{y}^{2})\mathbf{w}_{x}^{2} = 4]$$
 (12)

where  $w_x$  is the characteristic radialwidth and N is the total number of atom s in the sample. The axial density

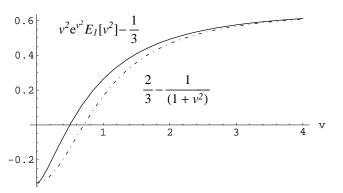


FIG.1: Solid curve: e ective 1D dipolar potential  $\Re_{dd}^{z}(v)$ , in momentum space in units of  $C_{dd} = (2 \ w_{x}^{2})$ . Dot-dashed curve: a simple approximation (as given in Eq. (16)).

pro le n<sup>z</sup> (z) is normalized to one, and its F.T. is  $e^{z}$  (k<sub>z</sub>). Upon inserting the Gaussian ansatz into the dipolar energy functional, and taking the polarization direction of the dipoles to be in the axial (z) direction the H<sub>dd</sub> reduces to

$$H_{dd} = (N^{2}=2) \qquad dz dz^{0} n^{z} (z) U_{dd}^{z} (z z^{0}) n^{z} (z^{0}) (13)$$

$$= (N^{2}=4) \qquad dk_{z} \mathbf{p}^{z} (k_{z}) \mathbf{p}^{z} (k_{z}) (k_{z}) (14)$$

which de nes  $\mathfrak{G}^{\mathbb{Z}}_{dd}(k_z)$  as the F.I. of the electric onedimensional dipole-dipole potential. One nds that

$$\mathfrak{B}_{dd}^{z}(\mathbf{k}_{z}) = \frac{C_{dd}}{2 w_{x}^{2}} \frac{k_{z}^{2} w_{x}^{2}}{2} \exp[k_{z}^{2} w_{x}^{2} = 2] E_{1}[k_{z}^{2} w_{x}^{2} = 2] \frac{1}{3}$$
(15)

where  $E_1[x] = \frac{K_1}{x}$  dt exp[t]=t is the exponential integral [21]. In an analogous fashion, the elective 1D swave contact interaction in momentum space is given by  $\mathfrak{B}_s^z = 2h^2 a_s = \mathfrak{m} w_x^2$ ).

In order to give a qualitative in pression of what the elective 1D potential boks like in coordinate space we note that an analytically simple approximation to  $\mathfrak{F}_{dd}^z$  is given by (see Fig. 1)

$$\mathfrak{B}_{dd}^{z}(\mathbf{k}_{z}) = \frac{C_{dd}}{2 w_{x}^{2}} = \frac{2}{3} = \frac{1}{k_{z}^{2} w_{x}^{2} = 2 + 1} : (16)$$

Upon transforming back into coordinate space, the  $1 = (k_z^2 w_x^2 = 2 + 1)$  term gives an exponential contribution to the e ective coordinate space 1D potential  $U_{tot}^z(z) = 1 = (2)$  dk<sub>z</sub> exp [ik<sub>z</sub>z] $\mathfrak{G}_{tot}^z(k_z)$ , ie.

$$U_{tot}^{z}(z) = \frac{g}{2 w_{x}^{2}} f2''_{dd} + 1g (z)$$

$$\frac{g^{3}''_{dd}}{p \overline{2} w_{x}} \exp^{-p} \overline{2} z = w_{r} (17)$$

### V. BOGOLIUBOV EXCITATION SPECTRUM FOR A QUASI-1D DIPOLAR BEC

The Bogoliubov dispersion relation for excitations in a hom ogeneous nearly ideal BEC is

$$E_{\rm B}^2 = c^2 p^2 + (p^2 = 2m)^2$$
 (18)

where for a quasi-1D system, with a Gaussian radial pro-

le of peak density n (0), one has  $c^2 = n (0) w_x^2 \hat{\mathfrak{G}}_{tot}^z = m$ . For the linear parts of the spectrum c plays the role of the speed of sound. It is useful to write the B ogoliubov relation in term softhe following dimensionless quantities

$$k_z = \frac{k_z w_x}{\frac{p}{2}}$$
(19)

$$= \frac{gn(0)}{h^2 = (m w_x^2)}$$
(20)

$$E_{\rm B} = \frac{E_{\rm B}}{h^2 = (m w_{\rm x}^2)} :$$
 (21)

 $k_z$  is the wavenum ber scaled by the inverse radial size,  $w_x$ , of the condensate radial wave function ansatz. The Bogoliubov dispersion relation becomes

$$\mathbf{E}_{B}^{2} = 3\mathbf{U}_{dd} \quad \mathbf{k}_{z}^{2} \exp[\mathbf{k}_{z}^{2}]\mathbf{E}_{1}[\mathbf{k}_{z}^{2}] \quad \frac{1}{3} + 1 \quad \mathbf{k}_{z}^{2} + \mathbf{k}_{z}^{4}:$$
(22)

W hen " $_{dd} > 1$  one nds that the Bogoliubov energy becom es imaginary for a range of momenta, see Figure 2, indicating an instability due to density perturbations. If there are no repulsive s-wave interactions (" $_{dd}$  ! 1) to counterbalance the attractive portion of the dipolar interactions then there is an instability even for vanishingly sm alldipole-dipole coupling strength in this in nite 1D case. In an actual experiment the trapping potential along the axial direction can stabilize the BEC som ewhat, in an analogous fashion to the case of a negative s-w ave scattering length [22].

However, as pointed out earlier, the stability properties of the condensate can be dram atically changed by reversing the sign of the dipolar interaction. Figure 3 shows the Bogoliubov excitation spectrum in the case of negative "dd. In contrast to liquid helium, where one only has control over m acroscopic therm odynam ic variables such as temperature and pressure, in an atom ic or molecular BEC considerable control can be exerted over m icroscopic quantities such as the interparticle interactions. A well-known example is tuning the s-wave scattering length using a Feshbach resonance [23]. Sim ilarly, in a system of atom s or m olecule with a perm anent magnetic or electric dipole, one can envisage an experimentata xed value of and adiabatically changing the dispersion relation by adjusting "dd via the angle of the rotating external eld. A Iternatively, for dipoles induced by an electric eld one can in agine slow ly changing the eld strength. W ithin the current model we nd that as "dd is increased in magnitude below zero (made more

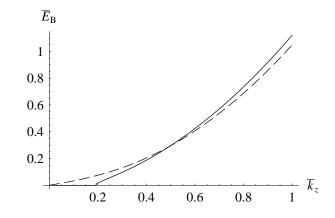


FIG.2: Bogoliubov dispersion relation for axial excitations in a quasi-1D BEC with = 0.1. D ashed curve: s-wave contact interactions only ( $"_{dd}$  = 0). Solid curve: dipole-dipole plus s-wave contact interactions,  $"_{dd}$  = 2. For  $k_z$  < 0.19 the Bogoliubov energy for the dipolar case is in aginary. In general, whenever  $"_{dd}$  > 1 the spectrum is in aginary at long wavelengths, indicating an instability to density perturbations.

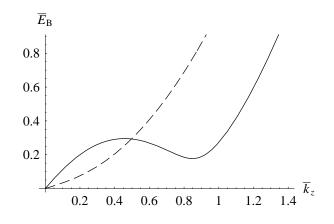


FIG. 3: Roton'minimum in the Bogoliubov dispersion relation for axial excitations in a quasi-1D dipolar BEC with = 0.1. Dashed curve: s-wave contact interactions only ( $"_{dd} = 0$ ). Solid curve: reversed dipole-dipole plus s-wave contact interactions,  $"_{dd} = 13$ .

negative), rst an in exion point appears in the dispersion relation and then a fully edged roton m inimum as shown in Figure 3. As  $J'_{dd}j$  is increased yet further the roton m inimum deepens and eventually touches the zero-energy axis, at which point, following the earlier discussion of helium, we m ight expect an instability towards a density-wave. The value of the wavenum ber when the roton touches the zero-energy axis is found to be

$$(k_z^{crit})^2 = \frac{1}{2}(2"_{dd} + 1)$$
  
 $\frac{1^p}{2} - \frac{1}{2}(2"_{dd} + 1)^2 + 4 ("_{dd} - 1):$  (23)

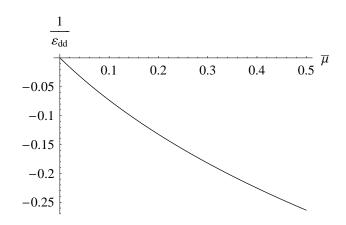


FIG.4: The critical value of  $1="_{dd} (= 3g=C_{dd})$  when the roton m inim um touches the zero-energy axis plotted as a function of  $= \frac{g n (0)}{h^2 - (m w_{d}^2)}$  in an in nite quasi-1D dipolar BEC.

The particular values of the dimensionless chem ical potential , which is representative of the density, and the dipolar interaction strength, as represented by  ${\rm "}_{\rm dd}$ , at which this instability occurs obey the transcendental equation

3 
$$\mathbf{W}_{dd} (\mathbf{k}_{z}^{crit})^{2} \exp [(\mathbf{k}_{z}^{crit})^{2}] \mathbb{E}_{1} [(\mathbf{k}_{z}^{crit})^{2}] = (\mathbf{W}_{dd} \ 1) \ \mathbf{k}_{z}^{crit})^{2}$$
:  
(24)

By substituting Equation (23) into (24), one can num erically obtain the relationship between  $"_{dd}$  and at the instability. The results are shown in Figure 4.

In the case of pure dipolar interactions (no s-wave) the point at which the roton touches the zero-energy axis can be reduced to a single number

$$\frac{n (0)C_{dd}}{h^2 = (m w_r^2)} \qquad 3:6: \qquad (25)$$

In this limiting case the wavelength associated with the roton m inimum is given by roton = 3 h = m n (0)C dd, which sets the scale for the density-wave that we expect to form.

## VI. EFFECT OF AX IAL TRAPPING UPON THE ROTON IN STABILITY

Up till now we have discussed the idealized case of an in nite quasi-1D cylindrical BEC. We now want to m ove closer to the possible experim ental situation where the trap is in fact 3D, but is still assumed to be highly elongated and have cylindrical symmetry. The ansatz for the condensate density may now be taken as a 3D G aussian

n (r) = 
$$\frac{N}{3^{-2} w_x^2 w_z} \exp((x^2 + y^2)) = w_x^2 + (x^2 - w_z^2) = (26)$$

U sing this ansatz, the contribution of the dipole-dipole interactions to the total energy is found to be given by

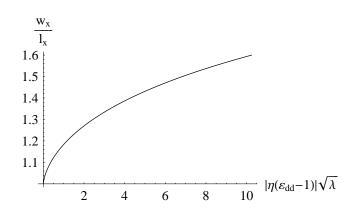


FIG.5: Dependence of the radial size  $w_{\,\rm x}$  of a cigar-shaped dipolar condensate in a 3D trap upon the system parameters.

the expression [1, 5, 10]

$$H_{dd} = \frac{N^{2}C_{dd}}{12} \frac{f()}{2} \frac{w_{x}^{2}}{w_{x}^{2}} w_{z}$$
(27)

where  $= w_x = w_z$  is the aspect ratio of the trapped BEC and

$$f() = \frac{1+2^{2}}{1^{2}} - \frac{3^{2} \tanh^{1} \frac{p}{1^{2}}}{(1^{2})^{3=2}}; \quad (28)$$

A ssum ing that the large extension of the trap in the axial direction m eans that the system is in the Thom as Ferm i lim it for that direction (i.e. the zero-point kinetic energy due to the axial trapping can be ignored relative to the trap potential and interaction energies see [10] for a discussion of the Thom as Ferm i lim it for dipolar gases) then the total energy functional, scaled by the transverse trapping energy, is approxim ately

$$\frac{H_{tot}}{Nh!_{x}} = \frac{1}{2} w_{x}^{2} + \frac{1}{w_{x}^{2}} + \frac{1}{4} w_{z}^{2} = \frac{p_{z}}{2} ("_{dd} = 1) \frac{1}{w_{x}^{2} w_{z}}$$
(29)

where =  $!_z=!_x$  is the aspect ratio of the trap,  $w_x = w_x = l_x$  is radial size of the BEC scaled by the oscillator length of the trap  $l_x = \frac{P}{h=(m!_x)}$ , and  $w_z = w_z = l_z$  is the corresponding axial quantity. The rst terms in brackets on the rhs are the radial energy due to the trap and zero-point kinetic energy, respectively. The next term is the axial trapping energy and the last term is the total interaction energy, being the sum of the s-wave and dipolar contributions. In order to obtain this sim ple expression for H tot we have expanded f() for sm all and retained only the rst term. We have also used the quantity

= N  $a_s = l_z$  which is a key interaction strength parameter known from regular BECs with contact interactions [24]: when is large the system is in the Thomas-Fermi regime.

M inim ising H tot with respect to variations of the condensate radii gives equations for the equilibrium values

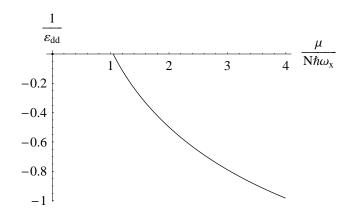


FIG. 6: The critical value of  $1="_{dd}$  when the roton m inim um touches the zero-energy axis plotted as a function of the chem - ical potential in a very elongated 3D trap.

of these quantities. One nds

<sup>2</sup> 
$$(\mathbf{w}_{dd} = 1)^2 = \frac{w_x^4 = 1^3}{2 w_x^2}$$
 (30)

$$p\frac{2}{2}$$
 ("dd 1) $\frac{1}{w_z} = 1 \quad w_x^4$ : (31)

Solving these equations gives the condensate radii as a function of the various param eters. Figure 5 illustrates the dependence of the radius on the param eter com bination j ( $"_{dd}$  1) j . From Figure 5 one sees that, all other things being equal, the radial size increases as the dipolar interaction strength is increased: the cigar becomes fatter. It is useful to note that E quations (30) and (31) allow us to write the total energy functional and the actual chem ical potential of the BEC in the trap (de ned as =  $[H_{kin} + H_{trap} + 2H_s + 2H_{dd}] = N$ ) solely in terms of the radius

$$\frac{H_{tot}}{N h!_{x}} = \frac{5w_{x}^{4} 1}{4w_{x}^{2}}$$
(32)

$$\frac{1}{N h!_{x}} = \frac{7w_{x}^{4} 5}{4w_{x}^{2}};$$
(33)

The solutions of equations (30) and (31) minim ise the total energy functional in the 2D parameter space spanned by the radii  $w_x$  and  $w_z$  for particular xed values of , and "dd. Providing the minimum is a globalone they correspond to the lowest energy solutions one can obtain from scaling variations. Perturbations about these equilibrium values should result in stable oscillations which physically correspond to monopole and quadrupole shape oscillations. If, for new values of , and "dd, the minimum in this ( $w_x$ ; $w_z$ ) parameter space becomes only a local minimum, or a saddle, then the system is now either only metastable, or unstable, respectively, to scaling perturbations. The roton instability is in principle, how ever, an independent type of instability due essentially to local density perturbations (phonons) in the same spirit as the instability were rst noted in Equation (5) for a hom ogeneous system and developed in Section V. for an in nite cylinder. Local density perturbations are not captured by the simple  $(w_x; w_z)$  parameter space and so must in general be considered in addition to instabilities arising from scaling perturbations. Scaling instabilities in trapped dipolar gases have been extensively discussed before [1, 2, 3, 5, 10]. Ourmain purpose here is to highlight the local density instability connected with the roton minimum touching the zero energy axis.

We therefore now wish to calculate how the roton instability point (de ned by the roton minimum touching the zero-energy axis) depends upon " $_{dd}$  and the value of the chem icalpotential in a cigar-shaped 3D trap. In Figure 4 we indicated how " $_{dd}$  depends on at the instability. For the case of a 3D trap is not the best quantity to consider since it depends upon the density which is itself a non-trivial function of " $_{dd}$  via the Equations (30{31}). In fact one can show

$$= \frac{\text{gn}(0)}{h^2 = (\text{m } w_r^2)} = \frac{4}{p} = \frac{2}{w_z} = 2^p \frac{1}{2} \frac{w_x^4}{w_x^4}$$
(34)

For the 3D trap we therefore prefer to illustrate the criticalvalue of "dd in term softhe true chem icalpotential in the trap, as given by Equation (33). The result is shown in Figure 6. In the lim it that 1="dd ! 0 we have the case of a purely dipolar BEC with no s-wave interactions. We nd that the lim iting value of the chem ical potential at this point is =  $(N h!_x) = 1:043$  and the corresponding value of the condensate radius is  $w_x = 1.093$ . These num bers should only be taken as a qualitative guide rather than quantitatively accurate since the BEC is no longer one dimensional when  $= (N h!_x)$ 1, and the e ective 1D potential approximation will begin to break down. In particular, one should include radial excitations in order to give a consistent treatment. This is beyond the scope of this largely illustrative paper, but for a pancakeshaped dipolar BEC such a treatment can be found in [13]. Nevertheless, the very simple treatment given here should give the general picture of what to expect.

### VII. CONCLUSION AND OUTLOOK

A in nite quasi-1D dipolar BEC gas would norm ally be unstable to local density uctuations if  $"_{dd} > 1$  on account of the attractive nature of the dipolar interactions along the axis of the trap. However, by reversing the sign of the dipolar coupling using either a rotating polarizing eld for perm anent dipoles [5], or a very long wavelength circularly polarized laser beam for electrically induced dipoles, one can obtain a stable quasi-1D system. This con guration has the possibility of a 'roton' m inimum its long-wavelength axial excitation spectrum. This m inimum is tunable via parameters such as the dipolar interaction strength and the density. As is suspected to be the case in helium II, we speculate that the roton m inimum could be the precursor of a transition to a density wave. The tunability of dipolar gases m eans that this phase transition could be explored experimentally when quantum gases with signi cant dipole-dipole interactions are realized. One of the important features of the 1D system discussed in this paper is that the change in the order parameter between a super uid and a density wave does not seem to involve any fundamental change of symme-

- [L] S.Yiand L.You, Phys. Rev. A 61, 041604 (2000); ibid.
   63, 053607 (2001); ibid. 66, 013607 (2002); ibid. 67, 045601 (2003).
- [2] K.Goral, K.Rzazewski, and T.Pfau, Phys.Rev.A 61, 051601 (2000); J.P.M artikainen, M.Mackie, and K.-A. Suom inen, Phys.Rev.A 64, 037601 (2001); K.Goraland L.Santos, Phys.Rev.A 66, 023613 (2002).
- [3] L. Santos, G. V. Shlyapnikov, P. Zoller, and M. Lewenstein, Phys. Rev. Lett. 85, 1791 (2000).
- [4] P.M. Lushnikov, Phys. Rev. A 66, 051601 (R) (2002).
- [5] S.G iovanazzi, A.G orlitz, and T.P fau, Phys.Rev.Lett. 89,130401 (2002); J.Opt.B 5, S208 (2003).
- [6] A.Derevianko, Phys. Rev. A 67, 033607 (2003).
- [7] S.Yiand L.You, Phys. Rev. Lett. 92, 193201 (2004).
- [8] A.V.Avdeenkov, D.C.E.Bortolotti, and J.L.Bohn. Phys. Rev. A 69, 012710 (2004).
- [9] M A. Baranov, L. Dobrek, and M. Lewenstein, Phys. Rev.Lett. 92, 250403 (2004).
- [10] D H J.O 'D ell, S.G iovanazzi, and C.Eberlein, Phys.Rev. Lett. 92 250401 (2004); C.Eberlein, S.G iovanazzi and D H J.O 'D ell, arX iv cond-m at/0311100
- M. Greiner, CA. Regal and D.S. Jin, Nature 426, 537 (2003); S. Jochim et al., Science 302, 2101 (2003); M.W. Zwierlein et al. Phys. Rev. Lett. 91, 250401 (2003).
- [12] D H J.O 'D ell, S.G iovanazzi and G.K urizki, Phys.Rev.

try and so the phase transition could be a sm ooth one of 2nd order. For a pancake or fully 3D system the change in sym m etry is m ore dram atic and these transitions m ay not be sm ooth. We believe considerations such as these m ake dipolar quantum gases very worthwhile systems to study. We acknow ledge nancial support from the EP-SRC (UK) and the Marie Curie Program me of the European Commission.

Lett. 90, 110402 (2003).

- [13] L. Santos, G V. Shlyapnikov, and M. Lewenstein, ibid. 90, 250403 (2003).
- [14] D. Pines and P. Nozieres, The Theory of Quantum Liquids (Benjamin, New York, 1966).
- [15] T. Schneider and C. P. Enz, Phys. Rev. Lett. 27, 1186 (1971).
- [16] L.P.P itaevskii, Zh.Eksp.Teor.Fiz. 39, 423 (1984).
- [17] P.Nozieres, Is the roton in super uid <sup>4</sup>He the ghost of a Bragg spot?, lecture given at the University of Toronto, June 2004.
- [18] D P.C raig and T.Thirunam achandran, M olecular Quantum Electrodynamics (A cademic Press, London, 1984).
- [19] E M .Lifshitz and L P.P itaevskii, Statistical Physics Part 2 (Butterworth-Heinem ann, Oxford, 1998).
- [20] S. Giovanazzi, D. O'Dell, and G. Kurizki, Phys. Rev. Lett. 88, 130402 (2002).
- [21] M .A bram ow itz and I.Stegun, H andbook of M athem atical Functions (N ational B ureau of Standards, W ashington, 1964).
- [22] C C. Bradley, C A. Sackett, and R G. Hulet, Phys. Rev. Lett. 78, 985 (1997); C A. Sackett, C C. Bradley, M. W elling, and R G. Hulet, Appl. Phys. B 65, 433 (1997).
- [23] S. Inouye et al., Nature 392, 151 (1998).
- [24] S. Stringari, Phys. Rev. Lett. 77, 2360 (1996).