Electronic properties and Fermi surfaces MgCNi₃ and related intermetallics

I. R. Shein^{*}, N. I. Medvedeva, A. L. Ivanovskii

Institute of Solid State Chemistry, Ural Branch of the Russian Academy of Sciences, 620219 Ekaterinburg, Russia

Abstract

The band structure of the new perovskite-like superconductor MgCNi₃ was studied by the self-consistent FP-LMTO method. The superconducting properties of MgCNi₃ are associated with an intensive peak in the density of Ni3d states near the Fermi level. The absence of superconductivity for nonstoichiometric compositions $MgC_{1-x}Ni_3$ is due to the transition of the system to the magnetic state. The possibility of superconductivity was discussed for intermetallics ScBNi₃, InBNi₃, MgCCo₃ and MgCCu₃ which are isostructural with MgCNi₃.

Typeset using $\text{REVT}_{\text{E}}X$

^{*}e-mail:irshein@mail.ur.ru

The discovery (2001 [1]) of the superconducting transition ($T_c \approx 39$ K)for intermetallic MgB₂ gave impetus to wide search for novel superconductors (SC) among related compounds which is carried out now in three basic directions. The first direction is to the expansion of the class of MgB₂-based SC by doping it or by creating superstructures [2]. In the second direction SC candidates are looked for among binary or multicomponent phases with elements of structural or chemical similarity with MgB₂. As a result, critical transitions were found for ZrB₂ (5.5 K [3]), TaB₂ (9.5 K [4]), Re₃B (4.7 K [5]), the new beryllium boride phase (0.72 K, the composition BeB_{2.75}, the unit cell containing 110.5 atoms [6]). The development of the third direction was initiated by the observation [7] of superconductivity in the ternary intermetallic, viz. the perovskite-like MgCNi₃ ($T_c \approx 8$ K). Some circumstances make the finding [7] especially interesting.

1. The high-symmetry structure of $MgCNi_3$ (space group Pm3m) is a favourable factor for superconductivity. However, all known to date SC perovskites contain oxygen atoms in 3C-type sites (0; 1/2; 1/2), the electron-hole states of which play the basic role in the formation of superconductivity [8]. For $MgCNi_3$, those sites are occupied by Ni atoms, i.e. the mechanism of SC should be of a fundamentally different nature.

2. The majority of known "non-oxide" perovskite-like phases MXM'_3 (the so-called antiperovskites, where M = Zn, Al, Ga, In, Sn; M' = Mn, Fe; X = C, N) exhibit ferro-, antiferromagnetic properties, or have a more complicated spin ordering [9]. Hence, in the series of structural analogs, MgCNi₃ can be considered as a "boundary" phase between perovskite-like SC (oxides) and magnetics (non-oxygen perovskites).

3. The closest chemical analogs of MgCNi₃ superconducting borocarbides of inermetallics (BCI) of the general composition LnM_2B_2C . They also include nickel-containing phases $LuNi_2B_2C$ ($T_c \approx 16K$), YNi_2B_2C ($T_c \approx 15,6K$). However, as distinct from MgCNi₃, BCI (i) are magnetic superconductors, (ii) they have a quasi-two-dimensional structure composed of (Lu,Y)C layers and NiB₄ tetrahedra [10], and (iii) the content of Ni (magnetic metal) in BCI is considerably smaller (35.6 - 48.9 at.%) than in MgCNi₃ (82.9 at.%).

The first investigations of some properties of MgCNi₃, namely the critical field (H_{c2}), Hall coefficient, other electrophysical characteristics [11-14], made it possible to assign MgCNi₃ to "conventional" superconductors of the II-nd type with an electron-phonon type of interactions. In that case the critical temperature can be estimated from the McMillan formula $T_c \sim <w > \exp(f(\lambda))$, where <w > is an averaged phonon frequency, λ is the electron-phonon interaction constant $\lambda \sim N(E_F) < I^2 >$, where $N(E_F)$ is the density of states on a Fermi level and $\langle I^2 \rangle$ is average square of a matrix device an electron - phonon interaction. Therefore the information on the band structure plays a significant role both for the interpretation of superconducting (and other) properties of $MgCNi_3$ and for the quest of possible SC analogs. In this paper we present the results of investigations of the band structure of the new SC MgCNi₃, discuss the effect of C vacancies (nonstoichiometry in carbon sublattice) on its electronic properties and analyze the peculiarities of electronic and magnetic states for related perovskite-like alloys (ScBNi₃, InBNi₃, MgBCo₃ and MgCCu₃) as probable superconductors. The self-consistent spin-polarized full-potential linear muffin-tin orbital (FP-LMTO) method [15] in the framework of local (spin) density approximation (LDA) with relativistic effects according to the scheme [16] and with an exchange-correlation potential proposed in [17] was used in the calculations. In the structure of MgCNi₃, atoms occupy the following positions: 3Ni (0; 1/2; 1/2), Mg (0; 0; 0), C (1/2; 1/2; 1/2). Their coordination polyhedra (CP) are [NiC₂Mg₄] and [CNi₆] octahedra for Ni and C and the cubooctahedron [MgNi₁₂] for magnesium. The theoretical equilibrium lattice parameter of MgCNi₃ (3.721 Å) defined by minimization of the total energy appeared to be in good agreement with the experimental value 3.8066 Å (for MgC_{0.96}Ni₃ with T = 0 K) [18].

The band structure for MgCNi₃ (Figs. 1-3) are a good agreement with the calculation of authors [19]. The most important feature of the MgCNi₃ spectrum is the presence of an intensive DOS peak near the E_F associated with the quasiplanar π -antibonding Ni3d bands (in the directions X-M and M- Γ of the Brillouin zone), see Fig. 1. The N(E_F) is located on the high-energy slope of the peak. The value of N(E_F) is 4.57 states/eV, which accords well the full-potential FLAPW calculation (4.99 states/eV [20]). The expansion of N(E_F) into orbital components (N_l(E_F)) shows (Table 1) that the maximum contribution to N(E_F) (4,04 state/eV, or 88,2%) is due to the Ni3d states. The contributions of C2s,p and Mg3s,p,d states to N(E_F) are 0.23 (5.08 %) and 0.14 states/eV (3.03 %) respectively. The Stoner parameter S = N(E_F)I_{ex} (I_{ex} - exchange integral) is \approx 0.55, the magnetic moments on atoms are absent. The upper of the two antibonding Ni3d bands, which has a more pronounced dispersion, is responsible for the electronic type of the Fermi surface (Fig. 3) having the form of of spheroids near the Γ point and small sheets along the boundaries and angles of the Brillouin zone. The flatter Ni3d band produces clover-type sheets centered in the X point and cigar-like figures along the Γ -R direction.

To compare individual interatomic bonds we calculated used by the tight-binding band method the crystal orbital overlap populations (COOP) of MgCNi₃ and ScBNi₃. The corresponding values for MgCNi₃ were 0.298 (Ni-C), 0.027 (Ni-Ni) and 0.039 e/bond (Ni-Mg). So, the Ni-C bonds (in the [CNi₆] CP, Fig. 4) are the dominant interatomic interactions in MgCNi₃. The C-Mg bonding is negligibly small (0.002 e/bond). For ScBNi₃, these values are 0.338 (Sc-B), 0.050 (Ni-Ni), 0.033 (Ni-Sc) and 0.005 e/bond (B-Sc). These results make it possible to explain the data [13] on temperature dependence of the Debye-Waller factor (DWF) for atoms in MgCNi₃. The minimum (isotropic) temperature factor of carbon corresponds to its most bounding (and high-symmetry - in the center of Ni₆ octahedron) state in the crystal, whereas for Ni the DWF has a greater value and is anisotropic: in the CP of Ni (NiC₂Mg₄ octahedra) the COOP of different-type (Ni-C and Ni-Mg) bonds differ by an order of magnitude. The observed minimum mean-square displacements (U_{11}) of nickel correspond to the directions of the strongest Ni-C bonds.

Based on Fig. 2, in the framework of the rigid-band model it can be expected that the introduction of electronic or hole dopants into MgCNi₃ will bring about an increase or decrease in $N(E_F)$ respectively. In the first case, the SC of the system is expected to worsen. Doping by holes, which promotes an increase in $N(E_F)$ and is a favorable factor for a rise in T_c , can, however, cause a transition of the system to the magnetic state with loss of SC. A similar band structure (an intensive near-Fermi peak of metallic states generally indicating the instability of the nonmagnetic state of the system) is realized for the superconducting BCI and determines the formation of atomic magnetic moments (MM) [4].

We have carried out the calculations of the systems simulating the these modifications. The effect of a decrease in the occupation of energy bands was viewed as a result of the presence of vacancies in the C-sublattice of MgCNi₃ (hypothetical perovskite MgENi₃ with "empty" C sublattice, E - vacancy) or the Ni -> Co substitution (MgCCo₃). Electron concentration growth was simulated using the MgCCu₃ phase as an example. In addition, stable boron-

containing phases isostructural and isoelectronic with MgCNi₃, namely ScBNi₃ and InBNi₃ with lattice parameters given in [21], were considered for the first time as possible SC. For the "nonstoichiometric" antiperovskite it was found that MgENi₃ is in the magnetic state, atomic MM being 0.44 and -0.05 μ B for Mg and Ni atoms respectively. An analogous result was obtained also for InENi₃: MM are 0.20 μ B for Ni and -0.01 μ B for In atoms. Hence, the experimentally noticed [7] condition of obtaining the superconducting MgCNi₃ as a phase of strictly stoichiometrical composition MgC_{1-x}Ni₃ samples (x > 0,1) lose SC) is primarily by the peculiarities of its electronic structure.

The ground state of the antiperovskite $MgCCo_3$ appears from calculations to be magnetic, MM of atoms being 0.36 for Co and $-0.05 \ \mu B$ for Mg. For MgCCu₃, we found that (i) the electron concentration growth results in the filling of antibonding bands, Fig. 1, and (ii) $N(E_F)$ with dominating delocalized sp states decreases by more than an order as compared to MgCNi₃, Fig. 3. The data obtained allow us to explain the changes in the superconducting properties of $MgCNi_3$ when the Ni sublattice is doped with 3d metals. It is known that the critical transition temperature for $MgCNi_{3-x}M_x$ alloys (M = Mn, Co, Cu) [13, 14] drops if (i) the concentration of dopants increases or (ii) their atomic number diminishes (Co -> Mn). It is seen from the dependence between T_c and the concentration of copper that T_c decreases progressive in the limits 0 < x < 0.1. Partial substitution of cobalt atoms for nickel leads to disappearance of superconductivity already for x=0.03. The effect of superconductivity suppression strengthens for Ni -> Mn substitution. According to calculated data, the nature of the above effect differs essentially for different dopants. For alloys with substituted Mn and Co, this is due to spin fluctuations; as for Cu, the reason is with the growth of the total electron concentration in the system and an abrupt decrease in $N(E_F)$. The results of calculations of boron-containing antiperovskites ScBNi₃, InBNi₃ are given in Figs. 1-4 and Table 1. Charge density for MgCNi₃ and $ScBNi_3$ (Fig. 4) show that covalent overlapping of Sc-B bonds is stronger than of Mg-C bonds, which completely coincides with the presented above data obtained by us in the framework of the tight-biding band theory. In going from MgCNi₃, ScBNi₃ and InBNi₃ the Fermi level shifts to the high-energy region of the Ni3d peak, and $N(E_F)$ decreases essentially. In this series of compounds, one of the antibonding bands lowers relative to the Fermi level along the M- Γ direction and shifts upwards in the point X. In the M point, it shifts upwards, and in the direction Γ -R goes below the Fermi level. These changes in the band structure lead to the modification of the Fermi surface. Electronic-type sphere-like surfaces near the Γ point undergo insignificant changes. The quasi-cylindric electronic surface along the BZ edges increases in this series. No hole cigar-like figures along the Γ -R direction are present for ScBNi₃ and InBNi₃, and clover-type sheets on the faces of the BZ centered in the X point increase for ScBNi₃ and degenerate in a spheroid for InBNi₃. Thus, the Fermi surface topology for the considered compounds preserves the basic features of the superconducting MgCNi₃. Fig. 3 also displays the Fermi surface for MgCCu₃. For this compound, the shift of the Fermi level results in a qualitatively different topology: neither electronic- nor hole-type surfaces are present in the vicinity of points Γ and X.

This double substitution causes changes in the electronic structure of the above isoelectronic systems, which may be expected to exhibit superconducting properties if doped with a small quantity of holes. The most probable ways are introduction of B vacancies (nonstoichiometry in boron sublattice, especially as for InBNi₃ this possibility is known from experiment [21]) or partial replacement of Sc by I, II group atoms. Doping of the Ni sublattice with magnetic impurities (Co, Mn) can be more problematic because of magnetic instability. Thus, the band structure of the new perovskite-like superconductor MgCNi₃ has been examined. Its superconducting properties are associated with the presence of the intensive Ni3d DOS peak near the Fermi level. Impairment of SC characteristics of MgCNi₃ doped with holes MgC_{1-x}Ni₃ compositions or with Co, Mn, is explained by the transition of the system to the magnetic state. The impairment of SC as a result of electron doping (alloys MgC_{1-x}Cu₃) is due to the filling of antibonding states and the abrupt decrease in N(E_F). It is pointed out that stoichiometric antiperovskites ScBNi₃ and InBNi₃ may exhibit superconducting properties.

REFERENCES

- J. Nagamatsu, N. Nakagawa, T. Muranaka, Y. Zenitani ets., J. Akimitsu Nature, 410, 63 (2001).
- [2] N.I.Medvedeva, U.E.Medvedeva, A.L.Ivanovskii etc., Letter in JETP, 73, 378 (2001).
- [3] V.A.Gasparov, N.S.Sidorov and M.P. Kulakov, cond-mat/0104323 (2001).
- [4] D.Kaczorowski, J.Klamut and A.Zaleski, cond-mat/0104479 (2001).
- [5] G.K. Strukova, V.F.Degtyareva, D.V. Shivkun ets., cond-mat/0105293 (2001).
- [6] D.Young, P. Adams, J. Chan ets., cond-mat/0104063 (2001).
- [7] T. He, Q. Huang, A.P. Ramirez ets., cond-mat/0103296 (2001).
- [8] A. Taraphder, R. Pandit, H.R. Krishnamurthy and T.V. Ramakrishnan, Int. J. Modern Phys., B10, 863 (1998).
- [9] A.L. Ivanovskii, Successes of chemistry (Rus), **64**, 499 (1995).
- [10] A.L. Ivanovskii, Successes of chemistry (Rus), **67**, 493 (1998).
- [11] S.Y. Li, R. Fan, X.H. Chen ets., cond-mat/0104554 (2001).
- [12] Z.Q. Mao, M.M. Rosario, R. Nelson ets., cond-mat/0105280 (2001).
- [13] M.A. Hayward, M.K. Haas, T. He ets., cond-mat/0104541 (2001).
- [14] Z.A. Ren, G.C. Che, S.L. Jia ets., cond-mat/0105366 (2001).
- [15] Methfessel M., Scheffler M. Physica B., **172**,175 (1991).
- [16] Savrasov S.Y. Phys. Rev., **B54**, 16470 (1996).
- [17] Vosko S.H., Wilk L., Nusair M. Canadian J. Phys., 58, 1200 (1980).
- [18] Q. Huang, T. He, K.A. Regan ets., cond-mat/0105240 (2001).
- [19] J.H. Shim and B.I. Min. cond-mat/0105418 (2001).
- [20] J.D. Singh and I.I. Mazin. cond-mat/0105577 (2001).
- [21] A.P. Kusma, Crystal chemistry of borides (Rus), L'vov, "Vysha shkola", 1983.


FIGURES:

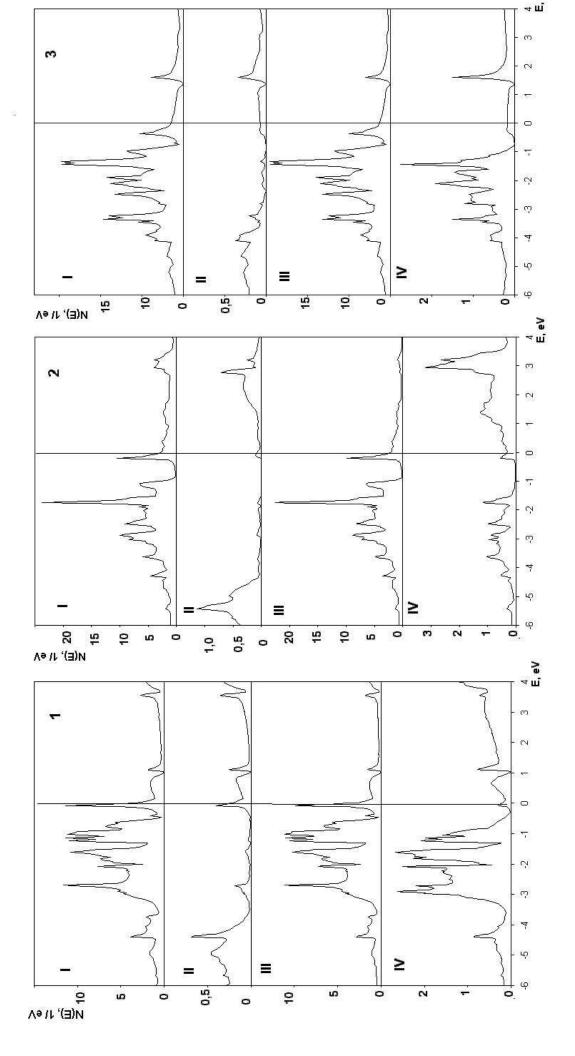
Fig.1. Energy bands 1 - MgCNi₃, 2 - InBNi₃, 3 - ScBNi₃, 4 - MgCCu₃.

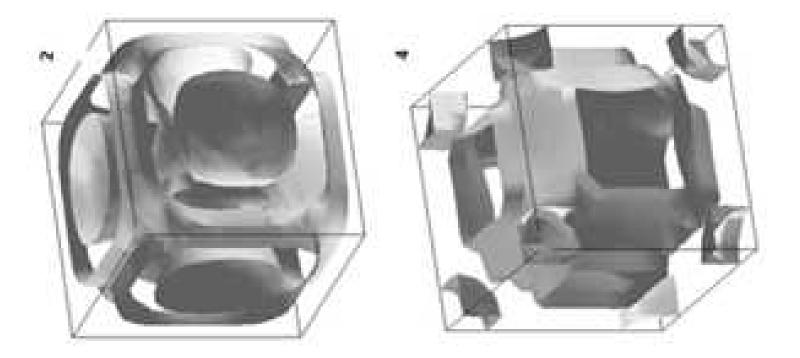
Fig.2. Density of state 1 - MgCNi₃, 2 - ScBNi₃, 3 - InBNi₃ : I - Total DOS, II - atoms B,C DOS, III - atom Ni DOS, IV - atom Mg, Sc, In DOS

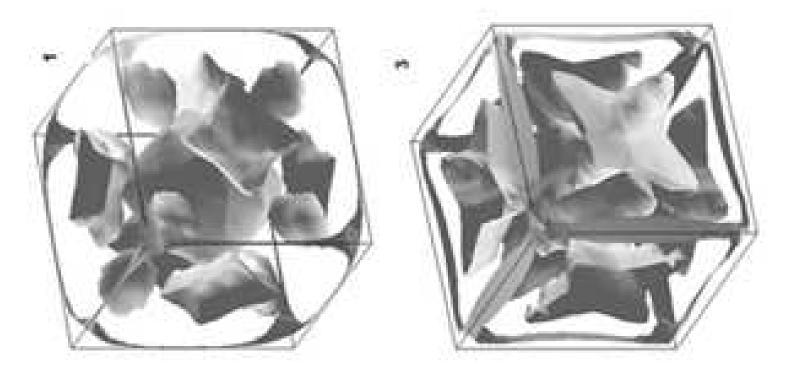
Fig.3. Fermi surfaces for: 1- MgCNi₃, 2 - InBNi₃, 3 - ScBNi₃, 4 - MgCCu₃.


Fig.4. Charge densities in 1- MgCNi₃ and 2 - ScBNi₃ in $1/eV^3$.











| | | | | | z | N _I (E _F) | | | |
|--------------------|--------------------|------|------|------|------|----------------------------------|------|--------|----------|
| MXM' ₃ | N(E _F) | Ms | Мр | Md | Xs | дX | M s | M D | , р М |
| MgCNi ₃ | 4,57 | 0,00 | 0,12 | 0,02 | 0,01 | 0,23 | 0,07 | 0,09 | 4,04 |
| MgENi ₃ | 2,38 | 0,04 | 0,04 | 0,04 | 0,02 | 00'0 | 0,02 | 0,06 | 2,16 |
| MgCCo ₃ | 2,41 | 0,01 | 0,01 | 0,03 | 00'0 | 0,01 | 00'0 | 0,01 | 2,33 |
| MgCCu ₃ | 0,38 | 0,04 | 0,06 | 0,03 | 00'0 | 0,03 | 0,02 | 0,04 | 0,17 |
| ScBNi ₃ | 2,59 | 0,00 | 0,11 | 0,20 | 00'0 | 0,11 | 0,05 | 60'0 | 2.03 |
| InBNi ₃ | 1,47 | 0,01 | 0,06 | 0,01 | 0,01 | 0,08 | 0,02 | 0,05 | 1,24 |

Table 1. Total and orbital DOS at the level (N(E_), N (E_), 1/eV) for MgCNi_ets