M onitoring Single Scattering Events in Single Quantum Dots

U lrich Hohenester

Istituto N azionale per la Fisica della M ateria (INFM) and D ipartimento di Fisica U niversita di M odena e Reggio Em ilia, V ia C am pi 213/A, 41100 M odena, Italy (M arch 22, 2022)

The quantum -jum p approach is used for a theoretical description of resonance lum inescence from a single sem iconductor quantum dot in contact with its solid-state environment. For continuous excitation of the single-exciton groundstate the lum inescence exhibits bright periods, where photons are spontaneously emitted from the exciton decay, which are interrupted by dark periods when one electron or hole su ers a spin ip. It is shown that continuously monitored resonance lum inescence provides a very sensitive measure of such rare single scattering events in quantum dots.

72.10 D i,03.65 B z,71.35 C c,85.30 V w

Sem iconductor quantum dots (QDs) consist of a sm all island of lower-bandgap material embedded in a solidstate matrix of higher-bandgap material [1]. Proper choice of the material and dot parameters thus can give rise to con nement of a few carrier states within this lower-bandgap region. Because of the resulting discrete atom ic-like density-of-states, sem iconductor QDs have been referred to as arti cial atom s. W hen optical experim ents are perform ed on large QD ensem bles, all the available samples still su er from the e ects of inhom ogeneity and dispersion in dot size. A major advancement in the eld has come from dierent types of local optical experiments, that allow the investigation of individual QDs: Extremely narrow linewidths have been reported from single-dot spectroscopy [2], and st tim e-resolved m easurem ents indicate carrier lifetim es a few orders of m agnitude larger than typically observed in sem iconductors of higher dim ension [3].

Theoretically the system dot interacting with environment is conveniently described within a density-matrix description [4]. Adopting the approximation of Ferm i's golden rule, at each instant of time the dot system is then com pletely determ ined by its density matrix (with the diagonaland o -diagonalelem ents providing inform ation about state occupation and coherence, respectively), and environm ent interactions are accounted for by instantaneous scattering events. Because of its statistical nature, the elements of have to be interpreted either as the ensem ble average over a large num ber of identical dots, or, for ergodic system s, as the average over a su ciently long m easurem ent time. Apparently, when perform ing timeresolved m easurem ents on single dots the situation is substantially di erent. Thus, the most interesting questions arise: Does the interpretation of optical experiments of single dots require theoretical concepts beyond the usual density-matrix description for the carrier dynamics in sem iconductor nanostructures [4], and can tim e-resolved single-dot m easurem ents provide additional inform ation as opposed to ensem ble-dot m easurem ents?

A swe will show in the following, the answer to both questions is: Yes. It is worth noting that related questions rst arose almost a decade ago, when it became possible to store single ions in a Paultrap and to continuously monitor their resonance uorescence (see Ref. [5] for a review). In the sem inal work of D alibard et al. [6], the authors showed for a V-scheme, where the groundstate 0 of an atom is coupled to a short-lived state 1 and to a metastable state 2, that the uorescence of the laserdriven system exhibits long dark periods, associated to the excitation of the extrem ely weak 0 2 transition, which are followed by bright periods with m any photon em issions from the decay of the short-lived state 1.

In this paper, we propose to use continuous laser excitation and continuous monitoring of lum inescence for the observation of single spin- ip processes in sem iconductor Q D s. C ontrary to the proposal of D alibard et al., within our scheme the rare scattering events originate from the coupling of the Q D carriers to the elementary excitations of their solid-state environment. Thus, the dot serves as a sensor of its environment, which makes possible the observation of the otherwise alm ost inaccessible rare scattering events. Besides the most challenging prospect of measuring single scatterings in solid state [7], the long-lived spin excitations in Q D s have recently attracted strong interest [8{10}] because of their potential utilization for quantum -information processing [11,12].

Figure 1 sketches the proposed scheme: A single QD is located inside an ideal broadband counter with unit e ciency and coverage of all angles [13] (grey circle). Initially, all valence-band states of the dot are occupied and all conduction-band states are empty. W hen the pump laser ! p is turned on, an electron is prom oted from the valence to the conduction band, where the photogenerated electron and hole (i.e., the m issing valence-band electron) have opposite spin orientations. Because of the coherence of the driving laser the system starts do undergo Rabitype oscillations, i.e., the electron is transferred back and forth between the valence and conduction band. These oscillations are interrupted by spontaneous em issions of photons from the decay of electron-hole (exciton) states X $_{\rm o:b}$, where, after detection of % f(x) = 0 , the system is reset back to the vacuum state, and the Rabi-type oscillations start

again. After som e time, however, due to environment coupling the spin of either the electron or hole is ipped in Fig. 1); since each QD state can be occupied (see at most by two carriers with opposite spin orientations, after such a spin ip the system becomes optically inactive (i.e., no further electron-hole pair can be excited by the pump laser). This can be also inferred from Fig. 2 (a) which shows results of a simulation of resonance lum inescence from a single QD (for details see further below): A fler turning on the pump pulse at time t = 0, photons are emitted by spontaneous decay of X $_{{}_{\rm o},{}_{\rm D}}$ and are detected as single photon counts. These bright periods are then interrupted by dark periods with zero photon count, which indicate the occurrence of a spin ip process. It nally requires a second spin ip to bring back the system to the bright sector, and to turn on lum inescence again.

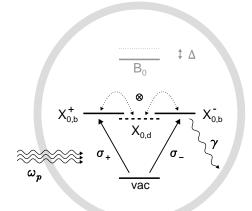


FIG.1. Schem atic illustration of the proposed experim ental setup, where a single QD is surrounded by a 4 photon detector (with unit e ciency) which detects all spontaneously emitted photons . The linearly polarized pump pulse (! p) couples the vacuum state to the optically allow ed groundstate excitons X _{o;b}; B_o denotes the biexciton groundstate, whose energy is by an amount of smaller than 2E $_{X_{o;b}}$ due to correlation e ects. Spin- ip processes (indicated by) couple the optically allow ed states X _{o;b} with the optically forbidden X _{o;d} ones, which, because of the electron-hole exchange interaction, have a slightly smaller energy.

The theoretical fram ework accounting for the coherent laser excitation and the detection of single photon emissions is conveniently provided by the quantum -jum p approach [5]. Here, the central idea is that the broadband photon counting can be approximately described by a series of repeated gedanken m easurements at times $t_n = n + t (n = 0;1;2;:::)$ [14], where as observable the projector on the photon vacuum $P_0 = j0$ il_{dot}h0 j indicates whether a photon has been emitted or not. If at time t_0 the system is described by the density matrix o, the density matrix at time t_n provided that no photons have been emitted in the interval $[t_0;t_n)$ is given by [5,14]:

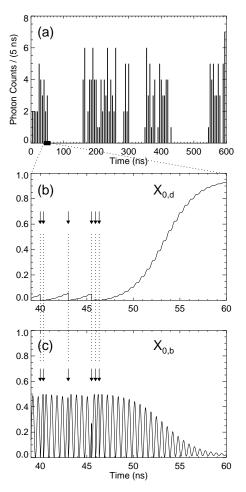


FIG.2. Results of our M onte-C arb simulations for resonance luminescence from a single QD: (a) histogram of photon emission (with bin width of of 5 ns); (b,c) trajectory of $_{xx}^{(0)}$ =tr() for x = X $_{0;d}$, X $_{0;b}$. The arrows indicate times of photon detection. P rototypical dot and laser parameters of = 2 m eV and $_{p}$ = 10 eV are used. For the energy splitting between X $_{0;b}$ and X $_{0;d}$ we assume T, thus obtaining the same scattering rates for X $_{0;b}$! X $_{0;d}$ and X $_{0;d}$; we use (2 s) 1 = 50 ns and (2) 1 = 0.86 ns for the radiative decay, which corresponds to the bulk-G aA s value.

where U (t_n;t_{n 1}) is the time evolution operator from t_{n 1} to t_n, and the superscript on ⁽⁰⁾ indicates the requirement of no-photon emission. The quantity P₀(t) = tr($\binom{(0)}{t}$) then gives the probability that, starting at time t_o with _o, no photons are emitted up to time t; apparently, P₀(t) is a monotonically decreasing function since the probability of photon emission will increase with time. If

nally at time $\frac{1}{2}$ a photon is detected, we know that the system has changed to the one-photon subspace ⁽¹⁾ (we assume that t is short enough and only one photon is em itted per interval). W hat the photon detector does,

how ever, is to absorb the photon and to reset the density m atrix to [14]:

j) itr
$$(P_1U(t_n;t_n _1)_{t_n _1}^{(0)}U^{Y}(t_n;t_n _1)P_1)h)$$
 j=tr();
(2)

with $P_1 = 1$ P_0 , and the denom inator ensures that tr() = 1 after detection of .

In this work we apply the above scheme to the resonance luminescence of exciton states in a single QD. Quite generally, the driving laser can not only excite single excitons but also multi-exciton states (e.g., biexcitons). Thus, we use x to denote generic multi-exciton states, with $N_x = 0;1;2;:::$ the number of electron-hole pairs; the corresponding dot H am iltonian is of the form

 $_{x} E_{x}$ jxihx j with E_{x} the multi-exciton energies. The coupling to the pump laser with electric eld E_{c} (t) = E_p cos(!_pt) is described within the usual rotating-wave $\frac{1}{2}$;xx⁰ p (e^{i! p t}P_{x⁰x} + and dipole approximations, e ^{i! pt}P_{xx⁰})jx⁰ihxj where: = 1 denotes left- and right-hand circular polarization, respectively (we assume that, as in most sem iconductors, electron-hole pairs with given spin orientation can be selectively created by circular polarized light); $_{p} = _{o}E_{p}$ is the Rabi frequency with o the dipole element of the bulk sem iconductor; $P_{x^0x} = dr hx^0 j_h$; (r) e; (r) jxi, with e; $\binom{y}{h}$) creating an electron (hole) with spin orientation . The spontaneous radiative decay of dot states is accounted for by the Ham iltonian $_{k}$ $_{xx^{0}}$ ig $_{k}$ $(a_{k}^{y} P_{x^{0}x}$ $a_k P_{xx^0}$ jx^0 in xj where $g_k = (2 !_k)^{\frac{1}{2}}$, a_k^y creates a photon with wavevector k and circular polarization , and $!_k = ck = n$ is the photon energy (with c the speed of light and n the sem iconductor refraction index).

Spin- ip scatterings in III-V sem iconductors are conveniently described as a two-step process [10,16]: First, spin-orbit coupling introduces a small mixing of electron (hole) states with di erent spin orientations; second, environm ent coupling (e.g., to phonons) m ediates transitions between states with di erent spin orientations. W hile in sem iconductors of higher dimensionality all di erent types of elastic and quasi-elastic scatterings contribute to such spin- ip processes [16,17], in sem iconductor QD s severe phase-space restrictions lead to a strong suppression, and rst experimental results indicate extrem ely long spin coherence tim es [8,9]. A s a genuine model accounting for spin ips in QDs we consider, within the spirit of Ref. [11], a Caldeira-Leggett-type model where a set of harm onic oscillators (assumed to be in therm algorithm) is coupled linearly to the system $P_{\overline{a}}$ $_{j}g_{j}^{s}S (g+b_{j}^{Y}) = 2;$ here b_{j} are bosonic tem spinsby operators whose free motion is governed by $\frac{1}{2} \begin{bmatrix} s \\ j \end{bmatrix} b_j^y$ by and g_i^s is the coupling constant to the carriers in the dot.

Next, we assume that the time interval t of successive gedanken experiments is short as compared to the time evolution of multi-exciton states due to the driving pump

laser, but long as compared to $!_p^{-1}$; thus, in the evaluation of U of Eq. (1) we perform the M arkov and adiabatic approximations. Using the interaction representation according to $x = x_x i x i k x_y (w ith x = E_x N_x = \frac{1}{p})$, we then nd w ithin second order perturbation theory for the time evolution of the conditional density matrix ⁽⁰⁾ [14,18]:

$$\underline{}^{(0)} = i(h_{o} \ {}^{(0)} \ {}^{(0)}h_{o}^{y}) + J^{s} \ {}^{(0)}; \qquad (3)$$

with $\frac{(0)}{t_n}$ $(t_n^{(0)}, t_n^{(0)}) = t$, the e ective H am iltonian $(h_0)_{xx^0} = xx^0, x = \frac{1}{2}$ $p(\mathbb{P}_{xx^0} + \mathbb{P}_{x^0x})$ $i(xx^0 + \frac{s}{xx^0})$, where i^s are out-scattering contributions due to photon and spin interactions, and $\int^s accounts$ for spin- ip induced in-scatterings [19] (note that because of our restriction to the zero-photon subspace there are no corresponding in-scatterings due to photon decay). Finally, whenever a photon is detected the density matrix is reset to $(0) + \int^{0} \frac{(0)}{tr}$, with the reset matrix $\int^{s} 19$].

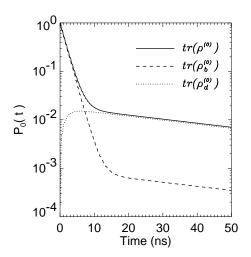


FIG.3. Time-dependent probability P_0 (t) of no-photon emission for a coherently driven system which is in the groundstate at time 0 (same parameters as in Fig. 2). The solid line corresponds to tr(⁽⁰⁾), whereas the dotted and dashed lines show the contributions of hX_{o;d}j⁽⁰⁾ $X_{o;d}$ i and rem ainder.

In our calculations we use prototypical dot parameters, which correspond to the model structure presented in Ref. [15] (see gure caption 2), and for the pump laser we assume linear polarization (i.e., $E_p^+ = E_p$) and photon energy !_p tuned to the groundstate exciton energy (see Fig. 1). Because excited single-exciton states are energetically separated from $E_{X_{o,b}}$ by the order of the connement energy (10{50 m eV} for most dots [1]), for moderate R abi frequencies they do not couple to the driving laser and are therefore neglected in our analysis. As the only multi-exciton states again energetically well separated). In Ref. [8] spin dephasing times $_{s}$ 3 ns have

been reported, which, how ever, have been dom inated by inhom ogeneous broadening. Thus, as a representative value within a single dot we here assume a value of 50 ns. Sm aller values of s would not change the qualitative behavior of our results, as long as they would be significantly longer than the radiative lifetime 1 ns. Fig. 3 shows the probability P_0 (t) that up to time t no photon has been em itted. At tim es below 10 ns the tim e evolution is governed by the optical decay of the laser-excited exciton states X och; with increasing time, however, the probability of a spin- ip process increases and becomes dom inant at later tim es. Because spin-forbidden transitions do not couple to the light, in this regime P_0 (t) decreases only very slow ly and the decay is determ ined by additional spin- ip processes bringing back the system to the bright sector. We used these results to perform M onte-C arlo simulations of resonance lum inescence from a single QD (Fig. 2) [5]: Attimet, we start with a density matrix o; the time of the next-photon emission is then determined by use of a random number r 2 [0;1) from $r = 1 P_0$ (t) (in the num erical solution of Eq. (3) we neglect the time discretization t); nally, after a photon count the density matrix is set back to $\hat{J}^{(0)} = tr()$, and the simulation starts again. Fig. 2 (c) shows a single history of the occupation of X o:: Rabi-type oscillations are interrupted by sudden jum ps (arrow s), associated to the detection of emitted photons; correspondingly, the dark-exciton contributions (Fig. 2 (b)) slow ly increase in time, and are reset back to zero after photon detection (note the beginning of a dark period at later times in Figs. 2 (b,c)). Finally, Fig. 2 (a) shows the histogram of em itted photons: One clearly observes bright and dark sectors, whose lengths are determ ined by s. Experim ental observation of single spin ips requires coherent excitation of single QDs and e cent continuous broadband counting of photons on a tim escale of nanoseconds.

I am grateful to E lisa M olinari and Luis V ina for a careful reading of the m anuscript and form ost stim ulating discussions. This work was supported in part by the EU under the TMR Network "U ltrafast" and the IST Project SQ ID, and by INFM through grant PRA-SSQ I.

E-m ail: hohenester@ unim o.it;

Perm anent address: Institut fur Theoretische Physik, Karl{Franzens{Universitat Graz, Universitatsplatz 5, 8010 Graz, Austria

 [1] L. Jacak, P. Hawrylak, and A. Wojs, Quantum Dots (Springer, Berlin, 1998); D. Bimberg, M. Grundmann, and N. Ledentsov, Quantum Dot Heterostructures (John Wiley, New York, 1998).

- [2] For a review see: A.Zrenner, J.Chem. Phys. 112, 7790 (2000).
- [3] N.H.Bonadeo, J.Erland, D.Gammon, D.S.Katzer, D. Park, and D.G.Steel, Science 282, 1473 (1998).
- [4] F.Rossi, Sem icond.Sci.Technol.13, 147 (1998); V.M. Axt and S.M ukam el, Rev.M od.Phys.70, 145 (1998); J.Shah, Ultrafast Spectroscopy of Sem iconductors and Sem iconductor N anostructures (Springer, Berlin, 1996); M.O.Scully and M.S.Zubairy, Quantum Optics (Cambridge University Press, Cambridge, UK., 1997).
- [5] M.B.Plenio and P.L.Knight, Rev.M od.Phys.70, 101 (1998).
- [6] J.Dalibard, Y.Castin, and K.M Imer, Phys. Rev. Lett. 68, 580 (1992).
- [7] A nother striking example of single scatterings in sem iconductor QDs is provided by the random -telegraph noise in photolum inescence due to electric-eld uctuations; for a sem iclassical analysis see: Al.L.E fros and M.Rosen, Phys.Rev.Lett. 78, 1110 (1997).
- [8] J.A.Gupta, D.D.Awschalom, X.A.Peng, and A.P. A livisatos, Phys. Rev. B 59, R10241 (1999); Phys. Rev. B 60, 8394 (1999).
- [9] H. Kamada, H. Gotoh, H. Ando, J. Temmyo, and T. Tamamura, Phys. Rev. B 60, 5791 (1999).
- [10] A.V.Khaettskii and Y.V.Nazarov, Phys. Rev.B 61, 12 639 (2000).
- [11] D. Loss and D. P. D iV incenzo, Phys. Rev. A 57, 120 (1998).
- [12] A. Im am oglu, D. D. Aw schalom, G. Burkard, D. P. D i-V incenzo, D. Loss, M. Sherw in, and A. Sm all, Phys. Rev. Lett. 83, 4204 (1999).
- [13] Experim entally, it is certainly in possible to achieve com plete 4 -coverage. However, as discussed in Ref. [5], sm aller detector e ciency does not cause changes of the qualitative behavior.
- [14] G.C.Hegerfeldt, Phys.Rev.A 47, 449 (1993).
- [15] F. Troiani, U. Hohenester, and E. Molinari, Phys. Rev. B 62, R 2263 (2000).
- [16] M.Z.Maialle, A. de Andrada e Silva, and L.J.Sham, Phys. Rev. B 47, 15 776 (1993).
- [17] M. Potem ski et al., Solid State Commun. 110, 163 (1999).
- [18] U.Hohenester, to be published.
- [19] M ore speci cally, we obtain:

x

$$P_{0x} = P_{xx} (!_{xx}) P_{xx} P_{xx}$$
(4a)

$${}^{s}_{x^{0}x} = {}^{s}_{p} {}^{x}_{x} {}^{t} (!_{xx}) S_{xx^{0}} S_{xx}$$
(4b)

$$J_{xx^{0};xx^{0}} = \begin{bmatrix} ((!_{xx}) + (!_{x^{0}x^{0}}))P_{xx}P_{x^{0}x^{0}} & (4c) \\ P_{x^{0};x^{0}} & P_{x^{0};x^{0}} & (4c) \end{bmatrix}$$

$$J_{xx^{0};xx^{0}}^{s} = \left(\begin{array}{c} s \\ T \end{array} \left(\begin{array}{c} s \\ T \end{array} \left(\begin{array}{c} s \\ xx \end{array} \right) + \begin{array}{c} s \\ T \end{array} \left(\begin{array}{c} s \\ x^{0}x^{0} \end{array} \right) \right) S_{xx} S_{x^{0}x^{0}}; \quad (4d)$$

with the spectral distribution function (!) = , $(g,)^2$ (! !,) (= ;s and ` = k;j), and the them ally broadened function $_T$ (!) = (!) (n (!) + 1) (!) + (!)n(!) (!), where n (!) is the Bose-E instein distribution at temperature T.Finally, $S_{x^0x} = hx^0\beta$ jxi is the overlap between states x and x^0 when one electron or hole ips spin.