Superconducting crossed correlations in ferrom agnets: im plications for therm odynam ics and quantum transport

R.Melin

Centre de Recherches sur les Tres Basses Tem peratures (CRTBT) CNRS, BP 166 X, 38042 G renoble Cedex, France

and

Laboratoire de Physique, E cole Norm ale Superieure de Lyon 46 A llee d'Italie, 69364 Lyon C edex 07, France (A pril 14, 2024)

It is dem onstrated that non local C ooper pairs can propagate in ferrom agnetic electrodes having an opposite spin orientation. In the presence of such crossed correlations, the superconducting gap is found to depend explicitly on the relative orientation of the ferrom agnetic electrodes. Non local C ooper pairs can in principle be probed with dc-transport. W ith two ferrom agnetic electrodes, we propose a \quantum switch" that can be used to detect correlated pairs of electrons. W ith three or m ore ferrom agnetic electrodes, the C ooper pair-like state is a linear superposition of C ooper pairs which could be detected in dc-transport. The e ect also induces an enhancem ent of the ferrom agnetic proximity e ect on the basis of crossed superconducting correlations propagating along dom ain walls.

PACS numbers: 74.50.+r, 03.67.-a, 74.80Fp

Ferrom agnetism and superconductivity are antagonist correlated states of m atter. In ferrom agnetism, one spin population is favored because of spin symmetry breaking, while in s-wave superconductivity, electrons with an opposite spin are bound into Cooper pairs because of the attractive electron-electron interaction. It has been a long standing problem to determ ine to what extend these two orders can coexist in the same system . As rst proposed 40 years ago by Anderson and Suhl, the coexistence is possible if the ferrom agnet acquires a cryptom agnetic [1], or cryptom agnetic-like [2] dom ain structure. On the other hand, in superconductor / ferrom agnet heterostructures, a Cooper pair penetrating into a single dom ain ferrom agnet acquires a nite kinetic energy due to the coupling to the exchange eld. This results in a spatial oscillation of the induced superconducting order parameter [3{6], giving rise to the so-called -state, which has been probed recently in two experiments [7,8]. In this Letter, we consider Cooper pair penetration in a multidom ain ferrom agnet. It has been already shown theoretically that crossed Andreev re ections can arise in a heterostructure in which two ferrom agnets with an opposite spin orientation are connected to a superconductor [9]. Such Andreev re ections do not exist when a single dom ain ferrom agnet is in contact with a superconductor [10{12]. We dem onstrate here that quasi long range superconducting correlations can propagate in two m agnetic domains with an opposite magnetization. These correlations correspond to non local C ooper pair-like objects in which the spin-up (down) electron propagates in a spin-up (down) ferrom agnetic dom ain.

This implies several consequences that may be tested in future experiments. First, considering the problem from the point of view of a superconductor order parameter coupled to a ferrom agnetic environment, we show that the transition temperature of the superconductor depends explicitly on the relative spin orientations of the electrodes. The superconducting gap is sm aller when the electrodes are m isoriented.

The second implication of the model is that ferromagnetic domain walls can propagate superconducting crossed correlations, in which the two electrons making a Cooper pair reside in neighboring magnetic domains. This may apply to explain the enhancement of the proximity e ect observed in ferromagnet / superconductor heterostructures [13{16].

The third in plication of them odel is related to the production and m easurem ent of linear superpositions of non local Cooper pairs. It was stressed by Einstein, Podolsky and Rosen (EPR) in 1935 [17] that non locality was a deep feature of quantum mechanics. Non locality [18] has been probed experim entally with photons [19,20]. Condensed m atter system sprovidem aybe the opportunity to fabricate entangled states with electrons, being m assive particles, and to fabricate quantum bits, which would be the building blocks of a quantum computer [21{24]. Two proposals have been m ade recently: one is based on tunneling in a double quantum dot [25], and the other is based on noise correlations of Cooper pairs em itted in a beam splitter [26]. We show that superconducting crossed correlations in ferrom agnets provide a possibility to manipulate linear superpositions of Cooper pairs. W ith two ferrom agnetic electrodes, we propose a \quantum switch" device that can be used to detect correlated pairs of electrons. Linear superpositions can be obtained with three or more ferrom agnetic electrodes, and can be probed in a dc-transport.

Let us now consider a microscopic model in which a superconductor is connected to external electrodes. The superconductor is represented by the single site effective N am bu G reen's function [27] $g^{R} \frac{\lambda}{p} \frac{(!)}{2} = \frac{g}{2} (!)^{A} \frac{(!)^{R}}{p} \frac{(!)^{R}}{2} \frac{(!)^{R}}{p} \frac{(!)^{R}}{2} \frac{g}{2} (!)^{R}$, and f (!) = $\frac{1}{N} = \frac{1}{2} \frac{(!)^{R}}{2}$, and where N, having the dimension of an inverse energy, is the normal state density of states, \hat{I} is the 2 2 identity matrix, and A a Paulim atrix. We assume that N ferrom agnetic electrodes are in contact with the superconductor (see Fig. 1 (a)), with a hopping H am iltonian W = $\frac{1}{N} \frac{N}{k=1} t_{x;k} c^{+}_{k} c_{x} + c^{+}_{x} c_{k}$. The electrode k having a spin polarization $P_{k} = (k; m + k; \#) = (k; m + k; \#)$ is represented by the G reen's function $\hat{g}_{k}^{A,R} = i - k; m (\hat{I} + f^{A}) = 2 + k; \# (\hat{I} - f^{A}) = 2$. We use a perturbation theory in the tunnel am plitude W, which we sum up to in nite order [27,28]. The D yson equation takes the form

where $\hat{t}_{k,x}$ is the Nambu representation of the tunnel matrix element: $\hat{t}_{k,x} = t_{k,x}^{A^2}$. The relevant parameters appear to be the spectral linewidth associated to spin-electrons: $= \sum_{k=1}^{N} k_i$, with $k_i = (t_{k,x})^2 k_i$. Solving Eq.1 leads to

$$\hat{G}_{x,x}^{A} = \frac{1}{D} {}^{n} g \hat{I} + f^{x}$$

$$+ i (f^{2} g^{2}) \frac{\#}{2} \hat{I} + {}^{x} + \frac{\#}{2} \hat{I} {}^{x} ;$$
(2)

with D = 1 ig("+ ")+ 2 (f² g²)" ". To calculate the superconducting order parameter, we need to solve the D yson-K eldysh equation $\hat{G}^{+} = (\hat{I} + \hat{G}^{R} \ \hat{W})$) \hat{g}^{+} ($\hat{I} + \hat{W} \ \hat{G}^{A}$), where the convolution includes a sum over the labels x and $_{k}$. Noting X = (1 ig)=D, Y = if =D, and using Eq.2, we obtain the exact expression of the N am bu component of the K eldysh G reen's function:

$$G_{x,x}^{+} = 2i n_{F} (!)$$

$$g X_{*} \overline{Y}_{*} + Y_{*} \overline{X}_{*} + f X_{*} \overline{X}_{*} + Y_{*} \overline{Y}_{*} + \frac{1}{2} \overline{Y}^{*} X_{*}^{*} 1 + \frac{1}{2} \overline{Y}^{*} \overline{X}_{*}^{*} 1 + \frac{1}{2} \overline{Y}^{*} \overline{X}_{*}^{*} 1 ;$$

$$(3)$$

where n_F (!) is the Ferm i distribution, and we used the notation $^{\circ} = {}_{g}\hat{1} + {}_{f}\hat{}^{x} = Im [g^{\hat{A}}] = .$ The superconducting gap is obtained by imposing the self-consistent equation $= U {}_{1} d! = (2i) [G^{+} (!)]_{2,1}$ [29], with U the m icroscopic attractive interaction. The dom inant contribution arises from the large-j! jbehavior and we obtain a BCS-type relation:

= D exp
$$\frac{1}{NU}$$
 (1 + N ") (1 + N #); (4)

with D the bandwidth of the superconductor. As an example, we consider a coupling to two ferrom agnets.

W ith a parallel alignment of the magnetization in the electrodes, we have " = 2 and $_{\#}$ = 0. W ith an antiparallel alignment, we have " = $_{\#}$ = . The ratio of the two gaps is found to be

$$\frac{AP}{P} = \exp \left(\frac{2N}{U}\right)^2 ; \qquad (5)$$

which shows that the spin polarized environment generates a reduction of the superconducting gap that depends explicitly on the spin orientation of the environment. The transition temperature of the superconductor is larger if the electrodes are in an antiparallel alignment. This behavior should be contrasted with anotherm odel proposed recently [30].

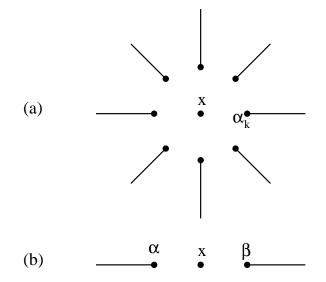


FIG.1. Schem atic representation of the models. In (a): the model with a coupling of the superconducting site x to N ferrom agnetic electrodes. In (b), the model with a coupling to two ferrom agnetic electrodes.

As we show now, the gap variation Eq. 5 is due to the possibility that superconducting pairs can delocalize in the ferrom agnetic electrodes having an opposite spin orientation. Let us consider the problem with two electrodes only. The two electrodes are labeled by the G reek indices $_1 =$ and $_2 =$. We use Eq. 3 to calculate exactly the crossed K eldysh G reen's functions:

with $G_{x,x}^+$ = $G_{x,x}^+$ given by Eq. 3. The density of states prefactors in Eqs. 6, 7 appear to be a direct consequence of the Pauli exclusion principle. To show this, we consider Eqs. 6, 7 in the lim it of fully polarized ferromagnets. In the parallel alignment ($_{i''}$ = $_{i''}$ = 1, $_{;\#} = _{;\#} = 0$, all pair correlations are vanishing: $hc^{+}_{;\mu}c^{+}_{;\#}i = hc_{;\#}c_{;\#}i = 0$. This is fully expected because one cannot add or destroy a spin-down electron in the presence of a spin-up band only. For the same reason, one has $hc^{+}_{;\pi}c^{+}_{;\#}i = 0$ in the antiparallel alignment ($_{;\pi} = _{;\#} = 1$, $_{;\#} = _{;\pi} = 0$). The remaining non vanishing crossed correlations are hc $_{;\#}c_{;\pi}i$ i and $hc^{+}_{;\#}c^{+}_{;\pi}i$. This shows the possibility to generate superconducting crossed correlations in two ferrom agnets with an opposite m agnetization. To characterize the propagation of crossed correlations, we calculate the G orkov function $\hat{G}^{+}_{i;j}$, with i and j two sites in the ferrom agnetic electrodes and such that $x_i = x_j$. A ssum ing that the ferrom agnetic electrodes behave like a three dim ensionalm etal, we nd

$$\hat{G}_{i;j}^{+} \stackrel{i}{}_{1;2} \frac{1}{j_{x_{i}j}}^{2} tt ; ; ; ; ; \hat{G}_{x,x_{i}}^{+} \hat{G}_{x,x_{i}}^{+} :$$

By comparison, there is a density of states prefactor ;";" ;# in the local superconducting correlation in electrode . As a consequence, in strongly spin polarized ferrom agnets, superconducting crossed correlations can propagate while ordinary superconducting correlations cannot propagate. It is well known that there is an oscillating induced order parameter associated to C ooper pair penetration in partially spin polarized ferrom agnets [2{6]. There are no such oscillations in the case of crossed correlations because C ooper pairs do not acquire a center of massmom entum when entering the ferrom agnetic electrodes.

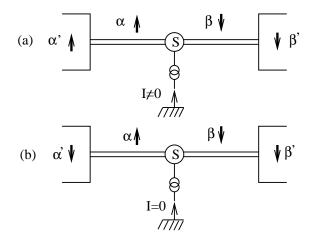


FIG.2. Schem atic representation of the quantum switch to probe correlated pairs of electrons. A current source is connected to the superconductor. In (a), there is a nite current owing. In (b), there is no current owing.

The model can be considered from the point of view of propagation of cross-correlated C ooper pairs along domain walls in a multi dom ain ferrom agnet. Such crossed correlations can generate an enhancement of the ferromagnetic superconducting proximity e ect, which is not against recent experiments in ferrom agnet / superconductor heterostructures [13{15]. A nother proposal based on spin accumulation has been made recently [16], but appears to be incompatible with some experiments [14]. Our scenario and the spin accumulation picture both contribute to the same e ect, but in a dierent situation: crossed correlations can propagate only in multidom ain ferrom agnets, while the spin accumulation mechanism is valid even with single dom ain ferrom agnets.

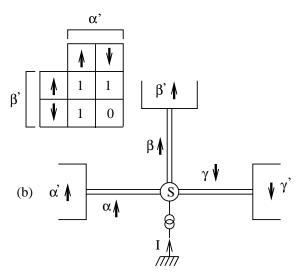


FIG.3. Schem atic representation of the three-term inal device used to probe linear superposition of C ooper pairs. The insert shows the presence/absence of a current owing into the superconductor as a function of the spin orientation in the ferrom agnetic reservoirs.

Now we show that superconducting crossed correlations can be used to produce correlated pairs of electrons. Let us consider two ferrom agnets and in contact with a superconductor. The cross-correlated degrees of freedom are represented by the Cooper pair-like wave function j i = $u_0 + v_0 c^+_{:*} c^+_{:*}$ jDi, with u_0 and v_0 the BCS coherence factors. Let us consider two additional ferromagnetic electrodes ⁰ and ⁰ having a spin orientation • and • connected to the electrodes and (æ Fig. 2). The electrodes 0 and 0 are considered to be reservoirs in which all inelastic processes take place. For the sake of obtaining the basic physics of such system s, we restrict ourselves to fully polarized ferrom agnets and high transparency contacts [31]. If $\circ = ", \circ = #$, the correlated pair can be transmitted into the reservoirs ⁰ and ⁰ and a nite current is owing into the superconductor (see Fig. 2 (a)). If $\circ =$ $\circ = #$, the spin-up electron making the correlated state is backscattered at the interface with the spin-down ferrom agnet 0 . Com ing back onto the superconductor interface it undergoes a crossed Andreev re ection [9] in which a Cooper is form ed in the superconductor and a spin-down hole is transferred into electrode . The whole process does not carry electrical charge: there is no current transm itted into the superconductor (see Fig. 2 (b)). The \quantum sw itch" device on Fig. 2 can therefore be used to produce and detect correlated pairs of electrons with dc-transport.

Now we discuss the production of linear superpositions in a three-term inal device (see Fig. 3). The three ferrom agnetic electrodes are labeled by the indices $_1 = , _2 =$ and $_3 = .$ With fully polarized ferrom agnets having a spin orientation = = ", = #, the exact form of the crossed-correlations is given by $\hat{G}^+_{(); 1/2} = {}^2t_{()}t_{n+1} + \hat{G}^+_{n+1}$. This means that C ooper pairs can delocalize over several electrodes. The corresponding wave function is a linear superposition of C ooper pairs j i = $u_0 + v_0c^+; c^+; j$ j) i + h

 $u_0 + v_0 c^+_{,*} c^+_{,*}$ fli. The coe cients and are such that the Cooper pair wave function contains the same pair correlations as the Gorkov function: $hc^{+}; c^{+} i = hc^{+}; c^{+}; i = e^{-} = t = t, \text{ from what we}$ deduce () = t() = $t^2 + t^2 + 2u_0^2 t t$. As a direct consequence of the linear superposition, the current owing into the superconductor is vanishing if 0 = $\circ = #$ and nite in the three other spin orientations (see Fig. 3). Now the linear superposition associated to the electrodes magnetization $h^{=}$ "; = $j i = {}^{0} u_{0} + v_{0}c^{\dagger}; c^{\dagger}; \frac{1}{2} ji + {}^{0} u_{0} + v_{0}c^{\dagger}; c^{\dagger}; \frac{1}{2} ji,$ with ${}^{0}() = t_{()} = \frac{1}{2} t^{2} + t^{2} + 2u_{0}^{2}tt$. The current owing into the superconductor is vanishing in the two spin orientations $\circ = #, \circ = "; #$ and nite otherwise. Therefore, a dc-current m easurem ent can m ake the distinction between the linear superpositions associated to = ", the spin orientations = # and = ", = = = #.

To conclude, we have shown that quasi long range superconducting crossed correlations can propagate in ferrom agnets having an opposite spin orientation. The superconducting crossed correlations are much stronger than the local ones. Such crossed correlations can propagate along ferrom agnetic dom ain walls, and contribute to an enhancem ent of the ferrom agnetic proxim ity e ect, which m ay apply to recent experim ents [13{15]. The superconducting gap depends explicitly on the spin orientation of the ferrom agnetic electrodes, which could be used as an experim ental probe of superconducting crossed correlations. We have shown that crossed correlations can be used to produce correlated pairs of electrons and linear superpositions of correlated pairs. Such states can in principle be detected with dc-transport. The microscopic calculation of the current will be the subject of a future work.

The author adknow ledges unvaluable discussions with P.D egiovanni, D.Feinberg and M.G iroud.

- [1] P.Anderson and H.Suhl, Phys. Rev. 116, 6739 (1959).
- [2] A.Buzdin and L.Bulaevskii, JETP 67, 576 (1988).
- [3] P.Fulde and A.Ferrel, Phys. Rev. 135, A 550 (1964).
- [4] A.Larkin and Y.Ovchinnikov, Sov.Phys.JETP 20, 762 (1965).
- [5] M.A.Clogston, Phys. Rev. Lett. 9, 266 (1962).
- [6] E A.Dem ler, G B.A mold and M R.Beasley, Phys.Rev. B 55, 15174 (1997).
- [7] V.V.Ryazanov et al, arX iv cond-m at/0008364
- [8] T. Kontos, M. Aprili, J. Lesueur and X. Grison, arX is cond-m at/0009192.
- [9] G.Deutscher and D.Feinberg, App. Phys. Lett. 76, 487 (2000).
- [10] M JM .de Jong and C W J.Beenakker, Phys.Rev.Lett. 74, 1657 (1995).
- [11] R J. Soulen et al., Science 282, 85 (1998).
- [12] S.K. Upadhyay et al, Phys. Rev. Lett. 81, 3247 (1998).
- [13] M.Giroud et al, Phys. Rev. B 58, R11872 (1998).
- [14] V. T. Petrashov, IA. Sosnin, and C. Troadec, arX is condm at/0007278.
- [15] J. Aumentado and V. Chandrasekhar, arXiv condmat/0007433.
- [16] W.Belzig, A.Brataas, Yu.V.Nazarov, and G.E.Bauer, arX iv cond-m at/0005188.
- [17] A. Einstein, B. Podolsky, and N. Rosen, Phys. Rev. 47, 777 (1935).
- [18] J.S. Bell, Physics (N.Y.) 1, 195 (1965).
- [19] A. A spect, P. G rangier, and G. Roger, Phys. Rev. Lett. 47, 460 (1981); A. A spect, J. D alibard, and G. Roger, ibid. 49, 1904 (1982).
- [20] P.G.Kwiat et al, Phys.Rev.Lett. 75, 4337 (1995).
- [21] P.W. Schor, in Proc. 35th Symposium on the Foundations of Computer Science (IEEE Computer Society Press), 124 (1994).
- [22] LK.Grover, Phys.Rev.Lett. 79, 325 (1997).
- [23] A. Steane, Rep. Prog. Phys. 61, 117 (1998).
- [24] Y. Nakam ura, Yu.A. Pashkin, and J.S.Tsai, Nature 398, 786 (1999).
- [25] D.Loss and E.V.Sukhorukov, Phys. Rev. Lett. 84, 1035 (2000).
- [26] G B. Lesovik, T. Martin, and G. Blatter, arX is condm at/0009193.
- [27] J.C. Cuevas, A. Martin-Rodero, and A. Levy Yeyati, Phys. Rev. B 54, 7366 (1996).
- [28] C. Caroli, R. Combescot, P. Nozieres, and D. Saint-James, J. Phys. C 5, 21 (1972).
- [29] A. Martin-Rodeiro, F.J. Garcia-Vidal, and A. Levy-Yeyati, Phys. Rev. Lett. 72, 554 (1994).
- [30] I.Baladie, A.Buzdin, N.Ryzhanova, A.Vedyayev, Phys. Rev.B 63, 054518 (2001).
- [31] The Keldysh formalism can be used to calculate the current-voltage characteristics in the presence of arbitrary spin polarizations and contact transparencies R. Melin, unpublished].