M agnetic Field Induced Low Energy Spin Excitations in YB a_2 C u_4 O $_8$ M easured by H igh Field G d³⁺ ESR

T itusz Feher¹, Andras Janossy^{1;2}, G abor O szlanyi^{1;2}, Ferenc Sim on¹,

Boqdan D abrow ski³, P iotr W. K lam ut³, M laden Horvatic⁴, and G rant V. M. W illiam s⁵

¹Institute of Physics, Technical University of Budapest, P.O.Box 91, H-1521 Budapest, Hungary

²Research Institute for Solid State Physics, P.O.Box 49, H-1525 Budapest Hungary

³D epartm ent of Physics, Northern Illinois University, De Kalb, Illinois 60115, USA

⁴G renoble H igh M agnetic F ield Laboratory, CNRS and MPIFKF, BP 166, F-38042 G renoble C edex 9, France

⁵New Zealand Institute for Industrial Research, P.O.Box 31310, Lower Hutt, New Zealand

(April 14, 2024)

We have measured the spin susceptibility of the underdoped high temperature superconductor, $Y Ba_2 Cu_4 O_8$ by $G d^{3+}$ electron spin resonance in single crystals and aligned powders at several magnetic elds between 3 and 15.4 T. At low temperatures and high elds, the spin susceptibility of the CuO₂ planes is enhanced slightly in the B k corientation with respect to the B ? corientation. The enhancement in an applied eld of 15.4 T ($0.15 H_{c2}$) at 16K ($0.2 T_c$) is approximately 10 percent of the susceptibility measured at T_c . Such a small magnitude suggests that the second critical eld of superconductivity, H $_{c2}$ 100 T, would not suppress the pseudogap. This work demonstrates the potential of high eld ESR in single crystals for studying high T_c superconductors.

74.25.-q, 74.25 Nf, 74.72 Bk, 76.30 Kg

The structure of vortex lines in high temperature superconductors (HTSCs) may shed light on the microscopic mechanism of superconductivity. The earliest d-wave pairing theories implied that the zero temperature spin susceptibility should scale with magnetic eld as $(B = H_{c2})^{1=2}$ [1,2] in contrast to the linear dependence in an s-wave superconductor. A rigorous solution of the Bogoliubov (de G ennes equations in the mixed state [3] reveals that quasiparticles in d-wave superconductors are not bound to vortices, and predict a space averaged density of states (DOS) N (0) / (B = H_{c2}), where 0:4 1 depending on the temperature and the

m odelused [4,5]. A num ber of experim ents were targeted at the eld dependence of the DOS in YBa₂Cu₃O₇. Scanning tunneling m icroscopy [6] resolves the DOS at and around vortices, but is unsuitable to m easure the total DOS [7]. Bulk experim ents on nearly optim ally doped YBa₂Cu₃O₇ include heat capacity [8], infrared transm ission [9], therm alconductivity [10], and high eld m uon spin rotation [11]. M ost of these experim ents, togetherw ith early NM R on planar copper and oxygen [12], indicated som e increase in the DOS with m agnetic eld but were inconclusive about its m agnitude.

Underdoped HTSCs | which also possess a pseudogap in the normal state | are of special interest, as it is unclear how the pseudogap is related to the d-wave superconducting gap. An indication whether high magnetic elds suppress the pseudogap or not may contribute to understanding its nature. Also, most theoretical calculations of the quasiparticle spectra in HTSCs depend on the assumption that Landau's theory of the Ferm i-liquid is applicable below T_c , which is still to be justified by experiments. A recent 63 CuNMR study on YBa₂Cu₄O₈ at high elds [13] reports a sizeable eld induced DOS for B in the (a;b) plane, implying a large enhancement for B k c. In contrast, we show that for B k c the DOS enhancement is small and incompatible with a suppression of the pseudogap at $B = H_{c2}$.

In this Letter, we report the spin susceptibility of $YBa_2Cu_4O_8$ obtained by high eld electron spin resonance (ESR) spectroscopy of Gd^{3+} in $GdYBa_2Cu_4O_8$. Gd^{3+} is a non-perturbing probe of the CuO_2 spin polarization [14]. We search for low-energy spin excitations induced by high magnetic elds in the superconducting phase. Our goal is to determ ine the eld dependence ^{ab}, from of the anisotropy of the susceptibility, c the Gd^{3+} ESR shift. The anisotropy is a measure of the magnetic eld induced DOS along c since H_{c2} in the (a; b) plane is several times larger than in the c direction. W e m easure both oriented powder (OP) and untwinned single crystal (SX) sam ples at several tem peratures, frequencies, and magnetic eld orientations. SX data are used to determ ine the zero eld splitting (ZFS) param eters in the spin H am iltonian of Gd^{3+} in Gd $Ha_2Cu_4O_8$ with precision. This allows us to model powder spectra and measure shifts in the OP sample in both B k c and B ? c orientations with high accuracy. D iam agnetic e ects inhibit SX measurem ents at low tem peratures.

The experiments were carried out on the high eld ESR spectrom eters in Budapest and G renoble. In Budapest, a quartz oscillator stabilized G unn-diode was used as a mm-wave source at f = 75, 150, and 225G Hz. In G renoble, we used the same setup with a G unn-oscillator at 95, 190, and 285G Hz and an optically pumped far infrared laser at 349 and 429G Hz, and a sweepable 17 Tesla NMR m agnet. The frequency of 429G Hz corresponds to 15:4T centralG d³⁺ resonance eld. The radiation is transm it-ted through the sam ple in an oversized waveguide and

no cavity is used. We detect the derivative of the absorption with respect to magnetic eld. The magnetic eld is calibrated by a reference sample, BDPA [14], at each sweep. The powder sample GdYBa₂Cu₄O₈ was sintered by a standard solid state reaction, with 1% of Y substituted by Gd. The powder with a characteristic grain size of 5 m was mixed with epoxy resin, and aligned in a magnetic eld. SX samples of typical dimensions 1 1 0.2 mm^3 were grown by self- ux method at 1100 C in 600 atm of O₂. T_c = 80 K in both the SX and the OP samples.

The exchange induced shift of the $G d^{3+} ESR$ lines is similar to the ⁸⁹Y NMR K night shift and yields the spin susceptibility of the CuO₂ planes. We de ne the $G d^{3+}$ ESR shift, in analogy with the NMR notation as

$${}^{G d}K (B_0;T) = (B_m (B_0;T) B_0) = B_0$$
(1)

with $B_0 = hf=g_0 B$, where f is the microwave frequency and the arbitrary zero of ^{Gd}K is defined by $g_0 = 1.9901$. B_m is the measured resonance eld as deduced from the measured positions of the G d³⁺ lines (after correcting for the ZFS, i.e., B_m would be the resonance eld of a similar probe with no ZFS). Then

$${}^{Gd}K$$
 (B₀;T) = K₀ + ${}^{Gd}A$ _s (B₀;T) B_{dia} (B₀;T)=B₀;
(2)

where $K_0 = (g_{Gd} - g_0) = g_0$ plays the role of the NMR chem ical shift. W e denote by g_{Gd} the \pure" g-factor of Gd^{3+} in Gd \Re $Ba_2Cu_4O_8$ from which the exchange with the CuO $_2\,$ spins is eliminated. $g_{G\,d}\,$ (thus K $_0$) is independent of magnetic eld and tem perature [15], and its anisotropy is small. The spin susceptibility of the CuO $_2$ planes is de ned by $_{s}$ (B; T) = M $_{s}$ (B; T)=B where M $_{s}$ is the CuO₂ spin magnetization. The Gd³⁺ shift due to the electronic exchange interaction between Gd³⁺ and CuO₂ is linked to the susceptibility through the constant ^{G d}A 15mole=emu [16] (in analogy with the NMR hyper ne constant). We neglect the anisotropy of ^{G d}A, since a comparison of the anisotropy of the shifts in the norm all state $YBa_2Cu_3O_7$ [14] and antiferrom agnetic $Y B a_2 C u_3 O_6$ [15] shows that the anisotropy of the product ^{G d}A _s is approximately 5%. B_{dia} is the bulk demagnetizing eld of the supercurrents in the crystallites. In this work we shall estimate the vortex contribution $^{c}_{s}$ at high magnetic elds from B=B $_{0} = (^{Gd}K^{c})$ to ${}^{Gd}K^{ab}$) $(K_0^c K_0^{ab}) = {}^{Gd}A ({}^c_s {}^{ab}_s) (B_{dia}^c B_{dia}^{ab}) = B_0$. Here ^{Gd}K is measured directly (Eq.(1)), and $K_0^c K_0^{ab}$ is determined from the high eld data at high temperatures. Unlike the ⁸⁹Y case, B_{dia} is not prohibitively large since ^{G d}A is ten times greater than the ⁸⁹Y hyper ne constant, ⁸⁹A.

The tem perature independent ZFS parameters of the nearly pure S state S = $7=2 \text{ G d}^{3+}$ ion were obtained from the SX data. The ZFS of G d³⁺ is sm aller than the

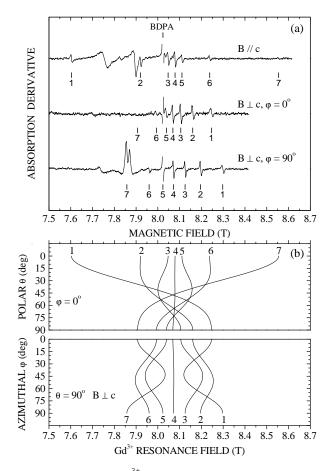


FIG. 1. (a) Gd^{3+} ESR spectra of a single crystal Gd $H Ba_2 Cu_4 O_8$ taken with magnetic eld along the three crystalline axes at T = 40 K and f = 225 G H z. N either twinning nor mosaicity is observed. The eld reference BDPA is cut out for clarity. Numbers 1; :::; 7 denote transitions j 7=2i! j 5=2i; :::; j+5=2i! j+7=2i, respectively. Bars (j) show simulated line positions. We do not know whether ' = 0 belongs to B k a or b. (b) Positions of the lines calculated from the spin H am iltonian of Gd^{3+} as a function of magnetic eld orientation at 225 G H z.

Zeem an splitting in the elds employed and the spectrum consists of the 7 allowed ne structure transitions, whose relative positions depend little on the ESR frequency but are sensitive to the orientation of the sam ple with respect to magnetic eld. Spectra of single crystals were recorded in the temperature range 30{70K. Fig. 1(a) shows the 225 GHz spectra of an untwinned SX with magnetic eld along the three crystalline axes at 40K. The principal axes of the spin Ham iltonian of the $G d^{3+}$ in its orthorhom bic environm ent coincide with the crystalline axes. At 40K Gd³⁺ ESR lines are narrow and about the sam ewidth for all transitions showing that there are no strains or inhom ogeneities in the high quality crystals. A lthough the sm allm icrow ave penetration depth necessitates a few hours of averaging for each spectrum, the potential to use Gd³⁺ ESR in small sin-

gle crystals is clear, e.g., to measure internal elds around in purity atom s. The use of resonant cavities renders conventionalX -band ESR spectrom eters unsuitable to study the superconducting state. Although there are several reports on Gd³⁺ ESR in perovskites, we do not know of any other report on the ESR of HTSC single crystals below T_c. Measuring the positions of the lines with magnetic elds in several orientations and at three frequencies allow sus to the ZFS param eters of Gd^{3+} [17]. Details of the spin Ham iltonian in a sim ilar compound, $Y B a_2 C u_3 O_{6+x}$, were published elsewhere [15]. The spin Ham iltonian describes the SX spectra well, the dierence between the calculated and measured line positions is always less than the line width. The simulated line positions as a function of orientation used for evaluating the OP spectra are indicated in Fig. 1(b).

Once the ZFS parameters are obtained from the SX, the G d $^{3+}\,$ shifts, $^{G\,\,d}K\,$ (B ; T), m ay be deduced with high accuracy from the OP spectra. To obtain the increase of $\frac{c}{s}$ with magnetic eld we use $\frac{G d}{K}$ measured at severalT and B in both = c and ab directions as shown in Fig. 2. These data are uncorrected for reversible diam agnetic elds, while a sm all irreversibility in B_{dia} at low T and low B is elim inated by averaging ^{G d}K of spectra taken with eld swept up and down at the same tem perature [16]. At low T and high B the central lines fade away, we could therefore measure the shift in 15:4T reliably only above 15K. The dependence of the norm alized shift on the resonance frequency (Fig. 2) is in a large part caused by diam agnetic shielding. However, as shown below, in the c direction at high elds there is also some contribution from the vortex spin susceptibility.

We assume that only c_s^c has a measurable eld dependence at the elds employed, and that of $\frac{ab}{s}$ may be neglected. This is consistent with our main result below that the eld dependence of $\frac{c}{s}$ is weak, since even if there is some eld dependence of $^{ab}_{s}$, it is signi cantly sm aller than that of c_s^c , because of the much higher H $_{c2}^{(ab)}$. D iam agnetic corrections to B_m^{ab} are also sm aller than to B_m^c as $_c$ ab holds for the penetration depths. The measured eld dependence of $G^{d}K^{ab}$ is weak (Fig. 2(b)), and at 15:4T we neglect the diam agnetic correction. At 15:4T the raw ab data are already a good approxim ation of the spin susceptibility. Indeed, the shift at 15:4T decreases with tem perature at low T and the slope is close to that expected for a pure d-wave superconductor. In the weak coupling lim it the low tem perature slope of the susceptibility of a d-w ave superconductor with $T_c = 80 K$ corresponds to a $G^{d}K$ shift of 10 ppm =K [16].

D iam agnetic corrections are not negligible for lower elds and in the c direction, and we estimate the eld dependence of B_{dia}^{c} from classical expressions and recent num erical results [18{22}]. Above the vortex lattice m elting temperature the magnetic eld inhom ogeneity due to vortices is motionally averaged and B_{dia}^{c} equals the

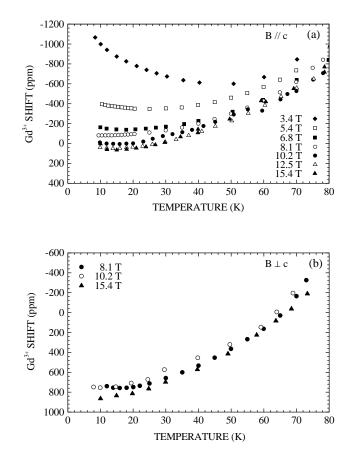


FIG.2. Norm alized Gd^{3+} ESR shifts, $G^{d}K$ (B;T), in the OP sample as a function of temperature at several magnetic elds. (a) = c, (b) = ab.

bulk dem agnetization, which is roughly proportional to $\ln(H_{c2}=B)$ [18{20]. Therefore one expects a 15{30% reduction in B^c_{dia} from 8 to 15T. Our bulk susceptibility measurements on the OP sample agree with such a reduction. A shift, B saddle, in addition to dem agnetization appears when the vortex lattice freezes, because the magnetic eld distribution is asymmetric and peaked at the saddle point, which is dierent from the average eld. For zero superconducting coherence length, ab = 0, B (0) saddle $0:037_{0} = \frac{2}{ab}$ 3mT in a triangular vortex lattice with ab = 160 nm [21]. How ever, numerical studies show [20,22] that already in elds where the distance between vortices is much larger than ab, B saddle is reduced signi cantly. Cortiet al. [23] found a 3 m T eld distribution due to vortices in a Y B a_2 C u_4 O $_8$ aligned powder for B k c at 9:4T below 10K, and the corresponding shift is expected to be a fraction of this value.

Now we estimate the increase of ${}_{s}^{c}$ at B = 15:4 T and T = 16K, the lowest temperature where experimental uncertainties are small at all eds. Fig. 3 shows B = (${}^{Gd}K {}^{c} {}^{Gd}K {}^{ab})B_{0}$ ($K_{0}^{c} {}^{K} {}_{0}^{ab})B_{0}$, the anisotropy

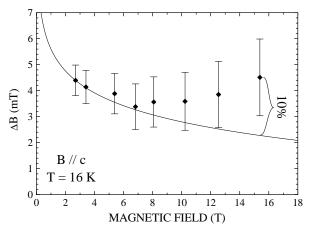


FIG.3. Field dependence of the spin susceptibility and the diam agnetic correction at 16K in absolute eld scale. The solid line is a rough estim ate of B_{dia} (B; 16K) (see text). The error bars represent the maximum error in the measurement. M ost of the error is caused by the uncertainty in K₀^c K₀^{ab}, therefore it will be strongly correlated between experimental points. The brace shows 10% of the G d³⁺ shift measured in 15:4T at T_c.

of the shifts as a function of eld. In B the anisotropy of K 0 is taken into account but it is uncorrected for reversible diam agnetic e ects. The anisotropy of the $K_0^{ab} = 500$ $\det K_0^c$ 70 ppm was measured from the $B_0 = 15.4 \text{ T}$ data at 0.9 T_{c} . Above this tem perature a Korringa-like relaxational broadening of the G d³⁺ lines reduces precision. This value of K $_{0}^{c}$ K $_{0}^{ab}$ is consistent with what is found in the YBa2Cu3O 6+ x fam ily [14,15]. Fig. 3 shows that there is a small eld dependent contribution to $^{c}_{s}(B_{0};T)$ $_{\rm s}^{\rm ab}$ (B $_{\rm 0}$; T) = $B_{dia}^{c}(B_{0};T))=^{Gd}AB_{0}$. B varies little with eld, (B at higher elds it is constant or increases slightly. In Fig. 3 we illustrate the variation of the reversible diam agnetic shift using M $_{dia}$ (B) = M $_{dia;0}$ ln (H $_{c2}$ =B), assuming $H_{c2} = 100 T$ and that the eld dependence of c_s^c is negligible below 3T, i.e., we slightly overestim ate B_{dia}. At 15:4T the shift anisotropy is B = 4:51:5m T, while 2:3m T. As seen in Fig. 3, the vortex contribu-M dia tion to $_{s}^{c}$ (B₀ = 15:4T; T = 16K) is of the order of 10% of the norm al state spin susceptibility at T_c.

According to the sem iclassical scaling relations for the spin susceptibility derived by Kopnin and Volovik [4], and the more sophisticated study of Ichioka et al. [5], in a d-wave superconductor $_{\rm s}$ / (B = H $_{\rm c2}$) with = 0:4 in the low temperature regime, and 1 in the low eld regime. We are close to the crossover [24], $15:4 \text{ T} = \text{H}_{c2}$ $16 \text{K} = T_{c}$, but whatever is in our case, the 10% enhancement implies that the spin susceptibility of the underdoped YBa₂Cu₄O₈ below T_c is restored to $_{s}(T_{c})$ at maximum in a magnetic eld of H $_{c2}$. Thus the pseudogap is little a ected by magnetic elds that suppress superconductivity. Now adays the most popular

approach to explain the m icroscopic origin of the pseudogap is that it is associated with superconducting uctuations above T_c [25]. In a naive picture, in which the norm al state spin gap were due to incoherent C ooper pairs, breaking of the pairs by a magnetic eld would restore the spin susceptibility to the value measured at T T_c , which is approximately 3 times as much as $_s(T_c)$. Our result di ers from that of Zheng et al. [13] since they ind an enhancement of the spin susceptibility with B in the (a;b) plane of similar magnitude as we do for B k c.

In conclusion we found that at T $_{\rm C}$ an applied eld of $0.15 \rm H_{c2}$ enhanced the spin susceptibility of the underdoped YBa_2Cu_4O_8 by only 3% (10%) of its norm all state susceptibility measured at room temperature (at $\rm T_{c}$). This suggests that even an applied eld of H $_{c2}$ would not destroy the pseudogap.

W e are indebted to J.R.Cooper for the static susceptibility m easurements, and I.Tutt) for useful discussions. Support from the US-NSF-STCS (DMR-91-20000) and the Hungarian state grants OTKA 029150 and AKP 97-39-22 is acknow ledged.

- [1] G.E.Volovik, JETP Lett 58, 469 (1993).
- [2] H.W on and K.M aki, Europhys. Lett. 30, 421 (1995).
- [3] M. Franz and Z. Tesanovic, Phys. Rev. Lett. 80, 4763 (1998); K. Yasui and T. Kita, Phys. Rev. Lett. 83, 4168 (1999).
- [4] N.B.Kopnin and G.E.Volovik, JETP Lett. 64, 690 (1996).
- [5] M. Ichioka, A. Hasegawa, and K. Machida, Phys. Rev. B 59, 184 (1999).
- [6] I.M aggio-Aprile et al, Phys. Rev. Lett. 75, 2754 (1995).
- [7] O.K.Andresen et al., Phys.Rev.B 49, 4145 (1994); T.
 X iang and J.M. W heatley, Phys.Rev.Lett. 77, 4632 (1996); M. Franz and Z. Tesanovic, Phys.Rev.B 60, 3581 (1999).
- [8] K.A.Moler et al, Phys. Rev. B 55, 3954 (1997).
- [9] K.Kama et al, Phys. Rev. Lett. 69, 152 (1992).
- [10] M. Chiao et al., Phys. Rev. Lett. 82, 2943 (1999); K. Krishana et al., ibid. 82, 5108 (1999).
- [11] J.E.Sonier et al, Phys. Rev. Lett. 83, 4156 (1999).
- [12] F.Borsa et al, Phys. Rev. Lett. 68, 698 (1992); J.A.
 Martindale et al, Phys. Rev. Lett. 68, 702 (1992); Phys.
 Rev.B 47, 9155 (1993); Bankay et al, Phys. Rev.B 46, 11 228 (1992).
- [13] G.-q. Zheng et al, Phys. Rev. B 60, R 9947 (1999).
- [14] A. Janossy, L.-C. Brunel, and J. R. Cooper, Phys. Rev. B 54, 10186 (1996).
- [15] A. Janossy et al, Phys. Rev. B 59, 1176 (1999).
- [16] A. Janossy, T. Feher, G. Oszlanyi, and G. V. M. W illiam s, Phys. Rev. Lett. 79, 2726 (1997).
- [17] The ZFS parameters of Gd^{3+} in $GdYBa_2Cu_4O_8$ at 40K with all the orthorhom bic terms included are $b_2^0 = 1579.2$ 1:5 M H z, $b_2^2 = 238.9$ 2:4 M H z, $b_4^0 = 188.8$

- [18] M. Tinkham, Introduction to Superconductivity, 2nd edition (M oG raw H ill, Inc., New York, 1996), p. 159.
- [19] E.H.Brandt Phys. Rev. Lett. 78, 2208 (1997); Z.Hao et al, Phys. Rev. B 43, 2844 (1991).
- [20] M. Ichioka, A. Hasegawa, and K. Machida, Phys. Rev. B 59, 8902 (1999), and references therein.
- [21] Y.-Q. Song et al, Phys. Rev. B 45, 4945 (1992).
- [22] A. Yaouanc, P. Dalmas de Reotier, and E. H. Brandt, Phys. Rev. B 55, 11107 (1997).
- [23] M. Cortiet al, Phys. Rev. B 54, 9469 (1996).
- [24] S.H. Sim on and P.A. Lee, Phys. Rev. Lett. 78, 1548 (1997); G.E. Volovik and N.B. Kopnin, ibid. 78, 5028 (1997); S.H. Sim on and P.A. Lee, ibid. 78, 5029 (1997).
- [25] V. J. Em ery and S. A. K ivelson, Nature (London) 374, 434 (1995); J. Ranninger and J. M. Robin, Phys. Rev. B 53, R11961 (1996).