# G aussian to Exponential C rossover in the Attenuation of Polarization E choes in NMR

G onzalo U sa $\frac{1}{2}$ , H oracio M. Pastaw sk $\frac{1}{2}$ , and Patricia R. Levstein<sup>1</sup>

<sup>1</sup>Facultad de Matematica, Astronoma y Fsica, Universidad Nacional de Cordoba, Ciudad Universitaria, 5000

Cordoba, Argentina

<sup>2</sup> International C enter for T heoretical P hysics, P.O. B ox 586, 34100, T rieste, Italy

(Published in Molecular Physics 95 (6) 1229 (1998))

An ingenious pulse sequence devised by S. Zhang, B. H. Meier, and R. R. Emst (Phys. Rev. Lett. 69, 2149 (1992)) reverses the time evolution (\spin di usion") of the local polarization in a dipolar coupled <sup>1</sup>H spin system. This refocusing originates a Polarization E chowhose am plitude attenuates by increasing the time  $t_{R}$  elapsed until the dynam ics is reversed. D i erent functional attenuations are found for a set of dipolar coupled system s: ferrocene, ( $C_5H_5$ )<sub>2</sub>Fe, cym antrene, ( $C_5H_5$ )M n (CO)<sub>3</sub>, and cobaltocene, (C<sub>5</sub>H<sub>5</sub>)<sub>2</sub>Co. To control a relevant variable involved in this attenuation a pulse sequence has been devised to progressively reduce the dipolar dynamics. Since it reduces the evolution of the polarization echo it is referred as REPE sequence. Two extreme behaviors were found while characterizing the m aterials: In system s with a strong source of relaxation and slow dynam ics, the attenuation follows an exponential law (cym antrene). In system swith a strong dipolar dynam ics the attenuation is mainly Gaussian. By the application of the REPE sequence the characteristic time of the Gaussian decay is increased until the presence of an underlying dissipative mechanism is revealed (cobaltocene). For ferrocene, however, the attenuation remains Gaussian within the experimental tim e scale. These two behaviors suggest that the many body quantum dynam ics presents an extrem e intrinsic instability which, in the presence of sm all perturbations, leads to the onset of irreversibility. This experimental conclusion is consistent with the tendencies displayed by the numerical solutions of model system s.

PACS Number: 75.40 Gb, 76.60 Lz, 05.40.+ j, 75.10 Jm.

I. IN TRODUCTION

Nuclear spin dynamics, often called spin di usion, is a powerfultool [1] to analyze both the local and long range structure in solids. Since the spin di usion rate depends on the internuclear dipolar interactions, it contains useful information on the spatial proximity of the nuclei and on the dimensionality of the interaction network [2]. Therefore, there is a great interest in new pulse sequences applicable to a broad range of system s. This is the case of the pulse sequence devised by S. Zhang, B. H. Meier, and R.R.Emst [3] (ZME) which creates a local polarization (LP) in a hom onuclear spin system (I-spins) and detects its later evolution. A central point of this sequence is that it uses the presence of rare S-spins to label each of the I-spins directly bonded to them . Therefore, no spectral resolution of I-spins is required. This sequence has been successfully applied to several system swith di erent purposes [4{7] and, recently, it has been generalized [8] to be used under magic angle spinning (MAS) increasing its potential applications. On the other hand, it allows one to monitor the formation of a polarization echo (PE) [3] when, by external means, the LP evolution is reversed. This is achieved by a change of the sign of the e ective dipolar Ham iltonian [9]. The initial localized polarization evolves into multiple-spin order during a time t<sub>R</sub> [2]H, retracing and then, suitable pulses switch H ! the dynamics and building up a PE attt  $t_{R} + \frac{1}{2} t_{R}$ . Despite the fact that the dom inant part of the H am il-

as the time  $t_R$  grows. The study of this attenuation m ight provide a new characterization tool which so far has not been exploited. Furtherm ore, it should be possible to use the PE attenuation to obtain additional inform ation on the underlying stochastic processes that destroy the dipolar spin coherence and inhibit the echo form ation. Such procedure resembles the use of the Hahn's echoes [10] to detect m olecular di usion [11]. In this sense, there is an obvious interest in experim ental approaches allow ing a proper characterization of this attenuation for different dipolar coupled system s. W hile a dependence of M<sub>PE</sub> on time and the spinning rate has been already reported [8], there is still a need to extend these studies to dierent systems. As a rst step to use the PE attenuation as a practical tool, we should investigate its functional dependence on  $t_R$  and, if possible, identify its physical origin. In principle, there could be many possible mechanisms contributing to the attenuation of the PE.A non-exhaustive list includes: non inverted terms in the H am iltonian, pulse im perfections, local relaxation, spin motion, etc. Our idea involves the use of a set of system s where most of these variables remain essentially unchanged. W ithin the metallocenes fam ily we can nd com pounds which allow us to change the dipolar interaction network and independently the magnetic nature of the metallic nuclei, this is, we can change the strength of a local source of relaxation. This would allow us to analyze whether the dipolar interaction plays any role

tonian is reversed, the PE amplitude (M  $_{PE}$ ) attenuates

in the attenuation and how the presence of irreversible processes manifests in the decay rate.

In this work, we used the ZM E sequence to study the PE attenuation in a set of polycrystalline samples. In all these systems, the molecular structure contains one or two cyclopentadienil rings where only one  $^{1}\text{H}$ -spin is labeled by the rare  $^{13}\text{C}$ -spin. Our results con rm, as it was suggested by recent experiments [7], that there are systems where the decay is exponential while there are others where it is G aussian. However, a combination of both behaviors is observed in a third class of systems. In order to understand this and, at the same time, to test the role of the dipolar interaction, we devised an ad hoc multiple pulse sequence, based on the ZM E one, to progressively slow down the dipolar dynam ics while the non-invertible interactions are kept constant.

W hile other mechanisms cannot be completely ruled out, our experimental results are consistent with the hypothesis that the dipolar dynamics controls the attenuation. In some samples, if the dynamics is su ciently reduced, a crossover from the Gaussian to the exponential attenuation law can be observed. We present exact numerical solutions of the spin dynamics in a cyclopentadienil ring and in a double ring molecule, which give further support to our hypothesis. They illustrate how the spin dynamics, in the presence of either small residual interactions or strong relaxation processes, increases the PE attenuation.

#### II. EXPERIMENTAL METHODS

We analyzed the PE attenuation in polycrystalline samples of ferrocene [12],  $(C_5H_5)_2Fe$ , cym antrene [13],  $(C_5H_5)Mn(CO)_3$ , and cobaltocene [14],  $(C_5H_5)_2Co$  and in a single crystal sample of ferrocene, all with natural<sup>13</sup>C isotopic abundance. At room temperature, these compounds crystallize in a monoclinic form with space group P 2<sub>1</sub>=a. The cyclopentadienilringsperform fast rotations around their ve-fold sym metry axis leading to inhom ogeneous<sup>13</sup>C spectra, where the resonance frequency depends on the angle between the externalm agnetic eld and them olecular sym metry axis. A llthe NMR measurement were perform ed in a Bruker M SL-300 spectrom eter, equipped with a standard Bruker CP-M AS probe.

The ZME sequence to reverse the LP evolution is schematized in Fig. 1a. As we mentioned above, the central idea is to use the rare <sup>13</sup>C spin (S-spin) as a bcalprobe to inject magnetization to one of the abundant <sup>1</sup>H-spins (I-spins) and to capture what is left after the I-spins have evolved. In the rst part, the S-spin is polarized by means of a Hartmann-Hahn cross polarization [15] (CP). After that, the S polarization is kept spinlocked for a time  $t_{\rm S}$  while the remaining proton coherence decays to zero. Then, A) A short CP pulse of duration  $t_{\rm d}$ selectively repolarize the  $I_{\rm I}$ -spin directly bonded to the S-spin, creating the initial localized state (t<sub>d</sub> is the time when the rst maximum in a simple cross polarization transfer occurs [16]); B) The LP evolves during a time t<sub>1</sub> in the rotating frame under a strong spin-lock eld with the elective H am iltonian

$$H^{Y} = \frac{1}{2} \sum_{j>k=k}^{X X} d_{jk} 2I_{j}^{Y}I_{k}^{Y} \frac{1}{2} I_{j}^{+}I_{k} + I_{j}I_{k}^{+} :$$
(1)

The interaction parameters

$$d_{jk} = \frac{0 \frac{2}{I} - e^2}{4 r_{jk}^3} \frac{1}{2} 3 \cos^2 j_k = 1 ; \qquad (2)$$

are time averaged due to the fast rotation of the rings. Here,  $_{\rm I}$  is the gyrom agnetic factor of the I-spin, the  $r_{\rm jk}$ 's are their internuclear distances and  $_{\rm jk}$  are the angles between internuclear vectors and the static magnetic eld. C) A (=2)<sub>x</sub> pulse tilts the polarization to the laboratory frame where the I-spins evolve with [2]H<sup>z</sup> during a time t<sub>2</sub>. A (=2)<sub>x</sub> pulse leads the polarization back to the rotating frame. During t<sub>2</sub>, the elective H am iltonian

 $[2]H^{\,y}$ , produces the refocusing that builds up the PE at  $t_2$  t  $\frac{1}{2}$   $(t_1 + t_d) = \frac{1}{2}$   $t_R$  [6]. D ) A short CP pulse transfers the polarization back to S. E ) The S polarization is detected while the protons are kept irradiated. The PE attenuation can be monitored as a function of  $t_R$  by setting di erent values for  $t_1$ . As discussed below, a sequence where the evolution in the laboratory frame precedes the refocusing in the rotating frame (Fig. 1b) is more appropriate to compare attenuations in di erent system s.

In order to test the e ect of the dipolar dynam ics in the PE attenuation, we replace the B) and C) parts of the ZME sequence by n defocusing and refocusing periods of  $t_1 = t_R = n$  and  $t_2 = \frac{1}{2} t_1$  respectively. Therefore, the transfer of single-spin order into multiple-spin order, for a given time  $t_R$ , can be gradually reduced by increasing n. Hereafter we will refer to this as the Reduced Evolution Polarization Echo (REPE) sequence. It includes extra refocusing periods  $t_m = 2$  $\frac{1}{2}$  t<sub>d</sub>=2 to compensate the proton spin evolution during the CP periods. This allows us to have an experim ental point to properly norm alize the data. The resulting multiple pulse sequence is shown in Fig. 1c. For n = 1 the REPE sequence di ers from the ZM E one by the extra periods  $t_m = 2$ . From a practical point of view, it is in portant to adjust the relative phase and the RF am plitude of the X, X,Y, Y channels [17] since sm all errors produce a signi cant signal loss.

#### III. RESULTS AND DISCUSSION

As a rst step, we measured the PE amplitude as a function of  $t_{R}$  for all polycrystalline samples. The normalized experimental data are shown in Fig. 2. These

experimental data correspond to molecules with their symmetry axes approximately perpendicular to the external magnetic eld (they were frequency selected from the  $^{13}$ C spectrum). We used the ZME sequence with  $!_{11}$ =2 = 44.6 kHz,  $t_{\rm C}$  = 2 m s,  $t_{\rm S}$  = 1 m s,  $t_{\rm d}$  = 85 s, for ferrocene and  $t_{\rm d}$  = 95 s, for cymantrene. In the case of cobaltocene, the short relaxation time  $T_1^S$  780 s causes a signi cant  $^{13}$ C signal loss if long CP or spin lock periods are used. Therefore, we maximized the rst polarization transfer by setting  $t_{\rm C}$  =  $t_{\rm d}$  = 85 s and we chose  $t_{\rm S}$  = 150 s which is long enough to allow for the loss of proton spin coherence and short enough to prevent a considerable signal loss.

C learly, the three sam ples show a di erent functional dependence of the decay of the PE on  $t_R$ . In the cymmon antrene sam ple the decay is clearly exponential while in ferrocene it is G aussian. The decay for cobaltocene is more complex. Its tting was possible only after the implementation of the pulse sequence of Fig. 1c as explained below. It contains both exponential and G aussian contributions. Taking into account that in ferrocene the interm olecular I-I interactions are very important while in cymmon entail time scale, we set asymptotic values of 0 and 0.2 respectively. Thus, the solid lines are ttings with the characteristic time as the only free parameter. In the case of cobaltocene there are two characteristic times.

The exponential decay can be considered as a manifestation of the presence of a strong irreversible process characterized by a time A coording to the Ferm i G olden rule, the exponential decay is the signature of a weak interaction with each of the states in a wide band of a continuous spectrum [18]. The interaction with each degree of freedom is weak but the overalle ect results in a strong irreversible process. W hat interactions are present in cym antrene and cobaltocene but not in ferrocene? In the cym antrene sam ple, the strong local relaxation could be due to the quadrupolar nature of the M n nucleus in a low symm etry environment while in cobaltocene it is more probably due to the param agnetic nature of the C o (II).

The sources of G aussian decay in ferrocene and the G aussian factor in cobaltocene are less obvious. W hen we take into account the magnitude of the interm olecular dipolar interaction in these compounds, we observe that it grows from cym antrene to cobaltocene. Then it is im portant to evaluate if the magnitude of the dipolar interaction relative to ~= is playing any role in determining the type of decay.

It should be mentioned a subtle issue underlying the comparison of the attenuations in di erent systems. Since there is some I-spin evolution during the cross polarization time, we do not have an experimental value for  $M_{\rm PE}$  at  $t_{\rm R}$  = 0. Hence, the normalization of the signals depends on the functional decay chosen in the t-

tings. W hile in ferrocene and cym antrene systems this was not particularly dem anding because of the obvious simple functional dependences they presented, this can be a serious restriction in a more general situation. In such a case, the pulse sequence sketched in Fig. 1b should be used. Here, the amplitude at the maximum M  $_{\rm P\,E}$  (t<sub>2</sub> = t<sub>m</sub>;t<sub>1</sub> = 0) constitutes an experimental reference to normalize regardless of the functional law of the decay. The other way to overcome this problem is to employ the REPE sequence sketched in Fig. 1c and described in the experimental section. This has the additional advantage of controlling the complexity reached by the dipolar order.

We applied the REPE sequence to a ferrocene single crystal. Fig. 3 shows the <sup>13</sup>C-NMR spectrum (with the sequence parameters given in the caption). Each peak corresponds to one of the two magnetically inequivalent sites in the crystal. The carrier frequency was nely tuned to correspond to one of them . The good signal to noise ratio allows us to detect sm all fractions of the initial polarization. The attenuation of the PE for n = 1is shown in Fig. 4. The well-de ned Gaussian decay conm s the results obtained for the polycrystalline sam ple. The compensating periods  $t_m = 2$  allow us to properly normalize the data at  $t_R = 0$ : Besides, the unbounded nature of the spin network justify an asymptotic value of 0 for M  $_{\rm P\,E}$  . The solid line represents a tting with M<sub>PE</sub> (t<sub>R</sub>) = exp( $\frac{1}{2}$ (t<sub>R</sub> =  $\frac{1}{mb}$ )<sup>2</sup>), obtaining  $\frac{1}{mb} = (245 \quad 5)$  s. When we set n = 2;8;16 (inset Fig. 4), the G aussian decay is kept but its characteristic time  $m_{\rm mb}^{\rm n}$  grows. As we discuss below, this is in agreement with our hypothesis that the time scale for the G aussian attenuation is controlled by the dipolar interaction itself. We found that  $m_b^n$  grows as  $m_b^n = a + b w$  ith  $a = (54 \ 2) \ s \ and \ b = (210 \ 10) \ s.$ 

W hen applying the same sequence to the cobaltocene sample we observe a rather di erent behavior. W hile the dipolar interaction network is quite similar to the ferrocene one, the param agnetic C o (II) atom introduces a strong source of relaxation. Thus, we expect a dipolar dynam ics similar to that of ferrocene but convoluted with an extra relaxation mechanism. Fig. 5 shows the PE attenuation in the cobaltocene sample as a function of  $t_R$  for n = 1;2;5;8;16. There is a clear crossover from a G aussian decay to an exponential one. This is the main result of this paper. The solid lines are ttings of the experimental data to the equation

$$M_{PE}(t_{R}) = \exp t_{R} = \frac{1}{2} (t_{R} = m_{b}^{n})^{2}$$
 : (3)

Based on the results for ferrocene we set a linear dependence of  $m_{\rm m\,b}^{\rm n}$  on n. This leaves only three free param eters for the whole data set. By increasing n; M <sub>PE</sub> reaches an asymptotic exponential decay with = (640 20) s. This shows that the Gaussian factor can be gradually reduced until the underlying exponential decay becomes dom inant. Once this regime is reached, further increment of n does not produce any e ect. Expression (3) must be considered as an empirical one to account for the experimental results.

At this point it is important to mention the di erence between our results and those that could be expected by considering the analogies of the REPE sequence with the Carr-PurcellM eiboom -G ill (CPMG) pulse sequence [11] used to identify the contributions that attenuate the Hahn echo. If a single echo pulse sequence is applied, the amplitude of the Hahn echo at time t<sub>H</sub> is proportional to exp[t<sub>H</sub> =T<sub>2</sub> (t<sub>H</sub> =  $_{D}$ )<sup>3</sup>]. Here T<sub>2</sub> represents some processes not inverted by the Hahn echo and  $_{D}$  the molecular di usion process in presence of eld gradients. When the single echo pulse sequence is replaced by a train of n pulses spaced apart by t<sub>H</sub> =n, the signal at the time t<sub>H</sub>, is proportional to

$$\exp\left[\frac{t_{\rm H}}{n} = T_2 \left(\frac{t_{\rm H}}{n} = {}_{\rm D}\right)^3\right]^{11}$$
 (4)

It is obvious that for large n this becom es a single exponential, being the di usion term elim inated by the train ofpulses. One m ight think that a sim ilar argum ent could be used to explain why a train of pulses eliminates the Gaussian factor in (3). However, one should understand the conditions for the validity of (4) to see whether equivalent conditions apply to the REPE sequence. In order to have a contribution a ected by a train of pulses, its originating process must be a ected. This is independent of the particular decay law. The condition that justi es the multiplication of echo amplitudes in (4) is that at each interm ediate echo the initial conditions are recovered, although with a lower amplitude. This requires that the m issed amplitude must not retain any correlation, classical or quantum, with the observed state. In the case of moleculardi usion, which in principlem ight lead to classical correlations, these are destroyed by the -pulse because the phase acquired from the eld gradient accum ulates excluding the backdi usive events from contributing to the observed polarization. Now let us go back to the REPE sequence. On the basis of our experiment we have two categories of processes. The ones characterized by

are not modi ed by the pulse sequence and hence are not related to the variables a ected by these pulses. With respect to the other, we rst observe that while am plitude is modi ed by nit does not follow the product law. From this last point we learn that correlations classical or quantum are present. The pulse sequence is intended to modify dipolar spin dynamics. However, other e ects are simultaneous: Pulse im perfections and higher order term softhe average Hamiltonian which are not inverted. A major part of the pulse im perfections is accounted for by the renorm alization of the attenuation curves. While the remaining e ects could, in principle, a ect the PE attenuation, reasonable magnitudes included in the num erical simulations in small system s (see next section) cannot account, by them selves, for the observed time scale of the decay. An e ect present in the real experiments is the unboundedness of the spin system. This huge space becomes available to the spin correlations at a rate controlled by n: Since they are entangled with non inverted interactions, they could make it available to inreversible processes. While the experiments, standing alone, cannot rule out other phenomena, they lead us to tentatively attribute a major role to the spin dynamics in the changing part of the attenuation. In order to get an insight on how this mechanismem erges, we resort to the further hints provided by numerical calculations on model systems.

### IV . N U M E R IC A L SO L U T IO N S

The ZM E sequence can only change the sign of the secular part of the hom onuclear dipolar H am iltonian. Then, all the non-secular interactions are uncontrolled processes that contribute to the attenuation of the PE. Here, we will consider their e ects calculating the exact evolution of the LP during the defocusing and refocusing periods in a cyclopentadienil ring and in a complete molecule of ferrocene with a single  $^{13}$ C.

Let us consider that the initial state, with only the  ${\rm I}_1$  spin polarized, evolves during a time  $t_R\,$  with the H am iltonian

$$H^{1} = H^{y} + H_{I} + H_{n:s:}^{y} + H_{IS} = H^{y} + ;$$
 (5)

where

$$H_{I} = \sim {}_{I}B_{II}^{Y} \qquad I_{k}^{Y} \qquad (6)$$

and

$$H_{IS} = \int_{k}^{X} b_{k} 2I_{k}^{z} S^{z} :$$
 (7)

Here,  $H^{y}$  (described by Eq. (1)) and  $H_{n,s}^{y}$  are the secular and non-secular parts of the I-spin dipolar interaction respectively. H IS is the non-secular heteronuclear dipolar Ham iltonian. Taking into account ideal (=2) pulses the evolution continues for a time  $t_R = 2 \text{ with } [2]H^{y}$ . We explicitly neglect the heteronuclear interactions during this period, since it was veri ed that they do not produce any visible attenuation in the observed time scale. In this way, the S-spin appears only in (7), and its e ect can be taken into account by replacing H  $_{\rm IS}$  !  $_{k} b_{k} I_{k}^{z}$ . This substitution reduces to one half the computations involved. Figure 6 shows the PE amplitude as a function of t<sub>R</sub>. The Gaussian tting of the ferrocene experim ental data (Fig. 4) is included for comparison. Even when these num erical results cannot reproduce the experim ental data, they show that the non inverted interactions produce a considerable destruction of the dipolar coherence which manifests in the decay of M  $_{PE}$  . The dipolar

coupling with the <sup>13</sup>C spin is the most relevant term to produce attenuation in the presence of spin dynamics, although in its absence, it does not produce a signi cant decay, as it is shown by the oscillating curve in Fig. 6 where a single proton is present. The calculations for a ring of ve dipolar coupled protons and for two rings show that the attenuation increases as more spins are included. This trend in plies that, in the highly connected actual interaction network, a stronger attenuation, approaching the experim ental curve, should be expected. Conversely, the sequence of solutions going up in Fig. 6, can be associated to a progressive reduction of the dynam ics obtained through the application of the REPE sequence. In analogy with the inset in Fig. 4, it would reach the absence of decay when dynam ics is totally hindered (n ! 1 ). The lesson to be drawn from this calculation is that a sm all non inverted term , although non relaxing by itself, if mounted on a com plex spin dynam ics, it is am pli ed and leads to strong dynam ical irreversibility. Thus any reduction of the complexity of the dipolar order (increase of n in our experim ent) will decrease the amplication e ect. W hile this slows down the polarization echo decay, an asymptotic time scale is not reached. This is the case of the ferrocene system .

A nother kind of uncontrolled processes that could contribute to the PE attenuation are those producing an exponential irreversibility. As a model for these we can consider a uctuating isotropic magnetic eld. For sim – plicity, we assume it is only e ective during the evolution in the rotating frame. Thus, the evolution of the density matrix during  $t_R$  is given by the quantum master equation [1]:

$$\frac{d}{dt} = \frac{i}{2} H^{1}; \qquad \frac{1}{2} X X \\ = x_{iy;z j} I_{j}; I_{j}; \qquad (1)$$
$$= \frac{i}{2} H^{1}; \qquad \dot{B}((1)): \qquad (8)$$

Notice that in the absence of dynamics (H  $^{\rm y}$ 0) we would obtain  $hI_1^{y}$ i ' exp(  $t_R =$  ). As in the previous calculation, the period of refocusing is governed by the Ham iltonian [2]H<sup>Y</sup>. Fig. 7 shows the results for a single cyclopentadienilring. Initially the decay follows an exponential law with a characteristic time . However, after a while, it switches to an exponential with a shorter characteristic time. The typical time for this change is controlled by the dipolar dynam ics. This can be clearly seen by considering di erent tim e scales (~=d) for the dipolar interaction (Fig. 7). However, in our small systems, the decay rate of the new exponential is not a ected by this dynamics. Simulations on systems with di erent sizes show that this rate increases with the number of spins involved in the dynamics. Hence, we can expect that in unbounded systems, where the number of correlated spins increases progressively, the decay could not be represented by any nite number of switches. In that sense,

when the dipolar dynamics is strong as compared with the exponential process ( $_{m,b} < _{}$ ), the observed G aussian tail can be thought of as a continuous switch between progressively stronger exponential decays. In the reciprocal case ( $_{m,b}$ ), the experimentally relevant decay occurs while the exponential process is dominant.

The lesson learned from these numerical results, is that there is an emergent phenomenon in large many body systems through which spin dynamics favors the irreversible processes. This phenomenon is the quantum analogous to the one observed in a classical gas of rigid disks [19]. The many body interaction creates an instability that ampli es the numerical rounding errors progressively limiting the e ciency of the time reversal. Similarly, for a local spin excitation in a lattice, evolving according with a cellular autom aton dynamics [20], a single spin ip (not included in this dynamics) prevents the full reversal of the polarization to the original site producing its spreading.

## V.CONCLUSIONS

We have studied the decay of the polarization echoes in di erent system s. The ZME sequence in its original version, or even better in its modi ed version providing a proper norm alization, allow s one to distinguish between a tentative classi cation which recognizes two kinds of system s. They are the dipolar dom inated ones, which present a Gaussian component that can be reduced by the REPE sequence (like ferrocene and cobaltocene), and those with strong sources of relaxation where an exponential decay is already manifested with the ZME sequence (cym antrene).

The REPE sequence, designed to reduce the time scale of the spin dynamics by increasing the number n of pulses, is able to give further information on the st group by revealing the existence of underlying relaxation mechanisms for large enough n's as it is the case of cobaltocene. Looking for an experim ental test to rule out possible experimental artifacts in these results, one could resort to alternative pulse sequences which also achieve the dynamics reversal with less dem anding train pulses [21,22]. Further tests of the sensitivity of the REPE sequence as a tool to characterize new materials are experiments in which a dipolar dominated system is progressively doped with local centers of relaxation (e.g. a solid solution of cobaltocene in ferrocene). Besides, the REPE sequence can be readily adapted to be used under MAS by rotor synchronizing the pulses according to the prescriptions of ref. [8].

Because of the deep physical meaning of the Polarization E cho, beyond its potential applications as a practicaltool, the ZM E and REPE sequences open an exciting new eld of study in fundamental physics. It is the

onset of irreversibility in interacting many body quantum systems. This is a particular area of the growing discipline of quantum chaos [23] whose theoretical development is still in its infancy. On one side the magnitude of the polarization echo coincides with the most convincing signature of quantum chaos [24]: the exponentially fast decrease of the overlap between states evolved, from the same initial condition with slightly dierent Hamiltonians H and H +  $\cdot$ . The connection is evident for a system of N interacting spins since we can write  $M_{PE} = 2^{N} Tr(_{H}_{H+}) = 1$ , which is a way to evaluate this overlap. This expression has close resem blance to som e de nitions of entropy [25]. Independently,  $-\ln M_{PE}$  (t<sub>R</sub>)] is a measure of how the ine ciency in our dynamics reversal increases with time. W hen the polarization is a conserved m agnitude within the observed time scale, M  $_{\rm P\,E}$  (t\_R ) is a measure of the inverse of the volume  $t_R$  occupied by the polarization at the PE time:  $-\ln M_{PE}$  (t<sub>R</sub>)] /  $\ln [t_R]$  which gives an \entropic" meaning for both the overlap and the polarization echo. To further visualize this, one might assume that after a few pulses the shape of the distribution function for the refocused polarization (e.g. P (x;t) = 1 = tfor  $j_x j < t=2$  where t is an echo time) remains the same (i.e. the echo<sub>t</sub>would represent a scale transform ation). In this case  $P(x) \ln P(x) dx$  grows proportionally to

 $\ln [P(0;t_R)] = \ln [M_{PE}(t_R)].$ 

Thus, the G aussian regime for the attenuation of the PE in our experiments seems to indicate an anomalous decrease (growth) of the overlap (\entropy") not predicted within any of the present one body theories. Our experiments might be interpreted as an indication that in nite interacting many body quantum systems present an extreme intrinsic instability towards dynamical irreversibility. The experiments, even with imperfections, are much ahead of the possibilities of the current theory and they have the leading word.

## VI.ACKNOW LEDGMENTS

The authors express their gratitude to Professor E. Hahn, Professor R.R.Emst, Professor B.Meier, Professor A.Pines and Professor S.Lacelle for stimulating discussions at di erent stages of this work. This work was performed at LANAIS de RMN (UNC-CONICET), where the ferrocene single crystal was grown by Rodrigo A.Iglesias. Financial support was received from Fundacion Antorchas, CONICET, FONCYT, CONICOR and SeCyT-UNC.The authors are a liated to CONICET.

- Enst R. R., Bodenhausen G., and Wokaun A., 1987, Principles of Nuclear Magnetic Resonance in One and Two D imensions (Clarendon, Oxford).
- [2] Pastawski, H.M., and Usaj, G., 1998, Phys. Rev. B, 57 5017; Zhang W., and Cory D.G., 1998, Phys. Rev. Lett., 80, 1324.
- [3] Zhang S., M eier B.H., and Emst R.R., 1992, Phys. Rev. Lett., 69, 2149.
- [4] Zhang S., M eier B.H., and Emst R.R., 1992, Solid State Nucl. M agn. Reson., 1, 313.
- [5] Hirschinger J., and Herve M., 1994, Solid State Nucl. Magn.Reson., 3, 121.
- [6] Pastawski H. M., Usaj G., and Levstein P.R., 1996, Chem. Phys. Lett., 261, 329.
- [7] Levstein P.R., UsajG., and PastawskiH.M., 1998, J. Chem. Phys., 108, 2718.
- [8] Tom aselli M., Hediger S., Suter D., and Emst R.R., 1996, J. Chem. Phys., 105, 10672.
- [9] Rhim W . K., Pines A., and W augh J. S., 1970, Phys. Rev. Lett., 25, 218; 1971, Phys. Rev. B, 3, 684; Rhim
   W . K., and Kessem eier H., 1971, Phys. Rev. B, 3, 3655.
- [10] Hahn E.L., 1950, Phys. Rev., 80, 580.
- [11] Carr H. Y., and Purcell E. M., 1954, Phys. Rev., 94, 630; Meiboom S. and Gill D., 1958, Rev. Sci. Instum., 29, 6881
- [12] Seiler P., and D unitz J.D., 1979, A cta C rystallog. B, 35, 1068.
- [13] Fizpatrick P.J., Le Page Y., Sedm an J., and Butler I.S., 1981, Inorg. Chem., 20, 2852.
- [14] Antipin M.Y., Boese R., Auyart N., and Schmidt G.S., 1993, Structural Chem., 4, 91.
- [15] Hartmann S.R., and Hahn E.L., 1962, Phys. Rev., 128, 2042.
- [16] Muller L., Kumar A., Baumann T., and Emst R.R., 1974, Phys. Rev. Lett., 32 1402.
- [17] Burum D.P., Linder M., and Emst R.R., 1981, J.M agn. Res., 43, 463.
- [18] PastawskiH.M., CucchiettiF., UsajG., and Medina E., (unpublished)
- [19] Bellem ans A., and O man J., 1967, Phys.Lett., 24A, 620; Medina E. (unpublished)
- [20] Lacelle S., 1991, Adv. in M agn. and Opt. Res., 16, 173.
- [21] Suter D., Liu S.B., Baum J., and Pines A., 1987, Chem. Phys., 114, 103.
- [22] Pastaw ski H . M ., U saj G ., and Levstein P . R ., (unpublished)
- Haake F., 1992, Quantum Signature of Chaos, (Springer-Verlag); Izrailev F.M., 1990, Phys.Rep. 196, 299; Casati G., Chirikov B.V., Shepelyansky D.L. and Guameri I., 1987, Phys.Rep., 154, 87.
- [24] Peres A., 1993, Quantum Theory: Concepts and Methods (Kluwer Academ ic Publishers, Dordrecht)
- [25] W ehrlA., 1978, Rev.M od. Phys., 50, 221

F igu re 1:a) ZM E sequence for refocusing the dipolar evolution of the  $^1\mathrm{H}$  spin polarization in the laboratory frame (see text). The solid and dashed lines show the m ain and secondary am plitude polarization pathwaysb) A lternative version of the ZM E sequence where the refocusing occurs in the rotating frame. The polarization m axim um at  $t_2 = t_m$  provides an experimental point for data norm alization. It allows a straightforward comparison of the PE attenuation in di erent systems. c) R educed E volution Polarization E cho (REPE) sequence to control the dipolar spin dynamics. For a given time  $t_R$ ; setting  $t_1 = t_R = n$  and  $t_2 = \frac{1}{2} t_1$ , the development of multiple spin order is reduced by increasing n.

F igure 2: Normalized polarization echo amplitude as a function of  $t_R$  for polycrystalline samples of cymmontene, ferrocene and cobaltocene, using the ZM E sequence. The lines are ttings to a Gaussian (ferrocene), exponential (cymantrene) and a product of both functions (cobaltocene).

Figure 3:  $^{13}\text{C}$  NMR spectrum of a ferrocene single crystalusing the REPE sequence with: n = 1,  $!_{11}$ =2 = 62 kHz,  $t_c$  = 2 m s,  $t_s$  = 1 m s,  $t_d$  = 53 s and  $t_R$  = 8 s. The two peaks indicate the presence of two m agnetically non-equivalent sites. The on resonance peak corresponds to m olecules with its vefold m olecular sym m etry axis at approximately 20 with respect to the external magnetic eld.

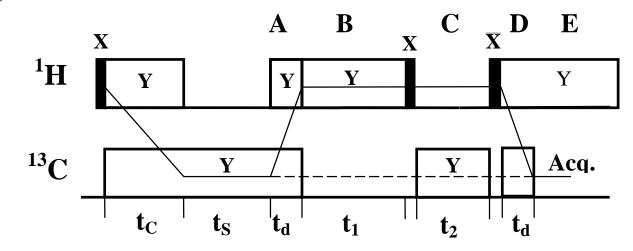
F igure 4: Attenuation of the polarization echo in the ferrocene single crystal as a function of  $t_R$  for n = 1 (REPE sequence). The line represents a G aussian tting with the characteristic time  $\frac{1}{mb} = (245 \ 5)$  sasthe only free parameter. Inset: PE attenuation for progressively reduced dipolar dynamics, n = 1;2;8;16. No asymptotic regime is reached within the experimental time scale. The solid lines are G aussian ttings yielding characteristic times  $\frac{2}{mb} = (335 \ 10)$  s;  $\frac{8}{mb} = (650 \ 20)$  s and  $\frac{16}{mb} = (1070 \ 60)$  s.

Figure 5: Attenuation of the polarization echo in the cobaltocene sam pleasa function of  $t_R$  forn = 1;2;5;8;16 with  $!_{1I}=2 = 56$  kHz,  $t_C = 85$  s,  $t_S = 150$  s, and  $t_d = 85$  s. The experimental data show a clear crossover between a dominant G aussian attenuation to an exponential one. The solid lines represent ttings of the whole set of data to equation (3) yielding a = (130 10) s, b = (90 10) s and = (640 20) s.

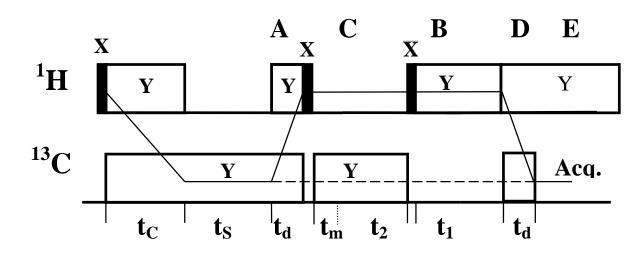
Figure 6: Numerical calculation of the attenuation of the polarization echoes considering the elects of the non-inverted interactions. The thick solid and dashed lines correspond to a cyclopentadienil ring and to a ferrocene molecule respectively. The G aussian curve is the

tting of the ferrocene experim ental data of F ig. 4. The attenuation is mainly caused by the destruction of the dipolar coherence induced by the heteronuclear dipolar coupling. H  $_{\rm IS}$  does not produce relaxation in the absence of hom onuclear dipolar interactions (oscillating curve).

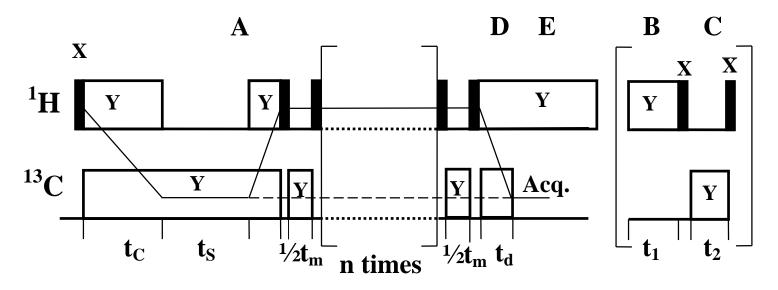
F igu re 7: A ttenuation of the polarization echoes for a cyclopentadienil ring considering an exponential irreversible process (See Eq. (8)). The di erent curves represent a progressive expansion of the dipolar time scale (~=d). Here  $d_1 = 2610$  Hz 2 ~ is the nearest neighbor dipolar coupling. The initial decay rate, 1 = 500 Hz, sw itch to a stronger one after a while. The upper curve correspond to the exponential decay, exp( $t_R =$ ), in the absence of dipolar dynam ics.



b)



c)



a)

