The Discovery of Two New Satellites of Pluto

H. A. Weaver¹, S. A. Stern², M. J. Mutchler³, A. J. Steffl⁴, M. W. Buie⁵, W. J. Merline⁴, J. R. Spencer⁴, E. F. Young⁴, & L. A. Young⁴

Preprint version of a paper accepted for publication in the journal Nature

Pluto's first known moon, Charon, was discovered in 1978¹ and has a diameter about half that of Pluto²-⁴, which makes it larger relative to its primary than any other moon in the Solar System. Previous searches for other satellites around Pluto have been unsuccessful⁵-⁻, but they were not sensitive to objects < 150 km in diameter and there are no fundamental reasons why Pluto should not have more satellites⁶. Here we report the discovery of two additional moons around Pluto, provisionally designated S/2005 P1 (hereafter P1) and S/2005 P2 (hereafter P2), which makes Pluto the first Kuiper belt object (KBO) known to have multiple satellites. These new satellites are much smaller than Charon (diameter 1200 km), with P1 ranging in diameter from 60–165 km depending on the surface reflectivity, and P2 about 20% smaller than P1. Although definitive orbits cannot be derived, both new satellites appear to be moving in circular orbits in the same orbital plane as Charon, with orbital periods of 38 days (P1) and 25 days (P2). The implications of the discovery of P1 and P2 for the origin and evolution of the Pluto system, and for the satellite formation process in the Kuiper belt, are discussed in a companion paper⁶.

We observed Pluto with the *Hubble Space Telescope (HST)* using the Wide-Field Channel (WFC) mode of the Advanced Camera for Surveys (ACS) on UT 2005 May 15 and May 18 (Fig. 1). The ACS/WFC consists of two 4096 2048 pixel CCDs (WFC1 and WFC2) butted together, effectively forming a single 4096 4096 pixel camera with a gap of 50 pixels between the two CCDs. The F606W ("Broad V") filter, which has a center wavelength of 591.8 nm and a width of 67.2 nm, was used for all images. At the time of the observations, Pluto was 31.0 astronomical units (AU) from the sun, 30.1 AU from the Earth, and had a solar phase angle of 0.96 deg on May 15 and 0.88 deg on May 18. Identical strategies were employed on each observing date. First, a single short exposure (0.5 s) was taken to enable accurate positions of Pluto and Charon to be measured on unsaturated images. Then, two identical, long exposures (475 s) were taken at the same pointing to provide high sensitivity to faint objects. Finally, the telescope was moved 5 pixels in one dimension and 60 pixels in the other dimension, and two identical, long exposures (475 s) were taken to provide data in the region of the sky falling in the inter-chip gap during the first two long exposures. The telescope was programmed to track the apparent motion of Pluto (3 arcsec hr 1) for all exposures.

The two new satellites are detected with high signal-to-noise ratio (S ⇒ N 35) and have a spatial morphology consistent with the ACS point spread function (PSF; this is the spatial brightness

¹The Johns Hopkins University Applied Physics Laboratory, Space Department, 11100 Johns Hopkins Road, Laurel, MD 20723-6099. ²Southwest Research Institute, Space Science and Engineering Division, 1050 Walnut Street, Suite 400, Boulder, CO 80302. ³Space Telescope Science Institute, 3700 San Martin Drive, Baltimore, MD 21218. ⁴Southwest Research Institute, Department of Space Studies, 1050 Walnut Street, Suite 400, Boulder, CO 80302. ⁵Lowell Observatory, 1400 W. Mars Hill Road, Flagstaff, AZ 86001.

distribution expected for unresolved objects). Unlike virtually all of the spurious features in the individual ACS images, the two new objects were observed in two consecutive images on two different dates. Furthermore, the objects do *not* appear in the images where they are not expected, namely when the telescope pointing placed the objects in the inter-chip gap. Although P1 and P2 are several thousand times fainter than Pluto, their images look nothing like the well-documented ghosts and scattered-light artifacts produced near bright, highly saturated objects. In short, all the available evidence supports the claim that the objects observed near Pluto-Charon are real astronomical objects, and none of the data suggest that these objects are observational artifacts.

Next we address the issue of whether P1 and P2 are associated with the Pluto-Charon system. Only astronomical bodies moving at approximately the same non-sidereal rate as Pluto will have PSF-like spatial distributions, and asteroids and stars are easily recognized by their trailed images. We estimate that foreground or background objects must have a heliocentric distance within 0.25 AU of Pluto's to remain within 2 arcsec of Pluto over the 3.1 days between the two sets of ACS observations. Based on the known sky-projected density of KBOs as a function of magnitude¹⁰, the probability of finding *any* similarly bright KBO within 2.5 arcsec of Pluto is 4 10 6, which means that the probability of finding *two* KBOs in this same region is 1:6 10 11. These statistical arguments are not strictly applicable to the plutino KBO population (*i.e.*, objects that share Pluto's 3:2 orbital resonance with Neptune), for which resonances and other gravitational perturbations might keep objects relatively close to Pluto. Nevertheless, there must be only a vanishingly small chance that the two observed objects are random KBOs that happen to be aligned with Pluto during the course of our observations.

Orbital analysis based on the astrometry of P1 and P2 (Table 1) provides even stronger evidence that the two objects are indeed associated with Pluto. Although the astrometric data from two observations alone are not enough to compute definitive orbits, we investigated the hypothesis that the objects have circular orbits in the same plane as Charon's orbit. Adding these two constraints (i.e., zero eccentricity and the same orbital plane as Charon) allows us to solve for the orbital radii that best match the observations. We find that the orbital radii are 64,700 850 km for P1 and 600 km for P2, both measured relative to the system barycenter. The results are depicted in Fig. 2. The excellent agreement between the observed and model orbits (reduced the fits) supports our assumption that the orbits are circular and coplanar with Charon's orbit, and also solidifies the conclusion that P1 and P2 are associated with the Pluto system. Using the known mass of the Pluto system and Kepler's third law, we derive orbital periods of 38.2 0.5 days for P2. The ratios of the orbital periods to the orbital period of Charon P1 and 25.5 $0.000012 \text{ days})^2$ are 5.98 0.12 for P1 and 3.99 0.07 for P2. This suggests that (6.387245 P1 may be in a 6:1, and P2 may be in a 4:1, mean motion orbital resonance with Charon, and that P1 and P2 may be in a 3:2 resonance with each other. Further investigation of these possible resonances, or slight deviations from these resonances, will undoubtedly provide significant insights into the dynamical evolution of the Pluto system.

After finding the orbital solutions described above, we re-examined some *HST* data of Pluto taken in 2002 under another program (Buie, Principal Investigator). That program was optimized to study the surfaces of Pluto and Charon and used much shorter exposure times (6 sec for a V-band filter and 12 sec for a B-band filter) than employed in our program. Nevertheless, by combining

all the images obtained on a given date in the same filter, a limiting sensitivity could be achieved that is very close to the observed magnitudes of P1 and P2 (see Table 1). On the observation date (UT 2002 June 14) with the best geometry (lowest phase angle and smallest geocentric distance), two objects are weakly detected (S/N 4) along the predicted orbital paths of P1 and P2 in both the V-band and B-band images, providing independent evidence that P1 and P2 are indeed satellites of Pluto.

Our photometry results are summarized in Table 1. On May 15 P2 has a visual magnitude (V) of 23:38 0:17, and on May 18 P1 has V = 22:93 0:12. P1 is too close to a diffraction spike for accurate photometry on May 15, but the brightness then seems consistent with the value observed on May 18. P2 is too close to a diffraction spike for accurate photometry on May 18, but the brightness then seems consistent with the value observed on May 15. Small bodies are often highly irregular in shape, which results in significant temporal variation in brightness as the object rotates. Whether this is true for P1 and P2 must await future investigations.

If the geometric albedo is known, the size of an object can be calculated from its magnitude using a standard relation¹¹. For a geometric albedo of 0.04 (*i.e.*, comet-like¹²), P1 has a diameter of 167—10 km, and P2 has a diameter of 137—11 km. If the albedo is 0.35 (*i.e.*, Charon-like¹³), the diameters are 61—4 km for P1 and 46—4 km for P2. Both satellites are tiny compared to Pluto and Charon, which have diameters of 2328—42 km^{2,3} and 1208—4 km⁴, respectively. The masses of P1 and P2 account for less than 5—10—4 of the mass of the Pluto system, assuming that the densities of P1 and P2 are similar to, or smaller than, Pluto's density.

We also searched the entire ACS/WFC field-of-view (202 arcsec 202 arcsec) for other satellites, but none were found down to a limiting magnitude of V 262 (90% confidence limit) for the region between 5 and 100 arcsec from Pluto¹⁴. Thus, the Pluto system of satellites appears to be very compact.

- 1. Christy, J. W. & Harrington, R. S. The satellite of Pluto. AJ 83, 1005–1008 (1978).
- 2. Buie, M. W., Tholen, D. J. & Horne, K. Albedo maps of Pluto and Charon Initial mutual event results. *Icarus* **97**, 211–227 (1992).
- 3. Young, L. A. Bulk Properties and Atmospheric Structure of Pluto and Charon. *Ph.D. Thesis* (1994).
- 4. Sicardy, B. et al. The 11 July 2005 Charon stellar occultation. AAS/Division for Planetary Sciences Meeting Abstracts 37, 733 (2005).
- 5. Stern, S. A., Parker, J. W., Fesen, R. A., Barker, E. S. & Trafton, L. M. A search for distant satellites of Pluto. *Icarus* **94**, 246–249 (1991).
- Stern, S. A., Parker, J. W., Duncan, M. J., Snowdall, J. C. J. & Levison, H. F. Dynamical and observational constraints on satellites in the inner Pluto-Charon system. *Icarus* 108, 234–242 (1994).

- 7. Stern, S. A. Does the Pluto System Contain Additional Satellites? In *Lunar and Planetary Institute Conference Abstracts*, 1106 (2003).
- 8. Stern, S. A. *et al.* Characteristics and Origin of the Quadruple System at Pluto. *Nature* **999**, 999 (2006).
- 9. Hartig, G. F., Krist, J. E., Martel, A. R., Ford, H. C. & Illingworth, G. D. in *Proceedings of the SPIE* (eds Blades, J. C. & Siegmund, H. S.), **4854**, 532–543 (2003)
- 10. Bernstein, G. M. *et al.* The Size Distribution of Trans-Neptunian Bodies. *AJ* **128**, 1364–1390 (2004).
- 11. Russell, H. N. On the Albedo of the Planets and Their Satellites. *ApJ* 43, 173–195 (1916).
- 12. Lamy, P. L., Toth, I., Fernandez, Y. R. & Weaver, H. A. in *Comets II* (eds Festou, M. C., Keller, H. U. & Weaver, H. A.), (U. Arizona Press, Tucson, 2004).
- 13. Marcialis, R. L. *et al.* The albedos of Pluto and Charon Wavelength dependence. *AJ* **103**, 1389–1394 (1992).
- 14. Steffl, A. J. *et al.* New Constraints on Additional Satellites of the Pluto System. *ArXiv Astro- physics e-prints* (2005), submitted to AJ.
- 15. Sirianni, M. *et al.* The Photometric Performance and Calibration of the Hubble Space Telescope Advanced Camera for Surveys. *PASP* **117**, 1049–1112 (2005).
- 16. Allen, C. W. Astrophysical Quantities (third edition) (Atholone: London, 1976).


Acknowledgments We thank George Hartig for extensive discussions of the ACS optical performance and for examining the images discussed here. We thank the Directors and staff at the Keck, Very Large Telescope, and Gemini observatories for their heroic efforts in attempting ground-based recoveries of these new satellites under non-optimal conditions. We thank the Director and staff of the STScI for their excellent support of the *HST* observations. Support for this work was provided by NASA through a grant from the Space Telescope Science Institute, which is operated by the Association of Universities for Research in Astronomy, Inc., under NASA contract.

Author Information Reprints and permissions information is available at npg.nature.com/reprintsandpermissions The authors declare no competing financial interests. Correspondence and requests for materials should be addressed to H.A.W. (email: hal.weaver@jhuapl.edu).

Table 1. Astrometry and Photometry of Pluto Satellites.

Date Pluto			Charon			S/2005 P 1			S/2005 P 2			
UT May 2005	[r,]	[r,] V		[r,]	V		[r,]	V		[r,]	V	
15.045	[0,0]	14.12	0.08	[0.834,176.77]	16.22	0.10	[1.85,264.21]			[2.09,326.94]	23.38	0.17
18.141	[0,0]	14.28	0.08	[0.855,355.04]	16.28	0.10	[2.36,305.76]	22.93	0.12	[2.22,355.51]		

Note. — "Date" refers to the mid-point of the observing period. r is the distance in arcsec and is the celestial position angle in degrees (measured eastward from north) in the J2000 reference frame from the center-of-light of the specified object to the center-of-light of Pluto. The 1 errors in r and are 0.035 arcsec and 0.7 deg, respectively, and are mainly due to the uncertainty in locating Pluto in the long-duration exposures. The center-of-light is offset from the center-of-body by 100 km for Pluto and by 20 km for Charon², but these offsets were ignored in our orbital analyses. V is the observed visual magnitude of the object, when available, and it was calculated using a 5-pixel-radius (0.25 arcsec) aperture. We used the information and procedures described in Sirianni *et al.* ¹⁵ to convert the observed signal in this small aperture to a V-magnitude in the standard Johnson-Landolt system. Adopting a B V color of 0.7 (*i.e.*, similar to Charon-like¹³ and solar-like¹⁶ colors), we derive V = 2.5 log S=t+ (26.38 0.07), where V is the V-band magnitude in the Johnson-Landolt system, S is the net signal in electrons in the 5-pixel-radius aperture, and t is the exposure time in seconds. We calculated the magnitudes of Pluto and Charon the same way, although both objects (especially Pluto) are slightly resolved, which introduces an additional systematic error in those cases.






Figure 1 Images of the Pluto-Charon system showing the new satellites, S/2005 P 1 (P1) and S/2005 P 2 (P2). The left frame is comprised of data taken on 2005 May 15.045 UT, and the right frame shows data taken 3.1 days later on 2005 May 18.141 UT. Each frame is a small section (256 pixel) of the full image that is centered on Pluto and subtends 12.8 arcsec 12.8 arcsec, which projects to 280,000 km 280,000 km at Pluto. Celestial north is up and east is to the left. A logarithmic intensity stretch is used to enhance the visibility of the two new satellites in the presence of the much brighter, saturated images of Pluto and Charon. P1 is near the 3 o'clock position on May 15 and moves to the 2 o'clock position 3.1 days later, while P2 moves from the 1 o'clock position to the 12 o'clock position over the same time interval. Charon has moved (also counter-clockwise) from one side of Pluto to the other between the two epochs, as expected owing to its orbital period of 6.4 days. We used the individual, bias-subtracted, flat-fielded files from the ACS calibration pipeline as the starting point for our data reduction. We coaligned the four long-exposure images taken on each date and combined them using a sigmaclipping procedure that filters out anomalous features not present (to within the noise level) in all images. Thus, the many camera artifacts present in the flat-fielded images (e.g., cosmic ray events, hot pixels, dead pixels, ...), as well as most of the star trails, are removed in the composite image. The few remaining faint blotches are artifacts caused by incomplete subtraction of star-trails in the field, and their spatial distributions are very different from the PSF-like distributions of P1 and P2. The geometric distortion in the composite image was removed using the same remapping algorithm employed by the standard ACS/WFC calibration process.

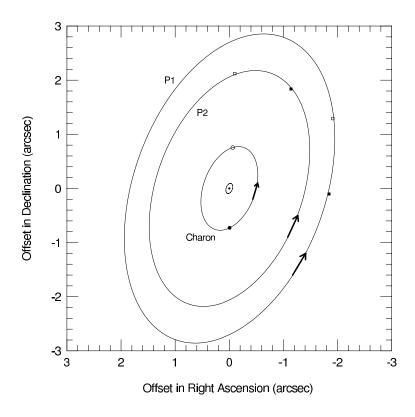


Figure 2 Preliminary orbits for P1 and P2, assuming they are circular and in the same plane as Charon's orbit. The barycenter of the system is the dot in the center, Pluto's orbit is the smallest ellipse, Charon's orbit is the next ellipse (its positions on May 15 and May 18 are indicated by the filled and open circles, respectively), an orbit that is consistent with P2's measured positions is next, followed by an orbit that is consistent with P1's measured positions. For both of the latter cases, the filled squares are the observed positions on May 15, and the open squares are the observed positions on May 18. The uncertainties (1) in the measured positions are approximately the size of the symbols. At Pluto's distance, 1 arcsec projects to 21,800 km. Charon's orbital plane is inclined by 36 deg relative to the line-of-sight, which means that the circular orbits of the satellites appear elliptical when projected on the plane of the sky. All four objects orbit the barycenter in a counter-clockwise direction in this view, and all positions are displayed in the J2000 reference frame with celestial north up and east to the left.