G ravitational lensing in modi ed N ew tonian dynam ics

Daniel J.M ortlock, $^{1;2}$ and Edw in L.Turner³?

 $^1{\rm A}$ strophysics G roup, C avendish Laboratory, M adingley Road, C am bridge C B 3 OH E , U .K .

 2 Institute of A stronom y, M adingley Road, C am bridge CB3 0HA, U $_{\rm K}$.

³P rinceton U niversity O bservatory, P eyton H all, P rinceton, N J 08544, U .S.A.

A coepted. Received; in original form 2001 January 22

ABSTRACT

Modied Newtonian dynamics (MOND) is an alternative theory of gravity that aims to explain large-scale dynam ics without recourse to any form of dark matter. How ever the theory is incomplete, lacking a relativistic counterpart, and so makes no de nite predictions about gravitational lensing. The most obvious form that MOND ian lensing m ight take is that photons experience twice the de ection of massive particles moving at the speed of light, as in general relativity (GR). In such a theory there is no general thin-lens approximation (although one can be made for spherically-symmetric de ectors), but the three-dimensional acceleration of photons is in the same direction as the relativistic acceleration would be. In regimes where the de ector can reasonably be approxim ated as a single point-m ass (speci cally low-optical depth m icrolensing and weak galaxy-galaxy lensing), this naive form ulation is consistent with observations. Forthcom ing galaxy-galaxy lensing data and the possibility of cosm ological microlensing have the potential to distinguish unambiguously between GR and MOND.Some tests can also be performed with extended de ectors, for example by using surface brightness m easurem ents of lens galaxies to m odel guasar lenses, although the breakdown of the thin-lens approximation allows an extra degree of freedom .N onetheless, it seem s unlikely that simple ellipsoidal galaxies can explain both constraints. Further, the low-density universe implied by MOND must be completely dominated by the cosm ological constant (to t m icrow ave background observations), and such m odels are at odds with the low frequency of quasar lenses. These con icts might be resolved by a fully consistent relativistic extension to MOND; the alternative is that MOND is not an accurate description of the universe.

K ey words: gravitational lensing { relativity { gravitation { dark m atter { acceleration of particles.

1 INTRODUCTION

M odi ed Newtonian dynam ics (M OND; M ilgrom 1983a) is an alternative theory of gravity in which either inertia or the e ective gravitational force is changed in the lim it of low accelerations (as opposed to large distances). Taken in its purest form, a M OND ian universe would contain no dark m atter, and be dom inated by the low density of baryons generated in prim ordial nucleosynthesis (Sanders 1998; M c-G augh 1999). M OND m akes de nite and generally successful predictions about the dynam ics and properties of galaxies (M ilgrom 1983b; M ateo 1998; M cG augh & de B lok 1998; Sanders 2000), groups (M ilgrom 1998), clusters (M ilgrom 1983c; Sanders 1994) and large-scale structure (M ilgrom 1997). However MOND is not a complete physical theory { in particular it has no relativistic counterpart (M ilgrom 1983a; Bekenstein & M ilgrom 1984; Sanders 1997). Thus there are no concrete cosm ological predictions, and it is not certain how photons couple to gravitational elds.

D espite the lack of any relativistic theory underpinning M OND, it is possible to constrain its properties by invoking the appropriate N ew tonian lim its and using basic sym - m etries. Felten (1984) and Sanders (1998) argued that the universe as a whole is in the N ew tonian regime and so obeys the standard Friedm ann equations, y and sim ilarly that the

[?] E-m ail:m ortlock@ ast.cam ac.uk (D JM); elt@ astro princeton. edu (ELT)

 $^{^{\}rm Y}$ Thus the cosm ology can be speci ed by the usual param eters: the norm alised present day matter density, $_{\rm m_0}$, the similarly norm alised cosm ological constant, $_{\rm 0}$, and the Hubble constant, H $_{\rm 0}$ = 100 km s 1 M pc 1 .

early universe is governed by general relativity (G R). Taking H₀ = 70 km s ¹ M pc ¹, and assuming a totally baryonic universe, the nucleosynthesis constraints of Tytler et al. (2000) im ply that m_0 ' 0:01. M cG augh (2000) showed that the CM B anisotropies measured by the MAX IM A-1 (Hannay et al. 2001) and BOOM ER anG (de Bernardis et al. 2000) experiments are consistent with such a low-density cosm ological m odel provided that the universe is spatially at, i.e., $_0 = 1 m_0$ ' 0:99. D espite these successes, there are a num ber of qualitative di culties with a MON – D ian cosm ology (e.g. Scott et al. 2001), although som e are m erely indicative of the great conceptual di erences between MOND and m ore conventional physics.

There has been less focus on gravitational lensing within a MOND ian fram ework, prim arily as the de ection of light cannot be explained without recourse to a relativistic theory. Beckenstein & Sanders (1994) and Sanders (1997), in attempting to derive a relativistic extension of MOND, included gravitational lensing in their considerations, but a m ore em pirical approach is adopted here.M ortlock & Turner (2001) used the galaxy-galaxy signalm easured by F ischer et al. (2000) to constrain the de ection law of galaxies to be A (R) / R $^{0:1}$ $^{0:1}$ over the range 10 kpc $^{<}$ R $^{<}$ 1 M pc. This is consistent with the de ection law obtained by assuming that, as in GR, photons experience twice the de ection of m assive particles moving at the speed of light (Q in, W u & Zhu 1995). Thus the asymptotic lensing e ect of a MOND ian point-m ass m atches that of an isotherm al sphere, which in tum is consistent with most observations of lensing by galaxies (e.g. Brainerd, Blandford & Sm ail 1996; K ochanek 1996).

Encouraged by the qualitative agreem ent between data and observations, the lensing form alism of Q in et al. (1995) is explored in more detail here. In Section 2 a number of general results are derived and then applied to simple lens models. These are then compared to observations of galaxy-galaxy lensing (Section 3), microlensing (Section 4), multiply-im aged quasars (Section 5) and lensing by clusters (Section 6). The conclusions are sum marised in Section 7.

2 MOND

M OND is most generally a modi cation of inertia (M ilgrom 1983a), but, for gravitationally-dom inated systems, can be more intuitively treated as an increase in the gravitational acceleration felt by test particles. The Newtonian acceleration due to a (static) mass distribution (r) is

$$a_{N}(\mathbf{r}) = G_{R^{3}}(\mathbf{r}) \frac{\mathbf{r} \mathbf{r}^{0}}{\mathbf{j}\mathbf{r} \mathbf{r}^{0}\mathbf{j}^{3}} d^{3}\mathbf{r}^{0};$$
 (1)

where G is Newton's gravitational constant and r is position^Z. The MOND ian acceleration is related to this by (M ilgrom 1983a)

$$a(r)f_{M} = a_{N}(r);$$
 (2)

where a_0 is the critical acceleration, above which the dynamics is close to Newtonian. The exact form of $f_M(x)$ is not known, but $f_M(x) = 1$ if x = 1 and $f_M(x) = x$ if x = 1. Nom a jor MOND ian results are sensitive to the form of this function in the regime x < 1, and so

$$f_{M}(x) =$$
(3)
(3)
(3)

is used here for m athem atical sim plicity. It is convenient to invert equation (2) so that the acceleration can be expressed as a function of known quantities. De ning a new function $f^0_{\rm M}$ (x) with the same asymptotic limits as $f_{\rm M}$ (x), MOND may also be de ned by

$$a(r) = f_{M}^{0} \frac{1-2}{a_{0}} \frac{a_{N}(r)}{a_{0}} a_{N}(r)$$
: (4)

For the particular choice of $f_{\rm M}$ (x) given in equation (3), $f_{\rm M}^{\rm G}$ (x) = $f_{\rm M}$ (x).

There are some di culties in understanding equations (3) and (4) for complex systems (e.g. M ilgrom 1983a; Scott et al. 2001), but their qualitative intrepretation for a single particle is reasonably straightforward. For accelerations much greater than a₀ Newtonian dynamics remains valid, as $a(r) = a_N(r)$. But if $a_N(r)$ a_0 then $a(r) = [a_0 a_N(r)]^{1-2} \hat{a}_N(r)$ and a test particle would feel an acceleration in the expected direction, but of a greater m agnitude. The value of the critical acceleration has been determ ined from galaxy rotation curves as $a_0 = 1.2$ 0.1 10^{10} m s² (Milgrom 1983b; Begem an, Broeils & Sanders 1991; M cG augh & de B lok 1998), and, m odulo the uncertainty in the form of f_M (x), MOND has no other free parameters. Equations (3) and (4) are su cient to calculate the trajectory of a massive particle (Section 2.1), from which a natural form alism for the de ection of photons can be extrapolated (Sections 2.2 and 2.3).

2.1 De ection of massive particles

W ithin the fram ework of M O N D ian (or N ewtonian) dynamics it is possible to calculate the trajectory of an arbitrary particle. If, however, the particle is su ciently light that it does not disturb the external mass distribution, and its speed is such that its path is nearly linear, its de ection can be approximated by integrating the acceleration along the unperturbed trajectory (i.e. a straight line). W ithout loss of generality, this path can be de ned as being parallel to the z-axis of a Euclidean coordinate system, with R = (x;y) the two-dimensional in pact parameter (relative to some referencepoint) in the plane of the sky. Thus the de ection angle, $A = (A_x; A_y)$, of a particle moving with speed v in the zdirection is given by

$$A_{i}(\mathbb{R}) ' \frac{v_{i}}{v_{Z}} = \frac{1}{v_{A_{i}}} a_{i}[r(t)]dt$$
$$= \int_{1}^{0} f_{M}^{0} \frac{1-2}{a_{0}} a_{N_{i}}[r(t)]dt; (5)$$

 $^{^{\}rm Z}$ Three-dim ensional vectors are denoted by lower case (e.g. r); two-dim ensional vectors { projected onto the sky { are denoted by upper case (e.g. R).

where i 2 fx;yg, and a (r) is de ned in equations (1) and (4). For a minimally-de ected particle, r(t) = [x;y;v(t t)], where t_0 is an arbitrary reference time.

2.2 De ection of photons

In the standard theory of gravitational lensing (e.g. Schneider, Ehlers & Falco 1992), the de ection of photons in weak, static gravitational elds can be calculated from GR, and is simply twice the de ection experienced by a massive particle moving at the speed of light, c. This has been con med observationally for light grazing the Sun (D yson, Eddington & D avidson 1920; R obertson & C arter 1984) and this simple relationship must also be true of M O N D ian lensing in the N ew tonian limit. There is no strong evidence that this relationship holds in the deep M O N D ian limit, but such a model is consistent with galaxy-galaxy lensing (M ortlock & Tumer 2001), and this hypothesis is adopted henceforth. The de ection angle of photons can thus be read from equation (5) as

$$A_{\pm}(\mathbf{R}) = \frac{2}{c} \sum_{1}^{L_{1}} f_{M}^{0} \sum_{1=2}^{1=2} \frac{a_{N}[\mathbf{r}(t)]}{a_{0}} a_{N\pm}[\mathbf{r}(t)]dt; \qquad (6)$$

where again i2 fx;yg and, for a photon, $r(t) = [x;y;c(t t_0)]$.

2.2.1 The thin-lens approxim ation

In the lim it $a_0 \ ! \ 0$, the standard relativistic de ection formula can be reproduced by using equation (1) to obtain

$$A_{Ni}(R) = \frac{2}{c} \int_{1}^{2} a_{Ni}(r(t)) dt:$$
(7)

In the lim it of sm all de ection angles (relative to the lineof-sight extent of the lens) the thin-lens approximation (e.g. Schneider et al. 1992) can be invoked. Equation (7) can thus be reduced to \underline{g}

$$A_{N}(R) = \frac{4G(R^{0})}{c^{2}} \frac{R^{0}}{R} \frac{R}{R^{0}} R^{3} d^{3}R^{0}; \qquad (8)$$

where the surface density of the lens is

$$(R) = (x;y;z) dz:$$
(9)

The application of the thin-lens approximation allows many lensing problems to be greatly simplied, and equation (8) is one of the main results of standard gravitational lensing theory.

A s given in equation (6) the MOND ian de ection angle cannot be simplied in general. In particular, there is no useful thin-lens approximation: equation (6) cannot be simpli-

ed in the sam e way that equation (7) can. M ore qualitative argum ents im ply that the sam e is likely to be true of any M O N D ian lensing theory (see Section 2.3.2). Further, constant m ass-to-light ratio m odels of real gravitational lenses cannot reproduce the observed im age con gurations (e.g. A bdelSalam, Saha & W illiam s 1998; Section 5.1); this would alm ost certainly invalidate M O N D if the thin-lens approxim ation were valid. The am biguity in the line-of-sight m ass distribution of an observed de ector is inconvenient (as is the extra integral required in the calculation of de ection angles), but could be thought of as analogous to the a priori unconstrained dark matter distributions that dom inate conventional gravitational lensing studies.

Despite the lack of a general thin-lens approximation, some simplications of equation (6) are possible. In many cases the decition angle can be decomposed into two MON - D ian segments (when the photon is far away from the lens) and a single Newtonian segment (the major decition near the lens). If the decotor is su ciently localised, the latter regime can be handled in the usual way, using the thin-lens form alism, and the MOND ian contribution away from the lensmay be approximated by the simple point-mass form ula (Section 2.3.1), the decotor being 'unresolved' at such great distances.

2.2.2 The lens equation

G ravitational lensing can be thought of as a mapping between the source plane (an imaginary surface, perpendicular to the line-of-sight, on which a source is located) and the sky or image plane. The lens equation relates the angular position of a source, , to the angular position (s) of its image (s), , and can be written as (cf. Schneider et al. 1992)

$$= + ();$$
 (10)

where

$$() = \frac{d_{ds}}{d_{os}} A (d_{od}):$$
 (11)

In these de nitions, d_{bd} , d_{os} and d_{ds} are the angular diam eter distances between observer and de ector, observer and source, and de ector and source, respectively. It is not entirely clear how they vary with redshift in a MOND ian cosm obgy. Even if the universe obeys the Friedm ann equation, as implied by the results of Sanders (1998), the separation of nearby photons can only be determ ined by a relativistic extension of MOND, although the standard distance m easures should be reproduced in the limit of large angular separation (cf. Linder 1998). Where values of d_{od} , d_{os} and d_{ds} are required, they are calculated for the appropriate low-density Friedm ann m odel using standard form ul (e.g. C arroll, P ress & Turner 1992). This is probably consistent with the lensing theory described above, but is no m ore than a reasonable assumption.

The lens equation allows the calculation of im age positions, m agni cations and distortions. The m agni cation of a single im age is (Schneider et al. 1992)

$$() = \frac{d^2}{d^2} \, , \qquad (12)$$

and the totalm agni cation of a source is then

$$X^{i} = [i()];$$
(13)

where the sum is over the N $_{\rm i}$ images form ed, and $_{\rm i}$ () is the position of the ith image.

2.2.3 Spherical sym m etry

If the de ector is spherically symmetric, then (r) = (r)and equation (6) can be written as

A (R) =
$$\frac{2G}{c^2}R$$
 (14)
Z $_{1}$ f_{M}^{0} $_{1=2}^{1=2}$ $\frac{GM < p_{\overline{R^2 + z^2}}}{(R^2 + z^2)a_0} \# \frac{M < p_{\overline{R^2 + z^2}}}{(R^2 + z^2)^{3=2}} dz;$

where

$$M (< r) = \int_{0}^{2} r^{0} (r^{0}) dr^{0}; \qquad (15)$$

It is possible to write down an analogue of the usual lens equation by expressing M (< r) in terms of the projected surface density. U sing equation (15) and expressing (r) in terms of an Abel integral (e.g. B inney & Trem aine 1987),

$$M (< r) = \begin{pmatrix} 2 & r & 2 & 1 \\ & 4 & r^{0^{2}} & \frac{1}{d} \frac{d}{dR} \frac{p}{R^{2}} \frac{1}{r^{2}} dR dr^{0}; \\ & & 2 & r & r^{r^{0}} \\ & & = 2 & \frac{r}{R} & 1 & \frac{r^{2}}{R^{2}} \\ & & & r^{r^{2}} & \arcsin \frac{r}{R} & R^{2} \frac{d}{dR} dR \\ & & & R^{2} \frac{d}{dR} dR; \end{cases}$$
(16)

where the order of integration is reversed, making the inner integral trivial (cf. K ovner 1987). This form ula is not particularly useful for unbounded mass distributions like the isotherm all sphere (Section 2.3.3), as its convergence properties are poor. However in the case of MOND galactic mass distributions fall o as fast as their luminosity density { exponentially, in general { and so equation (16) is well behaved, as well as relating the observed surface brightness of a de ector directly to its lensing properties.

The combination of equations (14) and (16) are suggestive of an alternative form alism for spherical lenses. M O N – D ian lensing can be cast in term softhe conventional form alism of Schneider et al. (1992) if an lensing can be cast in terms of the conventional form alism of Schneider et al. (1992) if an lensing can be cast in terms of the conventional form alism of Schneider et al. (1992) if an lensing can be cast in terms of the conventional form alism of Schneider et al. (1992) if an lensing conversion of Schneider et al. (1992) if an lensing constant specifying it by either $_{\rm N}$ (r) or $_{\rm N}$ (R) (as it is only relevant in the symmetric case), it is the density properties that would, under the assumption of N ew tonian mechanics, produce both the same rotation curve and the same de ection law as them odel properties in M O N D . G iven that a point-m ass has an asymptotically constant rotation speed of $v_{\rm c} = ({\rm GM a_0})^{1-4}$ in M O N D (M ilgrom 1983b), the addition of an isotherm al component is suggested, and de ning

$$_{\rm N} ({\bf r}) = ({\bf r}) + \frac{M^{-12} a_0^{1-2}}{4 G^{1-2} r^2}$$
(17)

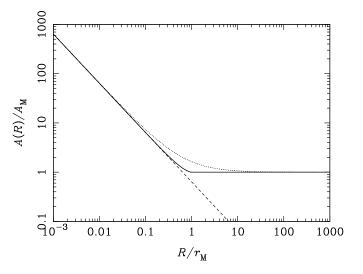
is a reasonable approximation to many MOND ian de ectors of true mass M. The same rotation curves and de ection laws would result from de ning $f_M(x) = 1 + [1 + (1 + 4x)^{1-2}] = (2x)$.

In the lim it of $f_M^0(x)$! 1 and a_0 ! 0, equation (14) reduces to the conventional result that (e.g. Schneider et al. 1992)

$$A_{N}(R) = \frac{4G}{c^{2}} \frac{M(< R)}{R^{2}} R;$$
 (18)

where

$$M (< R) = {\begin{array}{*{20}c} 2 & R^{0} \\ 0 \end{array}} (R^{0}) dR^{0}:$$
(19)



F igure 1. The de ection law of a point-m ass in MOND (solid line) and GR (dashed line). The dotted line shows the approximation to the MOND ian result obtained by calculating the New-tonian de ection caused by an isotherm all sphere superimposed on a point-m ass (see Section 2.2.3).

2.3 Lensmodels

Having developed a plausible formalism for gravitational lensing within the framework of MOND, more speci c results can be derived for some simple mass distributions.

2.3.1 Point-mass

For a point lens of m ass M , (R) = M 3 (R) and M (< R) = M . Using the piecewise de nition of f_M^0 (x), equation (14) splits up into several trivial integrals, and the de ection law for a point-m ass is given by

A (R) = (20)
8
$$\frac{4GM}{c^2R} \frac{1}{1} \frac{R^2}{r_M^2}$$
 $q \frac{1}{\frac{r_M^2}{R^2}}$
A_M $1 \frac{2}{r} \arctan \frac{r_M^2}{R^2} 1$; if R M;
A_M if R > m;

where $r_M = (G\,M\,=\!a_0\,)^{1=2}$ is the distance from a point-m ass at which the physics changes from the Newtonian to the MOND ian regime and $A_M = 2 \ (G\,M\,a_0\,)^{1=2} = c^2$ is the asymptotic MOND ian de ection angle. This is compared to the standard point-mass de ection angle (as inferred from the Schwarzschild metric) in Fig. 1. For large impact parameters ($R > r_M$) the photon experiences an acceleration of less than a_0 , and so the de ection angle is independent of impact parameter, in much the same way that the rotation speed would be. For $R \leq r_M$, the light path is in the MOND ian regime for the most part (the second term in the above formula), but the de ection is dom inated by the New tonian force close to the lens (the rst term , which approaches the Schwarzschild bending angle for small R).

The next step in analysing the point-mass lens is to convert equation (20) into angular units, in order to write down the lens equation. The Schwarschild lens is completely characterised by its E instein angle,

$$_{\rm E} = \frac{r}{\frac{4GM}{c^2} \frac{d_{\rm ds}}{d_{\rm od}d_{\rm os}}};$$
(21)

but two other angular scales are useful here:

$$_{M} = \frac{r_{M}}{d_{od}} = \frac{1}{\frac{GM}{d_{od}^{2}a_{0}}}; \qquad (22)$$

beyond which the de ection angle becom es constant; and

$$_{\rm M} = \frac{2 \frac{P}{GM} \frac{G}{a_0}}{c^2} \frac{d_{\rm ds}}{d_{\rm os}} = \frac{2}{2 \frac{E}{M}}; \qquad (23)$$

the value of the de ection angle in this regime. Combining the above de nitions with equation (11), equation (20) reduces to

() = (24)
8
$$\frac{2}{E} q \frac{1}{1 \frac{2}{2}}$$

M $1 \frac{2}{2} \arctan \frac{M}{2} 1$; if M;
M;
M; if > M;

with (M)' M . From equation (12) the magni cation of a single image is then

() = (25)

$$\begin{cases} 4 & 2 \\ M & M & 1 \\ M & 1 \\$$

whereas for a Newtonian point-mass it is simply $_{\rm N}$ () = j 4 = (4 $_{\rm E}^4$)j.

Inverting the lens equation [equation (10)] and using the magni cation formul given in equation (13) and (25) allows $_{tot}()$ to be calculated. This is shown in Fig.2, with the x-axis normalised to match the New tonian E instein radius. In all cases $_{tot}()$ matches the relativistic form for $< _{M}$; beyond that MOND always results in a greater magni cation. The shapes of these curves are determined by the mass-independent ratio of the E instein angle to the

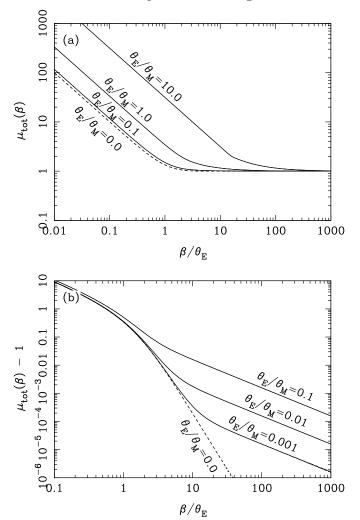
characteristic M O N D ian angular scale. From equations (21) and (22) this ratio is given by

$$\frac{E}{M} = \frac{r}{\frac{4a_0}{c^2}} \frac{d_{od}d_{ds}}{d_{os}} < 0.006 \quad \frac{d_{os}}{1 \text{ M pc}} \stackrel{1=2}{} \prime \quad 0.35 z_s^{1=2}; \quad (26)$$

where the upper lim it is calculated by assuming that $d_{\rm od}$ ' $d_{\rm ds}$ ' $d_{\rm os}$ =2, and the last expression is valid only in the local universe, where $d_{\rm os}$ = $cz_{\rm s}$ =H $_0$. This ratio is shown in F ig. 3: its increase with $z_{\rm s}$ is quite apparent, and it is also important that it does not vary greatly with $z_{\rm d}$ unless either $d_{\rm od}$ or $d_{\rm ds}$ is close to zero. W ithin the Galaxy MOND ian lensing e ects should be minimial, with $_{\rm E}$ = $_{\rm M}$ $^<$ 0:001, but they could become very important on cosm ological scales, a point which is explored in more detail in Section 4.

2.3.2 Thin rod

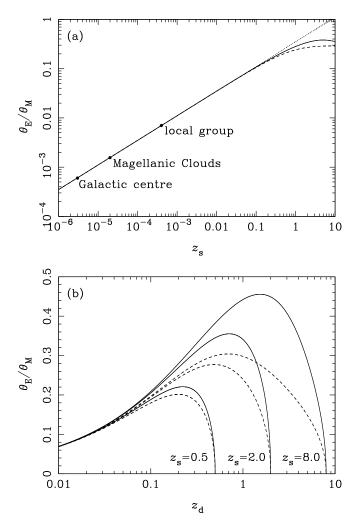
In the standard theory of gravitational lensing, the de ection properties of m ost isolated m ass distributions depend only



F igure 2. The totalm agni cation of a source as a function of its angular separation, , from the optical axis of a M O N D ian pointmass de ector. M ore extreme e ects are emphasised in (a) and weaker e ects shown in (b). The solid curves show increasing values of $_{\rm E}$ = $_{\rm M}$, as labelled; the dashed curves show the N ew tonian result (which could also be obtained by taking $_{\rm E}$ = $_{\rm M}$ = 0). N ote that $_{\rm E}$ is the E instein angle of the N ew tonian pointmass; the x-axis could also be norm alised by the actual E instein angle of the lens, which increases as $_{\rm M}$ decreases. This approach is taken in Fig. 6.

on their projected surface density. As argued in Section 2.2 the thin-lens approximation is unlikely to hold in MOND, and this can be illustrated by considering the lensing e ect of a thin rod oriented along the line-of-sight. Its density is given by

where M is the rod's mass and l its length. Inserting this de nition into equation (6) and evaluating the required integrals gives the Newtonian acceleration as



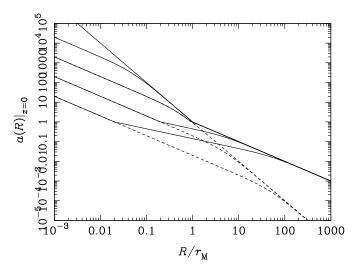
F igure 3. The ratio of the E instein angle of a point-m ass, $_{\rm E}$, to its characteristic M OND ian angular scale, $_{\rm M}$, as a function of of source redshift, $z_{\rm s}$ (a) and de ector redshift, $z_{\rm d}$ (b). In (a) the deector is assumed to be halfway between observer and source, and in (b) results are shown for several source redshifts, as indicated. Two cosm ologicalm odels are shown: $_{\rm m_0} = 0.01$ and $_{\rm o} = 0.99$ (solid lines); and $_{\rm m_0} = 0.01$ and $_{\rm o} = 0.02$ (dashed lines); the dotted line in (a) is given by $_{\rm E} = _{\rm M} = 0.35 z_{\rm s}^{1-2}$, which is a good approximation in the local universe. Scales corresponding to the G alactic centre, the M agellanic C louds, and the local group are m arked, with the 'e ective redshift' given by $z_{\rm s} = _{\rm H} = 0=c d_{\rm os}$.

$$a_{N_{x}} = \frac{GM}{1} \frac{x}{R^{2}} \frac{p}{R^{2} + (z + 1 = 2)^{2}} \frac{p}{R^{2} + (z + 1 = 2)^{2}} \frac{p}{R^{2} + (z - 1 = 2)^{2}};$$

$$a_{N_{y}} = \frac{GM}{1} \frac{y}{R^{2}} \frac{p}{R^{2} + (z + 1 = 2)^{2}} \frac{p}{R^{2} + (z - 1 = 2)^{2}};$$

$$a_{N_{z}} = \frac{GM}{1} \frac{p}{R^{2} + (z - 1 = 2)^{2}} \frac{p}{R^{2} + (z + 1 = 2)^{2}};$$
(28)

where, as before, $R^2 = x^2 + y^2$. The M OND ian acceleration can be calculated directly from this using equation (2), but the results are cum bersom e and so not presented in full.



F igure 4. The equatorial acceleration produced by a thin rod (oriented along the z-axis) in M O N D (solid lines) and G R (dashed lines). Here $r_{\rm M}$ is the radius at which the acceleration becomes M O N D ian for the corresponding point-m ass. Curves are shown for several lengths: 0; 0:1r_{\rm M}; $r_{\rm M}$; 10r_{\rm M}; and 100r_{\rm M}, with the acceleration decreasing (at least for $r < r_{\rm M}$) as length increases.

Som e idea of the lensing properties of such an object can be gained by looking at the acceleration in the x-y plane. Applying the de nitions given in Section 2 yields an equatorial' MOND ian acceleration (directed towards the origin) of magnitude

$$a(R)_{z=0}^{d} = \frac{GM}{R} R^{2} + (l=2)^{2} {}^{1=2}; \text{ if } R R_{M};$$

$$a(R)_{z=0}^{i} = \frac{q}{\frac{GM}{R}} R^{2} + (l=2)^{2} {}^{1=4}; \text{ if } R > R_{M};$$
(29)

where

$$2_{S} - 3_{1=2}$$

$$R_{M} = \frac{1}{2} \frac{1}{p-2} 4 + 4 \frac{r_{M}}{1=2} + 15$$
(30)

is the equatorial radius at which the acceleration equals a_0 , and r_M is the M OND ian radius of the equivalent point-m ass. A family of these curves is shown in Fig. 4, with the New – tonian accelerations also included for comparison. C base to the rod a (R) / R 1 , the standard New tonian result, and for very large in pact parameters $a(R) / R ^1$, the rod acting like a M OND ian point-m ass. In most cases there is an intermediate region in which the acceleration is su ciently sm all to feel a M OND ian boost but the rod's nite length is also important. The combination of these two elects results in a $a(R) / R ^{1-2}$ dependence, and any particle passing through this region would feel an unusually large gravitational pull.

It is also revealing to consider how the acceleration varies along the z-axis.Taking x = y = 0 in equation (28) and again applying M O N D ian dynam ics (outside the length of the rod) yields

where

 $z_{M} = \frac{1}{2} + \frac{n_{M}}{1-2}^{2}$ (32)

Note that if $l=r_M$ the acceleration becomes MOND ian for $jz\,j^>$ =2, i.e. anywhere outside the rod.

The integrals required to obtain the de ection angle $\ensuremath{\mathsf{m}}\xspace$ uses the calculated numerically, and the results are shown R_M then the de ection is essentially in Fig. 5. If R New tonian [i.e. A (R) ! $4GM = (c^2R)$] as the de ection is dom inated by the portion of the photon path alongside the rod. The opposite extreme is if R l, in which case the rod acts like a point-m ass, being 'unresolved' by the photon. Thus A (R) ! 2 $(G M a_0)^{1=2} = c^2 = A_M$ in this regime, provided that the rod is of nite length^X. A corollary of these two arguments is that the thin-lens approximation is valid in MOND if the line-of-sight extension of the de ector is less than r_M , as, for all impact parameters, the de ection is either New tonian or e ectively point-like. How ever if $1^{>}$ r_{M} then A (R) / R $^{1=2}$ for R_{M} < R < 1. In this case the photon's de ection is dom inated by a segment of length

l during which it feels a nearly perpendicular acceleration of a ' $[2G\ M\ a_0=(R\ l)]^{1=2}$. Thus the de ection angle is A (R) ' $2=c^2\left(2G\ M\ a_0\ l=R\ \right)^{1=2}$ in this region, and is proportional to the line-of-sight extent of the de ector.

The di erences between the curves in Fig. 5 give some idea of the the validity of the thin-lens approximation for an isolated de ector. For example, a typical elliptical galaxy with its major axis along the line-of-sight would have an e ective l of 10 kpc or more (Section 3) and g' 2 kpc, which would imply that the thin-lens approximation is probably reasonable in this situation.

2.3.3 Isotherm al sphere

The isotherm all sphere (e.g. B inney & Trem aine 1987) is a useful and simple galaxy model within the dark matter paradigm as it explains the at rotation curves of spirals, the dynamics of ellipticals, and the lensing properties of both. Param eterised by its (unobservable) velocity dispersion, , and its core radius, r_c , its density is given by (e.g. H inshaw & K rauss 1987)

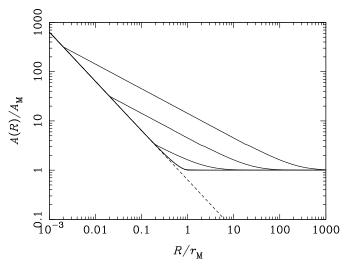
_N (r) =
$$\frac{2}{2 \text{ G}} \frac{1}{\text{R}^2 + r_c^2}$$
: (33)

Given the choice of $f_{\mathbb M}$ (x) described in Section 2, the gravitational properties of this model can be almost exactly replicated in MOND by the density prode

$$\begin{cases} 8 & \frac{2}{2 G R^{2} + r_{c}^{2}}; \text{ if } r & \mathbf{M}; \\ (r) = & & \\ & 0; & \text{ if } r > r_{M}; \end{cases}$$

$$(34)$$

^X An in nitely long rod has an in nite de ection angle, irrespective of im pact param eter.



F igure 5. The de ection law of a thin rod oriented along the line-of-sight in MOND (solid lines) and GR (dashed line). Here r_M is the radius at which the acceleration becomes MOND ian for the corresponding point-m ass, and A_M is the asym ptotic constant de ection angle. Curves are shown for several lengths: 0; r_M (alm ost indistinguishable from l= 0); $10r_M$; $100r_M$; and $1000r_M$, with the de ection angle increasing with length.

assum ing r_c r_M , which is certainly the case for realgalaxies. The image positions and magni cations produced by such a mass distribution could be obtained from the MON-D ian form alism (Section 2), but there is no need to perform these calculations explicitly, as its lensing properties match those of the conventional isotherm all sphere, which has been studied in great detail (e.g. Hinshaw & Krauss 1987; Kochanek 1996; Mortlock & Webster 2000). In particular, standard calculations of lens statistics remain valid, a point explored in more detail in Section 5.2.

3 GALAXY-GALAXY LENSING

Background galaxies are observed to be tangentially aligned around foreground galaxies due to the latter population's gravitational lensing e ect. Term ed galaxy-galaxy lensing, this technique has { under the assumption of GR { conm ed the existence of extended isotherm al haloes around all types of galaxies (e.g. Brainerd et al. 1996; Fischer et al. 2000). However it is potentially an even more powerful probe of alternative gravity theories as the shear signal extends far enough beyond the visible extent of the de ectors that they can be treated as point-m asses. The radial dependence of the shear signal is consistent with the MON-D ian lensing form alism described in Section 2 (M ortlock & Turner 2001), and the forthcom ing Sloan D igital Sky Survey (SD SS; York et al. 2000) data should allow measurements out to physical separations of 1 M pc. Beyond this the inuence of secondary de ectors will start to dilute the signal, but, if MOND returns to a New tonian regime at ultra-low accelerations (10^{12} m s²), the resultant cut-o m ight be detectable.

The full SD SS data-set will also facilitate a number of more general tests which should be able to discrim inate between dark matter and alternative gravity theories unambiguously. These are discussed in detail by M ortlock & Turner (2001), and so only sum marised here. One im plication of MOND is that the shear signal around any subset of the foreground population should have the same functional form, within the errors; any departure from this would represent strong evidence against such a model. A more powerful idea is to search for any deviation from azim uthal sym metry in the lensing signal (cf. N atara jan & R efregier 2000). A positive detection would be di cult to reconcile with MOND (or any alternative gravity theory with basic sym metry properties); a sym metric signal, on the other hand, would be in con ict dark matter-based halo form ation models (e.g. N avarro, Frenk & W hite 1995, 1996).

4 M IC ROLENSING

M icrolensing is the term used to describe the lensing action of (collections of) individual stars, and has been observed over a wide range of scales, from within the G alactic halo to redshifts of order unity. As the name suggests, the resultant im age separations are much smaller than present day telescopes can resolve, and its only observable consequence is the change in magni cation of a source caused by the relative motion of the de ector(s) across the line-of-sight.

G iven that the additive nature of M O N D ian lensing is unknown, this discussion of m icrolensing will be limited to isolated de ectors, primarily single stars. For a point-source of unlensed m agnitude m $_0$, the resultant light-curve takes the form (cf. Paczy nski 1986)

m (t) = m₀

$$\begin{array}{c} 8 & 2 & s \\ < & & \\ 2 \cdot 5 \log_{10} tot^{4} & 0 \\ \vdots & & \\ \end{array} \begin{array}{c} m \sin_{10}^{2} + \frac{t t_{m} \sin_{10}^{2}}{t_{0}} \\ \end{array} \begin{array}{c} 39 \\ + & t_{m} \sin_{10}^{2} \\ \vdots \\ t_{0} \end{array} \begin{array}{c} 39 \\ \vdots \\ 5 \\ \vdots \\ \end{array}$$

where $_{tot}()$ is given in Section 2.3.1, $_{m \ in} = _0$ characterises the greatest alignment of de ector and source, to is the time required for the alignment to change by angle $_0$, and $t_{m \ in}$ is the time at which the greatest alignment occurs. The choice of $_0$ is somewhat arbitrary, but it is usual to de ne $_0 = _E$, which implies that $_{tot}(_0) = 1.34$ in G R. This last relation is taken to de ne $_0$ here, which then implies that $_0 = _E$ in general, with equality in the limiting case of $_M$! 1.

Several M OND ian m icrolensing light-curves are shown in Fig.6. The distinction between M OND and G R is clear if $_{\rm E}$ = $_{\rm M}$ > 1; otherwise the only di erence between the light-curves is in the m (t) ' m $_0$ wings. The ratio $_{\rm E}$ = $_{\rm M}$ depends m ainly on the observer-source distance (Section 2.3.1), and only approaches unity if $z_{\rm s}$ > 1 (Fig. 3). In physical term s, m icrolensing is useful as a probe of gravitational theories if the m agni cation is signi cant along geodesics passing beyond the N ewtonian region of the de ector. This is not the case for m icrolensing within the local group (Section 4.1), but is true (in a M O N D ian universe) on cosm ological scales (Section 4.2).

4.1 M icrolensing within the local group

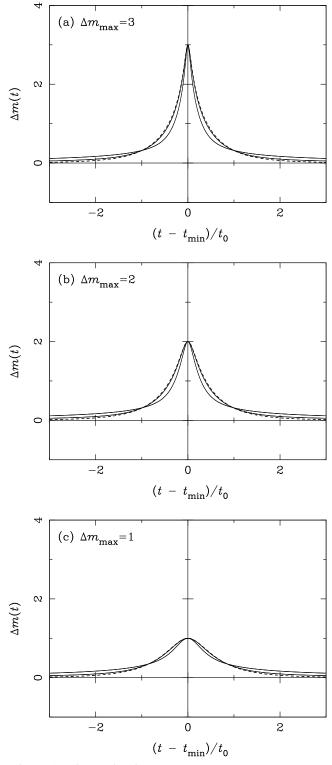
The vast majority of discrete microlensing events observed to date have been detected during the various monitoring programs (e.g. A fonso et al. 1999; A loock et al. 2000; see Paczy nski 1996 for a review) directed at either the G alactic centre or the M agellanic C louds, for which $d_{os} < 60$ kpc. Pixel lensing studies of M 31 (e.g. G yuk & C rotts 2000; C heongho & G ould 1996) have extended the distance scale to 1 M pc, but this is still too nearby to be very sensitive to M O ND ian e ects. Equation (26) and Fig. 3 in ply that $_{\rm E} = _{\rm M} < 0.005$ for all m icrolensing events within the local group. B asic lensing theory (e.g. Schneider et al. 1992) is then su cient to show that only sources m agni ed by less than one per cent would be subject to any additional M O N – D ian boost. To detect these changes, relative photom etry accurate to 0.001 m ag would be required, and so there is little chance of constraining alternative gravity theories from the data currently available on single light-curves.

Future observations of local group m icrolensing events m ight include very accurate photom etric m on itoring for long periods after the m agni cation peak, but the distinction between M O N D ian and relativistic curves would only become e apparent on scales where other de ectors along the line-of-sight start to have an e ect. O ne prom ising avenue of investigation is to 'stack' the light-curves of sim ple m icrolensing events (i.e. in which both the de ector and source are point-like); this is discussed in a m ore general context in M ortlock & Turner (2001). Such an approach would not only allow a distinction to be m ade between G R and M O N D, but it would also facilitate a m easurement of f_M (x) (de ned in Section 2).

4.2 Cosm ological m icrolensing

For sources at redshifts of > 1 the Einstein radius and MOND radius of a point-m ass de ector becom e com parable [equation (26) and Fig. 3]. The resultant m icrolensing lightcurves are then quite di erent, as illustrated in Fig. 6, and there is the possibility of a clean and sim ple test to distinguish between GR, MOND, and other gravitational theories (M ortLock & Turmer 2001).

In order to test these predictions, accurate photom etry of cosm ological m icrolensing by an isolated de ector is required. Such data could be forthcoming from the quasar monitoring programs being undertaken by Walker (1999) and Tadros, Warren & Hewett (2001). The idea of both experiments is to observe quasars seen through galactic or cluster haloes in the hope of a positive detection of com pact dark m atter. If MOND is correct then m any of these targets should show no signs of microlensing, as they lie along empty (i.e. dark) lines-of-sight, which should be devoid of any potential de ectors in this model (e.g. W alker 1994; M ortlock & Tumer 2001). It is thus quite likely that serendipitous observations of m icrolensing m ay provide the desired data, and indeed the spurious peak in the light-curve of gamma ray burst (GRB) 000301C (Sagar et al. 2000, and references therein) may be the result of microlensing (Gamavich, Loeb & Stanek 2000). Unfortunately the uncertainties in the photom etry and lack of know ledge of the source geom etry prevent any discrimination between MOND and GR (Mortlock & Turner 2001). Nonetheless, more events should be forthcom ing, and cosm ological m icrolensing has the potential to be a very clean method by which to measure the de ection law of a point-m ass.



F igure 6.M icrolensing light-curves, m (t) = m $_0$ m (t), calculated assuming MOND (solid lines) and GR (dashed lines).Each panel shows a di erent peak magnication (as labelled), and in each case the E instein radius (i.e. the mass of the de ector) and m inim um impact parameter are chosen to best t the New tonian result.For each value of m $_{max}$ light-curves are for $_{E} = _{M} = 0.0$ (i.e. GR), $_{E} = _{M} = 0.1$ and $_{E} = _{M} = 1.0$.

5 QUASAR LENSING

Since the identi cation of the rst gravitationally-lensed object { Q 0957+561 (W alsh, Carswell & W eym ann 1979) { there have been more than ffy quasar lenses discovered. The image con gurations have been used to m ap the dark m atter in the lens galaxies (e.g. Chen, K ochanek & Hewitt 1995; Chae, Tumshek & K hersonsky 1998; K eeton, K ochanek & Falco 1998), and the fraction of quasars which are lensed places strong limits on the cosm ological m odel (e.g. K ochanek 1996). In the context of a M O ND ian universe, individual lenses can be used to constrain the de ection law of an extended m ass distribution (Section 5.1) and the lens statistics are similarly revealing in a global context (Section 5.2).

5.1 Lensmodeling

If there is no dark m atter then it must be possible to model any quasar lens with a mass distribution that, when integrated along the line-of-sight, also m atches the observed surface brightness of the de ector. O ther mass concentrations along the line-of-sight may also have some in uence (e.g. K eeton, K ochanek & Seljak 1997), but this is potentially a very powerful test of M O N D.

The fact that the three-dim ensional mass distribution is required to perform such a test suggests elliptical galaxies as de ectors, and several cases of lensing by (apparently) isolated ellipticals have already been discovered: e.g. MG 1654+1346 (Langston et al. 1989); MG 1549+3047 (Leh ar et al. 1993); HST 1253 2914 (Ratnatunga et al. 1995); and HST 14176+ 5226 (Ratnatunga et al. 1995). Assum ing that the de ector is a triaxial ellipsoid, the constraints implied by the observed surface brightness distribution leave only one free parameter, which is essentially the unknown extension of the galaxy along the line-of-sight. This is su ciently restrictive that a successful twould probably represent positive evidence in favour of MOND. However prelim inary investigations suggest that such modeling cannot always produce a good to both photom etric and lensing data, which would pose serious problem s for the MOND ian lensing theory put forward in Section 2.

5.2 Lens statistics

The fraction of high-redshift sources that are multiplyin aged increases rapidly with the cosm ological constant as the co-moving volume element in an o-dominated universe is so high (Tumer 1990). K ochanek (1996) used a selection of optical data and sophisticated modeling to show that the low observed number of lenses in plies $_{0} < 0.65$ (with 95 percent con dence), a lim it which is only marginally consistent with the conventional dark matter-dom inated universes preferred by CMB data and high-redshift supernova observations (e.g. Efstathiou et al. 1999). As a MOND ian universe is likely to obey the Friedmann equations (Sanders 1998), these lensing results are completely at odds with the m_0 ' 0:01, 0 ' 0:99 m odel described in Section 1.W ith the matter density limited by nucleosynthesis, the universe must be dom inated by the vacuum energy density in order to satisfy the CMB power spectrum (M cG augh 2000). Thus it seems that no single cosm ological model can explain lens statistics, supernova data and CMB anisotropies within the fram ework of MOND .

One possible aw in the above arguments is the assumed form of the angular diameter distance, which is not known with any certainty in MOND. The lens statistics are mildly sensitive to the distance formula used (Ehlers & Schneider 1986); them ain aim of the supernova observations is to measure the lum inosity distance; and the angular scale of the

rst peak in the CMB power spectrum only implies a at universe if the angular diam eter distance (on degree scales) obeys the standard formul (e.g. Carroll et al. 1992). D espite this form al am biguity, the angular diam eter distance would have to di er quite radically from their form in GR to prevent the low num ber of quasar lenses observed being a serious problem for MOND.

6 CLUSTER LENSING

The central regions of galaxy clusters are very e ective gravitational lenses, as evidenced by giant arcs, the strongly distorted im ages of background galaxies (e.g. K neib et al. 1996). Com bined with the more num erous weakly sheared im ages of background sources, the projected mass distributions of lensing clusters have been convincingly reconstructed in a num ber of cases (e.g. M ellier et al. 1993; H am m er et al. 1997; AbdelSalam et al. 1998). The inferred mass m aps are generally correlated with the distribution of galaxies within the clusters, but there is also strong evidence for dark matter.

In MOND, on the other hand, the lensing signal must be solely due to the cluster m embers (and any gas present). Just as lensing by isolated galaxies o ers a powerful test of MOND (Section 5.1), so does cluster lensing. The correlation between the mass maps and the cluster galaxies is certainly consistent with expectations, but the presence of a large number of de ectors makes a more quantitative analysis problem atic. M ost fundam entally, the net e ect of multiple lenses is not known with any certainty, despite being well-de ned in the particular form alism described in Section 2.Further, even if the lens theory was known, the lack of a thin-lens approxim ation results in a mass of degeneracies, with the line-of-sight location of each cluster galaxy being a free param eter. In som e cases the discrepancy between theory and observation m ight be so severe that this am biguity is unimportant (e.g. Beckenstein & Sanders 1994), but for the moment no strong conclusions regarding MOND can be drawn from cluster lensing.

7 CONCLUSIONS

M OND is a modi cation of inertia (or gravity) which can explain a variety of astronom ical observations that would otherwise im ply the existence of large am ounts of dark m atter. Lacking a relativistic analogue, how ever, M OND m akes no de nite predictions about cosm ology or photon propagation. Sanders (1998) took an em pirical approach to the form er problem with some success, and, in a sim ilar spirit, M ortlock & Turner (2001) showed that the existing galaxygalaxy lensing data are consistent with the sim ple M OND ian theory of gravitational lensing described by Q in et al. (1995). This form alism was extended in Section 2, and can be applied to isolated mass distributions with some con dence, but, due to the counter-intuitive nature of MOND, cannot be extrapolated to multiple de ectors with any certainty. A further com plication is the failure of the thin-lens approximation, which means that any ambiguities in the (threedimensional) luminosity density of a de ector ow through to its lensing properties. These di culties notwithstanding, this tentative theory of MOND ian gravitational lensing is subject to a num ber of observational tests.

MOND is consistent with observations of galaxy-galaxy lensing, although tests for deviation from azim uthal symmetry in the shear signal should be able to discrim in ate unam biguously between dark m atter and m ost alternative gravity theories (Section 3; M ortlock & Turner 2001). Low-optical depth m icrolensing within the local group is unlikely to be a particularly useful in this context, but on cosm ological scales will be a very clean probe of MOND, if su ciently many lensing events are detected (Section 4). If MOND is consistent with such simple lensing observations, more complex scenarios, such as strong lensing by galaxies and clusters, should provide additional constraints (Sections 5 and 6, respectively). Finally, the frequency of strong lensing events is already at odds with MOND, as the m_0 ' 0:01, $_0$ ' 0:99 MONDian cosmology implied by CMB observations (M c-Gaugh 2000) should result in many more multiply-imaged sources than are observed (Section 5.2), although there is som e am biquity in the redshift-distance relationship in such a un iverse.

On balance the form alism described in Section 2 is a reasonable hypothesis for gravitational lensing within the fram ework for MOND, and must be qualitatively correct for isolated de ectors. The theory is subject to a number of tests, although most await the completion of current surveys or further theoretical developm ent. How ever it is likely that any fully relativistic extension of MOND must be com - pletely non-linear to explain all of the above manifestations of gravitational lensing.

ACKNOW LEDGMENTS

The authors acknow ledge a number of interesting discussions with Anthony Challinor, Erwin de Blok, M ike Hobson, G eraint Lewis, Stacy M cG augh, M oti M ilgrom, Bohdan Paczynski, Joachim W am bsganss.D JM was funded by PPARC and this work was supported in part by NSF grant A ST 98-02802.

REFERENCES

- AbdelSalam H.M., Saha P., W illiam s L.L.R., 1998, M N R A S, 294, 734
- A fonso C ., et al., 1999, A & A , 344, L 63
- A lcock C ., et al., 2000, A pJ, 542, 281
- Beckenstein J., Sanders R.H., 1994, ApJ, 429, 480
- Begem an K.G., Broeils A.H., Sanders R.H., 1991, MNRAS, 249, 523
- B inney J. J., Trem aine S., 1987, G alactic D ynam ics. P rinceton U niversity P ress, P rinceton
- Brainerd T.G., Blandford R.D., Smail I.S., 1996, ApJ, 466, 623 CarrollS.M., Press W.H., Turner E.L., 1992, ARA&A, 30, 499

Chae K.H., Turnshek D.A., Khersonsky V.K., 1998, ApJ, 495, 609 Chen G.H., Kochanek C.S., Hew itt J.N., 1995, ApJ, 447, 62 Cheongho H., Gould A., 1996, ApJ, 473, 230 de Bernardis P., et al., 2000, Nature, 404, 955 Dyson F.W., Eddington A.S., Davidson C.R., 1920, Mem.R. Ast. Soc., 62, 291 Efstathiou G., Bridle S.L., Lasenby A.N., Hobson M.P., Ellis R.S., 1999, MNRAS, 303, L47 Ehlers J., Schneider P., 1986, A & A, 168, 57 Felten J.E., 1984, ApJ, 286, 3 Fischer P., et al., 2000, AJ, 120, 1198 Gamavich P.M., Loeb A., Stanek K.Z., 2000, ApJ, 544, L11 G yuk G ., C rotts A ., 2000, A pJ, 535, 621 HammerF., Gioia I.M., Shaya E.J., Teyssandier P., Le Fevre 0., Luppino, G.A., 1997, ApJ, 491, 477 Hannay S., et al., 2001, ApJ, in press Hinshaw G., Krauss L.M., 1987, ApJ, 320, 468 Keeton C., Kochanek C.S., Falco E.E., 1998, ApJ, 509, 561 Keeton C.R., Kochanek C.S., Seljak U., 1997, ApJ, 482, 604 Kneib J.-P., Ellis R. S., Smail I., Couch W. J., Sharples R. M., 1996, ApJ, 471, 643 Kochanek C.S., 1996, ApJ, 466, 638 Kovner I., 1987, ApJ, 312, 22 Langston G. I., et al., 1989, AJ, 97, 1283 Lehar J., Langston G. I., Silber A., Law rence C. R., Burke B. F., 1993, AJ, 105, 847 Linder E.V., 1998, ApJ, 497, 28 M ateo M . L., 1998, ARA & A, 36, 435 M cG augh S.S., 1999, ApJ, 523, L99 M cG augh S.S., 2000, ApJ, 541, L33 M cG augh S.S., de B lok W .J.G ., 1998, A pJ, 499, 66 Mellier Y., Fort B., Kneib J.-P., 1993, ApJ, 407, 33 M ilgrom M ., 1983a, ApJ, 270, 365 Milgrom M., 1983b, ApJ, 270, 371 M ilgrom M ., 1983c, ApJ, 270, 384 Milgrom M., 1997, ApJ, 478, 7 M ilgrom M ., 1998, ApJ, 496, L89 M ortlock D . J., Turner E . L ., 2001, M N R A S, subm itted M ortlock D.J., W ebster R.L., 2000, MNRAS, 319, 860 Natarajan P., Refregier A., 2000, ApJ, 538, L113 Navarro J.F., Frenk C.S., W hite S.D.M., 1995, MNRAS, 275, 720 Navarro J.F., Frenk C.S., W hite S.D.M., 1996, ApJ, 462, 563 PaczynskiB., 1986, ApJ, 304, 1 PaczynskiB., 1996, ARA & A, 34, 419 Q in B., W u X. P., Zou Z. L., 1995, A&A, 296, 264 Ratnatunga K.U., Ostrander E.J., Griths R.E., Im M., 1995, ApJ, 453, L5 Robertson D.S., Carter W.E., 1984, Nature, 310, 572 Sagar R., Mohan V., Pandey S.B., Pandey A.K., Stalin C.S., Castro-Tirado A.J., 2000, Bull. Ast. Soc. India, 28, 499 Sanders R.H., 1994, A&A, 284, L31 Sanders R.H., 1997, ApJ, 480, 492 Sanders R.H., 1998, MNRAS, 296, 1009 Sanders R . H ., 2000, M N R A S, 313, 767 Schneider P., Ehlers J., Falco E. E., 1992, G ravitational Lenses, Springer-Verlag, Berlin Scott D ., W hite M ., C ohn J.D ., PierpaoliE ., M NRAS, submitted Tadros H., Warren S. J., Hewett P. C., 2001, in Kneib J.-P., Mellier Y., Moniez M., Tran Thanh Van J., eds., Cosmological Physics with G ravitational Lensing. Edition Frontiers, in press Tumer E.L., 1990, ApJ, 365, L43 Tytler D ., O'M eara J.M ., SuzukiN ., Lubin D ., 2000 Phys. Scr., 85,12

Walker M.A., 1994, ApJ, 430, 463

Walker M.A., 1999, MNRAS, 306, 504

W alsh D ., Carswell R.F., W eym ann R.J., 1979, N ature, 279, 381 York D.G., et al., 2000, AJ, 120, 1579

This paper has been produced using the R oyal A stronom ical Society/B lackwell Science $\mathbb{B}T_E X$ style le.