

SoK: Automated Vulnerability Repair: Methods, Tools, and Assessments

Yiwei Hu^{1, 2}, Zhen Li^{1, 2, 5}, Kedie Shu², Shenghua Guan^{1, 2}, Deqing Zou^{1, 2, 5}, Shouhuai Xu⁴, Bin Yuan^{1, 2, 5}, Hai Jin^{1, 3}

¹National Engineering Research Center for Big Data Technology and System, Services Computing Technology and System Lab, Hubei Key Laboratory of Distributed System Security, Hubei Engineering Research Center on Big Data Security, Cluster and Grid Computing Lab

²School of Cyber Science and Engineering, Huazhong University of Science and Technology, China

³School of Computer Science and Technology, Huazhong University of Science and Technology, China

⁴Department of Computer Science, University of Colorado Colorado Springs, USA

⁵JinYinHu Laboratory, China

Abstract

The increasing complexity of software has led to the steady growth of vulnerabilities. Vulnerability repair investigates how to fix software vulnerabilities. Manual vulnerability repair is labor-intensive and time-consuming because it relies on human experts, highlighting the importance of Automated Vulnerability Repair (AVR). In this SoK, we present the systematization of AVR methods through the three steps of AVR workflow: vulnerability analysis, patch generation, and patch validation. We assess AVR tools for C/C++ and Java programs as they have been widely studied by the community. Since existing AVR tools for C/C++ programs are evaluated with different datasets, which often consist of a few vulnerabilities, we construct the first C/C++ vulnerability repair benchmark dataset, dubbed VUL4C, which contains 144 vulnerabilities as well as their exploits and patches. We use VUL4C to evaluate seven AVR tools for C/C++ programs and use the third-party VUL4J dataset to evaluate two AVR tools for Java programs. We also discuss future research directions.

1 Introduction

The number of software vulnerabilities has been growing rapidly. For example, in 2023 alone, 30,927 vulnerabilities are added to the *National Vulnerability Database* (NVD), and a majority of them are critical [97]. The large number of vulnerabilities on an annual basis highlights the importance of *Automated Vulnerability Repair* (AVR), which aims to fix vulnerabilities while minimizing, if not completely eliminating, the reliance on domain experts.

In principle, AVR is a special case of *Automated Program Repair* (APR) because the latter aims to fix software defects that include *security defects* (i.e., vulnerabilities) and *functional defects* (i.e., non-vulnerabilities). It is known that an APR technique may not be an effective AVR technique [94, 128] or even applicable to AVR (e.g., the statistical fault localization technique [3]).

The status quo of AVR can be summarized as follows. First, the most closely related prior study is an independent and concurrent SoK [59], which focuses on the patch generation step of the AVR workflow, but not the entire AVR workflow. Moreover, their empirical analysis [59] focuses on four patch generation methods [38, 49, 52, 148] for C/C++ programs via two vulnerability datasets [38, 106], leaving other AVR tools unaddressed. Second, there are surveys on APR that also briefly discuss AVR [39, 47, 77] and on learning-based AVR [150]. However, these surveys do not deal with the entire AVR workflow or other approaches to AVR. Third, there are many empirical studies, such as: [8,94,128] analyze the effectiveness of APR tools; [145] analyzes the effectiveness of pre-trained models for vulnerability repair; and [64, 93] analyze the effectiveness of Large Language Model (LLM) for vulnerability repair. However, these studies do not consider AVR tools. Fourth, there is neither a benchmark nor a unified assessment process for evaluating AVR tools geared towards C/C++ programs because existing studies either use their own datasets [14, 34, 38, 49, 103, 148, 151] or use their own evaluation methods, making it infeasible to compare their results (e.g., some evaluation methods require testing patch validity [38, 49, 103, 148] while others do not [14, 34, 151]). The unsatisfying status quo motivates the present SoK.

Our contributions. This paper makes four contributions. First, we systematize the problem of, and existing solutions to, AVR. We systematize AVR through its three steps of workflow: *vulnerability analysis*, *patch generation*, and *vulnerability validation*. The systematization leads to a number of insights, such as: (i) existing *vulnerability analysis* methods cannot accurately localize vulnerabilities; (ii) template-based *patch generation* methods perform well on specific types of vulnerabilities but lack general applicability; (iii) static analysis-based *patch validation* methods incur high falsenegatives due to their limited rules and the path explosion problem of symbolic executions.

Second, to enable fair comparison between AVR tools, we create the first C/C++ vulnerability repair benchmark dataset, dubbed VUL4C, which contains 144 vulnerabilities associ-

^{*}Zhen Li is the corresponding author.

ated with 23 software products and 19 *Common Weakness Enumeration* (CWE) types [76]. When compared with previous datasets, VUL4C has two features: (i) it provides exploits, vulnerable programs, patches, and methods for triggering vulnerabilities; (ii) it covers a broader range of vulnerabilities, software, and vulnerability types. VUL4C represents a new baseline for AVR research and is available at https://doi.org/10.5281/zenodo.15609776.

Third, we apply VUL4C to evaluate seven AVR tools for C/C++ programs and apply the existing VUL4J dataset to evaluate two AVR tools for Java programs. Our findings include: (i) semantics-based AVR tools outperform learning-based ones in generating high-quality patches; (ii) learning-based AVR tools lack rigorous evaluation methodologies; (iii) the plausible patches generated by semantics-based *patch generation* methods cannot fix the corresponding vulnerabilities but can assist developers in addressing vulnerabilities.

Fourth, the preceding findings inspire us to propose a research roadmap towards tackling the AVR problem. The roadmap highlights the importance of developing effective vulnerability analysis techniques to serve as a foundation of patch generation and developing automated vulnerability validation techniques.

As a side product, we apply VUL4C to evaluate two APR tools for C/C++ programs and the third-party VUL4J to evaluate two APR tools for Java programs. We find: (i) APR models with a stronger code comprehension capability perform better in patch generation, and leveraging multiple models together can perform even better; (ii) APR models employing detailed thought processes in CoT achieve a higher patch generation capability, while lacking vulnerability information causes repair failures.

Paper Outline. Section 2 describes our systematization methodology. Section 3 systematizes automated vulnerability analysis. Section 4 systematizes automated patch generation. Section 5 systematizes automated patch validation. Section 6 presents VUL4C. Section 7 describes our empirical study. Section 8 discusses future research directions. Section 9 concludes the paper.

2 Systematization Methodology

2.1 Terminology and Scope

Terminology. We use the following standard terms [39, 106]. A *test case*, or *test suite*, is often prepared by a software developer to verify whether a program meets its specification. A test case that meets the specification is called a *positive* case; otherwise, it is a *negative* case. An *exploit* is an input that leads to the compromise a security property. A *vulnerability location* is the lines of code (or statements) where a vulnerability resides; a vulnerability *fix location* refers to the lines of code that need to be modified in order to fix a vulnerability; these two locations may or may not be the same

(see examples in Appendix A). A *candidate patch* is a patch that has yet to be validated, meaning it may or may not be valid; a *plausible patch* is a candidate patch that has been validated from a security perspective, but may not truly fix a vulnerability because patch validation may not be thorough enough (e.g., only considering a few test cases) [121].

Scope. We focus on AVR, which often takes the output of a vulnerability detection tool as input. Although AVR is a special case of APR, the literature does not always distinguish them [39, 47, 77, 78], perhaps because some APR techniques can be leveraged for AVR purposes, as shown in the present paper. Nevertheless, the following three aspects highlight the difference between APR and AVR.

- Purpose. AVR deals with vulnerabilities that can be exploited to compromise security properties. APR deals with software defects that make programs behave unexpectedly but may not be exploited to compromise security properties.
- **Input**. AVR often takes one exploit as input for triggering and validating a vulnerability, where the input is often obtained via fuzzing and often difficult to translate into test cases that are required by APR [106]. Whereas, APR often takes as input a set of positive and negative test cases, which are crafted by human developers to localize defects and validate correctness of repaired programs.
- Analysis. AVR often starts with an analysis to localize vulnerabilities (e.g., via the violated security constraints [38, 49] or exploitation behaviors [106]) and then generates patches (e.g., by resolving the violated security constraints [103] or by leveraging exploitation behaviors [151]). The analysis is often specific to vulnerability types, as different types exhibit different characteristics. On the other hand, APR is geared towards repairing the functionality of a program, which is orthogonal to security properties.

The preceding discussion highlights that APR solutions are not sufficient for AVR purposes, and thus the community should treat AVR as a separate research problem.

2.2 AVR Workflow

Figure 1 depicts the AVR workflow in three steps: automated vulnerability analysis, automated patch generation, and automated patch validation, which are highlighted below and elaborated in subsequent sections.

Automated vulnerability analysis. This step takes a vulnerable program as input (e.g., the output of a vulnerability detector), analyzes the vulnerable program, and outputs useful vulnerability characteristics (e.g., vulnerability type, violated security property, root cause, vulnerability location, fix location). There are four approaches to automated vulnerability analysis: (i) *value-flow analysis*, which tracks the propagation of data and control in a program; (ii) *formal analysis*, which leverages mathematical modeling and logical reasoning; (iii) *symbolic execution*, which replaces program variables with symbolic expressions and systematically explores execution

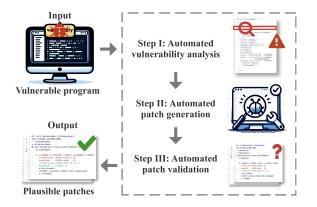


Figure 1: AVR workflow (three steps)

paths; (iv) *statistical analysis*, which leverages statistical features to identify correlations.

Automated patch generation. This step generates one or multiple *candidate patches* for a given vulnerability. There are four approaches: (i) *search-based*, which searches candidate patches in a pre-defined patch space; (ii) *template-based*, which leverages abstract patch templates; (iii) *semanticsbased*, which leverages program semantics; and (iv) *learningbased*, which leverages deep learning.

Automated patch validation. This step determines the validity of a candidate patch generated in the preceding step, rejecting or validating it as a *plausible patch*. There are two approaches to patch validation: (i) *static analysis-based*, which verifies a candidate patch without executing the patched program; (ii) *dynamic analysis-based*, which executes a patched program with the exploit and test cases in question (if available) and observes the program's runtime behavior.

2.3 Identifying AVR Literature

We use Google Scholar to search for papers published in the CORE2023 A/A* conferences [29] or top-tier journals (TDSC, TIFS, TSE, TOSEM, ESE, TC) between 2000 and 2024 using the following eight keywords: *vulnerability repair*, *vulnerability fix, vulnerability patch, vulnerability patch generation, vulnerability fix generation, automated vulnerability repair, automated vulnerability fix,* and *automated vulnerability patch.* For each keyword, we consider the first 100 entries ranked by relevance given by Google Scholar. This leads to 800 papers for our manual examination based on their technical relevance, which results in 32 papers, including: (i) 27 papers that present 27 AVR tools, respectively; (ii) five empirical studies on vulnerability repair.

For each of the 32 papers, we use the snowballing approach [125] (as in [67]) to identify other relevant papers published in CORE2023 A/A* conferences [29] or top-tier journals, leading to 38 additional papers that present 37 AVR tools and one empirical study. In total, we obtain 32 + 38 = 70 papers

for systematization, including 64 AVR tools and six empirical studies. Figure 2 highlights the 64 AVR tools in terms of their workflow. Table 1 compares the 64 AVR tools via attributes that will be described in Sections 3-5.

3 Automated Vulnerability Analysis

3.1 Value-flow Analysis

This approach employs code analysis tools (e.g., Joern [138]) to generate program representations, such as *Control Flow Graphs* (CFGs) and *Data Flow Graphs* (DFGs), and then analyzes these graphs to infer violations of security properties and localize vulnerabilities. This approach is type-sensitive as different vulnerability types require different inference rules.

There are 13 methods in this approach. (i) LeakFix [36] and MemFix [55] leverage CFGs to analyze allocation/deallocation states of objects and identify memory leaks. (ii) IntPTI [16] and IntPatch [143] analyze types and value ranges of expressions to identify potential integer errors. (iii) ContractTinker [120] uses program slices to generate contextual dependency graphs and extract vulnerable code snippets. (iv) SMARTSHIELD [149] analyzes control flows and data manipulations to derive bytecode-level control flow and data flow dependencies for matching vulnerability patterns. (v) Rupair [46] traces data flows (from allocation points to usage points) to recognize buffer overflow vulnerability paths. (vi) FixMeUp [109] analyzes data flow and control flow dependencies via interprocedural program slicing, and then uses them to recognize missing access control logic and extract Access Control Templates (ACTs). (vii) SkyPort [107] employs static value-flow analysis to extract the semantic logic of vulnerability injection. (viii) [105] identifies unsafe library functions via control-flow, data-flow, and pointer analysis. (ix) CIntFix [17] identifies (tolerable) C integer errors by leveraging the shortest-path from each node to a security-critical node in the use-def graph. (x) Elysium [32] uses taint analysis to conduct bytecode-level value-flow analysis and infer the context needed by vulnerability patching. (xi) SAVER [44] uses the Object Flow Graph (OFG) to track the event flow of heap objects and identify memory error patterns and their associated code paths. (xii) RLFixer [117] tracks propagation paths of resource objects to identify how they escape the context of their creation methods. (xiii) AutoPAG [63] uses static dataflow-based backward taint propagation to identify the statements that cause out-of-bounds vulnerabilities.

This approach often incurs prohibitive computational overheads because tracking value propagation in complex programs can lead to an exponential path growth, and often fails to accurately parse and/or analyze code.

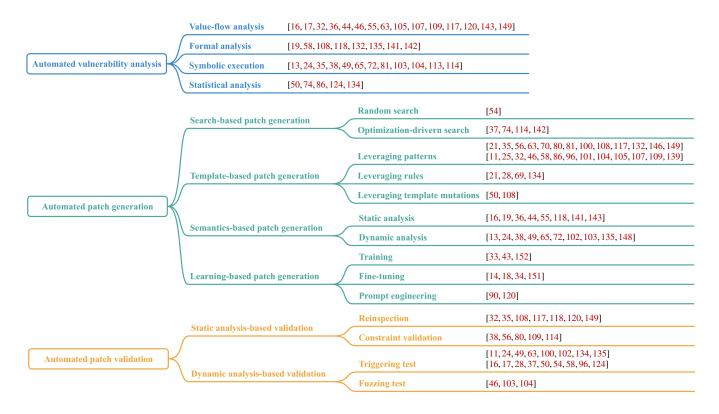


Figure 2: Characterizing the 64 AVR tool through AVR workflow: vulnerability analysis, patch generation, and patch validation

3.2 Formal Analysis

This approach uses formal analysis [126] to identify the security properties that are violated and determine unsafe program states. There are seven methods in this approach. (i) Remedy [19] constructs a semantic model of regex to identify potentially unsafe states, while using Deterministic Finite Automaton (DFA) to represent violations of security properties and assist patch synthesis. (ii) [141] uses DFA to model web application inputs and identify potential code injection. (iii) TAPFixer [142] uses model checking to determine whether security properties hold. (iv) VULMET [135] reasons the weakest precondition to convert patch-incurred changes into hot patch constraints. (v) SmartFix [108] uses a formal verification tool, VeriSmart [53], to perform mathematical proofs on contracts, while using regression detection assertions to generate patch verification conditions. (vi) FootPatch [118] uses Separation Logic [92] to model program heap states and uses the Frame Inference technique [5] to detect violations of heap safety properties. (vii) CONCH [132] uses inference rules to localize code triggering null pointer dereference errors.

This approach requires comprehensive modeling and verification of a target program, and thus encounters two challenges: (i) the inherent difficulty in creating accurate models for realworld programs, and (ii) the potential state space explosion that can render exhaustive verification infeasible.

3.3 Symbolic Execution

This approach uses symbolic variables and constraint solvers to explore program paths, derive path conditions, and identify the input conditions that can trigger vulnerability.

There are 11 methods in this approach. (i) Angelix [72] uses controlled symbolic execution to extract angelic forests (which is a representation of program behaviors) and capture repair constraints associated with suspicious expressions. (ii) Errdoc [113] analyzes vulnerability information related to error handling code. (iii) SymlogRepair [65] uses Symbolic Execution of Datalog (SEDL) to describe path constraints related to vulnerabilities. (iv) KARMA [13] performs symbolic execution on both vulnerable functions and candidate functions in parallel to determine whether they are semantically equivalent. (v) Senx [49] uses a hybrid execution engine to run programs at the LLVM IR instruction level and gathers vulnerability information. (vi) OSSPatcher [24] uses a multi-path exploration to extract function-level binary characteristics. (vii) Definery [114] uses symbolic execution to derive path constraints and state effects of smart contracts, and uses symbolic summaries to identify the execution paths that violate

Table 1: Comparison	of the 64	AVR tools
---------------------	-----------	-----------

Sector at 1131 Sector at 131 Sector	School & Line School &							1			the 04 AVK lot	15						
Scale al, Lin North Source S	$ \begin{array}{ c c c c c c c c c c c c c c c c c c c$	Method	Venue	Fix level	Language		Analysis		Generation	Validation	Analysis attributes		Generation attri	butes		Valid	ation attributes	:s
Scale al, Lin North Source S	$ \begin{array}{ c c c c c c c c c c c c c c c c c c c$									sed		i		i i	i -	i i	1	i i
Scale al, Lin North Source S	$ \begin{array}{ c c c c c c c c c c c c c c c c c c c$						is u			ba ed				1	1	1	1	1
Scale al, Lin North Source S	$ \begin{array}{ c c c c c c c c c c c c c c c c c c c$						lys	sis	_	is-					1	1	1	
Scale al, Lin North Source S	$ \begin{array}{ c c c c c c c c c c c c c c c c c c c$						sis	aly	b sed	lys 54				i	i -	i i		i °e
Scale al, Lin North Source S	$ \begin{array}{ c c c c c c c c c c c c c c c c c c c$					2	A aly	λn	ed base ase	vsi	ry 2	es	- ⁷	es		1	es	
Scale al, Lin North Source S	$ \begin{array}{ c c c c c c c c c c c c c c c c c c c$					12	ow Ana c E	l l	sas c-b cs-b	A jat	ili	1 8	l ii	: ą	÷.	5	l ĝ	10
Scale al, Lin North Source S	$ \begin{array}{ c c c c c c c c c c c c c c c c c c c$					sif	-Fl dl/	ic	ntic late	hi A	cat	i g	at at	fea -	lar	i ĝ	fea	alg i
Case of Lipit NSE 13 Some C Y V V D - -	Scher af, [11] Scher af, [12] Scher af, [13] Scher af, [14] Scheraf, [14] Scher af, [14] Scher af					Ses	nb ma	tist	na nb]	uar tic	ji ji	1 1	j je	1 1	1 8	1 8 1	5	1 ¥
Case of Lipit NSE 13 Some C Y V V D - -	Scher af, [11] Scher af, [12] Scher af, [13] Scher af, [14] Scheraf, [14] Scher af, [14] Scher af					¥°.	Val For	Sta	Ser ler	O sta	d v	- E	d d	- E	6	i B	ਿੰਦ	Sar Sar
Biologenery Starter	Biologenerity ASP is Same C V V V P BO P BO <t< td=""><td>Colore et al. (21)</td><td>ICCEP:12</td><td>C</td><td>C</td><td></td><td>F</td><td>•,</td><td></td><td></td><td></td><td></td><td></td><td></td><td></td><td></td><td></td><td><u> </u></td></t<>	Colore et al. (21)	ICCEP:12	C	C		F	•,										<u> </u>
Valid Fig DSORE 71 Sore bins Y V V - - - 0 FP Poss 101 - Inffit [16] ANST Sore Dirit V V N P F GMM P Poss 101 Inffit [16] ANST Sore CC V V N P	Disk E Source Disk Image Image <t< td=""><td></td><td></td><td></td><td></td><td></td><td></td><td></td><td>•</td><td></td><td></td><td></td><td></td><td>· ·</td><td></td><td></td><td>-</td><td></td></t<>								•					· ·			-	
Sade 1 (B) (CPC 2) Sade 1 (B) (CPC 2) Sade 1 (B) (CPC 2) (CPC 2) (D) (P) (P) (P)	Stater (14) CPC 2 Some App Image (1) State (1) </td <td></td> <td></td> <td></td> <td></td> <td></td> <td>~</td> <td></td> <td>~</td> <td>~</td> <td></td> <td></td> <td></td> <td></td> <td></td> <td></td> <td>PP</td> <td></td>						~		~	~							PP	
CONCIL (12) USEND SEC2 Source C in a X V V V NPD P NPD	SCHCH (15) USENN SEC 2 Same Char Y Y P NPD	VuRLE [70]	ESORICS'17	Source	Java	X			~		-	- 1		P	Prog.	MH	-	i -
CORM. [12] USRN. SEC2 Some Oran Y V V V P NPP P NPP P NPP P NPP P NPP P NPP	NAME DESIRE Series Constraint Y Y Y P NPD	Seader [146]	ICPC'22	Source	Java	~			~		-	_	CM	! P	Prog.	MH	-	
Imbrillion ABE 7 Source C V V V III P BC P BC P P P	martine Altern Source C V V BL D P BL D BL		USENIX SEC'24		C/Java	x	~		~		NPD	P	NPD	P	Prog.	MH	-	
Intrack [1] ESOBES [19] Same C/r X V V D, D0 P D, D0 P Same All P Same P Same All P Same Sa	anfraka [14] ISORES [15] Seare Off-re Y P D, BO P D, BO P D, BO P State MB P C P State MB P A MB P A MB P A MB P A MB P P MB P MB P MB MB					~	~		~	· ·	IE	i p		i p	Prog.	SH	PP & T	- i _
Deads 119 USE 18 Sec:e Oright of P P NP P SPRD 411 SPR	SCRETA Starce Orbos V V V Inspektado P SMPS, M.B., B.L. P Sur. M.H. PPAT C SMPELA SKST Skore C V V M.S. PLOP P PR.J. M.B. P P.J. M.B. P P.J. M.B.							_				D		D				<u> </u>
SMEER [1] INSE 20 Same C V V V Membry Times P M.B. (CAF P Membry Times P Membry Times P Membry Times P Membry Times P <td>SMRE [14] ICSE 30 Same C V V ICSE 30 Mamey Earmer P ML (20 LA) P ML (20 LA) P Reg. ME - N CARDWID (0) ASE 30 Same C V V V ML - ML (20 LA) P Reg. ME - P Reg. ME Reg. Reg.<</td> <td></td> <td></td> <td></td> <td></td> <td></td> <td>•</td> <td></td> <td></td> <td></td> <td></td> <td></td> <td></td> <td>1 1</td> <td></td> <td></td> <td>- DD 0 7</td> <td></td>	SMRE [14] ICSE 30 Same C V V ICSE 30 Mamey Earmer P ML (20 LA) P ML (20 LA) P Reg. ME - N CARDWID (0) ASE 30 Same C V V V ML - ML (20 LA) P Reg. ME - P Reg. ME Reg. Reg.<						•							1 1			- DD 0 7	
Mache [S] ESKC.958 Source (SF) (S S) Concert (SF) (S S) Source (SF) (S S) Concert (SF) (SF) (S S) Concert (SF) (SF) (SF) (SF) (SF) (SF) (SF) (SF)	Matchi Martin SourceSectors 10Sectors 10Sectors 10Sectors 10Sectors 10Pictors 10Picto									V				· ·	Stat.			
Ladie [6] ISB 15 Some C X V ML P ML P PR PR PR PR PR ML P PR ML PR PR ML PR ML PR	Lather (b) ICSF 15 Some C X V ML P ML P Program ML Program ML Program ML Program ML Program ML Program ML Program						~		~						Prog.		-	1 -
Lakher [17] ASE:25 Some In-Scorp V V - - ML P Prof. MP PF Linker [17] SECOSE: 25 Some Jan V V V MS P R. P P.	LathFiel00 ASE23 Same Incoding V V I - - NL P Prof. ML Prof. ML Prof. ML Prof. ML Prof. ML Prof. ML	MemFix [55]	ESEC/FSE'18	Source	C		~		~		ML, DF, UAF	Р	ML, DF, UAF	P	Prog.	MH	-	~
Lakher [17] ASE:25 Some In-Scorp V V - - ML P Prof. MP PF Linker [17] SECOSE: 25 Some Jan V V V MS P R. P P.	LathFiel00 ASE23 Same Incoding V V I - - NL P Prof. ML Prof. ML Prof. ML Prof. ML Prof. ML Prof. ML	LeakFix [36]	ICSE'15	Source	C	×	~		~		ML	i P	ML	i P	Prog.	MH	-	1 -
RLFNer [11] ESEC/SE2 3 Source Jma X V V N RL P RL P Pog - PP AumAD [10] Aue CY Same C V V V V OB PA L ODG PA L ODG PA L Same PA L PA L PA L PA L Same PA L	BLF Sort [11] BLC SEP 21 Source Jour V V PL BL P PD PL PP PD Sum 2 PP L PP				JavaScript	~			~	· ·	_	-		P		MH	PP & T	
Rends [10] SkF 22 Source $ V$ V	Skendy [1] Skep 2 Source O V DoS P DoS P Suc N - - - - /</td <td></td> <td></td> <td></td> <td></td> <td></td> <td>4</td> <td>-</td> <td></td> <td>•</td> <td>PI</td> <td>I P</td> <td></td> <td></td> <td></td> <td></td> <td></td> <td><u> </u></td>						4	-		•	PI	I P						<u> </u>
AutoPG 01 AutoCS 07 Source CC++ V V OOB $P \& E$ OOB $P \& E$ State MI $P P \& E$ VFK1[0] LSEP23 Source Low V V String ME and ME $P \& E$ <td>Nambé (p) AuleCS 107 Source OCC++ Y V V OBB P & E OCB P & E Sust NIII P P & E VEX.101 CSS 127 Source DCR V V V NIII P = NIII NIIII NIIII NIIII NIIII NII</td> <td></td> <td></td> <td></td> <td>Java</td> <td></td> <td>•</td> <td>_</td> <td></td> <td>-</td> <td></td> <td></td> <td></td> <td>- r</td> <td></td> <td></td> <td>11</td> <td></td>	Nambé (p) AuleCS 107 Source OCC++ Y V V OBB P & E OCB P & E Sust NIII P P & E VEX.101 CSS 127 Source DCR V V V NIII P = NIII NIIII NIIII NIIII NIIII NII				Java		•	_		-				- r			11	
NPEX 169 CSE*2 Source Dea V V - - - NPE PAE State C PP Yiel, 141 ISSTP 16 Source CP+178 V V V V Sing Viewership PE Sing Viewership PE Sing Viewership PE Piez Piez Piez Yie al, 1141 ISSTP 30 Source CC++ V V Mile PE Sing Viewership PE Piez Piez <td< td=""><td>VFRX [6] ICSE 22 Source Joan V V - - NPE NP</td><td></td><td></td><td></td><td>-</td><td></td><td></td><td></td><td>-</td><td></td><td></td><td></td><td></td><td>1 P</td><td></td><td>1 -</td><td>-</td><td></td></td<>	VFRX [6] ICSE 22 Source Joan V V - - NPE NP				-				-					1 P		1 -	-	
Vin [154] USE 19 Source CC++dard Y V V NRE P & E NRE	Firs [14] ISE 19 Source CC+ulos X V NE PA E NE PA E Page MII PP AT - San [40] SSTV in Sarce CC+ulos X V Source PB Start MII PP AT - - Sarce CC+ulos X V V BOB CD PA E BOB CD PA E BOB CD PA E PB E						~				UOB	Ρ&Ε						
Yur at [14] ISSTA is Source PIP K V V V String Waterability P Prog. MH P	Nu cal [111] Strict Strict Strict Strict Strict P Strict P P No. No. <td></td> <td></td> <td></td> <td></td> <td></td> <td></td> <td></td> <td>~</td> <td></td> <td>-</td> <td>- I</td> <td></td> <td></td> <td>Stat.</td> <td></td> <td></td> <td>1 -</td>								~		-	- I			Stat.			1 -
Vie at 1414) SST(r) Source PH P V V V String Waterability P P NH	Mr ad. [11]SSTMSSTMOPSSTMVVSSTMSSTMNPSSTMNPSSTMNPSSTMPNNNPNNN <td>VFix [134]</td> <td></td> <td>Source</td> <td>C/C++/Java</td> <td></td> <td></td> <td>~</td> <td>~</td> <td>~</td> <td></td> <td>P&E</td> <td></td> <td>P&E</td> <td>Prog.</td> <td>MH</td> <td>PP & T</td> <td>-</td>	VFix [134]		Source	C/C++/Java			~	~	~		P&E		P&E	Prog.	MH	PP & T	-
See: [9] See: [9] Source CC++ ¥ V V BO. RE: [0] P & E Bod. RE: [0] P & E Bod. RE: [0] P & E /</td <td>Sact [9] SAF 19 Source CC+++ Y V B0. BC, 10 P AE B0. BC, 10 P AE Post PAE Post Post Post</td> <td>Yu et al. [141]</td> <td>ISSTA'16</td> <td>Source</td> <td>PHP</td> <td>X</td> <td>~</td> <td></td> <td>~</td> <td></td> <td>String Vulnerability</td> <td>Р</td> <td>String Vulnerability</td> <td>i P</td> <td></td> <td>MH</td> <td>-</td> <td></td>	Sact [9] SAF 19 Source CC+++ Y V B0. BC, 10 P AE B0. BC, 10 P AE Post PAE Post Post Post	Yu et al. [141]	ISSTA'16	Source	PHP	X	~		~		String Vulnerability	Р	String Vulnerability	i P		MH	-	
Eurochics [38] TOSBN'30 Source CC++ V V V MRV P & E MRV MRV MRV	Strate						~		~	· ·		'P&F		' P&F			PP & F	- i _
CPR [103] PID:11 Source CC++ V V - - GPP & E NP2 & E NP3 & E	CPR [102] PLD [21] Source CC++ V V I GP PA E NM PF & E NM <							_		· ·								<u> </u>
Valar [14] ISST 22 Source CC++ V V V MR GP PB ING Easter at [14] Noully IS Source CC++ V V V MRV P & E Source CC++ V GP P & E Source CC++ V GP P & E GP P & E GP P & E GP P & E GP P & E Source CC++ V GP P & E Source Source Source CC++ V	Valine III BI ISST 22 Source CC++ V V V MR PA E MR PR E PR E <t< td=""><td>CDD [102]</td><td></td><td></td><td></td><td></td><td></td><td></td><td></td><td>-</td><td>IVINV</td><td></td><td></td><td></td><td>Dress</td><td></td><td>- DD & F</td><td></td></t<>	CDD [102]								-	IVINV				Dress		- DD & F	
CrashBaguri [10] TOSBM24 Source $OC++$ V V MRW P & E MRW P & E Net	CrashEquil [10] TOSIN 24 Source CC++ V V MRV P & E MRV P & E P mc P P & E								•	· ·	-	1		P&T	Prog.		PP&E	
Harer et 1(3) Noutley 18 Source CC++ V Image et 1(3) Noutley 18 Source CC++ V VARepair [14] ESE722 Source CC++ V -	Inter et al. [4] NumPri P3 Source CC++ X V -										-			1 P			-	1 -
SPVF [12] ISBC 32 Source CC+++Ye · · - - - OP P Func. AH - VRepart [14] TSE 23 Source CC++ · · - - GP P Func. AH - VRepart [14] TSE 23 Source CC++ · · - - GP P Func. AH - VOM [31] TOSEM 24 Source CC++ · · · - - GP P Func. AH - - - - GP P P Func. AH - - - - - - - - - -	SPVF [15] ESE 22 Source CC++Phone X \checkmark $ -$						~		~	· ·	MRV	P&E			Prog.	SH	PP & E	~
SHYF [12] ESE 22 Source CC+++Pyton X V GP P Fac. VRepari [14] TSE 23 Source CC+++ V GP P Fac. AH VRepari [14] TSE 23 Source CC+++ V GP P Fac. AH VREpari [14] TSE 23 Source CC+++ V - GP P Fac. AH GP P Fac. AH GP P Fac. AH P AH PA AH	SWP [15] ESE 2 Source CC++ physical X -	Harer et al. [43]		Source	C/C++	X			~		-	· –		ı P	 Func. 	I —	-	1 -
Valkepair [13] ESEC/SFP: 22 Source CC++ V $$	Nukleyar [14] ESEC/SSE? Source OC++ V - - - - GP Pine. MH - - - - GP Pine. MH - - - - GP Pine. MH - - - GP Pine. MH - - - - GP Pine. MH - - - GP Pine. MH - - - GP Pine. MH - - - - GP Pine. MH Pine.	SPVF [152]	ESE'22	Source	C/C++/Pvthon	X			~		-	-	GP	P	Func.		-	
VR-pair [14] TSE 23 Source $CC++$ V $$ <td>VRepart [14] TSE 23 Source $Dot C++$ V $-$<td></td><td></td><td></td><td></td><td></td><td></td><td>_</td><td></td><td></td><td>_</td><td>•</td><td></td><td>I P</td><td></td><td>MH</td><td>-</td><td><u> </u></td></td>	VRepart [14] TSE 23 Source $Dot C++$ V $ -$ <td></td> <td></td> <td></td> <td></td> <td></td> <td></td> <td>_</td> <td></td> <td></td> <td>_</td> <td>•</td> <td></td> <td>I P</td> <td></td> <td>MH</td> <td>-</td> <td><u> </u></td>							_			_	•		I P		MH	-	<u> </u>
SeqTams(18)TSE 23SourceJavaVImage: SeqTams(18) $ -$ <	SecTrans [18] TBE 23 Source Java V $ -$	VBanair [14]									_			+ D				
VigMatrix TotseW24 Source $CC+4/3a$ V $ -$	Viol (33) TOSM '24 Source CC++										-	-					_	
ValMaser [15] ICSE '24 Source C/C++ V · <th< td=""><td>Valuation (15)1 ICSE 24 Source $CC++$ V V V $-$<td></td><td></td><td></td><td></td><td></td><td></td><td></td><td></td><td></td><td>-</td><td>-</td><td></td><td></td><td></td><td></td><td>-</td><td></td></td></th<>	Valuation (15)1 ICSE 24 Source $CC++$ V V V $ -$ <td></td> <td></td> <td></td> <td></td> <td></td> <td></td> <td></td> <td></td> <td></td> <td>-</td> <td>-</td> <td></td> <td></td> <td></td> <td></td> <td>-</td> <td></td>										-	-					-	
PachNews[104] TOSKM 20 Source C V V OP PA HP GP PA HP GP PA HP File. MII PPA T SRMORT [107] USENIX SEC'21 Source C V V Injection Vulnerabilities PA HP Injection	Datablewen [104] TOSEN720 Source C V V GP P & P GP P & HP GP P & HP GP P & HP GP P & HP File. MII GP P & HP GP F & F GP GP P & GP GP GP <										-	ı – ı		1 P			-	1 =
FixMorp [10] ISSTA21 Source C V V	Hindorph [10] ISSN 25721 Source C V V Image of the second sec	VulMaster [151]	ICSE'24	Source	C/C++/Java	~			~		-	-	GP	P	Func.	MH	-	
FixMorp [10] ISSTA21 Source C V V	Hindorph [10] ISSN 25721 Source C V V Image of the second sec	PatchWeave [104]	TOSEM'20	Source	C/C++	~	~		~	· ·	GP	P & HP	GP	P & HP	Prog.	MH	PP & T	1 -
SKYPORT [107] USENIX SEC22 Source PHP K V V Injection Vulnerabilities P & HP Injection Vulnerabilities <t< td=""><td>SKYPORT [107] USENIX SEC22 Source PH K V V Injection Vulnerabilities P & HP Injection Vulnerabilities P & HP Point P = Te PMIH Point C Source C V - - OP P & HP Point Pint Pint Pint Pint Pint Pint V V - - OP P & HP Pint Pint Pint - - - OP P & HP Pint Pint - - - - OP P & HP Pint Pint Pint Pint - - - OP Pint Pint X V V OP Pint Pint Pint X V V OP Pint Pint Pint X V V OP Pint Pint Y V Pint Y Pi</td><td></td><td></td><td></td><td></td><td>~</td><td></td><td></td><td>~</td><td></td><td>-</td><td>_</td><td></td><td>1 P & HP</td><td></td><td>MH</td><td></td><td></td></t<>	SKYPORT [107] USENIX SEC22 Source PH K V V Injection Vulnerabilities P & HP Injection Vulnerabilities P & HP Point P = Te PMIH Point C Source C V - - OP P & HP Point Pint Pint Pint Pint Pint Pint V V - - OP P & HP Pint Pint Pint - - - OP P & HP Pint Pint - - - - OP P & HP Pint Pint Pint Pint - - - OP Pint Pint X V V OP Pint Pint Pint X V V OP Pint Pint Pint X V V OP Pint Pint Y V Pint Y Pi					~			~		-	_		1 P & HP		MH		
TSBPORT [139) CCS 23 Source C V - - - - - GP P & HP File. MH - - - - GP P & HP File. MH - - - - GP P & HP GP P & HP P P & HP P </td <td>SHPORT [19] CCS 23 Source C V V - - - - GP P & HP File MH - V KARMA [13] USENX SEC20 Biany CC++ X V GP P GP P GP P Busc - P<</td> <td>SKYPOPT [107]</td> <td></td> <td></td> <td></td> <td></td> <td></td> <td>_</td> <td></td> <td></td> <td>Injustion Vulnarshilities</td> <td>D&UD</td> <td></td> <td></td> <td></td> <td></td> <td></td> <td><u> </u></td>	SHPORT [19] CCS 23 Source C V V - - - - GP P & HP File MH - V KARMA [13] USENX SEC20 Biany CC++ X V GP P GP P GP P Busc - P<	SKYPOPT [107]						_			Injustion Vulnarshilities	D&UD						<u> </u>
PPathF [90] ISSTA24 Source $OC++$ \checkmark \checkmark $ -$ Dobs $-$	PPaHE [90] ISSTN 24 Source C/C++ V $ -$						•	_			injection vulnerabilities	rænr					-	
KARMA [13] USENIX SEC 17 Binary $OCC++$ X V V GP P GP P Func. - P & E Func. - - P & E Func. - P & E P	KARMA [1]USENX SEC 20Binay $CC++$ XVV CP P P								v		-	i -					-	~
VULMET[13] USENX SEC20 Binary CC++ X V V GP P & HP GP P & HP GP P & HP Func. - PP & T OSSPacher[24] NDSS'19 Binary CC++ X V V GP P & HP Ford - P & E<	UULMET[13] UUSENIX SEC20 Binary $CC++$ X V V GP P & HP GP P & HP $Fonc$ $ PP$ & E $-$ SSRetack [1] TDSC'13 Binary $CC++$ X V GP P & HP GP P & P P GC P P SR S										-					MH	-	1 -
SakStack [11]TDSC'13BinaryC/C++XVBOP & EProgP & TESPach [25]PLDI'20BinaryC/C++XVVGPP & HPFinsPP & EESPach [25]PLDI'20BinaryC/C++XVVGPP & PP & EPP & EReges:Scalpel [58]USENX SEC22Source-XVVDoSPBOPP & Stat.SHPP & EReges:Scalpel [58]USENX SEC22Source-XVVVDoSPBOPPogP & ERepair [64]ACSAC21SourceC/C++VVVTigger Action Programming-Trigger Action Programming	Staffstack [11] TDSC'13 Binary C/C++ X V - - BO P & E Pog - P & E Pog - P & E Pog - P & E	KARMA [13]		Binary			~		~				GP	P	Func.	-	-	
OSSPacher[24] NDSS'19 Binary CC++ X V V GP P&HP GP P&HP Func. - PP &E FindMelp11091 NDSS'13 Source PHP X V V AC P AC P Source PP &E FindMelp109 RegerScalpe[158] USENX SEC'22 Source - X V V DOS P DoS P Stat. Stat. Stat. PP &E P For AC P DoS P Stat. Stat. Stat. PP &E P DoS P DoS P Stat. Stat. Stat. PP &E P E DoS P Stat. Stat. Stat. V V DoS P DoS DoS P Stat. Stat. M PP &E T T P E T POG AT POG AT POG AT POG Stat. Stat. <td>DSSPatch [24] NDSS 19 Binary C/C++ X V GP P APP GP P APP P Prot. - P P E P P P E P P P E - P P E - P P E P P P E P P P E P Stat Stat Stat P P E P P P E P Stat Stat Stat P P E P P E P P P E P Stat Stat</td> <td>VULMET [135]</td> <td>USENIX SEC'20</td> <td>Binary</td> <td>C/C++</td> <td>X</td> <td>~</td> <td></td> <td>~</td> <td>· ·</td> <td>GP</td> <td>• P & HP</td> <td>GP</td> <td>• P & HP</td> <td>· Func.</td> <td>1 -</td> <td>PP & E</td> <td>1 -</td>	DSSPatch [24] NDSS 19 Binary C/C++ X V GP P APP GP P APP P Prot. - P P E P P P E P P P E - P P E - P P E P P P E P P P E P Stat Stat Stat P P E P P P E P Stat Stat Stat P P E P P E P P P E P Stat	VULMET [135]	USENIX SEC'20	Binary	C/C++	X	~		~	· ·	GP	• P & HP	GP	• P & HP	· Func.	1 -	PP & E	1 -
OSSPacher[24] NDSS'19 Binary CC++ X V V GP P&HP GP P&HP Func. - PP &E FindMelp11091 NDSS'13 Source PHP X V V AC P AC P Source PP &E FindMelp109 RegerScalpe[158] USENX SEC'22 Source - X V V DOS P DoS P Stat. Stat. Stat. PP &E P For AC P DoS P Stat. Stat. Stat. PP &E P DoS P DoS P Stat. Stat. Stat. PP &E P E DoS P Stat. Stat. Stat. V V DoS P DoS DoS P Stat. Stat. M PP &E T T P E T POG AT POG AT POG AT POG Stat. Stat. <td>DSSPatch [24] NDSS 19 Binary C/C++ X V GP P APP GP P APP P Prot. - P P E P P P E P P P E - P P E - P P E P P P E P P P E P Stat Stat Stat P P E P P P E P Stat Stat Stat P P E P P E P P P E P Stat Stat</td> <td>SafeStack [11]</td> <td>TDSC'13</td> <td>Binary</td> <td>C/C++</td> <td>X</td> <td></td> <td></td> <td>~</td> <td>· ·</td> <td>-</td> <td>-</td> <td>BO</td> <td>P&E</td> <td>Prog.</td> <td></td> <td>PP & T</td> <td></td>	DSSPatch [24] NDSS 19 Binary C/C++ X V GP P APP GP P APP P Prot. - P P E P P P E P P P E - P P E - P P E P P P E P P P E P Stat Stat Stat P P E P P P E P Stat Stat Stat P P E P P E P P P E P Stat	SafeStack [11]	TDSC'13	Binary	C/C++	X			~	· ·	-	-	BO	P&E	Prog.		PP & T	
EOPach [25]PLDT 20BinaryOCC++FortranVV $ -$ </td <td></td> <td></td> <td></td> <td></td> <td></td> <td></td> <td>4</td> <td>_</td> <td></td> <td></td> <td>GP</td> <td> D & HD</td> <td></td> <td></td> <td></td> <td>1 -</td> <td></td> <td></td>							4	_			GP	D & HD				1 -		
FindeUp [109] NDSS 13 Source PHP X V AC P AC P AC P Stat SH PP & E T RepacsAcalP [58] USENX SEC22 Source Rusi X V V DOS P BOO P BOO P Prog. - P PP & T Repact/PG [51] USENX SEC24 - - V V V BO P BOO P BOO P Prog. - - PP & T GenProg [54] TSE'12 Source C/C++ V V V Error Handling P Error Error Handling P	FixMeD [109] NDSS'13 Source PHP X V AC P AC P AC P Stat SH PP & Et - Regerschapt [35] USENXSC22 Source Rust X V V DOS P DOS P Stat SH PP & Et - Regerschapt [34] USENXSC22 Source C/C++ V V V BO P BO P BO P Pog. - - PP & Et - Gradpe [34] USENXSC24 Source C/C++ V V V P First Hadling P Error Handling P Error Handling P Error Handling P First Hadling P R H PP & T - Start [31] EST(F) Source C/C++ X V V Information Flow Leakage P & T Information Flow Leakage P &		PLDE20				•			-					Prog		mat	
RegesScalpe[158] USENIX SEC 22 Source · × ·	BegesGalpel [58] USENIX SEC'21 Source - P % T P % T P % T P % T P % T P % T P % T P % T P % T P % T P % T								<u> </u>					1 P	Prog.	-	ND 0 D	
Rupart [46]ACSAC'21SourceRustXVVBOPBOPPor-PPor-PPor-PPor-PPorPPartTTT <th< td=""><td>Rupat [6] ACSAC'21 Source Rust X V V BO P BO P Prog. PP & T Image of the programming of the</td><td></td><td></td><td></td><td>РНР</td><td></td><td>V</td><td></td><td><u>v</u></td><td>~</td><td></td><td></td><td></td><td>P</td><td></td><td>SH</td><td></td><td></td></th<>	Rupat [6] ACSAC'21 Source Rust X V V BO P BO P Prog. PP & T Image of the programming of the				РНР		V		<u>v</u>	~				P		SH		
TAPEwer [142]USENX SEC 24//////Trigger Action Programming-Trigger Action Programming <td>TAPEFace [142] USENIX SEC 24 -</td> <td></td> <td></td> <td></td> <td>-</td> <td></td> <td>~</td> <td></td> <td>~</td> <td></td> <td></td> <td></td> <td></td> <td>1 P</td> <td></td> <td>1 -</td> <td></td> <td>1 -</td>	TAPEFace [142] USENIX SEC 24 -				-		~		~					1 P		1 -		1 -
TAPFixer [142] USENX SEC 24 -<	TAPFixe [142] USENIX SEC 24 -<	Rupair [46]		Source	Rust		~	_ 7	~	<i>v</i>				· ·	Prog.		PP & T	1 -
GenProg [54] TSE'12 Source CC++ V V - - - GP P&T NHI PP&T HyperG1[74] ASE'21 Source CC++ V V Error Handling P Error Handling P Error Handling P Error Handling P &T Stat. MH PAT HyperG1[74] ASE'21 Source CC++ X V - Error Handling P Error Handling P &T Pog. - GP P&T NBC - - GP P&T NBC - - GP P&T NBC P NBC NBC P NBC P NBC <	GamPag [54]TSE 12SourceC/C++VVVC/DP&TStat.MHPP &T-HyperGl [74]ASE 21SourceC/C++VVInformation Flow LakageP&TInformation Flow LakageP&TNmc.MHPP &T<	TAPFixer [142]		-	-		~		V		Trigger Action Programming	- 1	Trigger Action Programming	i –	i –	1 -	-	1 -
Errober [113]ESEC/FSE'17SourceCC++VVError HandlingPError HandlingPError HandlingPFunce,IHHyperGI [74]ASE'21SourceCC++VVInformation Flow LeakageP & TInformation Flow LeakageP & TFunce,	Error Handling ESEC/FSE'17 Source CC++ V V Image: Constraint of the second secon	GenProg [54]		Source	C/C++	~			V	~		-			Stat.	MH	PP & T	
Hyperd1[74] ASE'21 Source CC++ X V Information Flow Leakage P&T Information Flow Leakage P&T Prog. -	HyperGI [74] ASE '21 Source C/C++ X V Information Flow Leakage P.X Information Flow Leakage P.X Information Flow Leakage P.X Prog. - - - - - - - - - - - - - - - - DEF Def Def Information Flow Leakage P.X Inf						Y		~		Error Handling	P					_	<u> </u>
Fix2Fit [37]ISSTN 19SourceCC++VVGPP&TProg.MHPP&TShaw et al, [105]DSN 14SourceCC++XVBOPBOPBOPBOPStat.SH-Angelix [72]ICSE'16SourceCC++XVVBOPBO. Dangling PointerP & EBO, Dangling PointerP & EPProg.MHPP & TAngelix [72]ICSE'16SourceCC++VVPPPPProg.MHPPTOther JUT 17TC'19SourceCC++VVPP<	Fir2Ent [3]ISSTA 19SourceC/C++VVC/PP/A TProg.MHPP & T-Exterminator [86]PLD1'07BinaryC/C++XVBOPBOPBOPStillStillStillStillStillStillStillStill<						•	~								·	_	<u> </u>
Shaw etal [105]DSN'14SourceC/C++XVVBOPBOOPBOOPStatStAngelix [72]ICSE'16SourceC/C++VVVBO, Dangling PointerP&EBO, Dangling PointerPPBO, Dangling PointerPBO, Dangling PointerPPPointerPPointerPPointerPPointerPPointerPPointerPPointerPPointerPPointerPPointerPPointerPPointerPPointerPPPointerPPP </td <td>Shaw etal. [105] DSN'14 Source C/C++ X V M BO P BO P BO P State I - P C/C V</td> <td>Fix2Eit [37]</td> <td></td> <td></td> <td></td> <td></td> <td></td> <td>•</td> <td>-</td> <td></td> <td>mormation riow Leakage</td> <td>1 00 1</td> <td></td> <td>D.B.T</td> <td> Drog</td> <td>MU</td> <td> рр.е. т</td> <td></td>	Shaw etal. [105] DSN'14 Source C/C++ X V M BO P BO P BO P State I - P C/C V	Fix2Eit [37]						•	-		mormation riow Leakage	1 00 1		D.B.T	Drog	MU	 рр.е. т	
Exterminator [86] PLDP'07 Binary CC++ X V BO, Dangling Pointer P & E BO, Dangling Pointer P & E Prog. - <td>Exterminator [86]PLDP'07BinaryC/C++XVBO, Dangling PointerP&EBO, Dangling PointerP&EBO, Dangling PointerP&EPogClaff's [17]ICSE'16SourceC/C++VVV-P-PPog.MHClaff's [17]TC'19SourceCVVVIEPIEPProg.MHPP * T-CDR6p [69]AsiaCCS'16SourceJavaXVVCMPFile.MHPP * T-VBEFix [28]SANER17SourceJavaXVVNPEP&TFile.MHPP & T-Vemer et al. [124]ICSE'09SourceCXVVGPPGPPStat.MHPP & T-SymlogRepair [65]ESEC/FSE'23Source-VVVOBOBPP & E-SMARTSHIELD [149]SANER'20BytecodeSolidityVVVNPCData LakagePNPD, Data LakagePPoscPP & TPP & EPP & EPP & EPP & EPP & EPP & EPP & ENH-<td></td><td></td><td></td><td></td><td></td><td></td><td></td><td>*</td><td>- -</td><td>-</td><td></td><td></td><td>ral</td><td>Prog.</td><td></td><td></td><td></td></td>	Exterminator [86]PLDP'07BinaryC/C++XVBO, Dangling PointerP&EBO, Dangling PointerP&EBO, Dangling PointerP&EPogClaff's [17]ICSE'16SourceC/C++VVV-P-PPog.MHClaff's [17]TC'19SourceCVVVIEPIEPProg.MHPP * T-CDR6p [69]AsiaCCS'16SourceJavaXVVCMPFile.MHPP * T-VBEFix [28]SANER17SourceJavaXVVNPEP&TFile.MHPP & T-Vemer et al. [124]ICSE'09SourceCXVVGPPGPPStat.MHPP & T-SymlogRepair [65]ESEC/FSE'23Source-VVVOBOBPP & E-SMARTSHIELD [149]SANER'20BytecodeSolidityVVVNPCData LakagePNPD, Data LakagePPoscPP & TPP & EPP & EPP & EPP & EPP & EPP & EPP & ENH- <td></td> <td></td> <td></td> <td></td> <td></td> <td></td> <td></td> <td>*</td> <td>- -</td> <td>-</td> <td></td> <td></td> <td>ral</td> <td>Prog.</td> <td></td> <td></td> <td></td>								*	- -	-			ral	Prog.			
Angelix [72]ICSE'16SourceCC++VVV-PPPPPPPPPCClntFix [17]TC'19SourceCVVVIEPPIEPPPPPPPTCPFPFPFPFPFPFPFPFPFPFPFFPFFPFFF </td <td>Angelix [72] ICSE'16 Source CC++ V V V ICSE'16 P</td> <td></td> <td></td> <td></td> <td></td> <td></td> <td>~</td> <td></td> <td>v</td> <td>l</td> <td></td> <td></td> <td></td> <td>1 P</td> <td></td> <td>SH</td> <td>-</td> <td>1 =</td>	Angelix [72] ICSE'16 Source CC++ V V V ICSE'16 P						~		v	l				1 P		SH	-	1 =
Claffix [17]TC 19SourceC \checkmark \checkmark \checkmark \downarrow	Clarifix [17]TC'19SourceCVVIEPIEPProg.MHPP & T-CDRep [69]AsiaCCS'16SourceJavaXVVCMPFile.MHPP & T-CDRep [69]AsiaCCS'16SourceJavaXVVCMPFile.MHPP & T-Weimer et al. [124]ICSE'09SourceCXVVGPP& TGPPStat.MHPP & T-Veimer et al. [124]ICSE'09SourceCXVVGPP& TGPPStat.MHPP & T-SymlogRepair [65]ESEC/FSE'23Source-VVGPPOBNPD, Data LeakagePNPD, Data LeakagePNPD, Data LeakagePProg.MHSMARTSHIELD [149]SANER'20BytecodeSolidityVVVNPD, Data LeakagePNPD, Data LeakagePProg.MHPP & E-SGUARD [81]S&P'21SourceSolidityVVVNPDRE, AR, PBagerous tx.originPFuncPP & T-PP & T-EVMPatch [96]USENIX SEC'21BytecodeSolidityVVVVAC, IOPFuncPP & T-EVMPatch [96]USENIX							~	<u> </u>		BO, Dangling Pointer		BO, Dangling Pointer			-	-	
Chaffix [17]TC '19SourceC \checkmark \checkmark \checkmark \checkmark \checkmark IEPIEPP	Chaffx [17] TC'19 Source C V V V IE P IE P IE P Net MH PP & T - CDRep [69] AsiaCCS'16 Source Java X V - - CM P Net NH PP & T - - CM P NH NP NH PP & T - - CM P NH NP NH PP & T - - CM NP NE NH PP & T - - CM NP NE NH PP & T - - NH PP & T - NH PP & T - NH PP & T - - NH PP & T - NH	Angelix [72]	ICSE'16				~		~		-		-	P	Prog.	MH	-	1 -
$ \begin{array}{c c c c c c c c c c c c c c c c c c c $	$ \begin{array}{c c c c c c c c c c c c c c c c c c c $		TC'19			~	~		~	~	IE	I P	IE	I P		MH	PP & T	· -
NPEEris [28] SANER'17 Source Java \checkmark \checkmark \checkmark \checkmark \checkmark $ -$ NPE $ P \& T P cot.$ MH PP & T Weinner et al. [124] ICSE'19 Source C X \checkmark \checkmark \checkmark GP $P \& T$ $GP \& T$ $P \& T$ <t< td=""><td>NPEFri [28] SANER'17 Source Java V V - - NPE PÅT Pog. MH PP ÅT - Weiner et al. [124] ICSE'09 Source C X V V GP PÅT GP PÅT GP PÅT SOURCE Source JAva X V V GP PÅT GP PÅT GP PÅT SOURCE JAva MH PP ÅT - - AM PP ÅT - - AM PP ÅT - - PÅT GP PÅ SOURCE JAva X V V OD OD P DP DP SOURCE SOURCE JMH PP ÅT - - PP ÅT OD DP DP DP DP DP DP DP DR DA DA</td></t<> <td></td> <td></td> <td>Source</td> <td></td> <td></td> <td></td> <td></td> <td>~</td> <td></td> <td></td> <td></td> <td>СМ</td> <td>P</td> <td></td> <td></td> <td>_</td> <td></td>	NPEFri [28] SANER'17 Source Java V V - - NPE PÅT Pog. MH PP ÅT - Weiner et al. [124] ICSE'09 Source C X V V GP PÅT GP PÅT GP PÅT SOURCE Source JAva X V V GP PÅT GP PÅT GP PÅT SOURCE JAva MH PP ÅT - - AM PP ÅT - - AM PP ÅT - - PÅT GP PÅ SOURCE JAva X V V OD OD P DP DP SOURCE SOURCE JMH PP ÅT - - PP ÅT OD DP DP DP DP DP DP DP DR DA			Source					~				СМ	P			_	
Weimer et al. [124] ICSE'09 Source C X V V GP P&T GP P&T GP P&T PAR [50] ICSE'13 Source Java X V V GP P GP GP <t< td=""><td>Weimer al. [124]ICSE'09SourceCXVVGPP&TGPP&TGPP&TStat.MHMP P&T-SymlogRepair [65]ESEC/FSE'23SourceJavaXVVGPPGPPGPPStat.MHPP &T-SymlogRepair [65]ESEC/FSE'23Source-VVMNPD, Data LeakagePNPD, Data LeakagePPorc.MHSMARTSHIELD [149]SANER'20BytecodeSolidityVVVOGB, Unchecked External Call, Dangerous tx.originPNECPP & E-EVMPatch [96]USENIX SEC'21BytecodeSolidityVVVRE, AR, Dangerous tx.originPRE, AR, Dangerous tx.originPFuncPP & T-EVMPatch [96]USENIX SEC'21BytecodeSolidityVVVRE, AC, AR, Unchecked Calls, DoSPFuncPP & T-Elysium [32]RAID'22BytecodeSolidityVVVGPPGPPProg.MHPP & T-SmartFix [108]ESEC/FSE'23SourceSolidityVVVGPPPPp, MHPP T-SmartFix [108]ESEC/FSE'23SourceSolidityVVVSolidityPProg.MHPP T-</td><td></td><td></td><td></td><td></td><td></td><td></td><td></td><td></td><td></td><td>-</td><td></td><td></td><td> - р.е.т</td><td></td><td></td><td>PP & T</td><td></td></t<>	Weimer al. [124]ICSE'09SourceCXVVGPP&TGPP&TGPP&TStat.MHMP P&T-SymlogRepair [65]ESEC/FSE'23SourceJavaXVVGPPGPPGPPStat.MHPP &T-SymlogRepair [65]ESEC/FSE'23Source-VVMNPD, Data LeakagePNPD, Data LeakagePPorc.MHSMARTSHIELD [149]SANER'20BytecodeSolidityVVVOGB, Unchecked External Call, Dangerous tx.originPNECPP & E-EVMPatch [96]USENIX SEC'21BytecodeSolidityVVVRE, AR, Dangerous tx.originPRE, AR, Dangerous tx.originPFuncPP & T-EVMPatch [96]USENIX SEC'21BytecodeSolidityVVVRE, AC, AR, Unchecked Calls, DoSPFuncPP & T-Elysium [32]RAID'22BytecodeSolidityVVVGPPGPPProg.MHPP & T-SmartFix [108]ESEC/FSE'23SourceSolidityVVVGPPPPp, MHPP T-SmartFix [108]ESEC/FSE'23SourceSolidityVVVSolidityPProg.MHPP T-										-			 - р.е.т			PP & T	
PAR [50]ICSE'13SourceJavaXVVGPPGPPStatSHPP&TSymlogRepair [65]ESEC/FSE'23Source $-$ VVVNPD, Data LeakagePNPD, Data LeakagePPog.NH $-$ SMARTSHIELD [149]SANER'20BytecodeSolidityXVVVNDC, Data LeakagePNDC, Data LeakagePPog.NH $-$ SGUARD [81]S&P'21SourceSolidityVVVNDC, Data LeakagePFunc. $-$ PP & EEVMPatch [96]USENIX SEC'21BytecodeSolidityVVVRE, AR, Dagerous txoriginPFunc. $-$ PP & TElysium [32]RAID'22BytecodeSolidityVVVRE, AR, GPRE, AC, AR, Unchecked Calls, DoSPFunc. $-$ PP & TDeFinery [114]ASE'22SourceSolidityVVVGPPGPPGPPP & Drog.NHPP & TDeFinery [114]SEY22SourceSolidityVVVGPGPPGPPP<	PAR [50] ICSE'13 Source Java X V V GP P GP P Stat. SH PP & T - SymlogRepair [65] ESECFSE'23 Source - V V NPD, Data Leakage P NPD, Data Leakage NPD NPD NPD <td></td> <td></td> <td></td> <td></td> <td></td> <td></td> <td></td> <td>*</td> <td></td> <td>- CP</td> <td>D & T</td> <td></td> <td></td> <td></td> <td></td> <td></td> <td></td>								*		- CP	D & T						
SymlogRepair [65] ESEC/FSE'23 Source - V V NPD, Data Leakage P NPD, Data Leakage P Prog. MH - SMARTSHIELD [149] SANER'20 Bytecode Solidity V V OB, OB, OB, OB, OB, P Prog. MH - SMARTSHIELD [149] SANER'20 Bytecode Solidity V V V P P P Func. - PP & E SGUARD [81] S&P'21 Source Solidity V V P RE, AR, P RE, AR, P Func. - PP & T EVMPatch [96] USENIX SEC'21 Bytecode Solidity V V V - - AC, IO P Func. - PP & T Elysium [32] RAID'22 Bytecode Solidity V V V RE, AC, AR, P RE, AC, AR, P Func. - PP & T DeFinery [114] ASE'22 Source Solidity V V V GP P GP P GP P P P P P P P P P P P <td>SymlogRepair [65] ESEC/FSE'23 Source - / / SymlogRepair [65] ESEC/FSE'23 Source - / / / / NPD, Data Leakage P NPD, Data Leakage P Prog. MH - - - - PP & Func. -</td> <td></td> <td></td> <td></td> <td></td> <td></td> <td></td> <td></td> <td>*</td> <td>•</td> <td></td> <td></td> <td></td> <td>r & f</td> <td></td> <td></td> <td></td> <td></td>	SymlogRepair [65] ESEC/FSE'23 Source - / / SymlogRepair [65] ESEC/FSE'23 Source - / / / / NPD, Data Leakage P NPD, Data Leakage P Prog. MH - - - - PP & Func. -								*	•				r & f				
SMARTSHIELD [149] SANER'20 Bytecode Solidity X Y Y Y OOB, OOB, OOB, OOB, SMARTSHIELD [149] SANER'20 Bytecode Solidity X Y Y Unchecked External Call, Post-Call State Change P Unchecked External Call, Post-Call State Change P Func. - PP & E SGUARD [81] S&P'21 Source Solidity Y Y RE, AR, Dangerous txorigin P Rec. AR, P P Func. - PP & T EVMPatch [96] USENIX SEC'21 Bytecode Solidity Y Y Y P Rec. AR, P RE, AR, Dangerous txorigin P Func. - PP & T Elysium [32] RAID'22 Bytecode Solidity Y Y Y Rec. AR, P Rec. AR, P Rec. AR, Rec. AR, P P Func. - PP & T DeFinery [114] ASE'22 Source Solidity Y Y Y GP P GP P GP P Pore, MH PE T DeFinery [114] ASE'22 Source Solidity Y Y Y GP P GP P GP P Pore, MH PE T <td>SMARTSHIELD [149] SANER'20 Bytecode Solidity X V V OOB, Unchecked External Call, Post-Call State Change P OOB, Unchecked External Call, Post-Call State Change P Func. - PP & E SGUARD [81] S&P'21 Source Solidity V V RE, AR, Dangerous tx.origin P Rec, AR, Dangerous tx.origin P Func. - PP & E - EVMPatch [96] USENIX SEC'21 Bytecode Solidity V V V RE, AR, Dangerous tx.origin P Func. - PP & T - EVMPatch [96] USENIX SEC'21 Bytecode Solidity V V V RE, AC, AR, Unchecked Calls, DoS P Func. - PP & T - Elysium [32] RAID'22 Bytecode Solidity V V V RE, AC, AR, Unchecked Calls, DoS P Func. - PP & T - DeFinery [114] ASE'22 Source Solidity V V V Solidity V Bit Call, Dangerous tx.origin P Pog. MH PP & T - SmartFix [108] ESEC/FSE'23 Source Solidity V V V Solidity P <td< td=""><td></td><td></td><td></td><td>Java</td><td></td><td></td><td>~</td><td>~</td><td><u> </u></td><td></td><td>· ·</td><td></td><td>P</td><td></td><td></td><td>PP & T</td><td></td></td<></td>	SMARTSHIELD [149] SANER'20 Bytecode Solidity X V V OOB, Unchecked External Call, Post-Call State Change P OOB, Unchecked External Call, Post-Call State Change P Func. - PP & E SGUARD [81] S&P'21 Source Solidity V V RE, AR, Dangerous tx.origin P Rec, AR, Dangerous tx.origin P Func. - PP & E - EVMPatch [96] USENIX SEC'21 Bytecode Solidity V V V RE, AR, Dangerous tx.origin P Func. - PP & T - EVMPatch [96] USENIX SEC'21 Bytecode Solidity V V V RE, AC, AR, Unchecked Calls, DoS P Func. - PP & T - Elysium [32] RAID'22 Bytecode Solidity V V V RE, AC, AR, Unchecked Calls, DoS P Func. - PP & T - DeFinery [114] ASE'22 Source Solidity V V V Solidity V Bit Call, Dangerous tx.origin P Pog. MH PP & T - SmartFix [108] ESEC/FSE'23 Source Solidity V V V Solidity P <td< td=""><td></td><td></td><td></td><td>Java</td><td></td><td></td><td>~</td><td>~</td><td><u> </u></td><td></td><td>· ·</td><td></td><td>P</td><td></td><td></td><td>PP & T</td><td></td></td<>				Java			~	~	<u> </u>		· ·		P			PP & T	
SMARTSHIELD [149] SANER'20 Byteode Solidity X V V OOB, V OOB, Unchecked External Call, Post-Call State Change OOB, P OOB, Post-Call State Change OOB, P OOB, Post-Call State Change P Doucked External Call, Post-Call State Change P Func. P PP & E SGUARD [81] S&P'21 Source Solidity V V RE, AR, P P RE, AR, Dagerous txorigin P Func. P Prince MH EVMPatch [96] USENIX SEC'21 Bytecode Solidity V V V - - AC, IO P Func. - PP & T Elysium [32] RAID'22 Bytecode Solidity V V V RE, AC, AR, Unchecked Calls, DoS P Func. - PP & T DeFinery [114] ASE'22 Source Solidity V V V GP P GP P GP P Ponc. P PP & T DeFinery [114] ASE'22 Source Solidity V V IO. Ether-Leak, RE, P Ponc. P Ponc Proc MH P	SMARTSHIELD [149] SANER'20 Bytecode Solidity X V V OOB, V OOB, Post-Call State Change P File - PP & File - SGUARD [81] S&P'21 Source Solidity V V V Bytecode Source Source Solidity V V P Induced State Change P RE, AR, Dangerous tx.origin P Ren. - P Proc. MH - - EVMPatch [96] USENIX SEC'21 Bytecode Solidity V V V RE, AC, AR, Unchecked Calls, DoS P RE, AC, AR, Vuchecked Calls, DoS P RE, AC, AR, Unchecked Calls, DoS P RE, AC, AR, Vuchecked Calls, DoS P RE, AC, AR, Vuchecked Calls, DoS P File - PP & T - SmartFix [108] ESEC/FSE'23 Source Solidity V V V Source Solidity P Prog. MH PP -	SymlogRepair [65]	ESEC/FSE'23	Source	-	~	~		~			I P		1 P	Prog.	MH	-	1 -
SqUARD [81] S&P'21 Source Solidity Image: Constraint of the state (Shange) Post-Call State (Shange) <td>SQUARD [81] S&P 21 Source Solidity Image: Constraint of the synthetic constraint of the syntheticonstraint of the syntheterm of the synthetic consynthetic constrai</td> <td></td> <td>1</td> <td>-</td> <td></td> <td></td>	SQUARD [81] S&P 21 Source Solidity Image: Constraint of the synthetic constraint of the syntheticonstraint of the syntheterm of the synthetic consynthetic constrai														1	-		
SqUARD [81] S&P'21 Source Solidity Image: Constraint of the state (Shange) Post-Call State (Shange) <td>SQUARD [81] S&P 21 Source Solidity Image: Constraint of the synthetic constraint of the syntheticonstraint of the syntheterm of the synthetic consynthetic constrai</td> <td>SMARTSHIELD [149]</td> <td>SANER'20</td> <td>Bytecode</td> <td>Solidity</td> <td>X</td> <td>~</td> <td></td> <td>~</td> <td>~</td> <td>Unchecked External Call.</td> <td>P</td> <td>Unchecked External Call.</td> <td>i P</td> <td>Func.</td> <td>i – 1</td> <td>PP & E</td> <td>i –</td>	SQUARD [81] S&P 21 Source Solidity Image: Constraint of the synthetic constraint of the syntheticonstraint of the syntheterm of the synthetic consynthetic constrai	SMARTSHIELD [149]	SANER'20	Bytecode	Solidity	X	~		~	~	Unchecked External Call.	P	Unchecked External Call.	i P	Func.	i – 1	PP & E	i –
SGUARD [81] S&P'21 Source Solidity Image: Constraint of the state	SGUARD [81] S&P '21 Source Solidity Image: constraint of the state						-			1.		i -		i	1	i i		i i
SOURD[81] Set 21 Source	SGUARD[81] Set 21 Source Sou							_								-	h	
EVMPatch [96] USENIX SEC'21 Bytecode Solidity Image: Constraint of the second se	EVMPatch [96] USENIX SEC'21 Bytecode Solidity Image: Constraint of the second s	SGUARD [81]	S&P'21	Source	Solidity	~	~		~			Р		P	Func	MH	-	
Elysium [32] RAID '22 Bytecode Solidity Image: Control of the system of t	Elysium [32] RAID '22 Bytecode Solidity Image: Constraint of the probability of the probabili										Dangerous tx.origin			1	1	i –		
Ensumini 2.1 RAID 22 Bytecode Solidity V V V Unchecked Calls, DoS P Unchecked Calls, DoS P Punc. - PP & I DeFinery [114] ASE'22 Source Solidity V V GP P GP P OP P Poge. MH PP ET Source Solidity V V V GP P IO, Ether-Leak, RE, P Poge. MH PP ET	Lipsum [52] RAID 22 Bytecode Solidity V V V V $Unchecked Calls, DoS$ P $Unchecked Calls, DoS$ P $Punc.$ $ PP R I$ $-$ DeFinery [114] ASE'22 Source Solidity V V O OP P OP P $Prog.$ MH $PP R T$ $-$ SmartFix [108] ESEC/FSE'23 Source Solidity V V V P $Pogerous tx.origin P Pog. MH PP - $	EVMPatch [96]	USENIX SEC'21	Bytecode	Solidity	~			~	· ·	-			I P	Func.	1 - 1	PP & T	- i -
Ensumini 2.1 RAID 22 Bytecode Solidity V V V Unchecked Calls, DoS P Unchecked Calls, DoS P Punc. - PP & I DeFinery [114] ASE'22 Source Solidity V V GP P GP P OP P Poge. MH PP ET Source Solidity V V V GP P IO, Ether-Leak, RE, P Poge. MH PP ET	Lipsum [52] RAID 22 Bytecode Solidity V V V V $Unchecked Calls, DoS$ P $Unchecked Calls, DoS$ P $Punc.$ $ PP R I$ $-$ DeFinery [114] ASE'22 Source Solidity V V O OP P OP P $Prog.$ MH $PP R T$ $-$ SmartFix [108] ESEC/FSE'23 Source Solidity V V V P $Pogerous tx.origin P Pog. MH PP - $	El.,			C -1: J.m.						RE, AC, AR,	D	RE, AC, AR,	I D	Eur	1	DD 6 T	
DeFinery [114] ASE'22 Source Solidity V V V GP P GP P GP P Trog. MH PP&T	DeFinery [114] ASE'22 Source Solidity Image: Constraint of the state o	Erysium [32]	KAID 22	Буtecode	Solidity	"	~		v	1 r		i P		i P	Func.	; =	PP&I	- i -
Smorthy (10) ESEC/25E'22 Source Soliding of a long line of IO, Ether-Leak, RE, D IO, Ether-Leak, RE, D Door MH DD	SmartFix [108] ESEC/FSE'23 Source Solidity 🖌 🖌 🖌 🖌 🖌 IO, Ether-Leak, RE, P IO, Ether-Leak, RE, Suicidal, Dangerous tx.origin P Prog. MH PP -	DeFinery [114]	ASE'22	Source	Solidity	~	~		~	~		P		P	Prog	MH	PP & T	
SmartFix [108] ESEC/FSE'23 Source Solidity V V V P Super-Leas, RC, p OLDER-Leas, RC, P Prog. MH PP	Suicidal, Dangerous tx.origin Suicid				,		•	-	•	-					1	<u>.</u>		+-
1 Suicidal, Dangerous tx, origin . 1 Suicidal, Dangerous tx, origin .	Suicidal, Dangerous tx.origin Suicidal, Dangerous tx.origin	SmartFix [108]	ESEC/FSE'23	Source	Solidity	~	~		~	*	IO, Ellier-Leak, KE,	Р	Cuisidal Dan	i P	Prog.	MH	PP	i -
	ContractTinker [120] ASE/24 Source Solidity V V V GP P GP P Func. – PP V									L	Suicidal, Dangerous tx.origin	1	Suicidal, Dangerous tx.origin	1	1	1		

Accessibility: X = the code is not open-source or the open-source link is not accessible; v' = the code is open-sourced and accessible. Applicability: IO = Integer Overflow; IE = Integer Errors; BO = Buffer Overflow; NPD = Null Pointer Dereference; NPE = Null Pointer Exception; ML = Memory Leak; 2 DF = Double Free; UAF = Use After Free; RL = Resource Leak; BC = Bad Cast; OOB = Out-of-bound; AC = Access Control; MRV = Memory-related Vulnerability;

CM = Cryptographic Misuses; DoS = Denial of Service; RE = Reentrancy; AR = Arithmetic; GP = General Purpose; - = not available or unknown.

Input features: P = Program; E = Exploit; HP = Human Patch; PP = Patched Program; T = Test Case; - = not available or unknown.

4 Granularity: the granularity of AVR-generated patches, where Prog. = Program; File. = File; Stat. = Statement.

Edit type: SH = Single-Hunk; MH = Multi-Hunks; - = not available or unknown.

Rank algorithm: 🖌 = a method uses a rank algorithm to sort the generated patches; - = a method does not use any rank algorithm to sort the generated patches.

user-defined functional properties. (viii) PatchWeave [104] uses symbolic execution to identify vulnerability constraints and maps them to semantically equivalent locations in a target program. (ix) SGUARD [81] uses bounded symbolic execution to generate path-complete symbolic traces and identify dependencies related to four types of vulnerabilities. (x) ExtractFix [38] and CrashRepair [103] use symbolic execution

to identify fix locations via constraint propagation and enable root cause analysis [136, 137, 147]. (xi) BovInspector [35] uses symbolic execution and bidirectional reachability analysis to narrow down the scope of vulnerability path exploration.

This approach requires continuous exploration of a program's execution paths and obtaining constraints via a constraint solver. Thus, it encounters two challenges: (i) the

exponential growth of execution paths (incurred by loops, branches, or recursion) forces incomplete exploration, potentially overlooking vulnerabilities; and (ii) complex operations (e.g., cryptographic functions, floating-point arithmetic) often generate constraints that are beyond the reach of current SMT solvers, causing timeouts or false negatives.

3.4 Statistical Analysis

This approach uses statistical features to identify correlations between vulnerability patterns and code characteristics. It then uses these correlations to analyze code, recognize their potential vulnerabilities, and determine their locations. There are three methods in this approach. (i) Exterminator [86] employs randomized heap memory layout and probabilistic canary checks to differentiate buffer overflows and dangling pointer errors to identify the memory operations responsible for these vulnerabilities. (ii) HyperGI [74] uses information entropy to quantify information leakage and uses program slices to locate the information leakage point. (iii) PAR [50], VFix [134], and [124] employ statistical analysis and congestion values [20] for root cause analysis [7, 91, 133] and vulnerability localization.

This approach demands numerous tests for identifying statistical correlations. It often incurs high false-positives because it uses statistical correlations rather than program semantics.

4 Automated Patch Generation

4.1 Search-based Patch Generation

This approach formulates patch generation as a search problem so that code snippets are iteratively modified and recombined to produce candidate patches. It often uses search algorithms (e.g., genetic programming [51]) to identify repairs from typically a vast patch space. Existing methods in this approach can be divided into two categories:

- **Random search**. These methods explore the patch space through random perturbations/mutations, meaning they lack explicit objective functions for optimization. For instance, GenProg [54] iteratively generates program variants via mutation and crossover, evaluates them via test cases, and selects the best-performing variants that pass all tests.
- **Optimization-driven search**. These methods use objective functions (e.g., test pass rate [37] and code quality metrics [74]) to steer the exploration while leveraging heuristic rules or optimization techniques to narrow down the search space. Five methods belong to this category. (i) Fix2Fit [37] uses fuzzing and the test pass rate to refine the partitioning of the patch space. (ii) HyperGI [74] uses a fitness function to balance security and functionality preservation to guide genetic algorithms in generating patches. (iii) Definery [114] uses valid and invalid execution traces to direct

the search. (iv) [124] prunes the search space by discarding the variants that fail all test cases and applying weighted sampling. (v) TapFixer [142] uses negated-property reasoning to perform abstraction-refinement and identify patches.

This approach is largely agnostic to vulnerability types because it mutates code. However, the *random search* methods suffer from a low efficiency incurred by the vast search space with a high likelihood of timeout [8]. The *optimization-driven search* methods encounter two challenges: (i) the search space explosion incurred by the combinatorial complexity of program mutations, and (ii) the patch overfitting that the generated patches can pass the test cases but cannot fix the vulnerability in question.

4.2 Template-based Patch Generation

This approach uses abstract patch templates to synthesize candidate patches, where templates are defined manually or derived from (e.g.) historical vulnerability fixes [70]. Existing methods in this approach can be divided into three categories:

- Leveraging patterns. These methods use pre-defined patterns to generate candidate patches. Nine methods belong to this category. (i) BovInspector [35] uses mapping between vulnerable APIs and their secure counterparts to address buffer overflow vulnerabilities. (ii) Rupair [46] fixes buffer overflows via argument lifting and inserting guards composed of specific statement sequences. (iii) RegexScalpel [58] identifies vulnerable regex patterns to fix Re-DoS vulnerabilities. (iv) [105] uses mapping between unsafe library functions and safe functions to prevent buffer overflow vulnerabilities. (v) FixMeUp [109] takes explicit mapping between sensitive operations and correct accesscontrol checks as input. (vi) CONCH [132] leverages three abstract patch templates to conduct NULL pointer checks. (vii) Binary-level repair methods [11,25,86] employ predefined byte-level patch templates. (viii) Smart contract repair methods [32, 81, 96, 108, 149] use predefined patch templates specific to vulnerability types. (ix) Other methods use their own abstract patch templates, which may be derived from secure coding practices [21, 117, 146] or historical vulnerability patches [56, 63, 70, 80, 100, 101, 104, 107, 139].
- Leveraging rules. These methods use pre-defined rules to generate candidate patches, where pre-defined rules are transformation rules or logic rules that typically involve grammatical analysis or check the presence of a statement before applying an abstract patch template. Four methods belong to this category. (i) CIntFix [21] fixes C integer errors by elevating the precision of arithmetic operations according to a set of code transformation rules. (ii) NPEFix [28] uses nine strategies to repair null pointer exceptions. (iii) CDRep [69] defines seven rules to fix cryptographic misuse vulnerabilities. (iv) VFix [134] defines two sets of rules to determine how to add NULL pointer checks and initialization operations under different conditions.

• Leveraging template mutations. These methods adapt patch templates to contexts via template mutations. Two methods belong to this category. (i) PAR [50] extracts 10 common fix templates from developer patches, and then mutates these templates to identify high-fitness variants and iteratively generate plausible patches. (ii) SmartFix [108] defines six atomic repair templates for five distinct vulnerability types to produce various combinations of the six atomic repair templates (guided by the number of alarms that are reduced in the validation process).

This approach can generate quality candidate patches for specific types of vulnerabilities. Its effectiveness depends on the quality of the abstract patch templates, and the approach may fail due to its poor adaptability in dealing with abstract patch templates (Appendix B presents two examples to illustrate this adaptability issue). One mitigation to this problem is to design post-processing rules [132].

4.3 Semantics-based Patch Generation

This approach leverages the security constraint(s) violated by a vulnerability to generate a candidate patch that satisfies the constraint(s). Existing methods in this approach rely on either static analysis or dynamic execution of test cases or exploits to identify the security constraint(s) that are violated by a vulnerability. These methods fall under two categories:

- Static analysis. These methods [16, 19, 36, 44, 55, 118, 141, 143] use static analysis and repair techniques to generate candidate patches. Methods in this category include: (i) SAVER [44] uses object flow graphs and variable states to construct and solve constraints and generate candidate patches. (ii) FootPatch [118] uses Separation Logic [95] to infer specifications and address memory-related vulnerabilities. (iii) [141] solves constraints inferred from DFA to generate patches for string vulnerabilities in PHP.
- Dynamic analysis. These methods [13, 24, 38, 49, 65, 72, 102, 103, 135, 148] often execute test cases or exploits to detect crashes or unstable behaviors. Methods in this category include: ExtractFix [38] uses sanitizer-defined rules to derive crash-free constraints and transform them to candidate patches [71]. (ii) Senx [49] uses expert-defined security properties and concolic execution [98] to identify the security properties that are violated by vulnerabilities, and then generates predicates to synthesize candidate patches. (iii) VulnFix [148] mutates program states to infer patch invariants at potential fix locations, and then uses these invariants to guide the generation of candidate patches.

This approach encounters three challenges: (i) program analysis methods (e.g., symbolic execution) are timeconsuming and thus not scalable; (ii) the resulting accuracy depends on the precision of program analysis methods/tools; and (iii) the patch overfitting problem, namely that the resulting patches are only applicable to specific vulnerability types. Note that (iii) may be alleviated via the constraint space partition technique [102] or using more test cases [148].

4.4 Learning-based Patch Generation

This approach typically uses deep learning or *Large Language Models* (LLMs) to transform vulnerable code into nonvulnerable code. Existing methods in this approach can be divided into three categories:

- **Training**. These methods [33,43,152] often use the *Neural Machine Translation* (NMT) technique [111] and demand a sufficient amount of training data, which may not be available in practice. This demand of data may be alleviated by leveraging Generative Adversarial Networks (GANs) [41], as shown in [43], or by encoding vulnerabilities security properties, as shown in [152].
- Fine-tuning. These methods involve additional training on top of a pre-trained model, typically by leveraging a smaller, domain-specific vulnerability dataset. Four methods fall under this category. (i) VRepair [14] and SeqTrans [18]use a specialized vulnerability repair dataset to fine-tune a Transformer model [119] trained with a bug fix corpus. (ii) VQM [33] fine-tunes a Vision Transformer model [10] to learn code changes. (iii) VulRepair [34] incorporates pre-trained CodeT5 [123] into AVR to achieve a high repair capability. (iv) VulMaster [151] augments its fine-tuning dataset with CWE knowledge to improve repair accuracy.
- **Prompt engineering**. These methods use carefully crafted prompts to guide LLMs in patch generation. Four methods belong to this category. (i) [93] uses reports from [40] to construct prompts and evaluate LLMs' patch generation capability in zero-shot settings. (ii) PPatHF [90] incorporates human-crafted patches into prompts to guide LLMs in patch generation, in a zero-shot setting. (iii) [64] incorporates historical patches into prompts to assess LLMs in few-shot settings, showing marginal improvement over the results obtained in the zero-shot setting. (iv) Contract-Tinker [120] uses *Chain-of-Thought* (CoT) to guide LLMs in patch generation.

This approach initially adopts APR techniques for AVR purposes without accounting for unique characteristics of vulnerabilities. It is known that accounting for vulnerability-specific characteristics can enhance the quality of the resulting candidate patches [151]. This approach typically addresses vulnerabilities at the function level, which may not be adequate due to the prevalence of cross-function vulnerabilities [60]. Moreover, most learning-based patch generation methods (e.g., [14, 33, 34]) use special tokens to highlight vulnerable statements in the data pre-processing step, allowing the resulting models to generate patches for these specific statements. However, the evaluation of these methods is conducted on the same pre-processed data (e.g., [14, 33, 34]), rendering their usefulness questionable.

5 Automated Patch Validation

5.1 Static Analysis-based Validation

This approach uses static analysis to determine whether a patched program is no longer vulnerable. Existing methods in this approach can be divided into two categories:

- Reinspection. These validation methods use static analysis to rescan a program after applying a candidate patch to it. Methods in this category include: (i) Elysium [32] leverages Osiris, Mythril, and Oyente [68] for patch validation. (ii) BovInspector [35] leverages the rules defined by Fortify [89] to validate a patched program. (iii) SmartFix [108] develops a patch verifier on top of VeriSmart [53] for patch validation. (iv) RLFixer [117] re-runs the resource-leak detector on a patched program to ensure that the previously detected leaks have been resolved. (v) FootPatch [118] leverages Infer [30] to validate a patched program. (vi) ContractTinker [120] uses GPT-4 for patch validation. (vii) SMARTSHIELD [149] leverages three state-of-theart smart contract analysis tools, namely Securify [116], Osiris [115], and Mythril [22], for patch validation.
- **Constraint validation**. These validation methods use SMT to verify that a patched program indeed satisfies the desired security constraints. Methods in this category include: (i) ExtractFix [38] uses SMT to recalculate the satisfiability of security constraints with candidate patches. (ii) NPEX [56], IntRepair [80], and Definery [114] use static symbolic execution to validate patched programs. (iii) FixMeUp [109] uses access control templates and data dependences to identify the missing access control checks.

This approach often incurs high false-negatives because the rules are often limited and symbolic executions often encounter the problem of path explosion (i.e., forcing a limited depth of exploration).

5.2 Dynamic Analysis-based Validation

This approach runs an exploit to confirm that a vulnerability can no longer be triggered. Existing methods under this approach can be divided into two categories:

• Triggering test. These validation methods compile a patched program and then run the associated exploit against the resulting executable, such that a failure in compromising the executable means the patch is valid. Methods in this category include: (i) SafeStack [11], and OSSPatcher [24], Senx [49], AutoPaG [63], and VULMET [135] apply a candidate patch to a vulnerable program and retest the patched version via a known exploit. (ii) IntPTI [16], CIntFix [17], NPEFix [28], Fix2Fit [37], PAR [50], Genprog [54], RegexScalpel [58], LeakPair [100], [124], and VFix [134] validate a candidate patch by executing positive and negative test cases to provide a nuanced view of the patch's effectiveness. (iii) EVMPatch [96] replays attacks

against patched contracts to show the attacks are thwarted.

• **Fuzzing test**. These validation methods conduct more comprehensive security checks on candidate patches. Methods in this category include: (i) Rupair [46] uses the idea of trace validation in fuzzing to check the equivalence between a patched program and its original version to ensure that the patch introduces no additional security or functionality impacts. (ii) CrashRepair [103] and PatchWeave [104] validate a candidate patch via differential fuzzing [42].

This approach is effective in verifying whether a vulnerability has been fixed. However, it cannot guarantee that the patch does not alter the functionality or semantics of the vulnerable program, which demands comprehensive testing. Moreover, this approach is hindered by the availability of exploits, in contrast to APR where adequate test cases are often available.

6 VUL4C: Benchmark Dataset for Repairing C/C++ Vulnerabilities

An AVR benchmark should provide (i) real-world vulnerabilities and their patches and (ii) at least one vulnerability trigger for each vulnerability and the corresponding test reports. Table 2 summarizes existing C/C++ vulnerability datasets, including: (i) two synthetic datasets [88,94]; (ii) six datasets [6,12,31,82,83,122] that lack exploits, making them useful for model training but not for evaluating semanticsbased patch generation methods; (iii) two datasets [38, 106] that cover a very small number, and few types, of vulnerabilities; (iv) one dataset, LinuxFlaw [79], that contains 105 patches and five distinct exploit trigger methods, but four of them are not suitable for evaluating AVR because AVR often leverages fuzzing for patch generation [148]. All these datasets, except CB-REPAIR [94], do not include test cases. This highlights the need of benchmark and prompts us to construct one, dubbed VUL4C, via the following four steps. Step 1: Collecting vulnerabilities. We collect existing datasets [38, 79, 104, 106], including their associated exploits. Since Senx [49] does not release any dataset, we re-collect the dataset as described in [49]. To accommodate vulnerabilities that do not belong to the datasets [38, 79, 104, 106], we crawl online blogs [4]. Moreover, we accommodate small programs (i.e., smaller than 5K lines of code), which are just as important as large programs but are excluded from the existing datasets mentioned above, by searching vulnerabilities from the NVD spanning between 2010 and 2023. This leads to the identification of seven vulnerabilities with exploits. We remove redundant vulnerabilities according to their CVE IDs, leading to 239 unique vulnerabilities in total.

Step 2: Collecting patches. For the 239 vulnerabilities mentioned above, we collect their patches via their reference links described in the NVD. If a reference link is missing or invalid, the vulnerability is eliminated. In total, we eliminate 61 vulnerabilities, leading to 178 vulnerabilities.

Dataset ¹	#Software	#Vulnerabilities	#CWE types	#Exploits	#Patch	Fidelity	Granularity	VTIIC ²	VTORC ³	Ground truth ⁴	Testability ⁵
SATE IV [88]	-	41,171	116	0	0	Synthesized	Function	0%	0%	0% (0/41,171)	0% (0/41,171)
CVEfixes [6]	563	3,543	133	0	3,574	Real-world	File	0%	0%	0% (0/3,543)	0% (0/3,543)
Big-Vul [31]	348	3,754	91	0	4,432	Real-world	File	0%	0%	0% (0/3,754)	0% (0/3,754)
CrossVul [83]	388	2,167	100	0	2,379	Real-world	File	0%	0%	0% (0/2,167)	0% (0/2,167)
DiverseVul [12]	1,179	2,957	128	0	7,514	Real-world	Function	0%	0%	0% (0/2,957)	0% (0/2,957)
MegaVul [82]	1,062	8,476	176	ı 0	9,288	Real-world	Function	0%	0%	0% (0/8,476)	0% (0/8,476)
ReposVul [122]	601	4,196	151	0	4,699	Real-world	Repository	0%	0%	0% (0/4,196)	0% (0/4,196)
CB-REPAIR [94] ⁶	55	55	36	55	0	Synthesized	Program	100%	0%	0% (0/55)	100% (55/55)
ExtractFix [38]	6	23	9	20	23	Real-world	Program	100%	100%	87% (20/23)	0% (0/23)
VulnLoc [106]	10	36	10	1 36	36	Real-world	Program	100%	100%	100% (36/36)	0% (0/36)
LinuxFlaw [79]	124	291	17	332	105	Real-world	Program	62.5%	62.5%	34% (100/291)	0% (0/291)
VUL4C	23	144	19	144	144	Real-world	Program	100%	100%	100% (144/144)	47% (68/144)

Table 2: Comparison between VUL4C, our benchmark dataset, and existing C/C++ vulnerability datasets

¹ For vulnerability datasets containing examples of multiples languages, we only report the statistics associated with C/C++ vulnerabilities.

² VTIIC: Vulnerability-Triggering Input Information Coverage, namely the % of vulnerabilities in the dataset that come with information on how to trigger a vulnerability.

³ VTORC: Vulnerability-Triggering Output Results Coverage, namely the % of vulnerabilities in the dataset that come with post-exploitation output information.

⁴ Ground truth is the % of vulnerabilities in the vulnerability dataset with exploit, patch, vulnerability-triggering input information, and vulnerability-triggering output results.

⁵ Testability means the % of vulnerabilities in the vulnerability dataset that come with test cases.

⁶ CB-REPAIR only provides vulnerable programs but not the number of vulnerabilities in each program, forcing us to count #Vulnerabilities and #Exploits as #Software.

Step 3: Testing vulnerability exploitability. Given the 178 vulnerabilities, we (re-)build the vulnerable programs to which they belong. We use the associated exploits to assure that the vulnerabilities can be exploited by leveraging sanitizers to generate error reports on whether an exploitation is successful or not [38, 110, 148]. Examples of sanitizers include AddressSanitizer (ASAN) [99], UBSAN [66], and Low-fat Pointer [26, 27]. If a vulnerability is not successfully exploited, then it is eliminated. This leads to the elimination of 34 vulnerabilities, resulting in a benchmark of 144 vulnerabilities, which correspond to 19 CWE types and 23 software products (cf. Appendix C for details).

Step 4: Collecting test cases. To collect test cases for the 23 software products, we use their built-in test modules, which contain test scripts and test inputs. We execute these test modules to ensure that the associated test cases are valid. In total, we are able to collect test cases for 11 software product, as the other 12 software products do not have any test module in their repository or their test cases fail.

7 Evaluation of AVR Tools

7.1 Experiment Design

Collecting AVR tools. It is known to be difficult to evaluate AVR tools via real-world vulnerabilities [59,94]. This is reaffirmed with the fact that we are only able to evaluate nine out of the 37 AVR tools collected by this study (cf. Appendix D.1).

For C/C++ programs, we evaluate seven AVR tools recently published in top-tier conferences or journals for repairing vulnerabilities: VRepair [14], VulRepair [34], VQM [33], Vul-Master [151], Senx [49], ExtractFix [38], and VulnFix [148]. Among them, Senx [49] is not open-source but we obtain its binary from the authors; VulMaster [151] is open-source but missing the data preprocessing code in the public repository, which we obtain from the authors (but only for C/C++). For AVR tools geared towards Java programs, we consider two tools, Seader [146] and SeqTrans [18], but not VulMaster [151] because we could not obtain its data preprocessing code from the authors.

Table 3: The number of vulnerabilities for testing AVR tools

Benchmark	Tool	Applicable reasons	# Tests
	VulRepair [34]		
	VRepair [14]	Only apply to single-file	81
	VQM [33]	vulnerabilities they can process	01
VUL4C	VulMaster [151]		
VUL4C	VulnFix [148]	Only apply to vulnerabilities	135
	vuiirix [140]	crashed by UBSAN or ASAN	155
	ExtractFix [38]	Only apply to vulnerabilities with their applicable	69
	Senx [49]	types and compiled on their special compiler	85
VuL4J	Seader [146]	Only apply to compilable vulnerabilities	68
VUL4J	SeqTrans [18]	Only apply to single-line and compilable vulnerabilities	15

Benchmarks. We use VUL4C to evaluate the seven AVR tools and the third-party VUL4J [9] to evaluate the two AVR tools. Table 3 summarizes the number of vulnerabilities that are suitable for evaluating the nine AVR tools. The four learning-based AVR tools [14, 33, 34, 151] evaluated by VUL4C can only repair single-file vulnerabilities, leading to 81 vulnerabilities in each case. VulnFix [148] can only repair vulnerabilities with UBSAN or ASAN sanitizers, leading to 135 vulnerabilities. Both ExtractFix [38] and Senx [49] rely on specific compiler versions and can only repair certain vulnerability types, leading to 69 and 85 vulnerabilities, respectively. For the two AVR tools geared towards Java programs, Seader [146] is evaluated by all the 68 compilable vulnerabilities in VUL4J, while SeqTrans [18] can only fix vulnerabilities requiring single-line modifications (leading to 15 vulnerabilities).

Training for AVR tools. Among the seven AVR tools geared towards C/C++ programs, four [14, 33, 34, 151] belong to learning-based patch generation, meaning that we need to train their models. For this purpose, we use the union of the Big-Vul dataset [31] and the CVEfixes [6] dataset, removing the duplicates between them and the vulnerabilities that are already contained our benchmark VUL4C. We use 80%

of the resulting dataset for training and 20% for validation. Among the two AVR tools [18, 146] geared towards Java programs, one [18] belongs to learning-based patch generation, for which we use the model provided by its authors.

Experiments design. We conduct experiments for three purposes. The first purpose is to evaluate the automated vulnerability analysis step of AVR tools, geared towards C/C++ programs and Java programs alike. For this purpose, we observe that it is difficult to quantify some characteristics (e.g., security properties). Thus, we focus on evaluating the accuracy of fix locations because they point out where a patch should be applied and thus are critical to the subsequent patch generation. We also observe that only two (of the nine) AVR tools provide their own vulnerability analysis [38, 49] and that the non-modular design of Senx [49] makes it impossible to carve out its vulnerability analysis. Thus, we use a localization tool, VulnLoc [106], to identify fix locations. For each vulnerability, we set the maximum execution time as four hours to prevent them from running indefinitely, which is the default time used in [106]. We use following metrics to evaluate the competency of the vulnerability analysis step.

- *File-level accuracy*. Let *x* denote the number of test vulnerabilities for which an AVR tool correctly localizes the files that need to be fixed and *y* the total number of test vulnerabilities that are used to evaluate the AVR tool. This metric is defined as $x/y \times 100\%$.
- *Statement-level accuracy*. Let *x* denote the number of test vulnerabilities for which an AVR tool correctly localizes the fix locations in terms of the lines of code (or statements) that need to be fixed and *y* the total number of test vulnerabilities that are used to evaluate the AVR tool. This metric is defined as $x/y \times 100\%$.

The second purpose is to evaluate the automated patch generation step of AVR tools via a unified automated patch validation step. For learning-based patch generation methods [14, 18, 33, 34, 151], we set the beam size as 50, meaning that each AVR tool generates 50 candidate patches for each applicable vulnerability. We set their maximum execution time as one hour for each vulnerability, as suggested in [84, 102]. We use following metrics for evaluation.

- *Patch restoration rate*. Let *x* denote the number of candidate patches that can be successfully applied to their respective test vulnerabilities (i.e., successfully modify the vulnerable code but does not guarantee that the modified code fixed the vulnerability) and *y* the total number of candidate patches. This metric is defined as $x/y \times 100\%$.
- *Patch compilation rate*. Let *x* denote the number of candidate patches that can be successfully compiled and *y* the total number of candidate patches. This metric is defined as $x/y \times 100\%$.
- *Test pass rate*. Let *x* be the number of candidate patches that successfully pass triggering tests (via exploits) and functions tests (via test cases) and *y* the total number of candidate patches. It is defined as $x/y \times 100\%$.

The third purpose is to manually evaluate the validity of plausible patches that passed the automated patch validation step of AVR. This is important because a plausible patch that passes automated patch validation still can fail to fix a vulnerability. For this purpose, we compare an plausible patch with the human-crafted patch in question. This allows us to consider semantically equivalent patches. Specifically, we use following metrics.

- *Consistency rate*. Let *x* denote the number of test vulnerabilities for which an AVR tool generates at least one candidate patch that is the same as the human-crafted ground-truth patch and *y* the total number of test vulnerabilities. It is defined as $x/y \times 100\%$.
- Success rate. Let x denote the number of test vulnerabilities for which an AVR tool generates at least one candidate patch that is the same or semantically equivalent to the human-crafted ground-truth patch and y the total number of test vulnerabilities that are used to evaluate the AVR tool. This metric is defined as $x/y \times 100\%$.

This involvement of domain experts (i.e., co-authors of the present paper) is a common practice in APR and AVR research, as shown in (e.g.) [139,140,148]. As elaborated in the "Ethics Considerations" below, there are no ethical concerns, nor IRB is required.

Experimental platform and parameters. Our experiments are conducted on a computer with four 16-core 2.90GHz Intel(R) Xeon(R) Gold 6226R CPUs, 256 GB RAM, and two NVIDIA RTX A6000 GPUs.

7.2 Experimental Results for AVR Tools Geared Towards C/C++ Programs

7.2.1 Evaluating Vulnerability Analysis (Localization)

Table 4 summarizes the vulnerability analysis (localization) results of ExtractFix [38] and VulnLoc [106] where we use the top-k (k = 1, 3, 5) locations in the sorted fix locations returned by VulnLoc. We observe that the total number of fix locations returned by ExtractFix is much smaller than 144 (i.e., the number of vulnerabilities in our benchmark dataset). This discrepancy is incurred by the fact that it is only applicable to some vulnerability types or may not produce results at all. Experimental results show that ExtractFix and VulnLoc, both leveraging dynamic analysis techniques to trigger vulnerabilities, achieve a high file-level accuracy (68.4% for ExtractFix and 59.3% for VulnLoc) in localizing fix locations. However, their statement-level accuracy remains low, indicating that these tools can effectively identify the files that require modification for patching purposes, but they struggle to precisely pinpoint the exact statements that need to be fixed.

Nevertheless, ExtractFix exhibits a higher statement-level accuracy (31.6%) than VulnLoc, despite being limited to

Table 4: Evaluation results of the applicable AVR tools' C/C++ vulnerability localization capabilities

Tool	ExtractFix [38]	VulnLoc [106] (top-1)	VulnLoc [106] (top-3)	VulnLoc [106] (top-5)
File-level accuracy	68.4% (13/19)	41.8% (38/91)	51.6% (47/91)	59.3% (54/91)
Statement-level accuracy	31.6% (6/19)	7.7% (7/91)	13.2% (12/91)	14.3% (13/91)

memory-related vulnerabilities. This relatively high precision can be attributed to ExtractFix's use of symbolic execution, which incorporates program semantics into its analysis. In contrast, VulnLoc relies on statistical methods and fuzzinggenerated test cases, making its results dependent on the quality of the test cases; this explains its low effectiveness. Neither of these two tools provide explanations for the failed analyses (i.e., why they mistakenly identify the claimed fix locations). This lack of explainability hinders failure analysis.

Insight 1 *Existing vulnerability analysis methods cannot accurately localize vulnerabilities to statement(s).*

7.2.2 Evaluating Patch Generation Capabilities

Table 5 summarizes the number of patches, which are generated by 7 AVR tools and 2 APR tools, that pass the automated patch validation. We observe that the semantics-based patch generator VulnFix [148] outperforms the others with a 96.0% test pass rate, perhaps because its goal is to find a patch invariant to show that an exploit is thwarted. As a result, this approach, and thus VulnFix, generates candidate patches by finding solutions that satisfy the relevant constraints by, for instance, adding conditional checks to prevent a vulnerability from being triggered. Semantics-based patch generation methods [38,49] outperform learning-based patch generation methods [14, 33, 34, 151] in all three metrics.

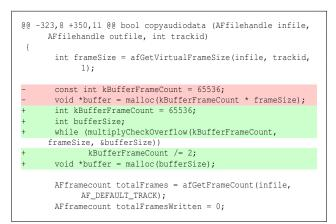
Insight 2 AVR tools leveraging semantics-based patch generation methods demonstrate superior effectiveness in generating high-quality patches when compared with the AVR tools leveraging learning-based patch generation methods.

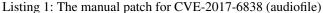
Table 6 summarizes the results with the 7 applicable AVR tools while deferring (i) the detailed results with respect to different vulnerability types, edit types, and each vulnerability in VUL4C, and (ii) an example for explaining semantic equivalence, to Appendix D. Analysis will be provided below.

To understand why the plausible patches fail, we manually analyze them and summarize the reasons in Tables 7 and 8. Specifically, for semantics-based patch generation methods [38, 49, 148], the resulting plausible patches fail due to the following reasons.

First, they fail because of the analysis technique they use. For instance, VulnFix [148], which relies on inferring patch invariants via snapshot fuzzing, fails for the two main reasons: (i) fuzzing-related errors, including missing necessary resources (18 cases) or not being able to generate candidate patch invariants (39 cases) in the course of snapshot fuzzing; (ii) failure in reducing the candidate patch invariants to a single invariant (20 cases), as shown in the example of Listing D.4.1. Senx [49] fails because of incorrect parsing of pointer variables, as shown in the examples in Appendix D.4.2. ExtractFix [38] fails because of incorrect use of array variables, as shown in the examples in Appendix D.4.3. When applying them to our benchmark, they fail to generate candidate patches or the patched program cannot be compiled successfully, which are the main reason of failure.

Insight 3 The limited effectiveness of semantics-based patch generation tools primarily stems from their limited scalability.







Listing 2: The plausible patch generated by VulnFix for CVE-2017-6838 (audifile)

Second, all these methods suffer from the patch overfitting problem. More specifically, they generate if-condition patches, which render vulnerability-triggering locations unreachable and thus lead to plausible but invalid patches. Still, the plausible but invalid patches may alleviate the repairing

Tool	Patch restoration rate	Patch compilation rate	Test pass rate
VulnFix [148]	100.0% (25/25)	100.0% (25/25)	96.0% (24/25)
ExtractFix [38]	100.0% (16/16)	50.0% (8/16)	18.8% (3/16))
Senx [49]	100.0% (19/19)	52.6% (10/19)	15.8% (3/19)
VRepair [14]	31.3% (1269/4050)	2.6% (106/4050)	0.2% (10/4050)
VulRepair [34]	66.5% (2695/4050)	12.5% (507/4050)	4.3% (175/4050)
VQM [33]	69.9% (2829/4050)	11.8% (479/4050)	0.8% (31/4050)
VulMaster [151]	78.9% (3197/4050)	13.9% (564/4050)	1.6% (66/4050)

Table 5: Evaluation results of the applicable AVR tools' patch validation outcomes

Table 6: Evaluation results of the applicable AVR tools' candidate patch generation capabilities for C/C++ vulnerabilities

Tool	Consistency rate	Success rate
VulnFix [148]	5.9% (8/135)	10.4% (14/135)
ExtractFix [38]	1.4% (1/69)	1.4% (1/69)
Senx [49]	0.0% (0/85)	0.0% (0/85)
VRepair [14]	0.0% (0/81)	0.0% (0/81)
VulRepair [34]	0.0% (0/81)	0.0% (0/81)
VQM [33]	0.0%(0/81)	0.0%(0/81)
VulMaster [151]	2.5%(2/81)	2.5%(2/81)

burdens on developers because they can serve as a temporary mitigation to prevent vulnerability exploitation while developers only need to make minor adjustments on this basis to obtain valid patches. To see this, we consider Listings 1 and 2. For CVE-2017-6838, the human-crafted patch checks the size of buffer allocation via function multiplyCheckOverflow, then limits the allocation of buffer in 65536/2 = 32678 to make the program run correctly while VulnFix [148] generates a plausible patch. Its conditions are equivalent to the human-crafted patch, but VulnFix chooses to end the program with exit code 1. Thus, a developer can still get the correct conditions from the plausible patches.

Insight 4 The plausible patches generated by semanticsbased patch generation methods can serve as a temporary mitigation to prevent vulnerability exploitation, and developers can obtain valid patches with only minor modifications.

AVR tools leveraging learning-based patch generation methods [14, 34] exhibit failures at various validation stages (e.g., patch placement and patch compilation, as shown in Table 5). To understand the causes of these patch generation failures, we analyze the 4,050 candidate patches (i.e., 81 vulnerabilities \times 50 candidate patches for each vulnerability) generated in our experiments. Since [14, 33, 34, 151] do not follow the AVR workflow we propose (missing validation process), their original evaluation is based on comparing code sequence equivalence, which is inherent to their data preprocessing pipelines. When placing their generated patches (i.e., code fragments) back into the vulnerable code, issues may arise. This is the main reason for their failure. Note that all the four tools employ the three tokens to mark contexts of the patch designed by VRepair [14]. If the first three tokens are predicted by models incorrectly, the patch can not be placed (i.e, error in generating context tokens). Even with correct

context, mismatches may still cause patch placement failures (i.e., error in matching context) due to the error patch placement strategy designed by VRepair [14]. The model may also introduce other issues, such as generating syntactically incorrect sequences or producing unknown tokens. We show 4 examples accounting for those 4 reasons in Appendix D.4.4 to D.4.7. So the code sequence they generate may not actually fix the vulnerabilities, even though it is the same as the ground truth they process. This incomplete assessment and evaluation framework may stem from the lack of an evaluation benchmark.

Insight 5 AVR tools leveraging learning-based patch generation methods lack rigorous evaluation methodologies. The processed token sequences fail to accurately reflect their actual repair effectiveness due to the absence of comprehensive benchmarking in the AVR field.

7.3 Experimental Results for AVR Tools Geared Towards Java Programs

Table 9 summarizes the experimental results. We observe that the two AVR tools for Java programs also perform poorly, which can be understood as follows. First, the poor performance of template-based patch generation methods can be attributed to the diversity of templates and their narrow scope of applicability. Even though Seader [146] performs well in addressing cryptography-related API misuses, it performs poorly when dealing with other types of vulnerabilities. Second, learning-based patch generation methods [18] usually generate syntactically incorrect, and thus useless patches (e.g., presence of undefined macro and variables).

Insight 6 Current AVR tools for Java are incompetent.

8 Future Research Directions

Direction 1: Developing effective vulnerability analysis techniques for patch generation. Table 1 shows that many AVR tools lack the support of competent vulnerability analysis. Many learning-based patch generation methods [14, 18, 33, 34, 151] attempt to avoid vulnerability analysis and will inevitably fail; in contrast, semantics-based patch generation methods intend to leverage vulnerability analysis

Table 7: Statistics of causes of failures for *semantics-based* patch generation methods in two steps: patch generation and patch validation, where *x* is the number of test vulnerabilities that failed and *y* is the total number of test vulnerabilities. Note that a test vulnerability may fail for reasons, as there can be multiple candidate patches for a vulnerability.

Tool	Patch generation		Patch validati	on
1001	Fail to generate candidate patches	Compilation error	Test failure	Semantic inequivalence
VulnFix [148]	81.48% (110/135)	0.00% (0/135)	0.74% (1/135)	7.41% (10/135)
ExtractFix [38]	82.61% (57/69)	7.25% (5/69)	7.25% (5/69)	1.45% (1/69)
Senx [49]	77.65% (66/85)	10.59% (9/85)	8.23% (7/85)	3.53% (3/85)

Table 8: Statistics of the causes of failures for learning-based patch generation methods

Cause of failures	VulRepair [34]	VRepair [14]	VQM [33]	VulMaster [151]
Error in generating context tokens	81.78% (3312/4050)	91.53% (3707/4050)	75.28%(3049/4050)	62.91%(2548/4050)
Error in matching context	6.12% (248/4050)	0.00% (0/4050)	3.90%(158/4050)	8.49%(344/4050)
Syntax error	8.89% (360/4050)	3.48% (141/4050)	8.05%(326/4050)	13.31%(539/4050)
Unknown tokens	0.00% (0/4050)	1.21% (49/4050)	0.00% (0/4050)	0.00% (0/4050)
Other reasons	3.21% (130/4050)	3.98% (161/4050)	12.77%(517/4050)	15.23%(617/4050)

Table 9: Evaluation of AVR tools for Java programs

Tool	Seader [146]	SeqTrans [18]
Patch restoration rate	100% (8/8)	100% (750/750)
Patch compilation rate	0% (0/8)	0.8% (6/750)
Test pass rate	0% (0/8)	0.1% (1/750)
Consistency rate	0% (0/68)	6.7%(1/15)
Success rate	0% (0/68)	6.7%(1/15)

and often result in high-quality patches (e.g., a higher patch compilation rate and a higher test pass rate as shown in Table 5). Thus, future research should strive to design better automated vulnerability analysis techniques. Notably, some vulnerability detection and analysis methods, such as root cause analysis [91,133] and learning-based detection [61,75], have made significant progress in identifying fix locations.

Direction 2: Integrating multiple AVR methods. Since different AVR methods have their own strengths and weaknesses, it is possible to take advantage of their strengths, such as: (i) search-based methods can generate patches with a high test pass rate when guided by objectives (e.g., test pass rate); (ii) template-based patch generation methods can use matching or similarity techniques to deal with simple vulnerabilities, such as integer overflow, buffer overflow, and NULL pointer dereference because they are usually patched via type conversion or if-else checks; (iii) semantics-based patch generation methods are more suitable for memory-related vulnerabilities because they can leverage the constraints that are violated by overflows to generate if-else checks, thereby enhancing memory security; and (iv) learning-based patch generation methods can be applied to uncommon and complex scenarios, thus incorporating templates into learning-based methods [62, 129] might overcome the limited generalization capability of templatebased methods while mitigating the weakness of random generation used by learning-based methods.

Direction 3: Leveraging LLMs to improve the effectiveness of AVR. LLMs with extensive parameters, such as GPT- 4, have showed significant value in software security [45], including vulnerability detection [112], penetration testing [23], and fuzzing [73]. There are also empirical studies [64, 93] in AVR that prove their effectiveness in assisting software security. LLMs excel in analyzing vulnerability code, such as identifying critical variables and key code snippets to help understand vulnerabilities, and parsing and interpreting documents to learn secure coding practices to support AVR. LLMs can help generate repair suggestions [144], which can be used as input to learning-based AVR methods. LLMs can interact with external tools in automated analysis and thus vulnerability repair [127]. To enhance LLMs in AVR, it is necessary to build a comprehensive vulnerability knowledge base or knowledge graph, which would include essential information such as vulnerability types, historical repair cases, and developer guidelines. Moreover, LLMs can leverage the Retrieval-Augmented Generation (RAG) technology [57] to access and integrate relevant information from the knowledge base and deliver targeted and context-aware solutions.

Direction 4: Balancing security and functionality in search-based, semantics-based, and template-based patch generation methods. Most patch generation methods prioritize rapid treatment of known vulnerabilities, often at the expense of preserving a program's functionality. Search-based methods try to balance security and functionality via testing, but may lead to functional impairments because test cases can hardly cover all possible scenarios. Semantics-based methods might fix vulnerabilities by adding simple conditional statements, but can cause functionality issues; moreover, developers often prefer nuanced repair strategies, such as refining loop conditions to eliminate vulnerabilities while maintaining a program's functionality. Template-based methods may suffer from the same problem because predefined templates may lack the flexibility in addressing complex logic, diverse coding styles, or novel attack vectors, resulting in ineffective patches or even new security risks. Furthermore, applying templates often requires significant contextual adjustments to

avoid the disruption of the other parts of a program, adding complexity to the repair process. Future research should emphasize minimizing the impact of repairs on program logic. **Direction 5: Designing effective automated vulnerability validation methods**. Designing effective automated vulnerability validation methods is a challenge. Although AVR tools have made progress in generating candidate patches, the lack of a robust and efficient validation mechanism remains a significant limitation. As a result, these tools often produce a large number of candidate patches that overwhelm developers in identifying the competent one. Moreover, unverified patches may introduce new issues or fail to completely resolve a vulnerability, undermining users' trust in AVR tools [84]. Future research should develop advanced and efficient vulnerability validation methods.

9 Conclusion

We have systematized AVR via its work flow of vulnerability localization, patch generation, and patch validation. To fairly evaluate AVR tools, we propose a benchmark dataset for C/C++ vulnerabilities. We apply the benchmark dataset to empirically evaluate nine AVR tools, leading to important findings, such as: the accuracy of vulnerability localization largely affects repairing effectiveness but existing localization techniques are incompetent; fuzzing-based and symbolic execution-based AVR tools generate compilable patches but may suffer from the patch overfitting problem. We discuss five future research directions.

Acknowledgements

We thank the anonymous reviewers for their comments, which guided us in improving the paper. The authors affiliated with Huazhong University of Science and Technology were supported by the National Natural Science Foundation of China under Grant No. 62272187. Shouhuai Xu's research was not sponsored / supported by any funding agency. Any opinions, findings, conclusions, or recommendations expressed in this work are those of the authors and do not reflect the views of the funding agencies in any sense.

Ethics Considerations

We have read the ethics considerations discussions in the conference call for papers, the detailed submission instructions, and the guidelines for ethics documentation.

We thank the anonymous reviewers for their insightful comments. Our experience is that leveraging domain experts to evaluate technical matters does not require IRB approval because human subjects are not the target of studies. This is also shown in prior studies that leverage domain experts to verify the effectiveness of APR or AVR, such as [139, 140, 148]. Nevertheless, we always stick to ethical practice when conducting this and other studies. Inspired by the comments, we now clarify the scope of human involvement in two aspects.

First, in the course of constructing the benchmark, we (i.e., co-authors of this paper) strictly followed the public fuzzing reports to reproduce the experiments associated with the collected vulnerable software and their exploits. Note that for verifying their sanitizer outputs, it is necessary to leverage the reports because semantics-based AVR requires the information provided by the sanitizer for localization purposes.

Second, we (i.e., co-authors) manually evaluate the success rate because automated patch validation cannot guarantee correctness. Moreover, simply comparing plausible patches against the ground-truth patches (crafted by developers) may overlook semantically equivalent patches. Therefore, we also introduce the success rate metric to quantify the degree at which plausible patches are aligned with the ground-truth ones. When semantic equivalence is involved (see Appendix D.2 for examples), it is a common practice to evaluate plausible patches of APR and AVR with human involvement, which is why we (i.e., co-authors) examine manually. Again, this practice does not need IRB approval based on our experience and the literature (see, e.g., [139, 140, 148]).

Open Science

We have released our benchmark dataset, experimental code, and results at https://doi.org/10.5281/zenodo. 15609776.

References

- [1] Developer patch for cve-2013-1428. https: //github.com/gsliepen/tinc/commit/ 17a33dfd95b1a29e90db76414eb9622df9632320.
- [2] Developer patch for cve-2024-26889. https://git.kernel.org/pub/scm/linux/ kernel/git/stable/linux.git/commit/?id= 81137162bfaa7278785b24c1fd2e9e74f082e8e4.
- [3] Pragya Agarwal and Arun Prakash Agrawal. Faultlocalization techniques for software systems: A literature review. ACM SIGSOFT Software Engineering Notes, 39(5):1–8, 2014.
- [4] Asarubbo. asarubbo/poc. https://github.com/ asarubbo/poc, 2023.
- [5] Josh Berdine, Cristiano Calcagno, and Peter W. O'Hearn. Symbolic execution with separation logic. In Proceedings of the Third Asian Conference on Programming Languages and Systems (APLAS), Tsukuba, Japan, pages 52–68, 2005.

- [6] Guru Bhandari, Amara Naseer, and Leon Moonen. CVEfixes: Automated collection of vulnerabilities and their fixes from open-source software. In Proceedings of the 17th International Conference on Predictive Models and Data Analytics in Software Engineering (PROMISE), Athens, Greece, pages 30–39, 2021.
- [7] Tim Blazytko, Moritz Schlögel, Cornelius Aschermann, Ali Abbasi, Joel Frank, Simon Wörner, and Thorsten Holz. Aurora: statistical crash analysis for automated root cause explanation. In *Proceedings of the* 29th USENIX Security Symposium (USENIX Security), USA, 2020.
- [8] Quang-Cuong Bui, Ranindya Paramitha, Duc-Ly Vu, Fabio Massacci, and Riccardo Scandariato. Apr4vul: an empirical study of automatic program repair techniques on real-world java vulnerabilities. *Empirical Software Engineering (ESE)*, 29(18):1–40, 2024.
- [9] Quang-Cuong Bui, Riccardo Scandariato, and Nicolás E. Díaz Ferreyra. Vul4J: A dataset of reproducible java vulnerabilities geared towards the study of program repair techniques. In *Proceedings of the 19th International Conference on Mining Software Repositories* (MSR), Pittsburgh, Pennsylvania, USA, pages 464–468, 2022.
- [10] Nicolas Carion, Francisco Massa, Gabriel Synnaeve, Nicolas Usunier, Alexander Kirillov, and Sergey Zagoruyko. End-to-end object detection with transformers. In Proceedings of the 2020 European Conference on Computer Vision (ECCV), Glasgow, United Kingdom, pages 213–229, 2020.
- [11] Gang Chen, Hai Jin, Deqing Zou, Bing Bing Zhou, Zhenkai Liang, Weide Zheng, and Xuanhua Shi. Safestack: Automatically patching stack-based buffer overflow vulnerabilities. *IEEE Transactions on Dependable and Secure Computing (TDSC)*, 10(6):368–379, 2013.
- [12] Yizheng Chen, Zhoujie Ding, Lamya Alowain, Xinyun Chen, and David Wagner. Diversevul: A new vulnerable source code dataset for deep learning based vulnerability detection. In *Proceedings of the 26th International Symposium on Research in Attacks, Intrusions and Defenses (RAID), Hong Kong, China*, page 654–668, 2023.
- [13] Yue Chen, Yulong Zhang, Zhi Wang, Liangzhao Xia, Chenfu Bao, and Tao Wei. Adaptive android kernel live patching. In Proceedings of the 26th USENIX Security Symposium (USENIX Security), Vancouver, BC, Canada, pages 1253–1270, 2017.

- [14] Zimin Chen, Steve Kommrusch, and Martin Monperrus. Neural transfer learning for repairing security vulnerabilities in c code. *IEEE Transactions on Software Engineering (TSE)*, 49(1):147–165, 2023.
- [15] Zimin Chen, Steve Kommrusch, Michele Tufano, Louis-Noel Pouchet, Denys Poshyvanyk, and Martin Monperrus. Sequencer: Sequence-to-sequence learning for end-to-end program repair. *IEEE Transactions* on Software Engineering (TSE), 47(09):1943–1959, 2021.
- [16] Xi Cheng, Min Zhou, Xiaoyu Song, Ming Gu, and Jiaguang Sun. Intpti: Automatic integer error repair with proper-type inference. In *Proceedings of the 32nd IEEE/ACM International Conference on Automated Software Engineering (ASE), Urbana, IL, USA*, pages 996–1001, 2017.
- [17] Xi Cheng, Min Zhou, Xiaoyu Song, Ming Gu, and Jiaguang Sun. Tolerating c integer error via precision elevation. *IEEE Transactions on Computers (TC)*, 68(2):270–286, 2019.
- [18] Jianlei Chi, Yu Qu, Ting Liu, Qinghua Zheng, and Heng Yin. Seqtrans: Automatic vulnerability fix via sequence to sequence learning. *IEEE Transactions on Software Engineering (TSE)*, 49(2):564–585, 2023.
- [19] Nariyoshi Chida and Tachio Terauchi. Repairing DoS vulnerability of real-world regexes. In *Proceedings* of the 43rd IEEE Symposium on Security and Privacy (S&P), San Francisco, CA, USA, pages 2060–2077, 2022.
- [20] Julia Chuzhoy. Routing in undirected graphs with constant congestion. In Proceedings of the Forty-Fourth Annual ACM Symposium on Theory of Computing (STOC), New York, New York, USA, page 855–874, 2012.
- [21] Zack Coker and Munawar Hafiz. Program transformations to fix C integers. In Proceedings of the 35th International Conference on Software Engineering (ICSE), San Francisco, CA, USA, page 792–801, 2013.
- [22] ConsenSysDiligence. mythril. https://github. com/ConsenSys/mythril.
- [23] Gelei Deng, Yi Liu, Víctor Mayoral-Vilches, Peng Liu, Yuekang Li, Yuan Xu, Tianwei Zhang, Yang Liu, Martin Pinzger, and Stefan Rass. Pentestgpt: Evaluating and harnessing large language models for automated penetration testing. In *Proceedings of the* 33rd USENIX Security Symposium (USENIX Security), Philadelphia, PA, USA, pages 847–864, 2024.

- [24] Ruian Duan, Ashish Bijlani, Yang Ji, Omar Alrawi, Yiyuan Xiong, Moses Ike, Brendan Saltaformaggio, and Wenke Lee. Automating patching of vulnerable open-source software versions in application binaries. In Proceedings of the 26th Annual Network and Distributed System Security Symposium (NDSS), San Diego, California, USA, 2019.
- [25] Gregory J. Duck, Xiang Gao, and Abhik Roychoudhury. Binary rewriting without control flow recovery. In Proceedings of the 41st ACM SIGPLAN Conference on Programming Language Design and Implementation (PLDI), London, UK, page 151–163, 2020.
- [26] Gregory J. Duck and Roland H. C. Yap. Heap bounds protection with low fat pointers. In *Proceedings of the* 25th International Conference on Compiler Construction (CC), Barcelona, Spain, pages 132–142, 2016.
- [27] Gregory J Duck, Roland HC Yap, and Lorenzo Cavallaro. Stack bounds protection with low fat pointers. In *Proceedings of the 24th Annual Network and Distributed System Security Symposium (NDSS), San Diego, California, USA*, 2017.
- [28] Thomas Durieux, Benoit Cornu, Lionel Seinturier, and Martin Monperrus. Dynamic patch generation for null pointer exceptions using metaprogramming. In Proceedings of the 2017 IEEE 24th International Conference on Software Analysis, Evolution and Reengineering (SANER), Klagenfurt, Austria, pages 349–358, 2017.
- [29] Computing Research & Education. Icore conference portal. https://portal.core.edu.au/ conf-ranks/, 2025.
- [30] Facebook. Facebook infer. https://fbinfer.com/, 2024.
- [31] Jiahao Fan, Yi Li, Shaohua Wang, and Tien N. Nguyen. A C/C++ code vulnerability dataset with code changes and cve summaries. In Proceedings of the 17th International Conference on Mining Software Repositories (MSR), Seoul, Republic of Korea, pages 508–512, 2020.
- [32] Christof Ferreira Torres, Hugo Jonker, and Radu State. Elysium: Context-aware bytecode-level patching to automatically heal vulnerable smart contracts. In Proceedings of the 25th International Symposium on Research in Attacks, Intrusions and Defenses (RAID), Limassol, Cyprus, page 115–128, 2022.
- [33] Michael Fu, Van Nguyen, Chakkrit Tantithamthavorn, Dinh Phung, and Trung Le. Vision transformer inspired automated vulnerability repair. ACM Transactions on Software Engineering and Methodology (TOSEM), 33(3):1–29, 2024.

- [34] Michael Fu, Chakkrit Tantithamthavorn, Trung Le, Van Nguyen, and Dinh Phung. Vulrepair: A t5-based automated software vulnerability repair. In *Proceedings of* the 30th ACM Joint European Software Engineering Conference and Symposium on the Foundations of Software Engineering (ESEC/FSE), Singapore, Singapore, page 935–947, 2022.
- [35] Fengjuan Gao, Linzhang Wang, and Xuandong Li. Bovinspector: Automatic inspection and repair of buffer overflow vulnerabilities. In Proceedings of the 31st IEEE/ACM International Conference on Automated Software Engineering (ASE), Singapore, Singapore, page 786–791, 2016.
- [36] Qing Gao, Yingfei Xiong, Yaqing Mi, Lu Zhang, Weikun Yang, Zhaoping Zhou, Bing Xie, and Hong Mei. Safe memory-leak fixing for C programs. In Proceedings of the 37th International Conference on Software Engineering (ICSE), Florence, Italy, page 459–470. IEEE, 2015.
- [37] Xiang Gao, Sergey Mechtaev, and Abhik Roychoudhury. Crash-avoiding program repair. In Proceedings of the 28th ACM SIGSOFT International Symposium on Software Testing and Analysis (ISSTA), Beijing, China, page 8–18, 2019.
- [38] Xiang Gao, Bo Wang, Gregory J. Duck, Ruyi Ji, Yingfei Xiong, and Abhik Roychoudhury. Beyond tests: Program vulnerability repair via crash constraint extraction. ACM Transactions on Software Engineering and Methodology (TOSEM), 30(2):1–27, 2021.
- [39] Luca Gazzola, Daniela Micucci, and Leonardo Mariani. Automatic software repair: A survey. *IEEE Transactions on Software Engineering (TSE)*, 45(01):34–67, 2019.
- [40] github. Codeql. https://codeql.github.com/, 2024.
- [41] Ian Goodfellow, Jean Pouget-Abadie, Mehdi Mirza, Bing Xu, David Warde-Farley, Sherjil Ozair, Aaron Courville, and Yoshua Bengio. Generative adversarial networks. *Communications of the ACM*, 63(11):139–144, 2020.
- [42] Muhammad Ali Gulzar, Yongkang Zhu, and Xiaofeng Han. Perception and practices of differential testing. In Proceedings of the 2019 IEEE/ACM 41st International Conference on Software Engineering: Software Engineering in Practice (ICSE-SEIP), Montreal, Quebec, Canada, pages 71–80, 2019.
- [43] Jacob Harer, Onur Ozdemir, Tomo Lazovich, Christopher Reale, Rebecca Russell, Louis Kim, and Peter

Chin. Learning to repair software vulnerabilities with generative adversarial networks. In *Proceedings of the* 2018 Annual Conference on Neural Information Processing Systems (NeurIPS), Montréal, Canada, pages 7944–7954, 2018.

- [44] Seongjoon Hong, Junhee Lee, Jeongsoo Lee, and Hakjoo Oh. SAVER: Scalable, precise, and safe memory-error repair. In Proceedings of the ACM/IEEE 42nd International Conference on Software Engineering (ICSE), Seoul, South Korea, page 271–283, 2020.
- [45] Xinyi Hou, Yanjie Zhao, Yue Liu, Zhou Yang, Kailong Wang, Li Li, Xiapu Luo, David Lo, John Grundy, and Haoyu Wang. Large language models for software engineering: A systematic literature review. ACM Transactions on Software Engineering and Methodology (TOSEM), 33(8):1–79, 2024.
- [46] Baojian Hua, Wanrong Ouyang, Chengman Jiang, Qiliang Fan, and Zhizhong Pan. Rupair: Towards automatic buffer overflow detection and rectification for rust. In Proceedings of the 37th Annual Computer Security Applications Conference (ACSAC), Virtual Event, USA, page 812–823, 2021.
- [47] Kai Huang, Zhengzi Xu, Su Yang, Hongyu Sun, Xuejun Li, Zheng Yan, and Yuqing Zhang. Evolving paradigms in automated program repair: Taxonomy, challenges, and opportunities. ACM Computing Surveys (CSUR), 57(2):1–43, 2024.
- [48] Kai Huang, Jian Zhang, Xiangxin Meng, and Yang Liu. Template-guided program repair in the era of large language models. In *Proceedings of the 2025 IEEE/ACM 47th International Conference on Software Engineering (ICSE), Ottawa, ON, Canada*, pages 367– 379, 2025.
- [49] Zhen Huang, David Lie, Gang Tan, and Trent Jaeger. Using safety properties to generate vulnerability patches. In *Proceedings of the 2019 IEEE Symposium on Security and Privacy (S&P), San Francisco, CA, USA*, pages 539–554, 2019.
- [50] Dongsun Kim, Jaechang Nam, Jaewoo Song, and Sunghun Kim. Automatic patch generation learned from human-written patches. In *Proceedings of the* 2013 35th International Conference on Software Engineering (ICSE), San Francisco, CA, USA, pages 802– 811, 2013.
- [51] John R Koza. Genetic programming: on the programming of computers by means of natural selection cambridge. *MA: MIT Press*, 4:87–112, 1992.

- [52] Ummay Kulsum, Haotian Zhu, Bowen Xu, and Marcelo d'Amorim. A case study of llm for automated vulnerability repair: Assessing impact of reasoning and patch validation feedback. In *Proceedings of the 1st ACM International Conference on AI-Powered Software (AIware), Porto de Galinhas, Brazil*, page 103–111. ACM, 2024.
- [53] kupl. Verismart: a formal verification tool for solidity smart contracts. https://github.com/kupl/ VeriSmart-public.
- [54] Claire Le Goues, ThanhVu Nguyen, Stephanie Forrest, and Westley Weimer. Genprog: A generic method for automatic software repair. *IEEE Transactions on Software Engineering (TSE)*, 38(1):54–72, 2012.
- [55] Junhee Lee, Seongjoon Hong, and Hakjoo Oh. Mem-Fix: Static analysis-based repair of memory deallocation errors for C. In Proceedings of the 26th ACM Joint Meeting on European Software Engineering Conference and Symposium on the Foundations of Software Engineering (ESEC/FSE), Lake Buena Vista, FL, USA, pages 95–106, 2018.
- [56] Junhee Lee, Seongjoon Hong, and Hakjoo Oh. NPEX: Repairing Java null pointer exceptions without tests. In Proceedings of the 44th International Conference on Software Engineering (ICSE), Pittsburgh, Pennsylvania, page 1532–1544, 2022.
- [57] Patrick Lewis, Ethan Perez, Aleksandra Piktus, Fabio Petroni, Vladimir Karpukhin, Naman Goyal, Heinrich Küttler, Mike Lewis, Wen-tau Yih, Tim Rocktäschel, et al. Retrieval-augmented generation for knowledgeintensive nlp tasks. In *Proceedings of the 34th International Conference on Neural Information Processing Systems (NIPS), Vancouver, BC, Canada*, pages 9459– 9474, 2020.
- [58] Yeting Li, Yecheng Sun, Zhiwu Xu, Jialun Cao, Yuekang Li, Rongchen Li, Haiming Chen, Shing-Chi Cheung, Yang Liu, and Yang Xiao. Regexscalpel: Regular expression denial of service (redos) defense by localize-and-fix. In *Proceedings of the 31st USENIX Security Symposium (USENIX Security), Boston, MA,* USA, pages 4183–4200, 2022.
- [59] Ying Li, Faysal Hossain Shezan, Bomin Wei, Gang Wang, and Yuan Tian. SoK: Towards effective automated vulnerability repair. *arXiv preprint arXiv:2501.18820*, 2025.
- [60] Zhen Li, Ning Wang, Deqing Zou, Yating Li, Ruqian Zhang, Shouhuai Xu, Chao Zhang, and Hai Jin. On the effectiveness of function-level vulnerability detectors for inter-procedural vulnerabilities. In *Proceedings*

of the IEEE/ACM 46th International Conference on Software Engineering (ICSE), Lisbon, Portugal, pages 1–12, 2024.

- [61] Zhen Li, Deqing Zou, Shouhuai Xu, Zhaoxuan Chen, Yawei Zhu, and Hai Jin. Vuldeelocator: A deep learning-based fine-grained vulnerability detector. *IEEE Transactions on Dependable and Secure Computing (TDSC)*, 19(4):2821–2837, 2021.
- [62] Bo Lin, Shangwen Wang, Ming Wen, Liqian Chen, and Xiaoguang Mao. One size does not fit all: Multigranularity patch generation for better automated program repair. In Proceedings of the 33rd ACM SIG-SOFT International Symposium on Software Testing and Analysis (ISSTA), Vienna, Austria, pages 1554– 1566, 2024.
- [63] Zhiqiang Lin, Xuxian Jiang, Dongyan Xu, Bing Mao, and Li Xie. Autopag: Towards automated software patch generation with source code root cause identification and repair. In *Proceedings of the 2nd ACM Symposium on Information, Computer and Communications Security (AsiaCCS), Singapore, Singapore,* page 329–340, 2007.
- [64] Peiyu Liu, Junming Liu, Lirong Fu, Kangjie Lu, Yifan Xia, Xuhong Zhang, Wenzhi Chen, Haiqin Weng, Shouling Ji, and Wenhai Wang. Exploring chatgpt's capabilities on vulnerability management. In Proceedings of the 33rd USENIX Security Symposium (USENIX Security), Philadelphia, PA, USA, pages 811– 828, 2024.
- [65] Yu Liu, Sergey Mechtaev, Pavle Subotić, and Abhik Roychoudhury. Program repair guided by datalogdefined static analysis. In Proceedings of the 31st ACM Joint European Software Engineering Conference and Symposium on the Foundations of Software Engineering, San Francisco (ESEC/FSE), CA, USA, page 1216–1228, 2023.
- [66] LLVM. Undefinedbehaviorsanitizer. https://clang. llvm.org/docs/UndefinedBehaviorSanitizer. html, 2024.
- [67] Efrén López-Morales, Ulysse Planta, Carlos Rubio-Medrano, Ali Abbasi, and Alvaro A Cardenas. SoK: Security of programmable logic controllers. In Proceedings of the 33rd USENIX Security Symposium (USENIX Security), pages 7103–7122, 2024.
- [68] Loi Luu, Duc-Hiep Chu, Hrishi Olickel, Prateek Saxena, and Aquinas Hobor. Making smart contracts smarter. In Proceedings of the 2016 ACM SIGSAC Conference on Computer and Communications Security (CCS), Vienna, Austria, page 254–269, 2016.

- [69] Siqi Ma, David Lo, Teng Li, and Robert H. Deng. Cdrep: Automatic repair of cryptographic misuses in android applications. In *Proceedings of the 11th ACM* on Asia Conference on Computer and Communications Security (AsiaCCS), Xi'an, China, page 711–722, 2016.
- [70] Siqi Ma, Ferdian Thung, David Lo, Cong Sun, and Robert H Deng. Vurle: Automatic vulnerability detection and repair by learning from examples. In Proceedings of 2017 Computer Security-European Symposium on Research in Computer Security (ESORICS), Oslo, Norway, pages 229–246, 2017.
- [71] Sergey Mechtaev, Alberto Griggio, Alessandro Cimatti, and Abhik Roychoudhury. Symbolic execution with existential second-order constraints. In Proceedings of the 2018 26th ACM Joint Meeting on European Software Engineering Conference and Symposium on the Foundations of Software Engineering (ESEC/FSE), Lake Buena Vista, FL, USA, page 389–399, 2018.
- [72] Sergey Mechtaev, Jooyong Yi, and Abhik Roychoudhury. Angelix: scalable multiline program patch synthesis via symbolic analysis. In *Proceedings of the* 38th International Conference on Software Engineering (ICSE), Austin, Texas, page 691–701, 2016.
- [73] Ruijie Meng, Martin Mirchev, Marcel Böhme, and Abhik Roychoudhury. Large language model guided protocol fuzzing. In *Proceedings of the 31st Annual Network and Distributed System Security Symposium* (NDSS), San Diego, CA, USA, 2024.
- [74] Ibrahim Mesecan, Daniel Blackwell, David Clark, Myra B. Cohen, and Justyna Petke. Hypergi: Automated detection and repair of information flow leakage. In Proceedings of the 2021 36th IEEE/ACM International Conference on Automated Software Engineering (ASE), Melbourne, Australia, pages 1358–1362, 2021.
- [75] Yisroel Mirsky, George Macon, Michael Brown, Carter Yagemann, Matthew Pruett, Evan Downing, Sukarno Mertoguno, and Wenke Lee. Vulchecker: Graph-based vulnerability localization in source code. In Proceedings of the 32nd USENIX Security Symposium (USENIX Security), Anaheim, CA, USA, pages 6557– 6574, 2023.
- [76] MITRE. Common weakness enumeration. https: //cwe.mitre.org/, 2025.
- [77] Martin Monperrus. Automatic software repair: A bibliography. ACM Computing Surveys (CSUR), 51(1):1– 24, 2018.

- [78] Martin Monperrus. *The Living Review on Automated Program Repair*. PhD thesis, HAL Archives Ouvertes, 2018.
- [79] Dongliang Mu, Alejandro Cuevas, Limin Yang, Hang Hu, Xinyu Xing, Bing Mao, and Gang Wang. Understanding the reproducibility of crowd-reported security vulnerabilities. In *Proceedings of the 27th USENIX Security Symposium (USENIX Security), Baltimore, MD,* USA, pages 919–936, 2018.
- [80] Paul Muntean, Martin Monperrus, Hao Sun, Jens Grossklags, and Claudia Eckert. Intrepair: Informed repairing of integer overflows. *IEEE Transactions on Software Engineering (TSE)*, 47(10):2225–2241, 2019.
- [81] Tai D. Nguyen, Long H. Pham, and Jun Sun. Sguard: Towards fixing vulnerable smart contracts automatically. In *Proceedings of the 2021 IEEE Symposium on Security and Privacy (S&P), San Francisco, CA, USA*, pages 1215–1229, 2021.
- [82] Chao Ni, Liyu Shen, Xiaohu Yang, Yan Zhu, and Shaohua Wang. Megavul: A c/c++ vulnerability dataset with comprehensive code representations. In Proceedings of the 21st International Conference on Mining Software Repositories (MSR), Lisbon, Portugal, page 738–742, 2024.
- [83] Georgios Nikitopoulos, Konstantina Dritsa, Panos Louridas, and Dimitris Mitropoulos. Crossvul: a crosslanguage vulnerability dataset with commit data. In Proceedings of the 29th ACM Joint Meeting on European Software Engineering Conference and Symposium on the Foundations of Software Engineering (ESEC/FSE), Athens, Greece, page 1565–1569, 2021.
- [84] Yannic Noller, Ridwan Shariffdeen, Xiang Gao, and Abhik Roychoudhury. Trust enhancement issues in program repair. In Proceedings of the 44th International Conference on Software Engineering (ICSE), Pittsburgh, Pennsylvania, page 2228–2240, 2022.
- [85] Yu Nong, Yuzhe Ou, Michael Pradel, Feng Chen, and Haipeng Cai. Vulgen: Realistic vulnerability generation via pattern mining and deep learning. In Proceedings of the 2023 IEEE/ACM 45th International Conference on Software Engineering (ICSE), Melbourne, Australia, pages 2527–2539, 2023.
- [86] Gene Novark, Emery D. Berger, and Benjamin G. Zorn. Exterminator: automatically correcting memory errors with high probability. In *Proceedings of the 28th ACM SIGPLAN Conference on Programming Language Design and Implementation (PLDI), San Diego, California, USA*, page 1–11, 2007.

- [87] NVD. Nvd categories. https://nvd.nist.gov/ vuln/categories, 2025.
- [88] Vadim Okun, Aurelien Delaitre, Paul E Black, et al. Report on the static analysis tool exposition (sate) iv. *NIST Special Publication*, 500:297, 2013.
- [89] OpenText. Opentext fortify static code analyzer. https://www.opentext.com/products/ fortify-static-code-analyzer, 2024.
- [90] Shengyi Pan, You Wang, Zhongxin Liu, Xing Hu, Xin Xia, and Shanping Li. Automating zero-shot patch porting for hard forks. In *Proceedings of the 33rd* ACM SIGSOFT International Symposium on Software Testing and Analysis (ISSTA), Vienna, Austria, page 363–375, 2024.
- [91] Younggi Park, Hwiwon Lee, Jinho Jung, Hyungjoon Koo, and Huy Kang Kim. Benzene: A practical root cause analysis system with an under-constrained state mutation. In *Proceedings of the 2024 IEEE Symposium* on Security and Privacy (S&P), San Francisco, CA, USA, pages 1865–1883, 2024.
- [92] Matthew J. Parkinson and Gavin M. Bierman. Separation logic, abstraction and inheritance. In Proceedings of the 35th Annual ACM SIGPLAN-SIGACT Symposium on Principles of Programming Languages (POPL), San Francisco, California, USA, pages 75–86, 2008.
- [93] Hammond Pearce, Benjamin Tan, Baleegh Ahmad, Ramesh Karri, and Brendan Dolan-Gavitt. Examining zero-shot vulnerability repair with large language models. In *Proceedings of the 2023 IEEE Symposium on Security and Privacy (S&P), San Francisco, CA, USA*, pages 2339–2356, 2023.
- [94] Eduard Pinconschi, Rui Abreu, and Pedro Adão. A comparative study of automatic program repair techniques for security vulnerabilities. In *Proceedings of the 32nd International Symposium on Software Reliability Engineering (ISSRE), Wuhan, China*, pages 196–207, 2021.
- [95] J.C. Reynolds. Separation logic: A logic for shared mutable data structures. In *Proceedings of the 17th Annual IEEE Symposium on Logic in Computer Science* (*LICS*), Copenhagen, Denmark, pages 55–74, 2002.
- [96] Michael Rodler, Wenting Li, Ghassan O Karame, and Lucas Davi. Evmpatch: Timely and automated patching of ethereum smart contracts. In Proceedings of the 30th USENIX Security Symposium (USENIX Security), Virtual Event, pages 1289–1306, 2021.

- [97] SKYBOX Security. Vulnerability and threat trends report 2024. https://www. skyboxsecurity.com/resources/report/ vulne-rability-threat-trends-report-2024/, 2024.
- [98] Koushik Sen. Concolic testing. In Proceedings of the 22nd IEEE/ACM International Conference on Automated Software Engineering (ASE), Atlanta, Georgia, USA, page 571–572, 2007.
- [99] Konstantin Serebryany, Derek Bruening, Alexander Potapenko, and Dmitriy Vyukov. AddressSanitizer: A fast address sanity checker. In *Proceedings of the 2012* USENIX Annual Technical Conference (USENIX ATC), Boston, MA, USA, pages 309–318, 2012.
- [100] Arooba Shahoor, Askar Yeltayuly Khamit, Jooyong Yi, and Dongsun Kim. Leakpair: Proactive repairing of memory leaks in single page web applications. In *Proceedings of the 38th IEEE/ACM International Conference on Automated Software Engineering (ASE), Luxembourg*, pages 1175–1187, 2023.
- [101] Ridwan Shariffdeen, Xiang Gao, Gregory J. Duck, Shin Hwei Tan, Julia Lawall, and Abhik Roychoudhury. Automated patch backporting in linux (experience paper). In Proceedings of the 30th ACM SIGSOFT International Symposium on Software Testing and Analysis (ISSTA), Virtual Event, Denmark, page 633–645, 2021.
- [102] Ridwan Shariffdeen, Yannic Noller, Lars Grunske, and Abhik Roychoudhury. Concolic program repair. In Proceedings of the 42nd ACM SIGPLAN International Conference on Programming Language Design and Implementation (PLDI), Virtual Event, Canada, page 390–405, 2021.
- [103] Ridwan Shariffdeen, Christopher S. Timperley, Yannic Noller, Claire Le Goues, and Abhik Roychoudhury. Vulnerability repair via concolic execution and code mutations. ACM Transactions on Software Engineering and Methodology (TOSEM), 34(4):1–27, 2024.
- [104] Ridwan Salihin Shariffdeen, Shin Hwei Tan, Mingyuan Gao, and Abhik Roychoudhury. Automated patch transplantation. ACM Transactions on Software Engineering and Methodology (TOSEM), 30(1):1–36, 2020.
- [105] Alex Shaw, Dusten Doggett, and Munawar Hafiz. Automatically fixing c buffer overflows using program transformations. In Proceedings of the 2014 44th Annual IEEE/IFIP International Conference on Dependable Systems and Networks (DSN), Atlanta, GA, USA, pages 124–135, 2014.

- [106] Shiqi Shen, Aashish Kolluri, Zhen Dong, Prateek Saxena, and Abhik Roychoudhury. Localizing vulnerabilities statistically from one exploit. In *Proceedings* of the 2021 ACM Asia Conference on Computer and Communications Security (AsiaCCS), Virtual Event, Hong Kong, page 537–549, 2021.
- [107] Youkun Shi, Yuan Zhang, Tianhan Luo, Xiangyu Mao, Yinzhi Cao, Ziwen Wang, Yudi Zhao, Zongan Huang, and Min Yang. Backporting security patches of web applications: A prototype design and implementation on injection vulnerability patches. In *Proceedings of the* 31st USENIX Security Symposium (USENIX Security), Boston, MA, USA, pages 1993–2010, 2022.
- [108] Sunbeom So and Hakjoo Oh. Smartfix: Fixing vulnerable smart contracts by accelerating generate-andverify repair using statistical models. In Proceedings of the 31st ACM Joint European Software Engineering Conference and Symposium on the Foundations of Software Engineering (ESEC/FSE), San Francisco, CA, USA, page 185–197, 2023.
- [109] Sooel Son, Kathryn S McKinley, and Vitaly Shmatikov. Fix me up: Repairing access-control bugs in web applications. In *Proceedings of the 20th Annual Network and Distributed System Security Symposium (NDSS), San Diego, California, USA*, 2013.
- [110] Dokyung Song, Julian Lettner, Prabhu Rajasekaran, Yeoul Na, Stijn Volckaert, Per Larsen, and Michael Franz. SoK: Sanitizing for security. In *Proceedings* of the 2019 IEEE Symposium on Security and Privacy (S&P), San Francisco, CA, USA, pages 1275–1295, 2019.
- [111] Felix Stahlberg. Neural machine translation: A review. Journal of Artificial Intelligence Research, 69:343–418, 2020.
- [112] Yuqiang Sun, Daoyuan Wu, Yue Xue, Han Liu, Haijun Wang, Zhengzi Xu, Xiaofei Xie, and Yang Liu. Gptscan: Detecting logic vulnerabilities in smart contracts by combining gpt with program analysis. In Proceedings of the IEEE/ACM 46th International Conference on Software Engineering (ICSE), Lisbon, Portugal, pages 1–13, 2024.
- [113] Yuchi Tian and Baishakhi Ray. Automatically diagnosing and repairing error handling bugs in c. In Proceedings of the 2017 11th Joint Meeting on Foundations of Software Engineering (ESEC/FSE), Paderborn, Germany, page 752–762, 2017.
- [114] Palina Tolmach, Yi Li, and Shang-Wei Lin. Propertybased automated repair of defi protocols. In *Proceedings of the 37th IEEE/ACM International Conference*

on Automated Software Engineering (ASE), Rochester, MI, USA, 2022.

- [115] Christof Ferreira Torres, Julian Schütte, and Radu State. Osiris: Hunting for integer bugs in ethereum smart contracts. In Proceedings of the 34th Annual Computer Security Applications Conference (ACSAC), San Juan, PR, USA, page 664–676, 2018.
- [116] Petar Tsankov, Andrei Dan, Dana Drachsler-Cohen, Arthur Gervais, Florian Bünzli, and Martin Vechev. Securify: Practical security analysis of smart contracts. In Proceedings of the 2018 ACM SIGSAC Conference on Computer and Communications Security (CCS), Toronto, Canada, page 67–82, 2018.
- [117] Akshay Utture and Jens Palsberg. From leaks to fixes: Automated repairs for resource leak warnings. In Proceedings of the 31st ACM Joint European Software Engineering Conference and Symposium on the Foundations of Software Engineering (ESEC/FSE), San Francisco, USA, page 159–171, 2023.
- [118] Rijnard van Tonder and Claire Le Goues. Static automated program repair for heap properties. In Proceedings of the 40th International Conference on Software Engineering (ICSE), Gothenburg, Sweden, page 151–162, 2018.
- [119] Ashish Vaswani, Noam Shazeer, Niki Parmar, Jakob Uszkoreit, Llion Jones, Aidan N. Gomez, Łukasz Kaiser, and Illia Polosukhin. Attention is all you need. In Proceedings of the 31st International Conference on Neural Information Processing Systems (NIPS), Long Beach, California, USA, pages 6000–6010, 2017.
- [120] Che Wang, Jiashuo Zhang, Jianbo Gao, Libin Xia, Zhi Guan, and Zhong Chen. Contracttinker: Llmempowered vulnerability repair for real-world smart contracts. In *Proceedings of the 39th IEEE/ACM International Conference on Automated Software Engineering (ASE), Sacramento, CA, USA*, page 2350–2353, 2024.
- [121] Shangwen Wang, Ming Wen, Bo Lin, Hongjun Wu, Yihao Qin, Deqing Zou, Xiaoguang Mao, and Hai Jin. Automated patch correctness assessment: How far are we? In Proceedings of the 35th IEEE/ACM International Conference on Automated Software Engineering (ASE), Virtual Event, Australia, page 968–980, 2021.
- [122] Xinchen Wang, Ruida Hu, Cuiyun Gao, Xin-Cheng Wen, Yujia Chen, and Qing Liao. Reposvul: A repository-level high-quality vulnerability dataset. In Proceedings of the 2024 IEEE/ACM 46th International Conference on Software Engineering: Companion Proceedings (ICSE-Companion), Lisbon, Portugal, page 472–483, 2024.

- [123] Yue Wang, Weishi Wang, Shafiq Joty, and Steven CH Hoi. Codet5: Identifier-aware unified pre-trained encoder-decoder models for code understanding and generation. In Proceedings of the 2021 Conference on Empirical Methods in Natural Language Processing (EMNLP), Virtual Event, Punta Cana, Dominican Republic, pages 8696–8708, 2021.
- [124] Westley Weimer, ThanhVu Nguyen, Claire Le Goues, and Stephanie Forrest. Automatically finding patches using genetic programming. In *Proceedings of the* 2009 IEEE 31st International Conference on Software Engineering (ICSE), Vancouver, BC, Canada, pages 364–374, 2009.
- [125] Claes Wohlin. Guidelines for snowballing in systematic literature studies and a replication in software engineering. In Proceedings of the 18th International Conference on Evaluation and Assessment in Software Engineering (EASE), London, England, United Kingdom, pages 1–10, 2014.
- [126] Jim Woodcock, Peter Gorm Larsen, Juan Bicarregui, and John Fitzgerald. Formal methods: Practice and experience. ACM Computing Surveys (CSUR), 41(4):1– 36, 2009.
- [127] Qingyun Wu, Gagan Bansal, Jieyu Zhang, Yiran Wu, Shaokun Zhang, Erkang Zhu, Beibin Li, Li Jiang, Xiaoyun Zhang, and Chi Wang. Autogen: Enabling next-gen llm applications via multi-agent conversation framework. arXiv preprint arXiv:2308.08155, 2023.
- [128] Yi Wu, Nan Jiang, Hung Viet Pham, Thibaud Lutellier, Jordan Davis, Lin Tan, Petr Babkin, and Sameena Shah. How effective are neural networks for fixing security vulnerabilities. In *Proceedings of the 32nd* ACM SIGSOFT International Symposium on Software Testing and Analysis (ISSTA), Seattle, WA, USA, page 1282–1294, 2023.
- [129] Chunqiu Steven Xia and Lingming Zhang. Less training, more repairing please: revisiting automated program repair via zero-shot learning. In Proceedings of the 30th ACM Joint European Software Engineering Conference and Symposium on the Foundations of Software Engineering (ESEC/FSE), Singapore, Singapore, pages 959–971, 2022.
- [130] Chunqiu Steven Xia and Lingming Zhang. Automated program repair via conversation: Fixing 162 out of 337 bugs for \$0.42 each using chatgpt. In Proceedings of the 33rd ACM SIGSOFT International Symposium on Software Testing and Analysis (ISSTA). Vienna, Austria, page 819–831, 2024.

- [131] Jiahong Xiang, Xiaoyang Xu, Fanchu Kong, Mingyuan Wu, Zizheng Zhang, Haotian Zhang, and Yuqun Zhang. How far can we go with practical function-level program repair? arXiv preprint arXiv:2404.12833, 2024.
- [132] Yunlong Xing, Shu Wang, Shiyu Sun, Xu He, Kun Sun, and Qi Li. What if is not enough? Fixing Null pointer dereference with contextual check. In *Proceedings* of the 33rd USENIX Security Symposium (USENIX Security), Philadelphia, PA, USA, pages 1367 – 1382, 2024.
- [133] Dandan Xu, Di Tang, Yi Chen, XiaoFeng Wang, Kai Chen, Haixu Tang, and Longxing Li. Racing on the negative force: Efficient vulnerability root-cause analysis through reinforcement learning on counterexamples. In *Proceedings of the 33rd USENIX Security Sympo*sium (USENIX Security), Philadelphia, PA, USA, pages 4229–4246, 2024.
- [134] Xuezheng Xu, Yulei Sui, Hua Yan, and Jingling Xue. Vfix: value-flow-guided precise program repair for null pointer dereferences. In *Proceedings of the 2019 IEEE/ACM 41st International Conference on Software Engineering (ICSE), Montreal, QC, Canada*, pages 512–523, 2019.
- [135] Zhengzi Xu, Yulong Zhang, Longri Zheng, Liangzhao Xia, Chenfu Bao, Zhi Wang, and Yang Liu. Automatic hot patch generation for android kernels. In Proceedings of the 29th USENIX Security Symposium (USENIX Security), Virtual Event, pages 2397–2414, 2020.
- [136] Carter Yagemann, Simon P. Chung, Brendan Saltaformaggio, and Wenke Lee. Automated bug hunting with data-driven symbolic root cause analysis. In Proceedings of the 2021 ACM SIGSAC Conference on Computer and Communications Security (CCS), Virtual Event, Republic of Korea, page 320–336, 2021.
- [137] Carter Yagemann, Matthew Pruett, Simon P Chung, Kennon Bittick, Brendan Saltaformaggio, and Wenke Lee. Arcus: symbolic root cause analysis of exploits in production systems. In *Proceedings of the 30th* USENIX Security Symposium (USENIX Security), Virtual Event, pages 1989–2006, 2021.
- [138] Fabian Yamaguchi, Nico Golde, Daniel Arp, and Konrad Rieck. Modeling and discovering vulnerabilities with code property graphs. In *Proceedings of the* 2014 IEEE Symposium on Security and Privacy (S&P), Berkeley, CA, USA, pages 590–604, 2014.
- [139] Su Yang, Yang Xiao, Zhengzi Xu, Chengyi Sun, Chen Ji, and Yuqing Zhang. Enhancing oss patch backporting with semantics. In *Proceedings of the 2023*

ACM SIGSAC Conference on Computer and Communications Security (CCS), Copenhagen, Denmark, page 2366–2380, 2023.

- [140] Xin Yin, Chao Ni, Shaohua Wang, Zhenhao Li, Limin Zeng, and Xiaohu Yang. Thinkrepair: Self-directed automated program repair. In Proceedings of the 33rd ACM SIGSOFT International Symposium on Software Testing and Analysis (ISSTA), Vienna, Austria, page 1274–1286, 2024.
- [141] Fang Yu, Ching-Yuan Shueh, Chun-Han Lin, Yu-Fang Chen, Bow-Yaw Wang, and Tevfik Bultan. Optimal sanitization synthesis for web application vulnerability repair. In *Proceedings of the 25th International Symposium on Software Testing and Analysis (ISSTA)*, *Saarbrücken, Germany*, page 189–200, 2016.
- [142] Yinbo Yu, Yuanqi Xu, Kepu Huang, and Jiajia Liu. Tapfixer: Automatic detection and repair of home automation vulnerabilities based on negated-property reasoning. In *Proceedings of the 33th USENIX Security Symposium (USENIX Security), Philadelphia, PA, USA*, pages 4945 – 4962, 2024.
- [143] Chao Zhang, Tielei Wang, Tao Wei, Yu Chen, and Wei Zou. Intpatch: Automatically fix integer-overflowto-buffer-overflow vulnerability at compile-time. In Proceedings of the 15th European Symposium on Research in Computer Security (ESORICS), Athens, Greece, pages 71–86, 2010.
- [144] Jian Zhang, Chong Wang, Anran Li, Wenhan Wang, Tianlin Li, and Yang Liu. Vuladvisor: Natural language suggestion generation for software vulnerability repair. In Proceedings of the 39th IEEE/ACM International Conference on Automated Software Engineering (ASE), Sacramento, CA, USA, page 1932–1944, 2024.
- [145] Quanjun Zhang, Chunrong Fang, Bowen Yu, Weisong Sun, Tongke Zhang, and Zhenyu Chen. Pre-trained model-based automated software vulnerability repair: How far are we? *IEEE Transactions on Dependable and Secure Computing (TDSC)*, 21(4):2507–2525, 2024.
- [146] Ying Zhang, Ya Xiao, Md Mahir Asef Kabir, Danfeng (Daphne) Yao, and Na Meng. Example-based vulnerability detection and repair in Java code. In Proceedings of the 30th IEEE/ACM International Conference on Program Comprehension (ICPC), Virtual Event, page 190–201, 2022.
- [147] Yongle Zhang, Kirk Rodrigues, Yu Luo, Michael Stumm, and Ding Yuan. The inflection point hypothesis: a principled debugging approach for locating the root cause of a failure. In *Proceedings of the 27th ACM*

Symposium on Operating Systems Principles (SOSP), Huntsville, Ontario, Canada, page 131–146, 2019.

- [148] Yuntong Zhang, Xiang Gao, Gregory J. Duck, and Abhik Roychoudhury. Program vulnerability repair via inductive inference. In Proceedings of the 31st ACM SIGSOFT International Symposium on Software Testing and Analysis (ISSTA), Virtual Event, South Korea, page 691–702, 2022.
- [149] Yuyao Zhang, Siqi Ma, Juanru Li, Kailai Li, Surya Nepal, and Dawu Gu. Smartshield: Automatic smart contract protection made easy. In *Proceedings of the* 2020 IEEE 27th International Conference on Software Analysis, Evolution and Reengineering (SANER), London, Ontario, Canada, pages 23–34, 2020.
- [150] Xin Zhou, Sicong Cao, Xiaobing Sun, and David Lo. Large language model for vulnerability detection and repair: Literature review and the road ahead. ACM Transactions on Software Engineering and Methodology (TOSEM), 34(5):1–31, 2024.
- [151] Xin Zhou, Kisub Kim, Bowen Xu, Donggyun Han, and David Lo. Out of sight, out of mind: Better automatic vulnerability repair by broadening input ranges and sources. In Proceedings of the IEEE/ACM 46th International Conference on Software Engineering (ICSE), Lisbon, Portugal, pages 1071–1083, 2024.
- [152] Zhou Zhou, Lili Bo, Xiaoxue Wu, Xiaobing Sun, Tao Zhang, Bin Li, Jiale Zhang, and Sicong Cao. Spvf: Security property assisted vulnerability fixing via attention-based models. *Empirical Software Engineering (ESE)*, 27(7):171, 2022.

Appendix

A Vulnerability Location vs. Fix Location

We use examples to show that fix location may or may not be the same as vulnerability location. For the former, Listing 3 shows a buffer overflow vulnerability (CVE-2024-26889 [2]) caused by the strepy function. The patch is to replace strepy with strsepy, showing fix location and vulnerability location are identical.

00 -	-908,7 +908,7 00 int hci_get_dev_info(voiduser *arg) else flags = hdev->flags;
-	<pre>strcpy(di.name, hdev->name);</pre>
+	<pre>strscpy(di.name, hdev->name, sizeof(di.name));</pre>
	<pre>di.bdaddr = hdev->bdaddr; di.type = (hdev->bus & 0x0f) ((hdev->dev_type & 0 x03) << 4); di.flags = flags;</pre>

Listing 3: An example of CVE-2024-26889 for showing vulnerability fix location is the same as vulnerability location.

Listing 4: An example of CVE-2013-1428 for showing fix location and vulnerability location are different.

For the latter, Listing 4 shows another buffer overflow vulnerability (CVE-2013-1428 [1]) caused by the memcpy function. The patch is to add the colored statements to check the copy length, showing fix location is different from vulnerability location.

B On Adaptability of Abstract Templates

We justify the limited adaptability of abstract templates as follows. First, abstract templates are not applicable to different vulnerability types. Listing 5 presents an abstract template for fixing cryptographic misuse, where the fix is to replace an insecure hash function with a secure one (i.e., replacing variable \$s1 in the insecureset of hash functions with the one in the secureset of hash functions (i.e., SHA-256)). However, this template would not work for other vulnerability types, such as Null Pointer Exception (NPE) because NPE stems from dereferencing null pointers rather than cryptographic misuse.

\\ Abstract Template
MessageDigest.getInstance(\$sl);
<pre>\\ Operation Set for \$s1</pre>
insecureset={MD2, MD5, SHA-1};
secureset={SHA-256};

Listing 5: An abstract template used by Seader [146]

Second, abstract templates are, in general, not applicable even to the same type of vulnerabilities. Listing 6 presents an abstract template for fixing the NULL Pointer Dereference (NPD) vulnerability by adding a NULL check, where obj should be replaced with the variable causing NPD. Listing 7 presents a developer-crafted patch to CVE-2017-13710 (NPD vulnerability), where the fix includes a resource release operation (Line 16). When applying this abstract template to fix CVE-2017-13710, the fix only adds a return statement under the if-condition, causing the missing resource release operation to execute prior to the execution of the return statement and thus a failure in fixing the vulnerability.

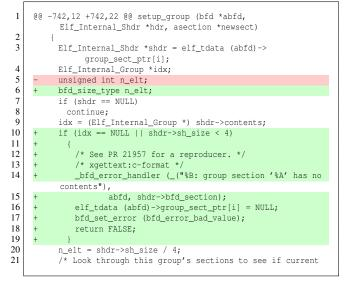
Add NULL pointer check to avoid NPD + if (obj == null) { return ;

Listing 6: An abstract template used by VFix [134]

C Vulnerability Types and Software Products Involved in VUL4C

Table 10 lists the 19 vulnerability types contained in VUL4C. As mentioned above, it contains 144 vulnerabilities. The top-5 vulnerability types are: 35 Buffer Overflow vulnerabilities (CWE-119), 29 Out-of-bounds Read vulnerabilities (CWE-125), 16 NULL Pointer Dereference vulnerabilities (CWE-476), 14 Out-of-bounds Write vulnerabilities (CWE-787), and 11 Divide By Zero vulnerabilities (CWE-369).

Table 11 lists all the 23 software products and their corresponding repository links, where " \checkmark " denotes that a test case runs successfully and " \bigstar " otherwise. Among the 23 products, 12 are client software, nine are libraries, and two are utilities. Moreover, the libtiff library contains the most vulnerabilities (i.e., 24), followed by the binutils utility software (18) and the jasper client software (17).



Listing 7: A patch for CVE-2017-13710

Table 10: The 19 vulnerability types contained in VUL4C.

Table 10. The	able 10. The 19 vulnerability types contained in vol.4C.						
CWE	Description	#CVE					
CWE-119	Buffer Overflow	35					
CWE-120	Buffer Copy without Checking Size of Input	1					
CWE-125	Out-of-bounds Read	29					
CWE-189	Numeric Errors	2					
CWE-190	Integer Overflow or Wraparound	9					
CWE-191	Integer Underflow	1					
CWE-20	Improper Input Validation	6					
CWE-369	Divide By Zero	11					
CWE-415	Double Free	1					
CWE-416	Use After Free	4					
CWE-476	NULL Pointer Dereference	16					
CWE-617	Reachable Assertion	2					
CWE-682	Incorrect Calculation	1					
CWE-704	Incorrect Type Conversion or Cast	1					
CWE-770	Allocation of Resources Without Limits or Throttling	1					
CWE-787	Out-of-bounds Write	14					
CWE-835	Loop with Unreachable Exit Condition	4					
CWE-843	Access of Resource Using Incompatible Type	1					
NVD-CWE-Other 1	Vulnerability Types Not Covered in NVD	5					
1							

¹ Note that NVD-CWE-Other is an entry in the NVD CWE Slice Categories [87], meaning that this vulnerability type is not covered in the NVD database.

D More Results on AVR Tools

D.1 Justification on the Nine AVR Tools

As discussed in Section 7.1, we evaluate nine AVR tools, including eight open-source tools and one closed-source tool (i.e., Senx [49], for which we obtain its binary from the authors). Among them, seven (including six open-source tools and the closed-source Senx [49]) are for C/C++ programs and two for Java programs. In what follows we discuss why the other 37 - 8 = 29 open-source AVR tools are not evaluated.

• Language incompatibility. There are 10 AVR tools that are geared towards Solidity [19, 32, 81, 96, 108, 114, 120], JavaScript [100] or other programming languages [65, 142] than C/C++ and Java, meaning that these 10 cannot be

Туре	Software	Repository Links	#CVE	Test Suites
Utilities	binutils	https://sourceware.org/git/binutils-gdb	18	×
Utilitiesbinutilshttps://Utilitieselfutilshttps://audiofilehttps://bento4https://gilcchttgraphicsmagickhttp://hg.imagemagickhttps://jasperhttps://jheadhttps://	https://sourceware.org/pub/elfutils	5	~	
	audiofile	https://github.com/mpruett/audiofile	12	~
-	bento4	https://github.com/axiomatic-systems/Bento4	6	×
	gilcc	https://github.com/trgil/gilcc	1	×
	graphicsmagick	http://hg.code.sf.net/p/graphicsmagick/code/	3	~
	imagemagick	https://github.com/ImageMagick/ImageMagick	4	×
Clients	imageworsener	https://github.com/jsummers/imageworsener	8	~
Chefits	jasper	https://github.com/jasper-software/jasper	17	×
	jhead	https://github.com/Matthias-Wandel/jhead	2	×
	ngiflib	https://github.com/miniupnp/ngiflib	4	~
	openjpeg	https://github.com/uclouvain/openjpeg	5	×
	qpdf	https://github.com/qpdf/qpdf	3	~
	zziplib	https://github.com/gdraheim/zziplib	3	×
	libarchive	https://github.com/libarchive/libarchive	3	~
	libcroco	https://gitlab.gnome.org/Archive/libcroco	1	×
Libraries	libdwarf	https://github.com/davea42/libdwarf-code	3	×
	libjpeg	https://github.com/libjpeg-turbo/libjpeg-turbo	4	×
	libming	https://github.com/libming/libming	9	×
	libsndfile	https://github.com/libsndfile/libsndfile	3	~
	libtiff	https://github.com/vadz/libtiff	24	~
	libxml2	https://gitlab.gnome.org/GNOME/libxml2	4	~
	libzip	https://github.com/nih-at/libzip	2	~

Table 11: The 23 software products with vulnerabilities contained in VUL4C

evaluated with VUL4C or VUL4J.

- **Binary code**. One tool [25] is geared towards binary code rather than source code, meaning it cannot be evaluated with VUL4C or VUL4J.
- Vulnerability type. Two AVR tools [28,56] geared towards the NPE vulnerabilities in Java. However, VUL4J does not contain any NPE vulnerability, meaning NPEFix [28] and NPEX [56] cannot be evaluated with VUL4J.
- **Insufficient documentation**. There are 11 AVR tools [16, 17, 35, 44, 54, 55, 72, 102, 103, 113, 118] that lack sufficient documentation or instruction, making it infeasible for us to repeat their experiments. Specifically, [17, 35, 54, 72, 113] only present evaluation results on simple code snippets (e.g., arithmetic operations) rather than programs; Mem-Fix [55] does not offer any guidance on how to use it; CPR [102] requires experts-crafted program constraints without providing instructions on how to do it; FootPatch [118] only provides documentation on building, but not running; SAVER [44] requires detailed information about memory objects, which are not available to us; CrashRepair [103]does not provide instructions on how to write the configuration file when testing new vulnerabilities; the results of IntPTI [16] cannot be replicated by us.
- Limited scenarios. There are four AVR tools [90, 101, 104, 139] that are geared towards vulnerability patch transplantation, meaning that they aim to fix the same vulnerability in

different software or different versions by adapting a given patch to different scenarios.

• Other reasons. There is one AVR tool, Fix2Fit [37], which may generate thousands of candidate patches from a given exploit owing to the use of fuzzing. Since it does not provide any method to prioritize the candidate patches, it is infeasible to evaluate this large number of candidate patches.

D.2 On Semantic Equivalence of Patches

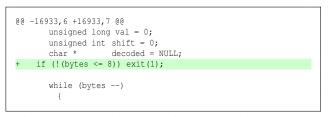
If a plausible patch is semantically equivalent to a humancrafted ground-truth patch, the plausible patch would not introduce any functionality errors or additional vulnerabilities in the patched program. We give an example in Listings 8 and 9 to explain this.

Listing 8 presents a human-crafted ground-truth patch to CVE-2017-9043 (binutils). The basic idea is to add an ifstatement as follows: If the value of bytes is greater than sizeof(val), then an error will occur when running the program. Note that the type of val is unsigned long long after patching, meaning that the value of sizeof(val) is 8.

Listing 9 presents a plausible patch generated by VulnFix [148] for CVE-2017-9043. It is semantically equivalent to the human-crafted ground-truth patch presented in Listing 8 because it contains the if-statement if (! (bytes<=8)) such that an error will occur when the condition is met.

	CNUL DUTED ATTRINT TYPE NUMERIC.
	case GNU_BUILD_ATTRIBUTE_TYPE_NUMERIC:
-	unsigned int bytes = pnote->namesz - (name - pnote->
	namedata);
-	unsigned long val = 0;
-	unsigned int shift = 0;
-	char * decoded = NULL;
+	unsigned int bytes = pnote->namesz - (name - pnote
	->namedata);
+	unsigned long long val = 0;
+	unsigned int shift = 0;
+	char * decoded = NULL;
Ť	/* PR 21378 */
+	if (bytes > sizeof (val))
+	11 (bytes > 312e01 (Val))
+	'error (_("corrupt name field: namesz of %lu is too
	large for a numeric value\n"),
+	<pre>pnote->namesz);</pre>
+	return FALSE;
+	}

Listing 8: A human-crafted ground-truth patch to CVE-2017-9043 (binutils)



Listing 9: A semantically equivalent patch generated by VulnFix [148] for CVE-2017-9043 (binutils)

D.3 Further Evaluation Results on AVR Tools

Table 12 summarizes the success rate of the nine AVR tools over the top-10 vulnerability types in VUL4C (i.e., the types with the largest number of vulnerabilities). We observe that the AVR tools that target specific vulnerability types are not as effective as the general AVR tools (which are not designed towards specific vulnerability types). For instnace, Extract-Fix [38] and Senx [49] are designed to address certain vulnerability types (e.g., memory-related vulnerabilities for ExtractFix; bad cast, buffer overflow and integer overflow vulnerabilities for Senx) and achieve a lower success rate than VulnFix [148] which is not geared towards specific vulnerability types. This phenomenon can be understood as follows: ExtractFix and Senx typically address memory-related vulnerabilities by simply adding if-return statements to prevent vulnerabilities from being triggered; whereas, VulnFix uses snapshot fuzzing and considers program states with respect to both positive and negative test cases to generate more precise

condition ranges.

D.4 Case Study of Patch Generation

We provide case studies for the causes of failures. Cases D.4.1 to D.4.3 account for the 3 main causes of failures of semanticsbased patch generation methods, and D.4.4 to D.4.7 discuss those of learning-based patch generation methods.

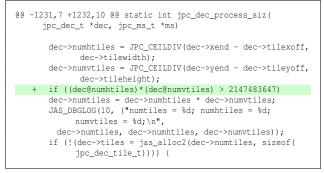
D.4.1 Case Study: CVE-2017-15021 (binutils)

VulnFix [148] generates candidate patch invariants via snapshot fuzzing, reduces them to a single invariant, and synthesizes it into a candidate patch. However, it may fail to reduce candidate patch invariants to a single one within limited fuzzing time, causing a failure. Take vulnerability CVE-2017-15021 in binutils as an example. It fails to produce a single invariant when reaching the time limit (see Listing 10).

Listing 10: The output generated by Vulnfix [148] for CVE-2017-15021 (binutils)

D.4.2 Case Study: CVE-2016-9387 (jasper)

Senx [49] fails when incorrectly parses pointer variables. Take CVE-2016-9387 in jasper as an example, Senx fails to generate dec->numhtiles and dec->numvtiles but instead generating dec@numhtiles and dec@numvtiles (see Listing 11).



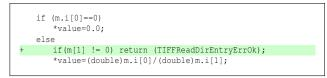
Listing 11: The candidate patch generated by Senx [49] for CVE-2016-9387 (jasper)

CWE				AVR				APR			
CWE	VulRepair [34]	VRepair [14]	VQM [33]	VulMaster [151]	VulnFix [148]	ExtractFix [38]	Senx [49]	CquenceR [94]	NTR [48]		
CWE-119	0.0%(0/21)	0.0%(0/21)	0.0%(0/21)	4.8%(1/21)	14.3%(5/35)	5.9%(1/17)	0.0%(0/35)	0.0%(0/17)	35.3%(6/17)		
CWE-125	0.0%(0/13)	0.0%(0/13)	0.0%(0/13)	0.0%(0/13)	3.4%(1/29)	0.0%(0/13)	0.0%(0/24)	0.0%(0/7)	0.0%(0/7)		
CWE-476	0.0%(0/10)	0.0%(0/10)	0.0%(0/10)	0.0%(0/10)	12.5%(2/16)	0.0%(0/7)	-	0.0%(0/5)	0.0%(0/5)		
CWE-787	0.0%(0/8)	0.0%(0/8)	0.0%(0/8)	0.0%(0/8)	7.1%(1/14)	0.0%(0/10)	0.0%(0/14)	0.0%(0/5)	0.0%(0/5)		
CWE-369	0.0%(0/7)	0.0%(0/7)	0.0%(0/7)	0.0%(0/7)	36.4%(4/11)	0.0%(0/7)	-	0.0%(0/9)	0.0%(0/9)		
CWE-190	0.0%(0/6)	0.0%(0/6)	0.0%(0/6)	0.0%(0/6)	0.0%(0/8)	0.0%(0/5)	0.0%(0/9)	-	-		
CWE-20	0.0%(0/2)	0.0%(0/2)	0.0%(0/2)	0.0%(0/2)	25.0%(1/4)	-	-	0.0%(0/1)	0.0%(0/1)		
CWE-416	0.0%(0/3)	0.0%(0/3)	0.0%(0/3)	0.0%(0/3)	0.0%(0/4)	-	-	-	-		
CWE-835	0.0%(0/1)	0.0%(0/1)	0.0%(0/1)	0.0%(0/1)	0.0%(0/4)	-	-	0.0%(0/1)	0.0%(0/1)		
CWE-189	0.0%(0/2)	0.0%(0/2)	0.0%(0/2)	0.0%(0/2)	0.0%(0/2)	0.0%(0/1)	-	100.0%(1/1)	100.0%(1/1)		

Table 12: Success rate of the seven AVR tools and two APR tools via the top-10 CWE types in VUL4C, where "-" means the tool is not applicable to the CWE.

D.4.3 Case Study: CVE-2017-7598 (libtiff)

ExtractFix [38] may fail due to incorrect using of array variables. Take vulnerability CVE-2017-7598 in libtiff as an example, ExtractFix fails to generate m.i[1] as it generates m[1] (see Listing 12).



Listing 12: The candidate patch generated by ExtractFix [38] for CVE-2017-7598 (libtiff)

D.4.4 Case Study: CVE-2020-26208 (jhead)

This case illustrates failure reason "*Error in generating context tokens*" for learning-based methods [14, 33, 34, 151], which rely on the first three context tokens to pinpoint where the candidate patches should make modifications (i.e., generating incorrect context tokens will render the candidate patches incorrect). Take vulnerability CVE-2020-26208 in jhead as an example. The first three tokens "malloc", "(", and "itemlen" in the processed target output (see Listing 13), aim to identify the fix location. However, the output generated by VRepair (via these three tokens) [34] is different from the target output (see Listing 14), leading to incorrect candidate patch.

<S2SV_ModStart> malloc (itemlen + 20

Listing 13: The target output for CVE-2020-26208 (jhead)

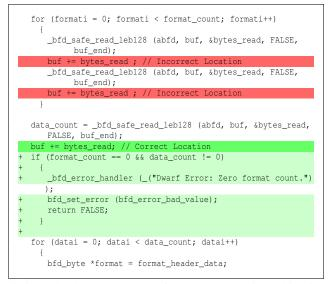
D.4.5 Case Study: CVE-2017-15023 (binutils)

This case is used to illustrate failure reason "*Error in matching context*" for learning-based methods. Even when the context

<pre><s2sv_modstart>) ; } if (<unk> == NULL) return FALSE ;</unk></s2sv_modstart></pre>	<s2sv_modstart>) ; } if (.</s2sv_modstart>	unk> == NULL) return FALSE ;	
--	--	-------------------------------	--

Listing 14: The candidate patch generated by VRepair [34] for CVE-2020-26208 (jhead)

tokens generated by the learning-based patch generation methods [14, 33, 34, 151] are consistent with the target, there is no guarantee that the fix location pinpointed by the candidate patch is correct. This is because these methods utilize the first matching context as the fix location to apply the candidate patch. Take the vulnerability CVE-2017-15023 in binutils for example. In the fixed function, there are three lines that are partially consistent with the context "+= bytes_read ;" (see Listing 15). The manual patches are applied to the third of them, while the output generated by the learning-based methods [14, 34] is applied to the first one.



Listing 15: The manual patch for CVE-2017-15023 (binutils)

D.4.6 Case Study: CVE-2016-9827 (libming)

This case explains the "*Syntax error*" failure for learningbased methods [14, 34], which generate unmatched symbols (e.g., '}' and ')') and make compilation fail. Considering vulnerability CVE-2016-9827 in libming (cf. Listing 16), the absence of ')' in statement "TEMP_FAILURE_RETRY (readBytes (f, length);" makes the patch generated by VulRepair [34] fail to compile.

<pre>@@ -2752,7 +2752,7 @@ parseSWF_PROTECT (FILE * f, int length) PAR_BEGIN(SWF_PROTECT);</pre>
if (length != 0) {
<pre>- parserrec->Password = readBytes (f, length);</pre>
<pre>+ parserrec -> Password = TEMP_FAILURE_RETRY(readBytes (f , length) ;</pre>
} else { parserrec->Password = NULL; }

Listing 16: The candidate patch generated by VulRepair [34] for CVE-2016-9827 (libming)

D.4.7 Case Study: CVE-2016-9828 (libming)

This case is used to illustrate failure reason "Unknown tokens" for learning-based methods. The learning-based patch generation methods [14, 33, 34, 151] may generate unknown tokens, which can lead to the failure of compilation. Take the vulnerability CVE-2016-9828 in libming for example. Due to the undefined token <unk> (see Listing 17), the candidate patch generated by VulRepair [34] cannot be compiled.

<\$2\$V_ModStart> ; } } if (stream -> blockName [blockName] == <unk>) { return ; }

Listing 17: The candidate patch generated by VRepair [34] for CVE-2016-9828 (libming)

E Evaluation of APR Tools

This section reports a side-product on evaluating four opensource APR tools, including two tools for C/C++ programs, namely NTR [48] and CquenceR [94], via our benchmark VUL4C dataset (Appendix E.1); and two APR tools for Java programs, namely ThinkRepair [140] and SRepair [131], via the third-party VUL4J dataset (Appendix E.2). The experimental platform is the same as the one used for evaluating AVR tools. We use the following metrics (defined in Section 7.1) to evaluate these four APR tools, namely: *consistency rate*, *success rate*, *patch restoration rate*, *patch compilation rate*, and *test pass rate*.

E.1 Evaluating APR Tools for C/C++

APR tools and parameters. The configurations of the two APR tools for C/C++ programs are as follows.

- NTR [48]. NTR predicts fix templates by fine-tuning CodeT5 [123]. We use the VulGen [85] dataset provided by the authors of [48] to fine-tune NTR and conduct experiments with the single-hunk vulnerabilities in VUL4C. By using the same parameters as in [48], NTR generates 10 candidate patches for each predicted template. We use the Top 5 templates ranked by NTR to generate 50 candidate patches in total.
- **CquenceR** [94]. CquenceR is a C/C++ implementation of SequenceR [15], which is based on the NMT architecture and uses a sequence-to-sequence model to generate patches. In our experiments, we set the beam size to 50 to generates 50 candidates, as in [94]. Note we are only able to evaluate it with the single-hunk vulnerabilities in VUL4C because CquenceR is only applicable to fixes to single-hunk vulnerabilities.

Experimental Results. Table 13 summarizes the results with the two APR tools for C/C++ programs, namely CquenceR [94] and NTR [48]. We make two observations. First, NTR achieves a patch compilation rate and a test pass rate of 71.5% and 8.2%, respectively, which are respectively 43.4% and 4% higher than those of CquenceR (28.1% and 4.2%). This discrepancy can be attributed to the following: CquenceR uses CodeT5 to generate candidate patches at the statement level, resulting in the lack of sufficient contextual information; whereas, NTR employs StarCoder to generate candidate patches at the function level, resulting in the accommodation of more context information. Second, NTR also outperforms CquenceR in terms of consistency rate and success rate. Specifically, NTR achieves a consistency rate of 11.8% and a success rate of 15.7%, while CquenceR only scores 1.9% in both metrics. This can be attributed to the fact that Star-Coder has a higher comprehension capability than CodeT5 while leveraging the template-based constraints predicted by CodeT5 to mitigate uncertainty in its code generation; whereas, CquenceR uses the candidate patches generated by CodeT5, but these patches are often different from humancrafted patches.

Insight 7 *APR models with a stronger code comprehension capability perform better; leveraging multiple models can perform even better.*

E.2 Evaluating APR Tools for Java Programs

APR tools and parameters. The configurations of the two APR tools for Java programs are as follows.

• **ThinkRepair** [140]. ThinkRepair is an LLM-based APR tool. It first collects pre-fixed knowledge by *Chain-of-Thought* (CoT) and then fixes bugs via CoT and few-shot

Tool	C/0	2++	Java			
1001	CquenceR [146]	NTR [18]	ThinkRepair [140]	SRepair [131]		
Patch restoration rate	100.0% (2600/2600)	100.0% (2550/2550)	100% (1619/1619)	100% (2963/2963)		
Patch compilation rate	28.1% (731/2600)	71.5% (1822/2550)	53.1% (859/1619)	62.6% (1855/2963)		
Test pass rate	4.2% (110/2600)	8.2% (208/2550)	4.9%(79/1619)	9.2% (273/2963)		
Consistency rate	1.9% (1/52)	11.8% (6/51)	6.1%(2/33)	6.3% (4/63)		
Success rate	1.9% (1/52)	15.7% (8/51)	18.2% (6/33)	14.3% (9/63)		

Table 13: Evaluation results of APR tools for generating vulnerability patches

learning. We use the same parameters as in [140], and consider the first 50 resulting candidate patches. Note that patch generation may terminate prematurely when the prompt exceeds 4,096 tokens in the feedback iteration round, leading to less than 50 candidates. Since ThinkRepair is only applicable to single-function vulnerabilities (i.e., a vulnerability resides in a single program function), we select 33 vulnerabilities from the VUL4J dataset after removing the non-compilable projects.

• SRepair [131]. SRepair is a CoT-based function-level APR tool. It uses repair suggestion to guide patch generation and demonstrates a higher performance than the closed-source tool ChatRepair [130], while applicable to multi-function vulnerabilities (i.e., vulnerabilities cutting across multiple program functions). Thus, we test it for 63 vulnerabilities from the VUL4J dataset after removing the non-compilable projects. Since GPT-3.5-turbo does not guarantee a sufficient number of repair suggestions, some vulnerabilities may yield fewer than 50 candidate patches.

Experimental Results. Table 13 also summarizes the experimental results for these two tools. We make two observations. First, SRepair achieves a higher patch compilation rate and a higher test pass rate than ThinkRepair. Specifically, SRepair achieves a patch compilation rate of 62.6% and a test pass rate of 9.2%; whereas, ThinkRepair achieves 53.1% and 4.9%, respectively. This discrepancy can be attributed to their CoT strategy: ThinkRepair directly incorporates test messages into prompt templates for patch generation; whereas, SRepair constructs a more sophisticated chain-of-thought process by first guiding LLM to comprehend the test message and generate a repair suggestion, and then using the suggestion to construct an informed prompt for patch generation. Second, SRepair achieves a success rate of 14.3%, which is 3.9% lower than ThinkRepair's (18.2%). This discrepancy can be attributed to the following: ThinkRepair only handles single-function vulnerabilities, while SRepair deals with more complex crossfunction vulnerabilities. More specifically, their CoT only accommodate names of failed test cases and exceptions in VUL4J, namely lacking the vulnerability information (e.g., vulnerability types and locations) that cannot always be inferred by LLMs. This makes APRs often select incorrect fix locations and misidentify vulnerability types.

Insight 8 *Employing detailed thought processes in the CoT framework can enhance LLMs' patch generation capabili* ties, while lacking vulnerability information leads to repair failures.

E.3 Further Evaluation Results on APR Tools

Table 12 summarizes the *success rate* of the two APR tools over the top-10 vulnerability types in VUL4C (i.e., the types with the largest number of vulnerabilities). We observe that NTR's success rate on CWE-119 is significantly higher than that of CquenceR on CWE-119. This suggests that directly generating patches through training-based methods has a high error rate, and that using a deep learning model for simple template prediction yields a higher success rate. We also observe that NTR's success rate remains very low for the other vulnerability types (than CWE-119), suggesting that LLMs have varying capabilities in repairing different types of vulnerabilities. Nevertheless, LLMs can identify and fix memory buffer vulnerabilities.

F Detailed Results for AVR and APR

Table 14 summarizes the detailed evaluation results on the patch generation capabilities of the seven AVR tools and the two APR tools via VUL4C. We show evaluation results which at least one AVR tool or APR tool generates valid candidate patches (i.e., can be successfully applied to vulnerabilities). Table 15 summarizes the detailed evaluation results on the patch generation capabilities of the two AVR tools and two APR tools via VUL4J, where the results can be understood as follows: for the notation a/b/c/d, a denotes the total number of valid candidate patches, b denotes the total number of compilable patches, c denotes the total number of patches that pass the test, d denotes the number of correct patches; CE denotes that an AVR tool encounters a compilation error when testing a vulnerability; TO denotes that an AVR tool times out when testing a vulnerability,; - denotes that an AVR tool is not applicable to a vulnerability; X denotes that an AVR tool fails to generate a patch for a vulnerability; AE denotes an assertion error defined by developer.

Software	CVE ID	CWE	Sanitizer	VRepair [14]	VulRepair [34]	VQM [33]	VulMaster [151]					NTR [4
	CVE-2017-6828	CWE-119	ASAN	-	-	-	-	×	CE	×	50/15/4/0	50/46/10
andiafila	CVE-2017-6827 CVE-2017-6832	CWE-119 CWE-119	ASAN	-	-	-	-	×	CE CE	×	50/16/4/0 50/15/0/0	50/46/5/ 50/46/2/
audiofile	CVE-2017-6832 CVE-2017-6833	CWE-369	ASAN ASAN	-	_	-	-	×	CE	× –	50/13/0/0	50/46/2/
	CVE-2017-6835	CWE-369	ASAN	_	-	-	-	×	CE	-	50/18/0/0	50/46/0
	CVE-2017-6838	CWE-190	UBSAN	×	47/4/4/0	44/0/0/0	50/0/0/0	1/1/1/0	CE	×	-	-
bento4	CVE-2017-14640	CWE-476	ASAN	-	-	-	-	×	CE	-	50/15/8/0	50/19/0
	CVE-2017-14729	CWE-119	ASAN	7/0/0/0	4/0/0/0	43/0/0/0	50/2/0/0	×	CE	1/1/0/0	50/10/0/0	50/47/0
	CVE-2017-14745	CWE-190	ASAN	-	-	-	-	×	CE	×	-	-
	CVE-2017-14939	CWE-125	ASAN	34/0/0/0	6/0/0/0	50/0/0/0	×	×	CE	×	-	-
	CVE-2017-14940	CWE-476	ASAN	47/0/0/0	50/0/0/0 40/0/0/0	¥ 49/10/0/0	50/2/0/0	×	CE	-	50/11/0/0	50/37/0
	CVE-2017-15020 CVE-2017-15021	CWE-125 CWE-125	ASAN ASAN	11/7/0/0 X	40/0/0/0 49/3/0/0	49/10/0/0 48/3/0/0	50/20/0/0 50/5/0/0	×	CE CE	×	50/13/0/0	50/49/0
	CVE-2017-15021 CVE-2017-15022	CWE-476	ASAN	40/0/0/0	50/0/0/0	×	50/0/0/0	то	CE	-	50/15/0/0	50/49/0
	CVE-2017-15023	CWE-476	ASAN	1/1/0/0	50/30/30/0	46/0/0/0	50/0/0/0	×	CE	-	50/7/1/0	50/39/1
	CVE-2017-15024	CWE-835	ASAN	×	×	×	50/0/0/0	×	CE	-	-	-
binutils	CVE-2017-15025	CWE-369	ASAN	7/0/0/0	19/14/0/0	50/0/0/0	50/13/0/0	1/1/1/1	CE	-	50/3/1/0	50/50/6
	CVE-2017-15938	CWE-119	ASAN	15/0/0/0	50/1/0/0	50/0/0/0	48/1/0/0	×	CE	×	-	-
	CVE-2017-15939	CWE-119	ASAN	4/1/0/0	49/24/0/0	50/0/0/0	50/0/0/0	1/1/1/1	CE	×	-	-
	CVE-2017-6965	CWE-119	ASAN	×	×	×	×	×	CE	×	-	-
	CVE-2017-9038 CVE-2017-9040	CWE-125 CWE-476	ASAN	33/0/0/0 9/0/0/0	1/1/0/0 45/0/0/0	× 1/0/0/0	38/0/0/0 50/0/0/0	×	CE CE	×	50/0/0/0	50/0/0
	CVE-2017-9040 CVE-2017-9042	CWE-704	ASAN UBSAN	10/0/0/0	43/0/0/0	1/0/0/0	50/0/0/0	×	CE	×	-	-
	CVE-2017-9042 CVE-2017-9043	CWE-20	UBSAN	×	8/0/0/0	50/0/0/0	50/1/0/0	1/1/1/1	CE	-	_	_
	CVE-2018-10372	CWE-125	ASAN	17/0/0/0	×	50/0/0/0	23/0/0/0	×	CE	×	50/15/0/0	50/0/0
	CVE-2017-7607	CWE-125	ASAN	50/0/0/0	50/18/0/0	50/0/0/0	43/22/20/0	×	CE	CE	50/40/0/0	50/50/0
-16	CVE-2017-7610	CWE-125	ASAN	×	4/0/0/0	43/0/0/0	×	×	CE	CE	-	-
elfutils	CVE-2017-7611	CWE-125	ASAN	×	×	21/0/0/0	×	×	CE	CE	50/13/0/0	50/46/0
	CVE-2017-7612	CWE-125	ASAN	×	50/0/0/0	33/0/0/0	3/0/0/0	×	CE	CE	-	-
aphicsmagick		CWE-125	ASAN	27/0/0/0	×	×	×	1/1/0/0	×	1/1/0/0	-	-
	CVE-2016-9556	CWE-119	ASAN	50/10/8/0	50/42/42/0	15/6/6/0	6/0/0/0	1/1/1/0	CE	1/1/1/0	50/11/0/0	50/45/0
nagemagick	CVE-2017-12876 CVE-2017-12877	CWE-787	ASAN	- 24/0/0/0	- 50/0/0/0	9/0/0/0	- 50/0/0/0	1/1/1/0 ×	CE CE	1/1/1/0	-	-
	CVE-2017-1287/ CVE-2017-7962	CWE-416 CWE-369	ASAN ASAN	24/0/0/0 4/0/0/0	50/0/0/0	9/0/0/0 40/0/0/0	50/0/0/0	× 1/1/1/1	CE X	-	- 50/9/4/0	50/46/0
ageworsener	CVE-2017-7962 CVE-2017-8325	CWE-119	ASAN	4/0/0/0		40/0/0/0	-	TO	×	1/1/0/0	50/0/0/0	- 30/46/0
- Jan and a second	CVE-2017-9206	CWE-125	ASAN	-	-	-	-	1/1/1/0	×	×	-	-
	CVE-2016-10248	CWE-476	ASAN	×	50/22/0/0	33/0/0/0	35/4/0/0	×	×	-	50/8/0/0	50/32/0
	CVE-2016-10251	CWE-190	ASAN	27/0/0/0	46/1/0/0	40/0/0/0	48/0/0/0	×	1/0/0/0	×	-	-
	CVE-2016-8691	CWE-369	ASAN	×	49/40/0/0	50/21/0/0	50/28/0/0	1/1/1/0	×	-	50/13/0/0	50/42/0
	CVE-2016-8692	CWE-369	ASAN	×	49/40/0/0	50/22/0/0	50/27/0/0	×	×	-	50/11/0/0	50/42/0
	CVE-2016-8884	CWE-476 CWE-476	ASAN	37/0/0/0	50/0/0/0	50/49/0/0	50/28/0/0	×	×	-	-	-
	CVE-2016-8887 CVE-2016-9387	CWE-476 CWE-190	ASAN	50/3/1/0 ×	49/24/24/0 50/9/9/0	4/2/1/0 50/32/4/0	50/17/5/0 42/5/1/0	×	× 1/1/0/0	- 1/0/0/0	-	-
jasper	CVE-2016-9387 CVE-2016-9388	NVD-CWE-Other	AE	29/21/0/0	32/0/0/0	50/0/0/0	42/3/1/0 46/8/0/0	-	1/1/0/0 X	1/0/0/0	-	-
Jaspei	CVE-2016-9391	NVD-CWE-Other	AE	10/0/0/0	×	×	25/20/0/0	-	×	-	_	-
	CVE-2016-9394	CWE-20	AE	10/0/0/0	49/2/2/0	44/0/0/0	7/0/0/0	-	-	-	-	-
	CVE-2016-9396	NVD-CWE-Other	AE	31/1/1/0	50/0/0/0	47/3/2/0	48/9/3/0	-	×	-	50/11/0/0	50/45/0
	CVE-2016-9398	CWE-617	AE	45/0/0/0	×	9/0/0/0	50/0/0/0	-	×	-	50/21/0/0	50/33/0
	CVE-2016-9557	CWE-190	UBSAN	×	48/37/0/0	46/0/0/0	50/20/0/0	×	×	×	-	-
	CVE-2016-9560	CWE-787	ASAN	3/0/0/0	2/0/0/0	49/0/0/0	50/1/0/0	×	2/1/0/0	1/1/0/0	50/13/0/0	50/32/0
	CVE-2017-6850	CWE-476	ASAN	39/1/0/0	43/0/0/0	×	37/23/0/0	×	×	-	-	-
11	CVE-2016-10349	CWE-119	ASAN	46/13/0/0	44/5/4/0 44/5/4/0	50/48/0/0 50/48/0/0	×	×	×	×	50/19/0/0 50/15/0/0	50/49/0 50/49/0
libarchive	CVE-2016-10350 CVE-2016-5844	CWE-119 CWE-190	ASAN UBSAN	46/13/0/0 4/0/0/0	44/20/13/0	44/0/0/0	50/48/11/0	x	1/1/1/0	1/0/0/0	50/15/0/0	50/49/0
liberoco	CVE-2017-7961	CWE-119	ASAN	2/0/0/0	47/0/0/0	43/1/0/0	50/3/0/0	×	×	×	50/9/0/0	50/0/0
	CVE-2012-2806	CWE-119	ASAN	-	-	-	-	1/1/1/1	1/0/0/0	×	-	-
libjpeg	CVE-2017-15232	CWE-476	ASAN	-	-	-	-	1/1/1/1	×	-	-	-
	CVE-2018-19664	CWE-125	ASAN		-		-	×	×	×	50/21/0/0	50/46/0
	CVE-2018-8806	CWE-416	ASAN	1/0/0/0	×	50/0/0/0	19/0/0/0	×	CE	-	-	-
	CVE-2018-8964	CWE-416	ASAN	1/0/0/0	×	50/0/0/0	19/0/0/0	×	CE	-	-	-
	CVE-2016-9264	CWE-119	ASAN	9/0/0/0 29/0/0/0	50/0/0/0 ×	45/0/0/0 41/0/0/0	50/0/0/0 50/4/0/0	1/1/1/1	CE	1/0/0/0	-	-
libming	CVE-2016-9265 CVE-2016-9266	CWE-369 CWE-189	ASAN UBSAN	48/0/0/0	50/0/0/0	50/1/1/0	50/0/0/0	1/1/1/1 ×	CE CE	-	50/6/0/0	50/44/1
	CVE-2016-9200 CVE-2016-9827	CWE-119	ASAN	30/3/0/0	39/0/0/0	50/0/0/0	38/8/0/0	x	CE	×	50/22/0/0	50/0/0
	CVE-2016-9828	CWE-476	ASAN	12/0/0/0	21/0/0/0	42/0/0/0	50/0/0/0	×	CE	-	50/21/0/0	50/4/0
	CVE-2016-9829	CWE-119	ASAN	15/4/0/0	50/0/0/0	50/1/0/0	50/5/0/0	1/1/1/0	CE	1/0/0/0	-	-
	CVE-2006-2025	NVD-CWE-Other	ASAN/UBSAN	43/0/0/0	50/0/0/0	48/0/0/0	50/0/0/0	1/1/1/0	×	-	-	-
	CVE-2010-2481	CWE-119	ASAN	34/0/0/0	50/0/0/0	50/0/0/0	49/0/0/0	×	×	×	-	-
	CVE-2013-4243	CWE-119	ASAN	39/3/0/0	3/0/0/0	×		×	×	×	50/32/0/0	50/30/0
	CVE-2016-10092	CWE-119	ASAN	1/0/0/0	50/34/14/0	50/48/0/0	50/26/0/0	×	×	1/0/0/0	50/26/20/0	50/44/1
	CVE-2016-10093	CWE-119 CWE-180	ASAN	¥	42/0/0/0	46/0/0/0 45/0/0/0	50/1/0/0 50/0/0/0	TO	× 2/0/0/0	1/1/0/0	- 50/48/25/5	- 50/44/1
	CVE-2016-10094 CVE-2016-10266	CWE-189 CWE-369	ASAN ASAN	1/0/0/0 ×	18/0/0/0 34/33/0/0	45/0/0/0 47/28/16/0	50/0/0/0	×	2/0/0/0 ×	-	50/48/25/5 50/16/0/0	50/44/1
	CVE-2016-10266 CVE-2016-10267	CWE-369 CWE-369	ASAN	<u> </u>	-	-	-	x	1/1/0/0	-		
	CVE-2016-10267	CWE-191	ASAN	×	49/0/0/0	43/0/0/0	50/2/1/1	×	×	×	50/19/6/0	50/44/1
	CVE-2016-10269	CWE-125	ASAN	-	-	-	-	×	×	1/0/0/0	-	-
	CVE-2016-10270	CWE-125	ASAN	-	-	-	-	×	×	1/0/0/0	-	-
libtiff	CVE-2016-10271	CWE-119	ASAN	1/0/0/0	50/34/15/0	50/48/0/0	50/26/0/0	×	×	1/0/0/0	50/30/24/0	50/44/2
	CVE-2016-10272	CWE-119	ASAN	1/0/0/0	50/34/14/0	50/48/0/0	50/26/0/0	×	×	1/1/0/0	50/20/0/0	50/44/0
	CVE-2016-5321 CVE-2016-9273	CWE-119 CWE-125	ASAN	×	47/0/0/0	1/1/1/0	50/24/3/1 50/9/5/0	1/1/1/1 X	2/2/2/1	1/1/0/0 X	50/25/13/0	50/43/16
	CVE-2016-9273 CVE-2016-9532	CWE-125 CWE-125	ASAN ASAN	3/0/0/0	16/7/0/0 50/16/0/0	18/6/0/0 50/44/0/0	50/9/5/0	×	1/0/0/0 ×	× 1/0/0/0	50/3/0/0	50/44/1
	CVE-2018-9332 CVE-2017-5225	CWE-125 CWE-119	ASAN	3/0/0/0	1/0/0/0	1/0/0/0	48/0/0/0	×	×	1/0/0/0		-
	CVE-2017-7595	CWE-369	ASAN	-	-	-	-	1/1/1/1	1/1/0/0	-	50/4/0/0	50/44/0
	CVE-2017-7598	CWE-369	UBSAN	5/0/0/0	45/4/0/0	38/3/0/0	44/5/0/0	×	1/0/0/0	-	-	-
	CVE-2017-7599	CWE-20	UBSAN	-	-	-	-	×	-	-	-	-
	CVE-2017-7600	CWE-20	UBSAN	-	-	-	-	×	-	-	-	-
	CVE-2017-7601	CWE-20	UBSAN	-	-	-	-	1/1/1/0	-	-	50/16/0/0	50/40/0
	CVE-2017-7602	CWE-190	UBSAN	27/0/0/0	50/0/0/0	×	41/0/0/0	то	2/1/0/0	×	-	-
	CVE-2012-5134 CVE-2016-1838	CWE-119 CWE-125	ASAN ASAN	37/0/0/0 47/0/0/0	46/0/0/0 50/0/0/0	50/0/0/0 50/0/0/0	50/0/0/0 38/24/0/0	1/1/1/1 X	×	×	50/0/0/0	50/49/30
libxml2	CVE-2016-1838 CVE-2016-1839	CWE-125 CWE-125	ASAN	4//0/0/0	- 50/0/0/0		38/24/0/0	1/1/1/1	×	×	-	-
	CVE-2018-1839 CVE-2017-5969	CWE-125 CWE-476	ASAN		_	-	-	1/1/1/1 1/1/1/1	×	-	-	-
	CVE-2017-12858	CWE-415	ASAN	11/3/0/0	48/0/0/0	42/0/0/0	50/24/0/0	×	_	-	50/4/0/0	50/47/0
libzip	CVE-2017-12000 CVE-2017-14107	CWE-770	ASAN	-	-	-	-	×	-	-	50/0/0/0	50/0/0
	CVE-2017-14107 CVE-2016-7445	CWE-476	ASAN	49/22/0/0	50/0/0/0	50/4/0/0	7/7/0/0	×	×	-	-	
oponir	CVE-2017-12982	CWE-119	ASAN	×	50/0/0/0	50/2/0/0	50/42/0/0	×	×	×	50/21/0/0	50/44/0
openjpeg	CVE-2017-14041	CWE-787	ASAN	×	13/0/0/0	×	×	×	×	×	50/9/0/0	50/7/0
	CVE-2017-14151	CWE-119	ASAN	-	-	-	-	×	×	×	50/11/0/0	50/26/2
	CVE-2017-9210	CWE-835	ASAN	-	-	-	-	×	CE	-	50/0/0/0	50/25/0
	CVE-2017-5974	CWE-119	ASAN	-	-	-	-	1/1/1/0	CE	×	-	-
zziplib	CVE-2017-5975	CWE-787	ASAN	-	-	-	-	1/1/1/1	CE	×	-	-
	CVE-2017-5976	CWE-787	ASAN	-	-	-	-	×	CE	×	-	-
	CVE-2020-26208	CWE-787	ASAN	44/0/0/0	50/0/0/0	25/0/0/0	50/0/0/0	1/1/1/0	×	×	50/5/0/0	50/37/0
jhead	CVE-2020-28840	CWE-787	ASAN	2/0/0/0	×	48/0/0/0	50/0/0/0	×	×	×	50/12/0/0	50/0/0
jhead	CUT 2010 10 0		ASAN	4/0/0/0	48/0/0/0	×	50/0/0/0	×	×	×	50/11/0/0	50/43/0
jhead	CVE-2018-10677	CWE-787			14/0/0/0	4710/010	45101010			12		
jhead	CVE-2018-10677 CVE-2018-10717 CVE-2019-16346	CWE-787 CWE-787 CWE-787	ASAN	6/0/0/0 ×	14/0/0/0	47/0/0/0 50/0/0/0	45/0/0/0 50/0/0/0	×	×	×		-

Table 14: comparing	patch generation	n capabilities of the seve	n AVR tools and two A	APR tools with respect to VUL4C

compa	ing paten generatio						
	Vulnerable prog				VR	APR	
ID	CVE ID	CWE ID	Compilable	Seader [146]	SeqTrans [18]	ThinkRepair [140]	SRepair [13
VUL4J-1	CVE-2017-18349	CWE-20	~	-	-	50/19/0/0	50/33/0/0
VUL4J-2	CVE-2017-5662	CWE-611	~	-	-	-	50/22/11/0
VUL4J-3	CVE-2015-0263	Not Mapping	×	-	-	-	-
VUL4J-4	CVE-2015-0264	Not Mapping	×	_	-	_	_
VUL4J-5	APACHE-COMMONS-001	Not Mapping	~	1/0/0/0		50/45/6/5	50/23/2/0
VUL4J-6	CVE-2018-1324	CWE-835	~	1/0/0/0	50/0/0/0	50/22/6/1	40/37/6/6
	CVE-2018-11524 CVE-2018-11771						50/50/0/0
VUL4J-7		CWE-835	v	1/0/0/0	-	50/49/0/0	
VUL4J-8	CVE-2019-12402	CWE-835	~	1/0/0/0	-	50/42/1/0	50/32/1/0
VUL4J-9	CVE-2020-1953	Not Mapping	~	-	-	-	43/9/7/0
VUL4J-10	CVE-2013-2186	CWE-20	~	-	-	50/32/0/0	47/27/0/0
VUL4J-11	CVE-2014-0050	CWE-264	~	-	-	-	50/17/8/0
VUL4J-12	CVE-2018-17202	CWE-835	~	-	-	47/47/22/0	49/38/26/3
VUL4J-13	CVE-2018-17201	CWE-835	· ·	_	_	50/33/7/0	43/30/2/0
VUL4J-14	CVE-2021-29425	CWE-20	~	_	_	50/55/110	50/41/0/0
						-	
VUL4J-15	CVE-2016-8739	CWE-611	×	-	-	-	-
VUL4J-16	CVE-2015-5253	CWE-264	×	-	-	-	-
VUL4J-17	HTTPCLIENT-1803	Not Mapping	~	-	-	50/49/0/0	40/36/0/0
VUL4J-18	CVE-2019-0225	CWE-22	~	-	-	50/0/0/0	39/39/18/0
VUL4J-19	PDFBOX-3341	Not Mapping	~	-	-	50/3/0/0	50/43/0/0
VUL4J-20	CVE-2018-11797	Not Mapping	~	_	_	50/0/0/0	45/39/6/2
VUL4J-20 VUL4J-21	CVE-2014-8152	CWE-254	~	1/0/0/0	_	20,01010	49/6/0/0
VUL4J-21 VUL4J-22	CVE-2014-8152 CVE-2016-6802	CWE-254 CWE-284			_	50/2/0/0	
			V	-		50/3/0/0	50/47/0/0
VUL4J-23	CVE-2016-5394	CWE-79	~	-	-	-	50/45/0/0
VUL4J-24	CVE-2016-6798	CWE-611	~	-	-	-	50/26/0/0
VUL4J-25	CVE-2017-15717	CWE-79	~	-	-	-	50/26/0/0
VUL4J-26	CVE-2016-4465	CWE-20	~	-	-	50/50/1/1	49/35/0/0
VUL4J-27	CVE-2014-0112	CWE-264	~	-	-	-	49/43/33/0
VUL4J-28	CVE-2014-0112	CWE-264	~	-	-	-	47/0/0/0
VUL4J-28 VUL4J-29	CVE-2014-0115 CVE-2014-0116	CWE-264 CWE-264	~	-	_	_	49/42/0/0
VUL4J-29 VUL4J-30	CVE-2014-0110 CVE-2016-8738	CWE-204 CWE-20	~		50/0/0/0	50/44/1/0	50/45/0/0
				-			
VUL4J-31	CVE-2016-4436	Not Mapping	v	-	-	-	50/35/0/0
VUL4J-32	CVE-2015-1831	Not Mapping	~	-	-	-	-
VUL4J-33	CVE-2016-3081	CWE-77	~	-	-	-	49/28/0/0
VUL4J-34	CVE-2016-2162	CWE-79	~	-	-	-	35/30/0/0
VUL4J-35	CVE-2014-7809	CWE-352	 ✓ 	-	50/0/0/0	-	-
VUL4J-36	CVE-2018-8017	CWE-835	· ·	_	-	_	
VUL4J-37	CVE-2015-8581	CWE-502	×	_	_		
VUL4J-37 VUL4J-38	CVE-2013-8581 CVE-2014-4172	CWE-302 CWE-74	~	_	_	_	47/37/27/0
				-	-	-	4//3//2//0
VUL4J-39	CVE-2018-1192	CWE-200	×	-	-	-	-
VUL4J-40	CVE-2019-3775	CWE-287	~	-	-	50/18/0/0	38/29/0/0
VUL4J-41	CVE-2018-1002200	CWE-22	~	-	-	50/37/0/0	50/46/0/0
VUL4J-42	CVE-2017-1000487	CWE-78	~	-	-	-	49/0/0/0
VUL4J-43	CVE-2018-20227	CWE-22	~	-	-	-	36/21/2/0
VUL4J-44	CVE-2013-5960	CWE-310	· ·	1/0/0/0	-	-	50/32/6/0
VUL4J-45	CVE-2018-1000854	CWE-74	~	1/0/0/0	_		50/46/0/0
				-		=	
VUL4J-46	CVE-2016-3720	Not Mapping	~	-	-	50/49/0/0	50/30/17/1
VUL4J-47	CVE-2016-7051	CWE-611	~	-	-	50/40/12/1	48/41/22/1
VUL4J-48	CVE-2018-1000531	CWE-20	~	1/0/0/0	-	47/40/0/0	37/34/2/0
VUL4J-49	CVE-2018-1000125	CWE-20	~	1/0/0/0	-	-	-
VUL4J-50	CVE-2013-4378	CWE-79	~	-	50/1/1/1	25/24/19/19	50/33/26/3
VUL4J-51	CVE-2018-1000054	CWE-918	×		_	_	-
VUL4J-52	CVE-2018-1000865	CWE-269	~	_	_	50/36/0/0	50/11/0/0
VUL4J-52 VUL4J-53	CVE-2018-1000805	CWE-209 CWE-835	~	-	_	50/0/0/0	34/11/9/8
						50/0/0/0	54/11/9/8
VUL4J-54	CVE-2017-1000355	CWE-502	×	-	-	-	-
VUL4J-55	CVE-2018-1000864	CWE-835	~	-	-	50/4/0/0	50/34/0/0
VUL4J-56	CVE-2018-1000056	CWE-918	 ✓ 	-	-	-	50/18/1/0
VUL4J-57	CVE-2018-1000089	CWE-532	~	-	-	-	50/12/0/0
VUL4J-58	CVE-2018-1000111	CWE-863	~	-	-	-	50/24/0/0
VUL4J-59	CVE-2015-6748	CWE-79	~	-	-	50/37/4/3	47/38/2/2
VUL4J-60	CVE-2015-0748	CWE-79	~	_	_	50/44/0/0	50/40/0/0
VUL4J-60 VUL4J-61	CVE-2018-1000820	CWE-79 CWE-611	V V	-	-	50/37/0/0	50/0/0/0
	CVE-2018-1000820 CVE-2018-18389			-	_	50/37/0/0	47/0/0/0
VUL4J-62		CWE-287	V				
VUL4J-63	CVE-2018-1000615	Not Mapping	~	-	-	50/0/0/0	50/33/1/0
VUL4J-64	CVE-2018-20157	CWE-611	~	-	-	50/8/0/0	49/31/20/0
VUL4J-65	CVE-2018-19859	CWE-22	~	-	-	50/2/0/0	39/32/16/0
VUL4J-66	CVE-2020-1695	CWE-20	~	-	-	50/0/0/0	50/50/0/0
VUL4J-67	CVE-2018-1274	CWE-770	~	-	-	-	48/25/0/0
VUL4J-68	CVE-2017-8046	CWE-20	~	_	-	-	50/24/0/0
VUL4J-69	CVE-2017-8040 CVE-2016-9878	CWE-22	~	_		50/44/0/0	50/40/1/0
						50/44/0/0	
VUL4J-70	CVE-2018-15756	Not Mapping	~	-	-	-	50/35/0/0
VUL4J-71	CVE-2018-1272	Not Mapping	~	-	50/0/0/0	-	-
VUL4J-72	CVE-2018-15801	CWE-345	×	-	-	-	-
VUL4J-73	CVE-2019-11272	CWE-522	×	-	-	-	-
	CVE-2019-3795	CWE-332	×	-	-	-	-
			~	-	-	-	50/6/0/0
VUL4J-74	CVE-2016-4977	('WE-19					
VUL4J-74 VUL4J-75	CVE-2016-4977	CWE-19 CWE-22					10/0/0/0
VUL4J-74 VUL4J-75 VUL4J-76	CVE-2018-1000850	CWE-22	~	-	-	-	48/29/0/0
VUL4J-74 VUL4J-75							48/29/0/0 29/6/1/1 48/42/0/0

Table 15: Comparing patch generation capabilities of the 2 AVR tools and 2 APR tools with respect to VUL4J