Vision Remember: Alleviating Visual Forgetting in Efficient MLLM with Vision Feature Resample

¹Southeast University ²Baidu VIS shannon.ze.feng@gmail.com wkyang@seu.edu.cn

Abstract

In this work, we study the Efficient Multimodal Large Language Model. Redundant vision tokens consume a significant amount of computational memory and resources. Therefore, many previous works compress them in the Vision Projector to reduce the number of vision tokens. However, simply compressing in the Vision Projector can lead to the loss of visual information, especially for tasks that rely on fine-grained spatial relationships, such as OCR and Chart & Table Understanding. To address this problem, we propose Vision Remember, which is inserted between the LLM decoder layers to allow vision tokens to re-memorize vision features. Specifically, we retain multi-level vision features and resample them with the vision tokens that have interacted with the text token. During the resampling process, each vision token only attends to a local region in vision features, which is referred to as saliency-enhancing local attention. Saliency-enhancing local attention not only improves computational efficiency but also captures more fine-grained contextual information and spatial relationships within the region.

Comprehensive experiments on multiple visual understanding benchmarks validate the effectiveness of our method when combined with various Efficient Vision Projectors, showing performance gains without sacrificing efficiency. Based on Vision Remember, LLaVA-VR with only 2B parameters is also superior to previous representative MLLMs such as Tokenpacker-HD-7B [20] and DeepSeek-VL-7B [28].

1 Introduction

In recent years, with the rapid advancement of Large Language Models (LLMs) [2, 36, 4, 6, 21], a growing body of research has focused on integrating visual parsing, understanding and generation capabilities into LLM, leading to the development of a series of Multimodal Large Language Models (MLLMs) [3, 5, 19, 22, 24, 28]. The general approach involves aligning the vision tokens to the linguistic domain by a projector, and then concatenating with text tokens before feeding into the LLM Decoder.

However, in common practice, vision encoders often produce a large number of vision tokens (e.g. 576 in LLaVA-1.5 [22], max 2880 in LLaVA-NeXT [23] and max 5760 in LLaVA-OneVision [18] for an image), which occupy the majority of the input embeddings. Due to the quadratic complexity of the attention mechanism with respect to the number of tokens, longer input embeddings consume extensive computational resources and memory, impeding the application of MLLMs in

^{*}This work was done when Ze Feng and Lingyu Xiao were interns in Baidu VIS.

[†]Corresponding author

real-world scenarios, especially under the conditions of constrained computational power, such as edge computing and robotics. Many researchers have found that vision tokens exhibit significant redundancy [9, 49, 41], and as a result, they have made efforts to reduce the number of vision tokens. There are two typical approaches: (1) redesigning the projector to directly compress the vision tokens [45, 8, 12, 13, 20, 33], and (2) pruning unimportant vision tokens between the MLLM decoder layers [9, 41, 49, 51]. Nonetheless, these methods can lead to the loss of visual information, especially for tasks that rely on fine-grained spatial relationships, such as OCR and Chart & Table understanding. In this paper, we refer to this problem as *Visual Forgetting*. Hence, we raise a question: *Since the problem comes from the compression of visual information in the Projector, can vision features be integrated multiple times between the MLLM decoder layers*?

In this work, we explore ways to compensate for the Visual Forgetting in efficient MLLM. We argue that (1) vision features can be utilized multiple times within MLLM, and (2) the local context in multi-level features can enhance the model's ability to comprehend fine-grained visual information. Based on these assumptions, we propose *Vision Remember*, an approach that involves resampling visual features multiple times across the MLLM decoder layers. Specifically, we retain features from multiple layers of the vision encoder and concatenate them to form information-rich multi-level vision features. After interacting with text tokens in some decoder layers, vision tokens from the intermediate embeddings are extracted and resampled with the multi-level vision features. Because of decoupling from the vision projector and the LLM, Vision Remember can be easily integrated into various Efficient MLLMs. To fully leverage the high-resolution characteristics of vision features and the inductive biases of spatial information in images, saliency-enhancing local attention (SELA) is used during the resampling process. In detail, the vision tokens serve as the query and interact only with a local context region within the vision features, which serve as the key and value. To highlight the important vision tokens, we also introduce saliency enhancement technology. Compared with traditional global attention, SELA could improve the computational efficiency and help capture fine-grained contextual information and spatial relationships, thus leading to better understanding and representation of the visual content.

Comprehensive experiments on multiple benchmarks indicate that the proposed method can alleviate Visual Forgetting and achieve higher performance when combined with various efficient vision projectors, without sacrificing efficiency. Based on Vision Remember, LLaVA-VR with only 2B parameters is also superior to previous representative MLLMs such as Tokenpacker-HD-7B [20] and DeepSeek-VL-7B [28]. We hope our work will promote research on efficient MLLM, especially on small models with fewer parameters.

Our main contributions are as follows:

- We reveal Visual Forgetting in efficient MLLM and analyze the causes from two perspectives through empirical research. To the best of our knowledge, we are the first to study and try to deal with this problem.
- We propose Vision Remember and Saliency-enhancing Local Attention to alleviate Visual Forgetting. Our method can be easily integrated with various Efficient Projectors.
- Vision Remember exhibits superior performance on 13 datasets without sacrificing efficiency. Compared with various representative MLLMs, our LLaVA-VR achieves similar or even better performance with fewer parameters.

2 Related Work

2.1 Multimodal Large Language Models.

Many works focus on endowing LLMs with visual understanding capabilities, transforming them into MLLMs [46, 25, 11, 22, 1, 23, 35, 38, 28]. Early works primarily explored different methods of integrating visual understanding into LLMs. Flamingo [3] introduced gated x-attention layers, which enable the model to understand visual inputs by employing cross-attention between text tokens and vision tokens. Blip-2 [19] and LLaVA [24] both concatenate vision tokens and text tokens before feeding them into the LLM. The key difference is that Blip-2 uses Q-Former to bridge different modalities, while LLaVA directly employs two MLP layers to map vision tokens into the language domain. Recent work has focused on enhancing the visual understanding capabilities of MLLMs. LLaVA-NeXT [23] introduces dynamic image cropping to enhance the fine-grained perception

capabilities of MLLMs, while LLaVA-OneVision [18] further expands research on training strategies and more comprehensive datasets. Mini-Gemini and Cambrian-1 have explored various combination methods of multiple vision encoders. DenseConnector [44] and MMFuser [7], enhance existing MLLMs by leveraging multi-level visual features. Qwen2-VL [38] and DeepSeek-VL [28] have further enhanced the visual understanding capabilities of MLLMs through more powerful LLMs. However, the aforementioned methods primarily focus on enhancing the understanding capabilities of MLLMs, while neglecting the efficiency of the models. Larger foundational models and longer input sequences can result in significant computational resource consumption during inference.

2.2 Efficient Multimodal Large Language Models

Many research focus on improving the efficiency of MLLMs by reducing the number of visual tokens, which can generally be categorized into the following two types: (1) redesigning the projector to directly compress the visual tokens; (2) directly pruning the unimportant vision tokens between the decoder layers.

Projector Design. Honeybee [8] uses C-Abstractor or D-Abstractor to reduce visual tokens, enhancing flexibility while preserving local positional relationships. DeCo [45] provides a detailed analysis of the "dual abstraction" phenomenon in Q-Former and proposes using 2D adaptive average pooling directly in the projector to perform downsampling of visual tokens. By utilizing Point-to-Region attention in the local region, TokenPacker [20] enhances fine-grained understanding capability while preserving spatial information. MoMe [33] proposes the use of deformable attention to integrate multi-scale features from different vision encoders, enhancing flexibility when combining multiple vision encoders.

Vision Token Pruning. FastV [9] introduces a method that prunes the last top-k visual tokens based on attention values. This plug-and-play approach can be integrated into various MLLMs in a training-free paradigm. SparseVLM [49] proposed a rank-based strategy to adaptively determine the pruning ratio for each layer. PyramidDrop [41] divides the entire MLLM decoder into multiple stages and performs pruning at a fixed ratio after the last layer in each stage. ST3 [51] extends token pruning to the KV cache, further enhancing the efficiency of MLLM.

3 The findings of Visual Forgetting

In the popular LLaVA series [24, 22, 23, 18], vision tokens occupy the majority of the input embeddings, but directly compressing the vision tokens can cause **Visual Forgetting**. To demonstrate this problem in more detail, we made two experimental analyses on LLaVA-NeXT with Qwen2-0.5B.

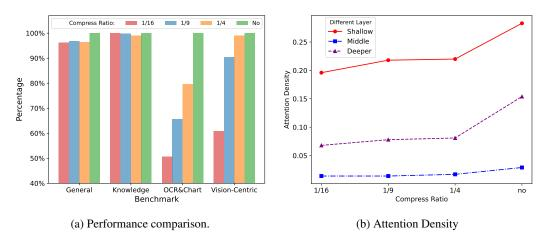


Figure 1: Directly compressing the vision tokens can cause Visual Forgetting. (a) Performance comparison of compression ratio. To make the difference more clear, we plot the graph using percentages relative to the no compression result (*i.e.* column in green). (b) Attention Density of different compression ratios and layers.

Specifically, we validate the performance of three different compression ratios on 13 benchmarks. Following [35], we divide the 13 benchmarks into 4 categories. As shown in Fig. 1a, with the compression ratio increases, the performance tends to decrease in OCR&Chart and Vision-Centric focused benchmarks, but there is no obvious trend in others. These two types of benchmarks require more fine-grained visual information, but such detailed information will gradually get lost as the number of vision tokens decreases. Through observation, we conclude that the compression of vision tokens leads to the loss of fine-grained visual information, causing Visual Forgetting.

After that, we want to further explore what happens inside the LLM. Inspired by [9], we defined *Attention Density* as follows:

$$Attention \ Density = \frac{\sum_{i=1}^{I} Attn \ Score_i}{I/N}$$
(1)

where $Attn Score_i$ means the attention score of i - th vision token, I is total amount of vision tokens and N is sequence length. Noting that Eq. 1 has been divided by the proportion of vision tokens in the whole sequence, so Attention Density excludes the impact of different vision token lengths and reflects the importance of visual tokens in this layer.

We calculate the attention density of different decoder layers and compression ratio on RealWorldQA [40], and the results are shown in Fig. 1b. The attention allocated to visual tokens between decoder layers is different, and shallow layers receive much more attention than middle and deeper layers. This means that the shallow layers are 'processing' and 'understanding' visual information, but the middle and deeper layers are 'reasoning and thinking' [39]. However, in the early stage (shallow layers), cross-layer propagation can also lead to the forgetting of visual information, causing subsequent layers after the first layer to still be 'hungry' for vision features.

4 Method

In this section, we first give a brief introduction to the widely used LLaVA series [23, 18, 22, 24], which serve as our baseline. We then introduce our proposed Vision Remember and LLaVA-VR, including key design: SELA.

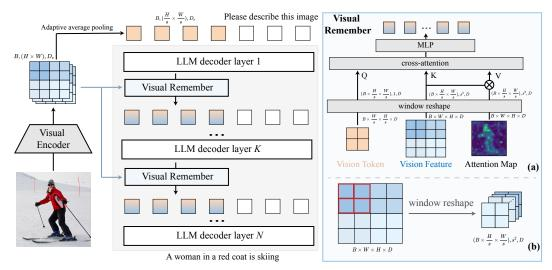


Figure 2: **LLaVA-VR network framework.** We insert the proposed Vision Remember between the LLM decoder layers. Adaptive Average Pooling is used to compress the vision tokens. In Vision Remember, we adopt SELA as shown in the blue part. A vision token only focuses on a $s \times s$ local region in multi-level vision feature to improve the computational efficiency and capture the fine-grained spatial information.

4.1 Preliminary

We choose the widely used LLaVA-NeXT [23] as our baseline, which consists of three components: 1) Vision Encoder, 2) Vision Projector, and 3) Large Language Model. Vision Encoder, typically a

Vision Transformer (ViT) or Convolution Neural Network (CNN) that has been trained on a large amount of data, is primarily used to extract vision features from the input image. Then, a 2-layer MLP named Vision Projector is adopted to align the vision features with linguistic space. Finally, the text tokens \mathbf{T}_t and the vision tokens \mathbf{T}_v after alignment are concatenated and fed into a LLM to generate the response \mathbf{R} with length L in an auto-regressive manner, which can be formulated as:

$$p(\mathbf{R}|\mathbf{T}_{v},\mathbf{T}_{t}) = \prod_{l=1}^{L} p(r_{l}|\mathbf{T}_{v},\mathbf{T}_{t},r_{< l}).$$
(2)

The training process typically includes two phases: 1) Language-Image Alignment, only train the Vision Projector with image-caption pairs, and 2) Visual Instruction Fine-tuning, train the Vision Projector and LLM with VQA data to improve the capability of solving a diverse set of visual tasks with preferred responses.

4.2 Saliency-enhancing Local Attention

Local Attention. To avoid disrupting the inductive bias in images and better utilize spatial structural information, we adopt the local attention mechanism during the interaction process. As shown in Figure 2, given the vision token from the LLM decoder layers, we first expand its dimension by a MLP layer to match the vision features dimension D. Then following Swin Transformer [27], we divide the vision features into n^2 local regions of size $s \times s$ in the spatial dimension $H \times W$ (typically, H = W), where n = H/s. We reshape the partitioned vision features $F_v \in \mathbb{R}^{B \times H \times W \times D}$ to $\mathbb{R}^{(B \cdot n^2) \times s^2 \times D}$, to serve as key and value. For vision tokens, we perform the same operation, but the size of the local region is 1×1 , serving as the query. In this way, a vision token only performs cross-attention with an $s \times s$ local region, rather than attending globally to all vision features.

Saliency Enhancement. The image contains a lot of subject-irrelevant background information, and most of the vision tokens exhibit significant redundancy. Applying the same weight to all visual tokens will distract the model and ignore the truly important tokens. Motivated by [43, 48], we use the CLS token's attention scores followed by the sigmoid function to calculate the saliency map, which can be formulated as:

$$Saliency = Sigmoid(\frac{1}{H}\sum_{h=1}^{H}Softmax(\frac{Q_h \cdot K_h^{\top}}{\sqrt{D_h}}))$$
(3)

where Q_h is CLS token in n-th attention head, K_h is patch token and D_h is the head dimension. We then perform the same partitioning on the saliency map as on the vision features and do element-wise multiplication on the value to enhance the saliency of the vision features, as illustrated in Figure 2.

The benefits of using saliency-enhancing local attention can be summarized as follows: (1) computational efficiency and (2) localized contextual information. First, local attention reduces the computational complexity compared to traditional global attention mechanisms. By partitioning the vision features into smaller local regions, each vision token only attends to a limited number of visual features, resulting in faster processing and improved efficiency. Second, local attention allows each vision token to focus on a specific local region of vision features. This attention mechanism helps capture more fine-grained contextual information and spatial relationships within the region, leading to better understanding and representation of the visual content.

4.3 Vision Remember

As mentioned above, simply compressing the vision tokens in the projector may lead to visual forgetting. Here, we attribute it to the acquisition of vision features only once at compression. To address this problem, we propose the Vision Remember module, just as Figure 2 shows. Different from only obtaining all visual signals in the projector, Vision Remember preserves multiple layers of vision features from the Vision Encoder and interacts with vision tokens multiple times between LLM decoder layers. Such multiple interactions can effectively supplement the lost visual information and overcome visual forgetting.

Multi-level Vison Features. Many studies have demonstrated that different layers in ViT [14] exhibit different attention patterns. Shallow layers tend to focus on low-level local spatial information, while deeper layers tend to emphasize global semantic features. Effectively utilizing the multi-level vision

features can significantly enhance the MLLM's parsing and understanding capability. Here, we directly concatenate the vision features from different layers along the feature dimension to form information-rich vision features.

Interaction Mechanism. Given the saliency map and multi-level vision features, there are three optional interaction mechanisms in Vision Remember: (1) Saliency-enhancing Local Attention, as introduced in Sec. 4.2, (2) Deformable Cross Attention [50, 33], and (3) Naive Global Attention [37]. For Deformable Cross Attention and Naive Global Attention, we all use vision tokens as query, vision features as key & value, but the difference is that the former uses deformable attention to deal with multi-level vision features and enhance sparse spatial information. The comparison between the three interaction mechanisms in Sec. 5.4 shows that Saliency-enhancing Local Attention and Deformable Cross Attention both get positive promotion, and the former gets the best performance.

4.4 LLaVA-VR

Based on the LLaVA-NeXT [23], Vision Remember is inserted between the decoder layers to construct the LLaVA-VR. We choose CLIP [32] as the Vision Encoder and Qwen-2 [42] series as the LLM. To compress the vision tokens, the Adaptive Average Pooling is adopted in Vision Projector and followed by a MLP layer to transform feature dimensions. After the first decoder layer, we insert the *n* Vision Remember modules with the stride *s*. To handle high-resolution images, the AnyRes strategy proposed in [22] is also adopted to crop the input image according to the optimal aspect ratio. In validation experiments, we use data in [23] and keep the vision encoder frozen to accelerate experimentation. When compared with other representative MLLMs, we adopt data and training recipes used in LLaVA-OneVision-SI [18] to pursue higher performance.

5 Experiment

5.1 Implementation Details

The size of per tile of input image is resized to 336×336 , so the shape of feature map from CLIP-ViT-L/14-336px [32] is 24×24 , and then 2D Adaptive Average Pooling is employed to downsample the spatial resolution to 12×12 , resulting in total 144 vision tokens (*i.e.* compression ratio is 1/4). If not specified, we select layers 13, 18, and 23 from the vision encoder to form multi-level vision features and insert Vision Remember before the first and fourth decoder layers. For quick validation, the vision encoder is frozen, the maximum value for AnyRes is set to 4, and Qwen2-0.5B [42] is used as the LLM. When comparing with other representative MLLMs (only in Tab. 3), we include the Vision Encoder in training and set the maximum value for AnyRes to 9. We train all models for one epoch, and use the AdamW optimizer with Cosine learning rate schedule. The experiments are conducted on the NVIDIA A100 GPU cluster.

5.2 Training and Benchmarks

Training. Following the common practice, we train the MLLM in multiple phases. *Phase-1: Language-Image Alignment.* In this phase, we use the image-caption pairs in the CC-558K dataset [24] to train the Projector and Vision Remember, keeping the Vision Encoder and LLM frozen. We do not use AnyRes in this phase, and set the total batch size to 256, learning rate to 1e-3. *Phase-2: Visual Instruct Tuning.* In this phase, we include the LLM in training. The 779K mixture dataset [23] is used to enhance the MLLM's ability of vision understanding and instruction following. The batch size in this phase is 32, learning rate is 2e-5, and AnyRes-4 is adopted to improve the model's ability to understand fine-grained details.

Benchmarks. We conduct extensive experiments on 13 benchmarks to validate the understanding and parsing capabilities of the proposed method. Following [35], the benchmarks can be divided into the following types based on different focus areas: (1) General Question Answer benchmarks include GQA [16] and MME-Perception [15]. (2) Comprehensive Knowledge Reasoning benchmarks include ScienceQA_Image [29], AI2D [17], MMMU [47] and MMStar [10]. (3) OCR&Chart Understanding benchmarks include ChartQA [30], DocVQA [31], TextVQA [34] and OCRBench [26]. (4) Realworld&Vision Centric benchmarks include RealWorldQA [40], CVBench-2D [35] and CVBench-3D [35]. To compare the performance of MLLM, we take the average scores on the whole benchmark.

Table 1: **Performance and efficiency comparison with other efficient methods.** *TTFT* is Time To First Token (ms), and lower is better. To compare the efficiency, all experiments are based on Qwen2-1.5B, and *TTFT* is tested on a single Nvidia A100. † means we reproduce under the consistent settings. Red means better and blue means worse.

Mellod	60 ⁶	MAED	And Star	AMMAN	⁵ 0 ₄ ,	420	Querro 4	Cochodo do Cochodo	letr Da	OCRUS	PH104	CLBench2D	CLBench3D	400 400 400	int
Training-free Vision Token Pruning															
FastV [†] [9]	59.1	1318.9	35.6	33.6	68.7	61.6	50.7	54.1	56.0	40.4	53.1	51.5	33.2	51.0(-1.3)	63.56(+11.4)
PDrop [†] [41]	59.8	1314.0	38.0	34.0	68.4	61.6	47.2	56.8	55.8	40.6	54.9	51.4	32.3	51.3(-1.0)	75.76(+23.6)
					Trai	ning-l	base Vi	sion Tol	ken Com	pression	ı				
DeCo†[45]	62.0	1324.2	37.5	33.7	64.8	61.8	50.3	53.8	50.6	37.9	53.6	58.2	24.3	50.4(-1.9)	48.48(-3.6)
TokenPacker [†] [20]	61.3	1332.9	37.7	32.8	66.0	63.1	52.3	52.5	51.5	38.6	55.0	55.2	32.6	51.2(-1.1)	51.95(-0.2)
Ours	62.7	1374.3	35.4	32.9	66.9	63.3	56.9	57.3	55.7	41.9	55.0	51.6	31.8	52.3	52.12

Table 2: **Performance comparison with various efficient vision projectors.** Performance with proposed *Vision Remember* is marked in gray . *A.A.P* means *Adaptive Average Pooling*, and *Defor Attn* means *Deformable Attention*. Vision Remember can improve the MLLM's ability of visual parsing and understanding when combined with various efficient vision projectors.

P.O.e.	60 ⁴	MAED	MAStar	MANNA	⁵ Q41	q_{D}^{4}	Charlog	00crbg	tetriby	OCRUCION OCRUCION	RHO4	CVBench2D	CV48enter(33)	₹ ⁸⁶
A.A.P [45]	57.8	1135.4	34.0	27.4	55.5	53.3	40.7	45.4	42.1	30.5	45.4	41.0	51.9	44.8
M.M.I [+3]	58.5	1172.7	35.8	30.1	55.1	52.6	48.7	50.7	48.6	34.8	49.2	38.2	51.3	47.1 (+2.3)
PixelShuffle [11]	57.5	1174.2	33.1	29.8	54.4	51.5	37.3	42.2	40.2	29.5	44.6	39.2	50.7	43.7
	58.9	1170.1	35.6	29.8	54.3	53.1	49.6	50.3	48.6	37.3	46.9	33.4	51.9 51.3	46.2 (+2.5)
Defor Attn [33]	57.1	1191.6	35.6	28.3	55.5	53.2	36.0	41.2	39.5	28.8	45.0	42.2	51.1	44.1
Deloi Attii [55]	59.1	1177.2	34.9	30.6	54.2	52.3	48.8	50.8	48.1	37.1	47.8	34.6	44.3	46.3 (+2.2)
	58.0	1179.0	35.6	30.4	53.8	53.8	41.9	46.3	43.7	31.5	43.9	37.1	28.0	43.3
LDPv2 [13]	58.9	1203.0	34.6	29.2	53.8	53.0	48.0	50.0	48.4	35.3	48.2	31.9	51.9 51.3 50.7 43.4 51.1 44.3 28.0	45.9 (+2.6)

5.3 Main Results

Comparison with other efficient methods. Tab. 1 presents the performance and efficiency comparison with other efficient methods. For fair comparison, we keep the experiment under consistent settings. As for performance, our method achieves the best average scores among all approaches. For efficiency, our method outperforms FastV [9] and PDrop [41] and achieves comparable TTFT to DeCo [45] and TokenPacker [41]. It is worth noting that FastV [9] and PDrop [41] keep all vision tokens in the first few layers, and they need to output attention maps, which is not possible in Flash Attention. But our method compresses the vision tokens in the projector and does not require the attention map in LLM, so it can be compatible with Flash Attention.

Performance with various efficient vision projectors. To further demonstrate the effectiveness of Vision Remember, we also report the performance when combined with various efficient vision projectors [45, 33, 11, 12, 13]. Just as Table 2 shows, when different projectors are combined with Vision Remember, the MLLM's ability of visual understanding are all improved. Specifically, the proposed method can lift the average score of *Adaptive Average Pooling* by 2.3, *PixelShuffle* by 2.5. The higher improvements are primarily concentrated on benchmarks including ChartQA, DocVQA, TextVQA, OCRBench, and RealWorldQA, which demonstrates that Vision Remember can alleviate the visual forgetting and enhance the MLLM's ability to understand fine-grained visual features and spatial relationships, especially in tasks such as OCR and chart/table analysis.

Comparison with various representative MLLMs. Table 3 presents the performance comparisons with various representative MLLMs on ten comprehensive benchmarks. Results show that our LLaVA-VR achieves average score 62.4 with 2.0B parameters, and 54.8 with only 0.9B parameters.

Table 3: **Performance comparisons with various representative MLLMs on ten MLLM benchmarks.** When compared with other Efficient MLLMs, we all reduce the number of vision tokens to 144. * means our re-implementation with Full Parameters Tuning in LLM. All results are obtained through *lmms-eval*. The results of our method are highlighted with gray.

0						0 0		0					
Model	Param	GQA	MME^P	MMStar	$MMMU^V$	$SQA^{I} \\$	AI2D	ChartQA	DocVQA	TextVQA	RWQA	Avg.	
	Comparisons with representative MLLMs (7B-10B)												
LLaVA-1.5 [22]	7.2B	62.0	1507.2	33.8	36.3	69.6	55.2	18.2	28.1	45.5	55.6	48.0	
LLaVA-1.6 [23]	7.1B	64.2	1509.7	37.7	35.8	70.3	65.3	54.6	74.4	63.8	57.9	59.9	
DeepSeek-VL [28]	7.3B	61.2	1482.8	40.5	38.3	80.9	65.3	59.1	47.0	64.9	54.2	58.6	
LLaVA-OV [18]	8.0B	62.2	1579.7	61.8	49.4	95.9	81.1	80.0	90.2	84.5	66.3	75.0	
MiniCPM-2.6 [46]	8.1B	56.4	1655.6	54.6	49.8	93.9	77.5	78.6	91.4	78.3	64.4	72.8	
Qwen2-VL [38]	8.3B	62.2	1686.1	57.2	50.6	84.6	80.0	81.6	95.0	86.4	67.2	74.9	
Qwen-VL [5]	9.6B	57.5	1549.0	34.5	37.0	68.8	63.0	65.7	66.3	63.1	49.3	58.3	
Comparisons with representative MLLMs (1B-7B)													
DeepSeek-VL [28]	1.7B	57.1	1306.6	39.9	33.8	68.4	51.5	47.4	42.2	57.8	49.7	51.3	
MiniCPM-V-2 [46]	2.8B	54.3	1411.4	39.1	38.2	80.7	62.9	55.6	71.9	73.2	55.8	60.2	
Phi-3-Vision [1]	4.2B	64.9	1450.5	47.7	42.2	90.5	77.2	81.3	87.0	72.4	59.4	69.5	
			Com	parisons w	ith represen	tative E <u>j</u>	ficient N	1LLMs					
DeCo* [45]	7.2B	61.4	1448.5	33.1	35.6	69.6	56.0	15.2	23.6	40.7	48.7	45.6	
TokenPacker [20]	7.3B	62.1	1456.6	35.8	35.3	70.6	56.1	16.5	24.3	44.0	53.6	47.1	
TokenPacker-HD [20]	7.3B	62.3	1489.8	37.5	36.1	69.9	65.9	54.3	60.2	68.0	55.3	58.4	
					Proposed M	1ethod							
LLaVA-VR	0.9B	55.3	1191.5	35.6	32.2	68.7	51.4	59.5	69.1	64.9	51.9	54.8	
	2.0B	59.4	1339.0	43.1	35.4	81.0	63.1	68.3	79.2	70.0	3.8 57.9 4.9 54.2 4.5 66.3 3.3 64.4 5.4 67.2 3.1 49.3 7.8 49.7 3.2 55.8 2.4 59.4 9.7 48.7 4.0 53.6 3.0 55.3	62.4	

Compared with previous representative MLLMs (7B-10B) which are not compressed vision tokens, our 2.0B model achieves competitive performance, even surpassing LLaVA-1.5 [22], LLaVA-1.6 [23], DeepSeek-VL [28], and Qwen-VL [5]. When compared with representative MLLMs (1B-7B), our proposed method also outperforms DeepSeek-VL-1.7B [28], MiniCPM-V-2.8B [46], only behind Phi-3-vision [1]. However, it's worth noting that Phi-3-vision [1] has 4.2B parameters, while our method achieved 62.4 with only 2B parameters. What's more, Qwen-VL series [5, 38], DeepSeek-VL series [28], MiniCPM-V series [46] and Phi-3-Vision [1] are trained on a large number of company-owned private datasets, while our method only uses the open source datasets in [18].

5.4 Ablation Study

We run ablation experiments to verify the effectiveness of key components in our Vision Remember. Unless specified, we report the results on LLaVA-NeXT [23] baseline with Qwen2-0.5B [42] serving as LLM. As shown in Tab. 4a, we first employ deformable attention to resample only one layer vision feature in the vision encoder, and the average score improves +0.4. Then we add multi-level fusion, the average score increased by +0.8. Finally, we use SELA to replace Deformable Attention, and the average score gets another +1.0 improvement. These results demonstrate the important role of the key components.

Interaction Methods in Vision Remember. Tab. 4b gives the results of different interaction methods in Vision Remember. Due to focusing on all image features without taking into account the visual local context information, global attention yields the poorest results. Deformable attention takes into account local sparse sampling, but learning the offsets can cause the model confusion about reasonable sampling points, leading to suboptimal results. Our SELA not only considers the local context but also the saliency enhancement, thus achieving the best results.

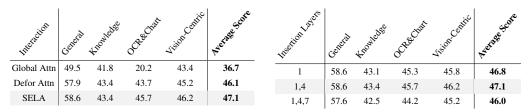
Insertion Position in LLM. We also conduct ablation study on the insertion layers of Vision Remember, and the results are reported in the Tab. 4c. When we insert vision remember after the first and fourth layers, the average score reaches the maximum. If we keep inserting in subsequent layers, the performance starts to degrade. This is because the middle layers are 'thinking and reasoning', and introducing too many visual features may destroy this pattern.

Table 4: Ablation studies. The default setting is marked in gray.

	Vision Resample	Multi-level Fusion	SELA	General	Knowledge	OCR&Chart	Vision-Centric	Average Score
Baseline				57.3	42.6	39.7	46.1	44.8
Vision Remember	1			57.7	44.0	40.4	45.2	45.3(+0.4)
	1	1		57.9	43.4	43.7	45.2	46.1 (+0.8)
	1	1	1	58.6	43.4	45.7	46.2	47.1(+1.0)

(a) Ablation study of key components.

(b) Experimental results with various **interaction meth-** (c) Experimental results with various **insertion posiods** in Vision Remember. **tions** of Vision Remember.



5.5 More Analysis

Table 5:	More e	experiment	analysis.	Result	with ou	ir method	is marked in	gray .

(a) Performance comparison without vision token com- (b) Efficiency comparison on RealWorldQA. *TTFT* is pression. *A.A.P* means the *Adaptive Average Pooling*. *Time To First Token*.

Method	Number of Vision Tokens	Average Score				1.5B			7B	
No Compress	576	47.5		Compress		1			1	1
Baseline	144	44.8(-2.7)		Nums of V.T.	576	144	144	576	144	144
Ours	144	47.1(-0.4)		TTFT / ms	83.6	48.5	52.1	233.3	83.8	88.8

Performance comparison without vision token compression. Table 5a shows the performance comparison without vision token compression. Our method has compressed the number of vision tokens to 1/4 of the original, while the average score is only 0.4 lower than the naive LLaVA-NeXT.

Efficiency comparison without vision token compression. Table 5b provides the efficiency comparisons. The results are measured on a single NVIDIA A100 GPU. To avoid the influence of the K&Vcache, we consider the Time To First Token (TTFT) on RealWorldQA. Here, we use Qwen2-1.5B and Qwen2-7B to enhance GPU utilization, clearly illustrating the differences. Due to the reduction of many redundant vision tokens, our method has significantly improved computational efficiency compared to naive LLaVA-NeXT. Compared to the Adaptive Average Pooling, adding Vision Remember does not significantly increase TTFT.

Due to page limitations, more experimental analysis can be found in the Supplementary Material.

6 Conclusion

In this paper, we propose Vision Remember to address the visual forgetting in Efficient MLLM. By utilizing the multi-level vision features and saliency-enhancing local attention, the proposed method capture more fine-grained contextual information and spatial relationships, enhancing the ability of visual parsing and understanding. Based on Vision Remember, LLaVA-VR with only 2B parameters is superior to previous representative MLLMs with more parameters. We hope our work can promote community interest about Efficient MLLM, especially on small models with fewer parameters.

Limitations. Due to the limitation of computational resources, this paper mainly focuses on MLLMs with size less than 2B, and the experiments based on Qwen2-7B and Qwen2-72B with more data have not been conducted. We leave it to future work on video and audio understanding.

References

- [1] Marah Abdin, Jyoti Aneja, Hany Awadalla, Ahmed Awadallah, Ammar Ahmad Awan, Nguyen Bach, Amit Bahree, Arash Bakhtiari, Jianmin Bao, Harkirat Behl, et al. Phi-3 technical report: A highly capable language model locally on your phone. arXiv preprint arXiv:2404.14219, 2024.
- [2] Josh Achiam, Steven Adler, Sandhini Agarwal, Lama Ahmad, Ilge Akkaya, Florencia Leoni Aleman, Diogo Almeida, Janko Altenschmidt, Sam Altman, Shyamal Anadkat, et al. Gpt-4 technical report. arXiv preprint arXiv:2303.08774, 2023.
- [3] Jean-Baptiste Alayrac, Jeff Donahue, Pauline Luc, Antoine Miech, Iain Barr, Yana Hasson, Karel Lenc, Arthur Mensch, Katherine Millican, Malcolm Reynolds, et al. Flamingo: a visual language model for few-shot learning. Advances in neural information processing systems, 35:23716–23736, 2022.
- [4] Jinze Bai, Shuai Bai, Yunfei Chu, Zeyu Cui, Kai Dang, Xiaodong Deng, Yang Fan, Wenbin Ge, Yu Han, Fei Huang, et al. Qwen technical report. arXiv preprint arXiv:2309.16609, 2023.
- [5] Jinze Bai, Shuai Bai, Shusheng Yang, Shijie Wang, Sinan Tan, Peng Wang, Junyang Lin, Chang Zhou, and Jingren Zhou. Qwen-vl: A frontier large vision-language model with versatile abilities. *arXiv preprint arXiv:2308.12966*, 2023.
- [6] Zheng Cai, Maosong Cao, Haojiong Chen, Kai Chen, Keyu Chen, Xin Chen, Xun Chen, Zehui Chen, Zhi Chen, Pei Chu, et al. Internlm2 technical report. arXiv preprint arXiv:2403.17297, 2024.
- [7] Yue Cao, Yangzhou Liu, Zhe Chen, Guangchen Shi, Wenhai Wang, Danhuai Zhao, and Tong Lu. Mmfuser: Multimodal multi-layer feature fuser for fine-grained vision-language understanding. arXiv preprint arXiv:2410.11829, 2024.
- [8] Junbum Cha, Wooyoung Kang, Jonghwan Mun, and Byungseok Roh. Honeybee: Locality-enhanced projector for multimodal llm. In *Proceedings of the IEEE/CVF Conference on Computer Vision and Pattern Recognition*, pages 13817–13827, 2024.
- [9] Liang Chen, Haozhe Zhao, Tianyu Liu, Shuai Bai, Junyang Lin, Chang Zhou, and Baobao Chang. An image is worth 1/2 tokens after layer 2: Plug-and-play inference acceleration for large vision-language models. In *European Conference on Computer Vision*, pages 19–35. Springer, 2024.
- [10] Lin Chen, Jinsong Li, Xiaoyi Dong, Pan Zhang, Yuhang Zang, Zehui Chen, Haodong Duan, Jiaqi Wang, Yu Qiao, Dahua Lin, et al. Are we on the right way for evaluating large vision-language models? arXiv preprint arXiv:2403.20330, 2024.
- [11] Zhe Chen, Weiyun Wang, Hao Tian, Shenglong Ye, Zhangwei Gao, Erfei Cui, Wenwen Tong, Kongzhi Hu, Jiapeng Luo, Zheng Ma, et al. How far are we to gpt-4v? closing the gap to commercial multimodal models with open-source suites. *Science China Information Sciences*, 67(12):220101, 2024.
- [12] Xiangxiang Chu, Limeng Qiao, Xinyang Lin, Shuang Xu, Yang Yang, Yiming Hu, Fei Wei, Xinyu Zhang, Bo Zhang, Xiaolin Wei, et al. Mobilevlm: A fast, reproducible and strong vision language assistant for mobile devices. arXiv preprint arXiv:2312.16886, 2023.
- [13] Xiangxiang Chu, Limeng Qiao, Xinyu Zhang, Shuang Xu, Fei Wei, Yang Yang, Xiaofei Sun, Yiming Hu, Xinyang Lin, Bo Zhang, et al. Mobilevlm v2: Faster and stronger baseline for vision language model. arXiv preprint arXiv:2402.03766, 2024.
- [14] Alexey Dosovitskiy, Lucas Beyer, Alexander Kolesnikov, Dirk Weissenborn, Xiaohua Zhai, Thomas Unterthiner, Mostafa Dehghani, Matthias Minderer, Georg Heigold, Sylvain Gelly, et al. An image is worth 16x16 words: Transformers for image recognition at scale. arXiv preprint arXiv:2010.11929, 2020.
- [15] Chaoyou Fu, Peixian Chen, Yunhang Shen, Yulei Qin, Mengdan Zhang, Xu Lin, Jinrui Yang, Xiawu Zheng, Ke Li, Xing Sun, et al. Mme: A comprehensive evaluation benchmark for multimodal large language models, 2024.
- [16] Drew A. Hudson and Christopher D. Manning. Gqa: A new dataset for real-world visual reasoning and compositional question answering. In 2019 IEEE/CVF Conference on Computer Vision and Pattern Recognition (CVPR), Jun 2019.
- [17] Aniruddha Kembhavi, Mike Salvato, Eric Kolve, Minjoon Seo, Hannaneh Hajishirzi, and Ali Farhadi. A diagram is worth a dozen images. In *Computer Vision–ECCV 2016: 14th European Conference, Amsterdam, The Netherlands, October 11–14, 2016, Proceedings, Part IV 14*, pages 235–251. Springer, 2016.

- [18] Bo Li, Yuanhan Zhang, Dong Guo, Renrui Zhang, Feng Li, Hao Zhang, Kaichen Zhang, Peiyuan Zhang, Yanwei Li, Ziwei Liu, et al. Llava-onevision: Easy visual task transfer. arXiv preprint arXiv:2408.03326, 2024.
- [19] Junnan Li, Dongxu Li, Silvio Savarese, and Steven Hoi. Blip-2: Bootstrapping language-image pre-training with frozen image encoders and large language models. In *International conference on machine learning*, pages 19730–19742. PMLR, 2023.
- [20] Wentong Li, Yuqian Yuan, Jian Liu, Dongqi Tang, Song Wang, Jie Qin, Jianke Zhu, and Lei Zhang. Tokenpacker: Efficient visual projector for multimodal llm. arXiv preprint arXiv:2407.02392, 2024.
- [21] Aixin Liu, Bei Feng, Bing Xue, Bingxuan Wang, Bochao Wu, Chengda Lu, Chenggang Zhao, Chengqi Deng, Chenyu Zhang, Chong Ruan, et al. Deepseek-v3 technical report. arXiv preprint arXiv:2412.19437, 2024.
- [22] Haotian Liu, Chunyuan Li, Yuheng Li, and Yong Jae Lee. Improved baselines with visual instruction tuning. In *Proceedings of the IEEE/CVF Conference on Computer Vision and Pattern Recognition*, pages 26296–26306, 2024.
- [23] Haotian Liu, Chunyuan Li, Yuheng Li, Bo Li, Yuanhan Zhang, Sheng Shen, and Yong Jae Lee. Llava-next: Improved reasoning, ocr, and world knowledge, January 2024.
- [24] Haotian Liu, Chunyuan Li, Qingyang Wu, and Yong Jae Lee. Visual instruction tuning. *Advances in neural information processing systems*, 36, 2024.
- [25] Huan Liu, Lingyu Xiao, Jiangjiang Liu, Xiaofan Li, Ze Feng, Sen Yang, and Jingdong Wang. Revisiting mllms: An in-depth analysis of image classification abilities, 2024.
- [26] Yuliang Liu, Zhang Li, Biao Yang, Chunyuan Li, Xucheng Yin, Cheng-lin Liu, Lianwen Jin, and Xiang Bai. On the hidden mystery of ocr in large multimodal models. arXiv e-prints, pages arXiv–2305, 2023.
- [27] Ze Liu, Yutong Lin, Yue Cao, Han Hu, Yixuan Wei, Zheng Zhang, Stephen Lin, and Baining Guo. Swin transformer: Hierarchical vision transformer using shifted windows. In *Proceedings of the IEEE/CVF international conference on computer vision*, pages 10012–10022, 2021.
- [28] Haoyu Lu, Wen Liu, Bo Zhang, Bingxuan Wang, Kai Dong, Bo Liu, Jingxiang Sun, Tongzheng Ren, Zhuoshu Li, Yaofeng Sun, et al. Deepseek-vl: towards real-world vision-language understanding. arXiv preprint arXiv:2403.05525, 2024.
- [29] Pan Lu, Swaroop Mishra, Tony Xia, Liang Qiu, Kai-Wei Chang, Song-Chun Zhu, Oyvind Tafjord, Peter Clark, and Ashwin Kalyan. Learn to explain: Multimodal reasoning via thought chains for science question answering. In *The 36th Conference on Neural Information Processing Systems (NeurIPS)*, 2022.
- [30] Ahmed Masry, Do Xuan Long, Jia Qing Tan, Shafiq Joty, and Enamul Hoque. Chartqa: A benchmark for question answering about charts with visual and logical reasoning. arXiv preprint arXiv:2203.10244, 2022.
- [31] Minesh Mathew, Dimosthenis Karatzas, and C. V. Jawahar. Docvqa: A dataset for vqa on document images. In 2021 IEEE Winter Conference on Applications of Computer Vision (WACV), Jan 2021.
- [32] Alec Radford, Jong Wook Kim, Chris Hallacy, Aditya Ramesh, Gabriel Goh, Sandhini Agarwal, Girish Sastry, Amanda Askell, Pamela Mishkin, Jack Clark, et al. Learning transferable visual models from natural language supervision. In *International conference on machine learning*, pages 8748–8763. PmLR, 2021.
- [33] Leyang Shen, Gongwei Chen, Rui Shao, Weili Guan, and Liqiang Nie. Mome: Mixture of multimodal experts for generalist multimodal large language models. In Advances in neural information processing systems, 2024.
- [34] Amanpreet Singh, Vivek Natarajan, Meet Shah, Yu Jiang, Xinlei Chen, Dhruv Batra, Devi Parikh, and Marcus Rohrbach. Towards vqa models that can read. In 2019 IEEE/CVF Conference on Computer Vision and Pattern Recognition (CVPR), Jun 2019.
- [35] Peter Tong, Ellis Brown, Penghao Wu, Sanghyun Woo, Adithya Jairam Vedagiri IYER, Sai Charitha Akula, Shusheng Yang, Jihan Yang, Manoj Middepogu, Ziteng Wang, et al. Cambrian-1: A fully open, vision-centric exploration of multimodal llms. *Advances in Neural Information Processing Systems*, 37:87310–87356, 2025.
- [36] Hugo Touvron, Thibaut Lavril, Gautier Izacard, Xavier Martinet, Marie-Anne Lachaux, Timothée Lacroix, Baptiste Rozière, Naman Goyal, Eric Hambro, Faisal Azhar, et al. Llama: Open and efficient foundation language models. arXiv preprint arXiv:2302.13971, 2023.

- [37] Ashish Vaswani, Noam Shazeer, Niki Parmar, Jakob Uszkoreit, Llion Jones, Aidan N Gomez, Łukasz Kaiser, and Illia Polosukhin. Attention is all you need. *Advances in neural information processing systems*, 30, 2017.
- [38] Peng Wang, Shuai Bai, Sinan Tan, Shijie Wang, Zhihao Fan, Jinze Bai, Keqin Chen, Xuejing Liu, Jialin Wang, Wenbin Ge, et al. Qwen2-vl: Enhancing vision-language model's perception of the world at any resolution. arXiv preprint arXiv:2409.12191, 2024.
- [39] Qiong Wu, Wenhao Lin, Weihao Ye, Yiyi Zhou, Xiaoshuai Sun, and Rongrong Ji. Accelerating multimodal large language models via dynamic visual-token exit and the empirical findings, 2024.
- [40] xAI team. Grok-1.5 vision preview, 2024.
- [41] Long Xing, Qidong Huang, Xiaoyi Dong, Jiajie Lu, Pan Zhang, Yuhang Zang, Yuhang Cao, Conghui He, Jiaqi Wang, Feng Wu, et al. Pyramiddrop: Accelerating your large vision-language models via pyramid visual redundancy reduction. arXiv preprint arXiv:2410.17247, 2024.
- [42] An Yang, Baosong Yang, Binyuan Hui, Bo Zheng, Bowen Yu, Chang Zhou, Chengpeng Li, Chengyuan Li, Dayiheng Liu, Fei Huang, et al. Qwen2 technical report. arXiv preprint arXiv:2407.10671, 2024.
- [43] Senqiao Yang, Yukang Chen, Zhuotao Tian, Chengyao Wang, Jingyao Li, Bei Yu, and Jiaya Jia. Visionzip: Longer is better but not necessary in vision language models. arXiv preprint arXiv:2412.04467, 2024.
- [44] Huanjin Yao, Wenhao Wu, Taojiannan Yang, YuXin Song, Mengxi Zhang, Haocheng Feng, Yifan Sun, Zhiheng Li, Wanli Ouyang, and Jingdong Wang. Dense connector for mllms. arXiv preprint arXiv:2405.13800, 2024.
- [45] Linli Yao, Lei Li, Shuhuai Ren, Lean Wang, Yuanxin Liu, Xu Sun, and Lu Hou. Deco: Decoupling token compression from semantic abstraction in multimodal large language models. arXiv preprint arXiv:2405.20985, 2024.
- [46] Yuan Yao, Tianyu Yu, Ao Zhang, Chongyi Wang, Junbo Cui, Hongji Zhu, Tianchi Cai, Haoyu Li, Weilin Zhao, Zhihui He, et al. Minicpm-v: A gpt-4v level mllm on your phone. arXiv preprint arXiv:2408.01800, 2024.
- [47] Xiang Yue, Yuansheng Ni, Kai Zhang, Tianyu Zheng, Ruoqi Liu, Ge Zhang, Samuel Stevens, Dongfu Jiang, Weiming Ren, Yuxuan Sun, et al. Mmmu: A massive multi-discipline multimodal understanding and reasoning benchmark for expert agi. In *Proceedings of the IEEE/CVF Conference on Computer Vision and Pattern Recognition*, pages 9556–9567, 2024.
- [48] Qizhe Zhang, Aosong Cheng, Ming Lu, Zhiyong Zhuo, Minqi Wang, Jiajun Cao, Shaobo Guo, Qi She, and Shanghang Zhang. [cls] attention is all you need for training-free visual token pruning: Make vlm inference faster. arXiv preprint arXiv:2412.01818, 2024.
- [49] Yuan Zhang, Chun-Kai Fan, Junpeng Ma, Wenzhao Zheng, Tao Huang, Kuan Cheng, Denis Gudovskiy, Tomoyuki Okuno, Yohei Nakata, Kurt Keutzer, et al. Sparsevlm: Visual token sparsification for efficient vision-language model inference. arXiv preprint arXiv:2410.04417, 2024.
- [50] Xizhou Zhu, Weijie Su, Lewei Lu, Bin Li, Xiaogang Wang, and Jifeng Dai. Deformable detr: Deformable transformers for end-to-end object detection. *arXiv preprint arXiv:2010.04159*, 2020.
- [51] Jiedong Zhuang, Lu Lu, Ming Dai, Rui Hu, Jian Chen, Qiang Liu, and Haoji Hu. St³: Accelerating multimodal large language model by spatial-temporal visual token trimming. arXiv preprint arXiv:2412.20105, 2024.