AliCPT Sensitivity to Cosmic Reheating

Yang Liu^a, Lei Ming^b, Marco Drewes^c, Hong Li^a

^aKey Laboratory of Particle Astrophysics, Institute of High Energy Physics (IHEP), Chinese Academy of Sciences, 19B Yuquan Road, Beijing, China

^bKey Laboratory of Atomic and Subatomic Structure and Quantum Control (Ministry of Education),

Guangdong Basic Research Center of Excellence for Structure and Fundamental Interactions of Matter,

School of Physics, South China Normal University, Guangzhou 510006, China

^cCentre for Cosmology, Particle Physics and Phenomenology,

Université catholique de Louvain, Louvain-la-Neuve B-1348, Belgium

Abstract

We present the first assessment of the perspectives to study the reheating epoch after cosmic inflation with the Ali Cosmic Microwave Background Polarization Telescope (AliCPT). AliCPT's sensitivity to the reheating temperature $T_{\rm re}$ is primarily driven by its ability to detect primordial gravitational waves. Working in α -attractor Tmodels of inflation and assuming a fiducial value of r = 0.01, we find that AliCPT-1, in its fully loaded focal plane detector configuration and combined with Planck, can provide measurements of $\log_{10}(T_{\rm re}[\text{GeV}]) = 12.04 \pm 2.55$. This translates into a bound on the inflaton coupling to other particles, requiring the related coupling constant to exceed the magnitude of the electron Yukawa coupling in the Standard Model if reheating is driven by an axion-like or Yukawa coupling. Our results are the first demonstration of AliCPT's ability to increase our knowledge about the initial temperature of the hot big bang and the microphysical parameter connecting cosmic inflation and particle physics.

^{*}liuy92@ihep.ac.cn

[†]minglei@scnu.edu.cn (corresponding author)

[‡]marco.drewes@uclouvain.be

[§]hongli@ihep.ac.cn

Contents

1	Introduction	2				
2	Theoretical background					
	2.1 Constraining the reheating temperature $T_{\rm re}$	4				
	2.2 Connection to particle physics					
	2.3 Sensitivity to reheating	8				
3	Sensitivity Forecasts	9				
	3.1 Combining AliCPT and Planck	9				
	3.2 Benchmark scenarios	10				
	3.3 Results	11				
4	Discussion and Conclusion	13				

1 Introduction

Observations of the Cosmic Microwave Background (CMB) have not only played a key role in establishing the concordance model of cosmology (Λ CDM) [1, 2], but also confirm that the fundamental laws of nature known from experiments on Earth hold in the most distant regions of the observable universe, and at times predating the first sunrise by almost ten billion years. They in particular confirm that the early universe was filled with a hot plasma in thermal equilibrium at a temperature T hotter than the surface of the Sun.¹ However, neither the Standard Model of particle physics (SM) and General Relativity nor the Λ CDM model can explain the initial conditions of this hot big bang, including the large scale homogeneity and isotropy of the cosmos, the small overall curvature, the origin of the small temperature fluctuations that formed the seeds for galaxy formation, and the initial value $T_{\rm re}$ of the temperature during the first epoch of standard cosmology, namely the radiation dominated epoch.

Fluctuations in the CMB are believed to contain information about times predating this epoch, potentially giving insights into the mechanism that set the initial conditions. The possibly most promising solution that can explain all of the aforementioned problems is offered by *cosmic inflation* [4–6], i.e., the idea that the universe underwent a period of accelerated expansion at very early times. However, it is not clear what mechanism drove cosmic inflation, and how it is implemented in a fundamental microphysical theory of Nature beyond the SM. Many of the proposed explanations can be parameterised by a single scalar field φ , dubbed inflaton, with a potential $\mathcal{V}(\varphi)$. Unfortunately observational data currently is not sufficient to single out a particular choice of $\mathcal{V}(\varphi)$, see e.g. [7] for a partial list. Even less is known about the connection between φ and other fields, which

¹Light element abundances in the intergalactic medium indicate that T was at least a thousand times hotter than the Sun's core [3].

would be crucial to understand how a given inflationary model, characterised by $\mathcal{V}(\varphi)$, is embedded in a theory of particle physics, and eventually connected to the SM.

If inflation happened, it would have diluted all forms of energy in the universe other than $\mathcal{V}(\varphi)$.² Hence it must have been separated from the radiation dominated epoch by a period of reheating [14–20] during which the energy stored in φ was converted into particles that formed the hot primordial plasma. It is well-known that the CMB is sensitive to some properties of the reheating period [21], in particular its duration in terms of e-folds $N_{\rm re}$ and the averaged equation of state $\bar{w}_{\rm re}$, from which one can determine $T_{\rm re}$ [22–26].³ Since reheating is driven by the inflaton's microphysical interactions, this also provides information on the microphysics of reheating [33, 34], and in particular the inflaton coupling **g** to other particles [35–38], shedding light on the connection between inflation and particle physics. While present data already provides some information about reheating [39, 40], future observations can be able to measure $T_{\rm re}$ [41], where by a measurement we mean the ability to impose an upper and lower bound on this quantity that is stronger than the information available prior to the observation (see e.g. [42] for a concrete discussion).

The observational situation is expected to improve dramatically in the future. The main properties of the CMB from which information on $T_{\rm re}$ and \mathbf{g} can be extracted are the n_s and the tensor-to-scalar ratio r. Jaxa's LiteBIRD satellite [43] and the ground-based CMB-S4 program [44] are expected to further reduce the error on r to $\sigma_r \simeq 5 \times 10^{-4}$ for r = 0 and $\sigma_r \simeq 10^{-3}$ for $r \simeq 10^{-2}$, which can enable measurements of both $T_{\rm re}$ and \mathbf{g} in given models [41, 42]. Before that, significant improvements can already be expected from the Simmons Observatory [45], upgrades at the South Pole Observatory [46] and the Chinese Ali Cosmic Microwave Background Polarization Telescope (AliCPT) observatory in Tibet [47, 48]. In the present work we perform the first estimate of AliCPTs potential to gain information on the reheating temperature $T_{\rm re}$ and the microphysical coupling constant \mathbf{g} that connects the inflaton to other particles.

AliCPT-1 is the first CMB polarization telescope deployed at a high-altitude site in Tibet's Ali region, operating at 5,250 meters above sea level. Equipped with a 72 cm aperture and a two-lens refracting polarimeter, it observes in two frequency bands (90 GHz and 150 GHz) to measure CMB polarization in the Northern Hemisphere with high sensitivity. The telescope's focal plane can house 19 detector modules, enabling a total of up to 32,376 detectors. The primary scientific objectives of AliCPT-1 are to detect primordial gravitational waves (B-modes of the CMB) to investigate the first moments of cosmic history, providing a new observational window for these studies in the northern sky. Notably, the Northern Hemisphere contains low-foreground emission regions, as identified in the Planck 353 GHz map [49], making it an ideal target for deep scans to detect primordial signals. The near future upgrades plan to incorporate low-frequency channels (e.g., 27 GHz and 40 GHz) to further improve foreground separation. In this work, we simulate five years of AliCPT-1 observations to estimate its constraints on inflation model parameters and

²A notable exception is *warm inflation* [8], cf. [9] for a review, [10] for a treatment in quantum field theory and [11-13] for recent phenomenological work.

³In principle the thermal gravitational wave background [27] offers a more direct probe of $T_{\rm re}$ [28, 29], but it is very challenging in practice [30] to observe it unless processes other than pure thermal emission produce a signature from reheating (cf. [31, 32]).

derive bounds on reheating model parameters.

2 Theoretical background

Physically the CMB sensitivity to reheating comes from the fact that the equation of state w during reheating in general differs from that during both inflation and the radiation dominated epoch. This modifies the redshifting of cosmological perturbation during the reheating period. As a result, the relation between the perturbations produced during inflation and the temperature fluctuations that are observed in the CMB depends on the number of *e*-folds (defined as the logarithm of the change in the scale factor *a*) during reheating $N_{\rm re}$ and the averaged equation of state $\bar{w}_{\rm re} = \frac{1}{N_{\rm re}} \int_0^{N_{\rm re}} w(N) dN$.

2.1 Constraining the reheating temperature $T_{\rm re}$

The spectrum of primordial perturbations produced during inflation and the inflaton field value at the end of inflation φ_{end} are both determined by the inflationary model, i.e., by specifying the inflaton potential. This also fixes the energy density at the end of inflation $\rho_{\text{end}} \simeq \frac{4}{3}\mathcal{V}(\varphi_{\text{end}}) \equiv \frac{4}{3}\mathcal{V}_{\text{end}}$. Leaving aside foreground effects, the observable spectrum of CMB perturbations can be predicted once the expansion history during reheating is known. Assuming a standard cosmic history after reheating, the only uncertainty in this prediction comes from reheating and can be parameterised in terms of \bar{w}_{re} and N_{re} .

We define the beginning of reheating as the moment when the universe stops accelerating ($\ddot{a} \leq 0$) and its end as the moment when the energy density of the radiation bath of particles produced during reheating ρ_R exceeds the inflaton energy density ρ_{φ} . At leading order in the slow roll parameters,⁴ $\epsilon = (\partial_{\varphi} \mathcal{V}/\mathcal{V})^2 M_{pl}^2/2$ and $\eta = M_{pl}^2 \partial_{\varphi}^2 \mathcal{V}/\mathcal{V}$, reheating begins when $\epsilon = 1$, and it ends when the rate of particle production Γ exceeds the Hubble rate $H = \dot{a}/a$. The equation of state $\bar{w}_{\rm re}$ is determined by specification of $\mathcal{V}(\varphi)$ because the total energy density ρ is still dominated by ρ_{φ} during reheating (by definition), leaving $N_{\rm re}$ as the sole relevant quantity that is not fixed by the choice of $\mathcal{V}(\varphi)$. With the redshifting relation $\rho \propto \exp(-3N(1+w))$, $N_{\rm re}$ can be related to the energy density at the end of reheating $\rho_{\rm re} = \rho_{\rm end} \exp(-3N_{\rm re}(1+\bar{w}_{\rm re}))$. The latter is often parameterised in terms of an effective reheating temperature defined by $\frac{\pi^2 g_*}{30} T_{\rm re}^4 \equiv \rho_{\rm re}$, where g_* denotes the effective number of relativistic degrees of freedom,

$$T_{\rm re} = \exp\left[-\frac{3(1+\bar{w}_{\rm re})}{4}N_{\rm re}\right] \left(\frac{40\ \mathcal{V}_{\rm end}}{g_*\pi^2}\right)^{1/4}.$$
 (1)

The connection between $N_{\rm re}$ and observables n_s and r is well-known, a derivation can e.g. be found in [35].

⁴Next-to-leading order corrections in the slow roll parameters can be neglected in this context, see appendix B in [42]. Other uncertainties, such as the mild dependence on g_* , are also sub-dominant, see section 2 in [37].

 $N_{\rm re}$ can be related to the number of *e*-folds $N_{\rm k}$ between the horizon-crossing of a cosmological perturbation with wave number k and the end of inflation via

$$N_{\rm re} = \frac{4}{3\bar{w}_{\rm re} - 1} \left[N_{\rm k} + \ln\left(\frac{k}{a_0 T_0}\right) + \frac{1}{4} \ln\left(\frac{40}{\pi^2 g_*}\right) + \frac{1}{3} \ln\left(\frac{11g_{s*}}{43}\right) - \frac{1}{2} \ln\left(\frac{\pi^2 M_{pl}^2 r A_s}{2\sqrt{\mathcal{V}_{\rm end}}}\right) \right],$$
(2)

where a_0 and $T_0 = 2.725$ K are the scale factor and the temperature of the CMB at the present time, respectively, and we approximate $g_{s*} = g_*$. N_k is found from

$$N_{\rm k} = \ln\left(\frac{a_{\rm end}}{a_k}\right) = \int_{\varphi_k}^{\varphi_{\rm end}} \frac{Hd\varphi}{\dot{\varphi}} \approx \frac{1}{M_{pl}^2} \int_{\varphi_{\rm end}}^{\varphi_k} d\varphi \frac{\mathcal{V}}{\partial_{\varphi} \mathcal{V}} \,. \tag{3}$$

Here H_k, φ_k etc. denote the value of H, φ etc. at the time when the pivot-scale k crosses the horizon. The value of φ_k in terms of n_s and r is found by solving

$$n_s = 1 - 6\epsilon_k + 2\eta_k , \quad r = 16\epsilon_k. \tag{4}$$

In the slow roll regime $\epsilon, \eta \ll 1$, we find

$$H_k^2 = \frac{\mathcal{V}(\varphi_k)}{3M_{pl}^2} = \pi^2 M_{pl}^2 \frac{rA_s}{2}.$$
 (5)

This permits to express $T_{\rm re}$ in terms of the observables (n_s, A_s, r) by inserting (2) with (3) into (1), where φ_k is determined by solving (4) for φ_k , and $\mathcal{V}_{\rm end}$ as well as $\varphi_{\rm end}$ can be determined by solving the condition $\epsilon = 1$ for φ . From (4) one obtains

$$\epsilon_k = \frac{r}{16} , \quad \eta_k = \frac{n_s - 1 + 3r/8}{2},$$
(6)

which, together with the definitions of ϵ and η , yields

$$\frac{\partial_{\varphi} \mathcal{V}(\varphi)}{\mathcal{V}(\varphi)}\Big|_{\varphi_{k}} = \sqrt{\frac{r}{8M_{pl}^{2}}} , \quad \frac{\partial_{\varphi}^{2} \mathcal{V}(\varphi)}{\mathcal{V}(\varphi)}\Big|_{\varphi_{k}} = \frac{n_{s} - 1 + 3r/8}{2M_{pl}^{2}}$$
(7)

Together (7) and (5) can be used to relate the effective potential and its derivatives to (n_s, A_s, r) , and to express $\bar{w}_{\rm re}$ and $N_{\rm re}$ in (2) in terms of these observables, allowing to express the RHS of (8) in terms of (n_s, A_s, r) . Hence, observational information on n_s and r can be directly translated into a constraint on the reheating temperature $T_{\rm re}$.⁵ This parameter is of uttermost importance from the viewpoint of both cosmology and particle physics, as it affects the production of thermal relics (including Dark Matter), the feasibility of baryogenesis mechanism and potential phase transitions in the early universe that may leave observable traces in the form of gravitational waves. While many theories beyond the SM require values of $T_{\rm re}$ that greatly exceed the collision energy in present day particle colliders, the observational lower bound only requires a temperature large enough for primordial nucleosynthesis, $T_{\rm re} > T_{\rm BBN}$, with $T_{\rm BBN}$ in the MeV range [3].

 $^{{}^{5}}T_{\rm re}$ can only interpreted as a temperature in strict sense if the interactions amongst the produced particles are fast enough to bring them into local thermal equilibrium on time scales much shorter than $N_{\rm re}$, but often remains to be a useful parameter that characterises typical particle energies even if this is not the case, see [50–55] and references therein for discussions.

2.2 Connection to particle physics

The duration of reheating $N_{\rm re}$ is determined by the efficiency of the dissipative processes that transfer energy from φ into the radiation bath formed by the produced particles. This efficiency is given by the effective particle production rate Γ . Using the fact that reheating ends when $\Gamma = H$ and $H^2 = \rho/(3M_{pl}^2)$ one finds

$$\Gamma|_{\Gamma=H} = \frac{1}{M_{pl}} \left(\frac{\rho_{\text{end}}}{3}\right)^{1/2} e^{-3(1+\bar{w}_{\text{re}})N_{\text{re}}/2} \simeq \frac{T_{\text{re}}^2}{M_{pl}} \frac{\sqrt{g_*}}{3},\tag{8}$$

where $M_{pl} = 2.435 \times 10^{18}$ GeV is the reduced Planck mass. The transfer of energy from φ into other degrees of freedom is driven by microphysical interactions of the inflaton, hence Γ is in principle calculable in terms of particle physics parameters, and any constraint on $N_{\rm re}$ (or likewise $T_{\rm re}$) can be translated into information on those parameters by means of the relation (8). For instance, suppose that reheating is driven by an interaction between φ and a set of other fields $\{X_i\}$ of the form $\mathbf{g}\varphi^j \Lambda^{4-D} \mathcal{O}[\{X_i\}]$. Here $\mathcal{O}[\{X_i\}]$ is an operator of mass dimension D - j, Λ an appropriately chosen mass scale and \mathbf{g} a dimensionless coupling constant. Scalar interactions, Yukawa couplings and axion-like couplings all fall into this category. We further expand $\mathcal{V}(\varphi) = \sum_j \frac{\mathbf{v}_j}{j!} \frac{\varphi^j}{\Lambda^{j-4}} = \frac{1}{2}m_{\phi}^2 \varphi^2 + \frac{g_{\phi}}{3!} \varphi^3 + \frac{\lambda_{\phi}}{4!} \varphi^4 + \dots$ If reheating is driven by $1 \to 2$ decays, then one generally finds

$$\Gamma = \mathsf{g}^2 m_\phi/\mathrm{c},\tag{9}$$

with m_{ϕ} the inflaton mass and c is a numerical factor that depends on the type of interaction. However, in general there are feedback effects of the produced particles on Γ which e.g. give rise to non-perturbative effects and resonant particle production (see [56] for a review), and which invalidate the use of the simple expression (9). This does not only pose a practical computational challenge, but also represents a conceptual limitation because the feedback effects can be very sensitive to the interactions of the produced particles with each other (scatterings, further decay chains), hence Γ in general depends on a large number of parameters in the underlying particle physics theory (see e.g. [57] for an explicit example). This makes is impossible to impose any meaningful constraint on any individual parameter.

In this context it is important to distinguish the expansion history (time evolution of the scale factor a) of the universe from its thermal history (time evolution of the temperature T). One can distinguish three regimes,

(i) For very small inflaton coupling **g** Hubble expansion can assure that the number densities of the produced particles remain low at all times, so that feedback effects can be entirely neglected and (9) holds in good approximation during the entire reheating epoch. The thermal history and expansion history can both be obtained by solving for the averaged energy density $\dot{\rho}_{\varphi} + 3H\rho_{\varphi} + \Gamma\rho_{\varphi} = 0$ along with $\dot{\rho}_R + 4H\rho_R - \Gamma\rho_{\varphi} = 0$ and the Friedmann equation. This set of equations describes the dynamics in good approximation [22]; it can be solved analytically to determine both the maximal temperature during reheating T_{max} and the reheating temperature T_{re} [58], with the latter given by

$$T_{\rm re} = \sqrt{\Gamma M_{pl}} \left(\frac{90}{\pi^2 g_*}\right)^{1/4} \Big|_{\Gamma=H}.$$
 (10)

In this regime, observational constraints on $N_{\rm re}$ can be translated into bounds on the inflaton coupling g by inserting (9) into (8).

- (ii) For intermediate values of **g** feedback effects modify Γ during the early stage of reheating, but do not alter the moment when $\Gamma = H$. The thermal history is changed (including T_{max}),⁶ which can have an important impact on the production of relics [63, 64], but the expansion remains unaffected, hence there is no impact on CMB observables. T_{re} is still given by (10), and observational constraints on **g** can still be obtained by inserting (9) into (8).
- (iii) For large **g** feedback modifies both the thermal history and expansion history. In this case it is generally not possible to impose a constraint on **g** or any other individual microphysical parameter from the CMB, as the effective Γ in general depends on a large number of masses and coupling constants that affect the interactions of the produced particles with each other.⁷

A conservative criterion for the maximal size of \mathbf{g} that marks the transition between regimes (ii) and (iii) is given by [37]

$$|\mathbf{g}| \ll \left(\frac{m_{\phi}}{\varphi_{\text{end}}}\right)^{j-\frac{1}{2}} \min\left(\sqrt{\frac{m_{\phi}}{M_{pl}}}, \sqrt{\frac{m_{\phi}}{\varphi_{\text{end}}}}\right) \left(\frac{m_{\phi}}{\Lambda}\right)^{4-D}.$$
(11)

Avoiding feedback effects from the production of inflaton particles out of the oscillating condensate (sometimes called fragmentation) imposes a similar bound on the non-linear coefficients in the potential,

$$|\mathbf{v}_i| \ll \left(\frac{m_{\phi}}{\varphi_{\text{end}}}\right)^{j-\frac{5}{2}} \min\left(\sqrt{\frac{m_{\phi}}{M_{pl}}}, \sqrt{\frac{m_{\phi}}{\varphi_{\text{end}}}}\right) \left(\frac{m_{\phi}}{\Lambda}\right)^{4-j}$$
(12)

These conditions have been found based on simple analytic considerations in [37] and were found to be consistent with lattice simulations in [63, 66]. In plateau-potentials they imply

$$|\mathbf{v}_j| \ll \left(3\pi^2 r A_s\right)^{(j-2)/2} , |\mathbf{g}| \ll \left(3\pi^2 r A_s\right)^{j/2} .$$
 (13)

⁶If the feedback is purely thermal [59], then the coupled equations for ρ_{φ} and ρ_R can still be solved analytically [60–62] and T_{max} be determined.

⁷If the inflaton directly couples to the SM and no other particles with unknown properties play a significant role during reheating (such as in Higgs inflation [65] or QCD-driven warm inflation [13]), then the relation between \mathbf{g} and $N_{\rm re}$ is calculable unambiguously even in regime (iii) and if there are strong feedback effects. In that case one can still extract information on the inflaton coupling from the CMB even if the conditions (11) and (12) are violated.

These conditions mark the regime within which we can obtain constraints on the microphysical coupling \mathbf{g} that connects inflation to particle physics by plugging (9) into (8),

$$\mathbf{g} = \frac{T_{\rm re}}{\sqrt{m_{\phi} M_{pl}}} \sqrt{\frac{\pi c}{3}} (g_*/10)^{1/4}.$$
 (14)

Note that (11) and (12) only restrict the possibility to obtain information on \mathbf{g} , the reheating temperature $T_{\rm re}$ can be extracted from CMB data by means of (1) even if they are violated.

In our analysis we assume that reheating is predominantly driven by a Yukawa coupling to fermions ψ of the form $y\varphi\bar{\psi}\psi$, corresponding to $(\mathbf{g},c) = (y,8\pi)$ in (9), in which case (14) yields

$$y \simeq 3g_*^{1/4} \frac{T_{\rm re}}{\sqrt{m_\phi M_{pl}}}.$$
 (15)

The results can be translated in a straightforward manner to a scalar coupling $g\varphi\chi^2$ or an axion-like coupling $\frac{\sigma}{\Lambda}\varphi F_{\mu\nu}\tilde{F}^{\mu\nu}$ by choosing $(\mathbf{g},c) = (g/m_{\phi},8\pi)$ or $(\mathbf{g},c) = (\sigma m_{\phi}/\Lambda,4\pi)$, respectively.

2.3 Sensitivity to reheating

The sensitivity of CMB observatories to the reheating temperature $T_{\rm re}$ and the inflaton coupling g can be related to their sensitivity to the scalar spectral index n_s and the scalarto-tensor ratio r. In the case of AliCPT, the main improvement compared to existing Planck and BICEP/Keck [2] data comes from the improvement in the error bat σ_r of the latter.

With three observables $\{n_s, A_s, r\}$ at hand we can in principle constrain the three physical scales $\{M, m_{\phi}, T_{\rm re}\}$, where M denotes the scale of inflation. The benchmark model we consider in Sec. 3.2 falls into the category of so-called plateau models with two parameters $\{M, \alpha\}$ in the potential $\mathcal{V}(\varphi)$, where α is a dimensionless parameter that determines the relation between M and m_{ϕ} . Hence, at the microphysical level our model includes three free parameters $\{M, \alpha, \mathbf{g}\}$. In practice the error bar on n_s is currently too large to constrain all three unknown parameters even if r were measured with arbitrary precision [42]. This forces us to fix one parameter, which we choose to be α . Moreover, the error bar on the amplitude A_s of the scalar perturbations is already so small that improvements on its measurement have practically no impact on the sensitivity to $T_{\rm re}$ and \mathbf{g} [42]. Hence, in practice we can constrain two unknown scales $\{M, T_{\rm re}\}$ from $\{n_s, r\}$. If (11) and (12) are fulfilled, we can further obtain a constraint on \mathbf{g} .

In the following we employ the simple analytic method introduced in [41] to make connection between the unknown parameters and observables, which was shown to be conservative in [42]. In practice we introduce the dimensionless variable $\mathbf{x} \equiv \log_{10} \mathbf{g}$ to parametersise $T_{\rm re}$, which is related to $T_{\rm re}$ by (14). In regimes (i) and (ii) one can interpret \mathbf{x} as the microphysical inflaton coupling, in the regime (iii) it is simply a proxy for $T_{\rm re}$. Prior to CMB observations it is known that $N_{\rm re} > 0$ and that there is a lower bound

Frequency [GHz]	27	40	90	150
FWHM [arcmin]	97.07	65.5	16.2	9.7
map-depth $[\mu Karcmin]$	50	35	2.2	3.3
α_{knee}	-2.4	-2.4	-2.5	-3.0
ℓ_{knee}	30	30	50	50

Table 1: Configurations for AliCPT, the α_{knee} and ℓ_{knee} are used to describe the 1/f noise, following $N_l = N_{white}(1 + (\ell/\ell_{knee})^{\alpha_{knee}})$

 $T_{\rm re} > T_{\rm BBN}$ to allow for successful primordial nucleosynthesis, motivating to the prior probability density function

$$P(\mathbf{x}) = C_1 \theta \left(T_{\rm re}(\mathbf{x}) - T_{\rm BBN} \right) \, \theta \left(N_{\rm re}(\mathbf{x}) \right), \tag{16}$$

where θ denotes the Heaviside function, and constant C_1 is be determined by the requirement $\int d\mathbf{x} P(\mathbf{x}) = 1$. We can quantify the knowledge gain about \mathbf{x} obtained from data \mathcal{D} in terms of a posterior distribution $P(\mathbf{x}|\mathcal{D}) = P(\mathcal{D}|\mathbf{x})P(\mathbf{x})/P(\mathcal{D})$, where $P(\mathcal{D}) = \int d\mathbf{x} P(\mathcal{D}|\mathbf{x})P(\mathbf{x})$,

$$P(\mathcal{D}|\mathbf{x}) = C_2 \mathcal{N}(n_s, r|\bar{n}_s, \sigma_{n_s}; \bar{r}, \sigma_r) \theta(r).$$
(17)

The constant C_2 is fixed by $\int P(\mathcal{D}|\mathbf{x})d\mathbf{x} = 1$. The function $\mathcal{N}(n_s, r|\bar{n}_s, \sigma_{n_s}; \bar{r}, \sigma_r)$ contains the information about the experimental sensitivities σ_{n_s} and σ_r for given fiducial values $r = \bar{r}$ and $n_s = \bar{n}_s$.

3 Sensitivity Forecasts

3.1 Combining AliCPT and Planck

We follow the approach outlined outlined in Ref. [67], where a comprehensive description of the methodology is given. Given the experimental configurations detailed in Table 1, we first perform diffuse foreground rejection to obtain the residual foreground power spectra. Next, we apply delensing processing to derive the delensed *BB* spectra. Finally, we use the Fisher matrix to estimate the scientific parameters. Our analysis includes the standard six Λ CDM parameters: $\{n_s, A_s, \tau, H_0, \Omega_b h^2, \Omega_c h^2\}$. Additionally, we consider extended models, including the ratio of the primordial tensor to scalar power spectra, r. We set the fiducial values standard six Λ CDM parameters to the best-fit Λ CDM values derived from Planck's analysis [68] and r to 0.01.

After all other parameter marginalized, we get the contour of r and n_s for AliCPT+Planck, where the configuration of Planck is taken from [67], as shown in Fig 1. Also, for comparison, we plot the real contour from the Planck's *MCMC* chains [1]. For the forecast of AliCPT+Planck make great improvement on r and n_s , especially on r, which is $\sigma_r(r = 0.01) = 0.0037$ and $\sigma_r(r = 0.02) = 0.0044$.

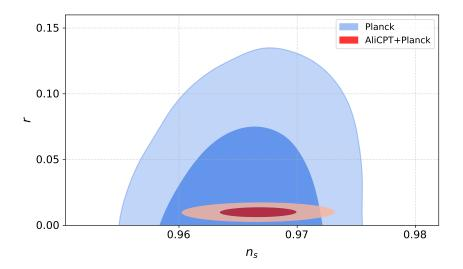


Figure 1: Observational constraints from Planck [1] on n_s and r (blue), compared to simulated data from Planck + AliCPT (red) for fiducial values $n_s = 0.964$ and r = 0.01.

3.2 Benchmark scenarios

We asses AliCPT's sensitivity to reheating in two benchmark scenarios in the popular α -attractor T-model (α -T) [69–72] with the potential

$$\mathcal{V}(\varphi) = M^4 \tanh^2 \left(\frac{\varphi}{\sqrt{6\alpha}M_{pl}}\right).$$
 (18)

We choose benchmark values $\alpha = 4$ and $\alpha = 6$ consistent with (12).⁸ The scale of inflation M is obtained from (5) as

$$M = M_{pl} \left(\frac{3\pi^2}{2} A_s r\right)^{1/4} \tanh^{-\frac{1}{2}} \left(\frac{\varphi_k}{\sqrt{6\alpha} M_{pl}}\right), \qquad (19)$$

while

$$m_{\phi} = \frac{M^2}{\sqrt{3\alpha}M_{pl}} , \ g_{\phi} = 0 , \ \lambda_{\phi} = -\frac{4M^4}{9\alpha^2 M_{pl}^4}, \tag{20}$$

and (7) yields the relation

$$\alpha = \frac{4r}{3(1-n_s)(4(1-n_s)-r)},\tag{21}$$

which defines a line in the plane spanned by n_s and r, see Fig. 2. This illustrates that fixing the inflationary model (18) is insufficient to uniquely predict n_s and r, as the position along

⁸The condition (12) was derived under the assumption that the effective single field description holds during reheating. It has been pointed out that multi-field effects can play an important role in α -T models [73], but our values for α are considerably larger than those considered there and in the follow-up works [74, 75].

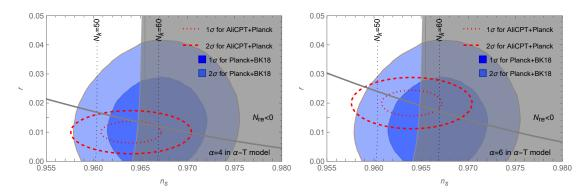


Figure 2: Impact of reheating on the predictions of the model (18) for n_s and r for $\alpha = 4$ (left panel) and $\alpha = 6$ (right panel). The predictions of the α -T model lie on the lines defined by (21). The position along this line is determined by $N_{\rm re}$, hence each point corresponds to a value of $T_{\rm re}$ obtained from (1). The grey region on the right side corresponds to $N_{\rm re} < 0$. The dotted lines corresponds to $N_k = 50$ and $N_k = 60$. The blue areas display marginalized joint confidence regions for (n_s, r) at the 1σ (68%) CL (dark) and 2σ (95%) CL (light) from Planck+BICEP/Keck 2018 data (Fig. 5 in [2]). The red lines indicate the 1σ and 2σ contours of the likelihood function $\mathcal{N}(n_s, r | \bar{n}_s, \sigma_{n_s}; \bar{r}, \sigma_r)$ for AliCPT in (17), based on the forecast displayed in Fig. 1.

the line defined by (21) is determined by $N_{\rm re}$ (and hence g). Solving $\epsilon = 1$ for φ gives

$$\varphi_{\text{end}} = \frac{M_{pl}}{2} \sqrt{\frac{3\alpha}{2}} \ln\left(\frac{3\alpha + 8 + 4\sqrt{4^2 + 3\alpha}}{3\alpha}\right).$$
(22)

One can always obtain a constraint on $T_{\rm re}$ from (1). This can be translated unambiguously into information on the microphysical coupling y via (15) if the conditions detailed in section 2.2 are fulfilled. Using the simple estimate (13), this is the case if $\lambda_{\phi} = (4M^4)/(9\alpha^2 M_{pl}^4) \ll 3\pi^2 r A_s$ and $|y| \ll (3\pi^2 r A_s)^{1/2}$.

3.3 Results

The shape of the red region in Fig. 1 justifies to model the function $\mathcal{N}(n_s, r | \bar{n}_s, \sigma_{n_s}; \bar{r}, \sigma_r)$ in the likelihood (17) by a two dimensional Gaussian with values of σ_{n_s} and σ_r fitted to the simulations outlined in 3.1. For $\alpha = 4$ we use $\bar{n}_s = 0.964$ and $\bar{r} = 0.01$, consistent with the left panel in Fig. 2, with $\sigma_{n_s} = 0.0032$ and $\sigma_r = 0.0037$. For $\alpha = 6$ we use $\bar{n}_s = 0.964$ and $\bar{r} = 0.02$ with $\sigma_{n_s} = 0.0032$ and $\sigma_r = 0.0044$, see right panel in Fig. 2. The resulting posteriors are shown as red line in Fig. 3. The black lines represent current constraints from Planck and BICEP/Keck with $\sigma_{n_s} = 0.005$, $\sigma_r = 0.018$ obtained from Fig. 5 in [2]. It is evident by eye that AliCPT can improve the existing constraints. Table 2 shows the resulting error bars on M, \mathbf{x} and $T_{\rm re}$. The skewedness of the posterior is simply a result of the fact that we have chosen our fiducial values of \bar{n}_s and \bar{r} within the 1σ regions of the current constraints on n_s and r [2], while the model (18) tends to predict smaller values of n_s , and hence cannot fit a sizeable fraction of the current 1σ region in $\mathcal{N}(n_s, r | \bar{n}_s, \sigma_{n_s}; \bar{r}, \sigma_r)$. However, the posterior 1σ deviations in \mathbf{x} from the mean in Table 2

_	α	x	$M[M_{\rm pl}]$	$\log_{10}(T_{\rm re}[{\rm GeV}])$
-	4	-2.79 ± 2.56	0.00475 ± 0.00009	12.04 ± 2.55
	6	-3.66 ± 2.92	0.00528 ± 0.00011	11.17 ± 2.91

Table 2: Posterior 1σ standard deviations on the inflaton coupling $\mathbf{x} \equiv \log_{10} y$, M and the reheating temperature $T_{\rm re}$ for AliCPT+Planck. The intervals corresponding 68% of the probability around the medians are $\log_{10}(T_{\rm re}[GeV]) \in [9.42, 14.59]$ for $\alpha = 4$ and $\log_{10}(T_{\rm re}[GeV]) \in [8.12, 14.20]$ for $\alpha = 6$.

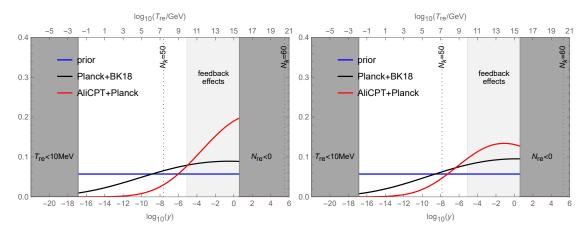


Figure 3: Posterior distributions for the reheating temperature $T_{\rm re}$ for Planck+BICEP/Keck (black) and AliCPT+Planck (red). The dark gray area on the left is excluded by BBN, that on the right by the requirement that energy density during reheating cannot exceed the scale of inflation. In the area with white background the posterior on $T_{\rm re}$ can be interpreted in terms of the fundamental inflaton coupling constant via (15); in the light gray area the condition (11) is violated. The standard deviations for the posteriors are summarised in Table 2.

are in reasonable agreement with the 68% quantile around the median, and the upper end of the 1σ region is below the hard bound imposed by the fact that the scale of reheating cannot be higher than that of inflation ($N_{\rm re} > 0$).

The best fit value for \mathbf{x} lies in the region where condition (11) is violated, making its interpretation in terms of the inflaton coupling constant \mathbf{g} questionale. However, two comments are in place. Firstly, the lower bound on $\mathbf{x} \equiv \log_{10} \mathbf{g}$ lies in the region where (11) is fulfilled, implying that AliCPT could still report a lower bound on the inflaton coupling. Secondly, the condition (11) is probably too conservative, as already argued in appendix C in [42]. The reason is that (11) was derived model-independently on very general grounds. In fact, lattice simulations in [63] suggest that, for a scalar Higgs-portal-like interaction, regime (ii) may extend up to three orders of magnitude beyond the upper limit suggested by (11).

4 Discussion and Conclusion

AliCPT is the only major CMB observatory planned in the Northern hemisphere in foreseeable time. One of its main science goals is the detection of primordial gravitational waves through a measurement of the scalar-to-tensor ratio r. This makes AliCPT sensitive to the reheating phase after inflation, the impact of which on the CMB can in first approximation be parameterised in terms of r and the spectral index n_s . Using α -attractor T-models as benchmark scenarios and assuming a fiducial value of r = 0.01, we showed that 5 years of AliCPT observations with 19 modules can enable a measurement of the reheating temperature $\log_{10}(T_{\rm re}[{\rm GeV}]) = 12.04 \pm 2.55$ for $\alpha = 4$. For $\alpha = 6$ and a fiducial value of r = 0.02 we find $\log_{10}(T_{\rm re}[{\rm GeV}]) = 11.17 \pm 2.91$. This represents a very significant knowledge gain compared to current Planck and Bicep/Keck data, see Fig. 3. The measurement can be translated into a constraint on the microphysical inflaton interaction that reheated the universe, which we assumed to be a Yukawa coupling y to matter. The best fit values in our benchmark scenarios, $\log_{10} y = -2.79 \pm 2.56$ and $\log_{10} y = -3.66 \pm 2.92$, lie in a regime where the simple relation (15) is put into question by feedback effects, and a (more model-dependent) lattice simulation may be needed. However, even at this level an unambiguous lower bound can be obtained that requires the magnitude of y to exceed that of the electron Yukawa coupling in the SM. A similar result would apply to axion-like coupling to gauge fields. We note that the knowledge gain on $T_{\rm re}$ and y is not owed to the sensitivity to r alone, but also benefits from the reduced error bar on n_s .

Our results demonstrate AliCPT's potential to measure $T_{\rm re}$ and the inflaton coupling. The former is of great interest for both particle physics and cosmology because it corresponds to the initial temperature of the hot big bang, the former is the microphysical parameter connecting cosmic inflation and particle physics. Our findings add weight to the science case for AliCPT, as it can help to reveal the first moments of cosmic history and provide clues to understand the connection between cosmic inflation and fundamental physics.

Acknowledgements

We are grateful to Prof. Xinmin Zhang for his support and for helping to make this collaboration possible. This work has been partially funded by the National Key R&D Program of China No. 2020YFC2201601 and by the Deutsche Forschungsgemeinschaft (DFG, German Research Foundation) - SFB 1258 - 283604770.

References

- PLANCK collaboration, N. Aghanim et al., *Planck 2018 results. VI. Cosmological parameters*, Astron. Astrophys. 641 (2020) A6 [1807.06209].
- [2] BICEP, KECK collaboration, P. A. R. Ade et al., Improved Constraints on Primordial Gravitational Waves using Planck, WMAP, and BICEP/Keck

Observations through the 2018 Observing Season, Phys. Rev. Lett. **127** (2021) 151301 [2110.00483].

- [3] R. H. Cyburt, B. D. Fields, K. A. Olive and T.-H. Yeh, *Big Bang Nucleosynthesis:* 2015, Rev. Mod. Phys. 88 (2016) 015004 [1505.01076].
- [4] A. A. Starobinsky, A New Type of Isotropic Cosmological Models Without Singularity, Phys. Lett. B 91 (1980) 99.
- [5] A. H. Guth, The Inflationary Universe: A Possible Solution to the Horizon and Flatness Problems, Phys. Rev. D 23 (1981) 347.
- [6] A. D. Linde, A New Inflationary Universe Scenario: A Possible Solution of the Horizon, Flatness, Homogeneity, Isotropy and Primordial Monopole Problems, Phys. Lett. B 108 (1982) 389.
- [7] J. Martin, C. Ringeval and V. Vennin, Encyclopædia Inflationaris: Opiparous Edition, Phys. Dark Univ. 5-6 (2014) 75 [1303.3787].
- [8] A. Berera, Warm inflation, Phys. Rev. Lett. 75 (1995) 3218 [astro-ph/9509049].
- [9] V. Kamali, M. Motaharfar and R. O. Ramos, Recent Developments in Warm Inflation, Universe 9 (2023) 124 [2302.02827].
- [10] M. Laine and S. Procacci, Minimal warm inflation with complete medium response, JCAP 06 (2021) 031 [2102.09913].
- [11] K. V. Berghaus, P. W. Graham and D. E. Kaplan, *Minimal Warm Inflation*, *JCAP* 03 (2020) 034 [1910.07525].
- M. Mirbabayi and A. Gruzinov, Shapes of non-Gaussianity in warm inflation, JCAP 02 (2023) 012 [2205.13227].
- [13] K. V. Berghaus, M. Drewes and S. Zell, Warm Inflation with the Standard Model, 2503.18829.
- [14] A. Albrecht, P. J. Steinhardt, M. S. Turner and F. Wilczek, *Reheating an Inflationary Universe*, Phys. Rev. Lett. 48 (1982) 1437.
- [15] A. D. Dolgov and D. P. Kirilova, ON PARTICLE CREATION BY A TIME DEPENDENT SCALAR FIELD, Sov. J. Nucl. Phys. 51 (1990) 172.
- [16] J. H. Traschen and R. H. Brandenberger, Particle Production During Out-of-equilibrium Phase Transitions, Phys. Rev. D 42 (1990) 2491.
- [17] Y. Shtanov, J. H. Traschen and R. H. Brandenberger, Universe reheating after inflation, Phys. Rev. D 51 (1995) 5438 [hep-ph/9407247].

- [18] L. Kofman, A. D. Linde and A. A. Starobinsky, Reheating after inflation, Phys. Rev. Lett. 73 (1994) 3195 [hep-th/9405187].
- [19] D. Boyanovsky, H. J. de Vega, R. Holman and J. F. J. Salgado, Analytic and numerical study of preheating dynamics, Phys. Rev. D 54 (1996) 7570 [hep-ph/9608205].
- [20] L. Kofman, A. D. Linde and A. A. Starobinsky, Towards the theory of reheating after inflation, Phys. Rev. D 56 (1997) 3258 [hep-ph/9704452].
- [21] J. E. Lidsey, A. R. Liddle, E. W. Kolb, E. J. Copeland, T. Barreiro and M. Abney, *Reconstructing the inflation potential : An overview, Rev. Mod. Phys.* 69 (1997) 373 [astro-ph/9508078].
- [22] J. Martin and C. Ringeval, First CMB Constraints on the Inflationary Reheating Temperature, Phys. Rev. D 82 (2010) 023511 [1004.5525].
- [23] P. Adshead, R. Easther, J. Pritchard and A. Loeb, Inflation and the Scale Dependent Spectral Index: Prospects and Strategies, JCAP 02 (2011) 021 [1007.3748].
- [24] J. Mielczarek, Reheating temperature from the CMB, Phys. Rev. D 83 (2011) 023502
 [1009.2359].
- [25] R. Easther and H. V. Peiris, Bayesian Analysis of Inflation II: Model Selection and Constraints on Reheating, Phys. Rev. D 85 (2012) 103533 [1112.0326].
- [26] L. Dai, M. Kamionkowski and J. Wang, Reheating constraints to inflationary models, Phys. Rev. Lett. 113 (2014) 041302 [1404.6704].
- [27] J. Ghiglieri and M. Laine, Gravitational wave background from Standard Model physics: Qualitative features, JCAP 07 (2015) 022 [1504.02569].
- [28] J. Ghiglieri, G. Jackson, M. Laine and Y. Zhu, Gravitational wave background from Standard Model physics: Complete leading order, JHEP 07 (2020) 092 [2004.11392].
- [29] A. Ringwald, J. Schütte-Engel and C. Tamarit, Gravitational Waves as a Big Bang Thermometer, JCAP 03 (2021) 054 [2011.04731].
- [30] M. Drewes, Y. Georis, J. Klaric and P. Klose, Upper bound on thermal gravitational wave backgrounds from hidden sectors, JCAP 06 (2024) 073 [2312.13855].
- [31] C. Caprini and D. G. Figueroa, Cosmological Backgrounds of Gravitational Waves, Class. Quant. Grav. 35 (2018) 163001 [1801.04268].
- [32] R. Roshan and G. White, Using gravitational waves to see the first second of the Universe, Rev. Mod. Phys. 97 (2025) 015001 [2401.04388].
- [33] M. Drewes, What can the CMB tell about the microphysics of cosmic reheating?, JCAP **03** (2016) 013 [1511.03280].

- [34] J. Martin, C. Ringeval and V. Vennin, Shortcomings of New Parametrizations of Inflation, Phys. Rev. D 94 (2016) 123521 [1609.04739].
- [35] Y. Ueno and K. Yamamoto, Constraints on α-attractor inflation and reheating, Phys. Rev. D 93 (2016) 083524 [1602.07427].
- [36] M. Drewes, J. U. Kang and U. R. Mun, CMB constraints on the inflaton couplings and reheating temperature in α-attractor inflation, JHEP 11 (2017) 072 [1708.01197].
- [37] M. Drewes, Measuring the inflaton coupling in the CMB, JCAP 09 (2022) 069
 [1903.09599].
- [38] J. Ellis, M. A. G. Garcia, D. V. Nanopoulos, K. A. Olive and S. Verner, BICEP/Keck constraints on attractor models of inflation and reheating, Phys. Rev. D 105 (2022) 043504 [2112.04466].
- [39] J. Martin, C. Ringeval and V. Vennin, Observing Inflationary Reheating, Phys. Rev. Lett. 114 (2015) 081303 [1410.7958].
- [40] J. Martin, C. Ringeval and V. Vennin, Information Gain on Reheating: the One Bit Milestone, Phys. Rev. D 93 (2016) 103532 [1603.02606].
- [41] M. Drewes and L. Ming, Connecting Cosmic Inflation to Particle Physics with LiteBIRD, CMB-S4, EUCLID, and SKA, Phys. Rev. Lett. 133 (2024) 031001 [2208.07609].
- [42] M. Drewes, L. Ming and I. Oldengott, LiteBIRD and CMB-S4 sensitivities to reheating in plateau models of inflation, JCAP 05 (2024) 081 [2303.13503].
- [43] LITEBIRD collaboration, E. Allys et al., Probing Cosmic Inflation with the LiteBIRD Cosmic Microwave Background Polarization Survey, PTEP 2023 (2023) 042F01 [2202.02773].
- [44] CMB-S4 collaboration, K. Abazajian et al., CMB-S4: Forecasting Constraints on Primordial Gravitational Waves, Astrophys. J. 926 (2022) 54 [2008.12619].
- [45] SIMONS OBSERVATORY collaboration, P. Ade et al., *The Simons Observatory:* Science goals and forecasts, JCAP **02** (2019) 056 [1808.07445].
- [46] L. Moncelsi et al., Receiver development for BICEP Array, a next-generation CMB polarimeter at the South Pole, Proc. SPIE Int. Soc. Opt. Eng. 11453 (2020) 1145314 [2012.04047].
- [47] H. Li et al., Probing Primordial Gravitational Waves: Ali CMB Polarization Telescope, Natl. Sci. Rev. 6 (2019) 145 [1710.03047].
- [48] H. Li, S.-Y. Li, Y. Liu, Y.-P. Li and X. Zhang, Tibet's window on primordial gravitational waves, Nature Astron. 2 (2018) 104 [1802.08455].

- [49] PLANCK collaboration, Y. Akrami et al., Planck 2018 results. IV. Diffuse component separation, Astron. Astrophys. 641 (2020) A4 [1807.06208].
- [50] J. Berges, A. Rothkopf and J. Schmidt, Non-thermal fixed points: Effective weak-coupling for strongly correlated systems far from equilibrium, Phys. Rev. Lett. 101 (2008) 041603 [0803.0131].
- [51] A. Mazumdar and B. Zaldivar, Quantifying the reheating temperature of the universe, Nucl. Phys. B 886 (2014) 312 [1310.5143].
- [52] K. Harigaya and K. Mukaida, Thermalization after/during Reheating, JHEP 05 (2014) 006 [1312.3097].
- [53] K. Harigaya, M. Kawasaki, K. Mukaida and M. Yamada, Dark Matter Production in Late Time Reheating, Phys. Rev. D 89 (2014) 083532 [1402.2846].
- [54] K. Mukaida and M. Yamada, Thermalization Process after Inflation and Effective Potential of Scalar Field, JCAP 02 (2016) 003 [1506.07661].
- [55] K. Mukaida and M. Yamada, Perturbative reheating and thermalization of pure Yang-Mills plasma, JHEP 05 (2024) 174 [2402.14054].
- [56] M. A. Amin, M. P. Hertzberg, D. I. Kaiser and J. Karouby, Nonperturbative Dynamics Of Reheating After Inflation: A Review, Int. J. Mod. Phys. D 24 (2014) 1530003 [1410.3808].
- [57] J. Garcia-Bellido, D. G. Figueroa and J. Rubio, Preheating in the Standard Model with the Higgs-Inflaton coupled to gravity, Phys. Rev. D 79 (2009) 063531
 [0812.4624].
- [58] G. F. Giudice, E. W. Kolb and A. Riotto, Largest temperature of the radiation era and its cosmological implications, Phys. Rev. D 64 (2001) 023508 [hep-ph/0005123].
- [59] M. Drewes and J. U. Kang, The Kinematics of Cosmic Reheating, Nucl. Phys. B 875 (2013) 315 [1305.0267].
- [60] M. Drewes, On finite density effects on cosmic reheating and moduli decay and implications for Dark Matter production, JCAP **11** (2014) 020 [**1406.6243**].
- [61] R. T. Co, E. Gonzalez and K. Harigaya, *Increasing Temperature toward the Completion of Reheating*, *JCAP* **11** (2020) 038 [2007.04328].
- [62] L. Ming, The thermal feedback effects on the temperature evolution during reheating, Int. J. Mod. Phys. A 36 (2021) 2150170 [2104.11874].
- [63] M. A. G. Garcia, K. Kaneta, Y. Mambrini, K. A. Olive and S. Verner, *Freeze-in from preheating*, JCAP 03 (2022) 016 [2109.13280].

- [64] W.-Y. Ai, A. Beniwal, A. Maggi and D. J. E. Marsh, From QFT to Boltzmann: freeze-in in the presence of oscillating condensates, JHEP 02 (2024) 122 [2310.08272].
- [65] F. L. Bezrukov and M. Shaposhnikov, The Standard Model Higgs boson as the inflaton, Phys. Lett. B 659 (2008) 703 [0710.3755].
- [66] K. D. Lozanov and M. A. Amin, Self-resonance after inflation: oscillons, transients and radiation domination, Phys. Rev. D 97 (2018) 023533 [1710.06851].
- [67] J. Errard, S. M. Feeney, H. V. Peiris and A. H. Jaffe, Robust forecasts on fundamental physics from the foreground-obscured, gravitationally-lensed CMB polarization, JCAP 03 (2016) 052 [1509.06770].
- [68] PLANCK collaboration, P. A. R. Ade et al., Planck 2015 results. XIII. Cosmological parameters, Astron. Astrophys. 594 (2016) A13 [1502.01589].
- [69] R. Kallosh and A. Linde, Non-minimal Inflationary Attractors, JCAP 10 (2013) 033 [1307.7938].
- [70] R. Kallosh and A. Linde, Universality Class in Conformal Inflation, JCAP 07 (2013) 002 [1306.5220].
- [71] J. J. M. Carrasco, R. Kallosh and A. Linde, α-Attractors: Planck, LHC and Dark Energy, JHEP 10 (2015) 147 [1506.01708].
- [72] J. J. M. Carrasco, R. Kallosh and A. Linde, Cosmological Attractors and Initial Conditions for Inflation, Phys. Rev. D 92 (2015) 063519 [1506.00936].
- [73] T. Krajewski, K. Turzyński and M. Wieczorek, On preheating in α-attractor models of inflation, Eur. Phys. J. C 79 (2019) 654 [1801.01786].
- [74] O. Iarygina, E. I. Sfakianakis, D.-G. Wang and A. Achucarro, Universality and scaling in multi-field α-attractor preheating, JCAP 06 (2019) 027 [1810.02804].
- [75] O. Iarygina, E. I. Sfakianakis, D.-G. Wang and A. Achúcarro, Multi-field inflation and preheating in asymmetric α-attractors, 2005.00528.