Common Foundations for SHACL, ShEx, and PG-Schema

Shqiponja Ahmetaj shqiponja.ahmetaj@tuwien.ac.at TU Wien Vienna, Austria

> Katja Hose katja.hose@tuwien.ac.at TU Wien Vienna, Austria

Wim Martens wim.martens@uni-bayreuth.de University of Bayreuth Bayreuth, Germany

Cem Okulmus cem.okulmus@uni-paderborn.de Paderborn University Paderborn, Germany Iovka Boneva iovka.boneva@univ-lille.fr Univ. Lille, CNRS, Inria, Centrale Lille, UMR 9189 CRIStAL Lille, France

Maxime Jakubowski maxime.jakubowski@tuwien.ac.at TU Wien Vienna, Austria

Fabio Mogavero fabio.mogavero@unina.it Università di Napoli Federico II Naples, Italy

> Axel Polleres axel.polleres@wu.ac.at WU Wien Vienna, Austria CSH Vienna Vienna, Austria

Jan Hidders j.hidders@bbk.ac.uk Birkbeck, University of London London, UK

Jose-Emilio Labra-Gayo labra@uniovi.es University of Oviedo Oviedo, Spain

> Filip Murlak f.murlak@uw.edu.pl University of Warsaw Warsaw, Poland

Ognjen Savković ognjen.savkovic@unibz.it Free University of Bolzano Bolzano, Italy

Mantas Šimkus mantas.simkus@tuwien.ac.at TU Wien Vienna, Austria Dominik Tomaszuk d.tomaszuk@uwb.edu.pl TU Wien Vienna, Austria University of Bialystok Bialystok, Poland

Abstract

Graphs have emerged as an important foundation for a variety of applications, including capturing and reasoning over factual knowledge, semantic data integration, social networks, and providing factual knowledge for machine learning algorithms. To formalise certain properties of the data and to ensure data quality, there is a need to describe the schema of such graphs. Because of the breadth of applications and availability of different data models, such as RDF and property graphs, both the Semantic Web and the database community have independently developed graph schema languages: SHACL, ShEx, and PG-Schema. Each language has its unique approach to defining constraints and validating graph data, leaving potential users in the dark about their commonalities and differences. In this paper, we provide formal, concise definitions of the core components of each of these schema languages. We employ a uniform framework to facilitate a comprehensive comparison between the languages and identify a common set of functionalities, shedding light on both overlapping and distinctive features of the three languages.



This work is licensed under a Creative Commons Attribution 4.0 International License.

1 Introduction

Driven by the unprecedented growth of interconnected data, *graph-based data representations* have emerged as an expressive and versatile framework for modelling and analysing connections in data sets [47]. This rapid growth however, has led to a proliferation of diverse approaches, each with its own identity and perspective.

The two most prominent graph data models are *RDF* (Resource Description Framework) [14] and *Property Graphs* [9]. In RDF, data is modelled as a collection of triples, each consisting of a subject, predicate, and object. Such triples naturally represent either edges in a directed labelled graph (where the predicates represent relationships between nodes), or attributes-value pairs of nodes. That is, objects can both be entities or atomic (literal) values. In contrast, Property Graphs model data as nodes and edges, where both can have labels and records attached, allowing for a flexible representation of attributes directly on the entities and relationships.

Similarly to the different data models, we are also seeing different approaches towards *schema languages* for graph-structured data. Traditionally, in the Semantic Web community, schema and constraint languages have been *descriptive*, focusing on flexibility to accommodate varying structures. However, there has been a growing need for more *prescriptive* schemas that focus on *validation of*

data. At the same time, in the Database community, schemas have traditionally been prescriptive but, since the rise of semi-structured data, the demand for descriptive schemas has been growing. Thus, the philosophies of schemas in the two communities have been growing closer together.

For RDF, there are two main schema languages: SHACL (Shapes Constraint Language) [27], which is also a W3C recommendation, and ShEx (Shape Expressions) [44]. In the realm of Property Graphs, the current main approach is PG-Schema [2, 3]; it was developed with liaisons to the GQL and SQL/PGQ standardization committees and is currently being used as a basis for extending these standards. The development processes of these languages have been quite different. For SHACL and ShEx, the formal semantics were only introduced after their initial implementations, echoing the evolution of programming languages. Indeed, an analysis of SHACL's expressive power and associated decision problems appeared in the literature [6, 7, 34, 39-41] only after it was published as a W3C recommendation, leading up to a fully recursive variant of the language [1, 5, 12, 13, 40], whose semantics had been left undefined in the standard. A similar scenario occurred with ShEx, where formal analyses were only conducted in later phases [8, 50]. PG-Schema developed in the opposite direction. Here, a group of experts from industry and academia first defined the main ideas in a sequence of research papers [2, 3] and the implementation is expected to follow.

Since these three languages have been developed in different communities, in the course of different processes, it is no surprise that they are quite different. SHACL, ShEx, and PG-Schema use an array of diverse approaches for defining how their components work, ranging from *declarative* (formulae that *specify what to look for*) to *generative* (expressions that *generate the matching content*), and even combinations thereof. The bottom line is that we are left with three approaches to express a "schema for graph-structured data" that are very different at first glance.

As a group of authors coming from both the Semantic Web and Database communities, we believe that there is a *need for common understanding*. While the functionalities of schemas and constraints used in the two communities largely overlap, it is a daunting task to understand the essence of languages, such as SHACL, ShEx, and PG-Schema. In this paper, we therefore aim to shed light on the common aspects and the differences between these three languages. We focus on non-recursive schemas, as neither PG-Schema nor standard SHACL support recursion and also in the academic community the discussion on the semantics of recursive SHACL has not reached consensus yet [1, 5, 12, 13, 38, 40].

Using a common framework, we provide crisp definitions of the main aspects of the languages. Since the languages operate on different data models, as a first step we introduce the *Common Graph Data Model*, a mathematical representation of data that *canonically embeds* both RDF graphs and Property Graphs (see Section 2, which also develops general common foundations). Precise abstractions of the languages themselves are presented in Sections 3 (SHACL), 4 (ShEx), and 5 (PG-Schema); in the Appendices we explain how and why we sometimes deviate from the original formalisms. Each of these sections contains examples to give readers an immediate intuition about what kinds of conditions each language can express. Then, in Section 6, we present the *Common Graph Schema Language (CoGSL)*, which consists of functionalities shared by them all.

Casting all three languages in a common framework has the immediate advantage that the reader can identify common functionalities based on the syntax only: on the one hand, we aim at giving the same semantics to schema language components that syntactically look the same, and on the other hand, we can provide examples of properties that distinguish the three languages using simple syntactic constructs that are not part of the common core. Aside from corner cases, properties expressed using constructs outside the common core are generally not expressible in all three languages. By providing an understanding of fundamental differences and similarities between the three schema languages, we hope to benefit both practitioners in choosing a schema language fitting their needs, and researchers in studying the complexity and expressiveness of schema languages.

2 Foundations

In this section we present some material that we will need in the subsequent sections, and define a data model that consists of common aspects of RDF and Property Graphs.

2.1 A Common Data Model

When developing a common framework for SHACL, ShEx, and PG-Schema, the first challenge is establishing a *common data model*, since SHACL and ShEx work on RDF, whereas PG-Schema works on Property Graphs. Rather than using a model that generalises both RDF and Property Graphs, we propose a simple model, called *common graphs*, which we obtained by asking what, fundamentally, are the *common aspects* of RDF and Property Graphs (Appendix A gives more details on the distilling of common graphs).

Let us assume disjoint countable sets of nodes \mathcal{N} , values \mathcal{V} , predicates \mathcal{P} , and keys \mathcal{K} (sometimes called properties).

Definition 1. A common graph is a pair $G = (E, \rho)$ where

- $E \subseteq_{fin} N \times P \times N$ is its set of edges (which carry predicates), and
- ρ: N×K → V is a finite-domain partial function mapping nodekey pairs to values.

The set of nodes of a common graph G, written Nodes(G), consists of all elements of N that occur in E or in the domain of ρ . Similarly, Keys(G) is the subset of K that is used in ρ , and Values(G) is the subset of V that is used in ρ (that is, the range of ρ).

Example 1. Consider Figure 1, containing a graph to store information about users who may have access to (possibly multiple) accounts in, e.g., a media streaming service. In this example, we have six nodes describing four persons $(u_1, ..., u_4)$ and two accounts (a_1, a_2) . As a common graph $\mathcal{G} = (E, \rho)$, the nodes are a_1, u_1 , etc. Examples of edges in E are $(u_2, hasAcccess, a_1)$ and $(u_3, invited, u_2)$. Furthermore, we have $\rho(u_2, email) = d@d.d$ and $\rho(a_1, card) = 1234$. So, *E* captures the arrows in the figure (labelled with predicates) and ρ captures the key/value information for each node. Notice that a person may be the owner of an account, and may potentially have access to other accounts. This is captured using the predicates ownsAccount and hasAcccess, respectively. In addition, the system implements an invitation functionality, where users may invite other people to join the platform. The previous invitations are recorded using the predicate invited. Both accounts and users may be privileged, which is stored via a Boolean value of the

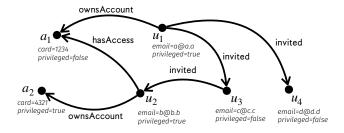


Figure 1: The media service common graph.

key *privileged*. We note that the presence of the key *email* (*resp.*, of the key (credit) *card*) is associated with, and indeed identifies users (*resp.*, accounts).

It is easy to see that every common graph is a property graph (as per the formal definition of property graphs [2]). A common graph can also be seen as a set of triples, as in RDF. Let

$$\mathcal{E} = (\mathcal{N} \times \mathcal{P} \times \mathcal{N}) \cup (\mathcal{N} \times \mathcal{K} \times \mathcal{V}).$$

Then, a common graph can be seen as a finite set $\mathcal{G} \subseteq \mathcal{E}$ such that for each $u \in \mathcal{N}$ and $k \in \mathcal{K}$ there is at most one $v \in \mathcal{V}$ such that $(u, k, v) \in \mathcal{G}$. Indeed, a common graph (E, ρ) corresponds to

$$E \cup \{(u, k, v) \mid \rho(u, k) = v\}$$
.

When we write $\rho(u, k) = v$ we assume that ρ is defined on (u, k).

Throughout the paper we see property graph G simultaneously as a pair (E, ρ) and as a set of triples from E, switching between these perspectives depending on what is most convenient at a given moment.

2.2 Node Contents and Neighbourhoods

Let \mathcal{R} be the set of all *records*, *i.e.*, finite-domain partial functions $r: \mathcal{K} \to \mathcal{V}$. We write records as sets of pairs $\{(k_1, w_1), \ldots, (k_n, w_n)\}$ where k_1, \ldots, k_n are all different, meaning that k_i is mapped to w_i .

For a common graph $\mathcal{G} = (E, \rho)$ and node v in \mathcal{G} , by a slight abuse of notation we write $\rho(v)$ for the record $\{(k, w) \mid \rho(v, k) = w\}$ that collects all key-value pairs associated with node v in \mathcal{G} . We call $\rho(v)$ the *content* of node v in \mathcal{G} . This is how PG-Schema interprets common graphs: it views key-value pairs in $\rho(v)$ as *properties* of the node v, rather than independent, navigable objects in the graph.

SHACL and ShEx, on the other hand, view common graphs as sets of triples and make little distinction between keys and predicates. The following notion—when applied to a node—uniformly captures the local context of this node from that perspective: the content of the node and all edges incident with the node.

DEFINITION 2 (NEIGHBOURHOOD). Given a common graph \mathcal{G} and a node or value $v \in \mathcal{N} \cup \mathcal{V}$, the neighbourhood of v in \mathcal{G} is Neigh $_{\mathcal{G}}(v) = \{(u_1, p, u_2) \in \mathcal{G} \mid u_1 = v \text{ or } u_2 = v\}.$

When $v \in \mathcal{N}$, then $\operatorname{Neigh}_{\mathcal{G}}(v)$ is a star-shaped graph where only the central node has non-empty content. When $v \in \mathcal{V}$, then $\operatorname{Neigh}_{\mathcal{G}}(v)$ consists of all the nodes in \mathcal{G} that have some key with value v, which is a common graph with no edges and a restricted function ρ .

2.3 Value Types

We assume an enumerable set of *value types* \mathcal{T} . The reader should think of value types as integer, boolean, date, *etc.* Formally, for each value type $\mathbb{V} \in \mathcal{T}$, we assume that there is a set $[\![\mathbb{V}]\!] \subseteq \mathcal{V}$ of all values of that type and that each value $v \in \mathcal{V}$ belongs to some type, *i.e.*, there is at least one $\mathbb{V} \in \mathcal{T}$ such that $v \in [\![\mathbb{V}]\!]$. Finally, we assume that there is a type $any \in \mathcal{T}$ such that $[\![any]\!] = \mathcal{V}$.

2.4 Shapes and Schemas

We formulate all three schema languages using *shapes*, which are unary formulas describing the graph's structure around a *focus* node or a value. Shapes will be expressed in different formalisms, specific to the schema language; for each of these formalisms we will define when a focus node or value $v \in \mathcal{N} \cup \mathcal{V}$ satisfies shape φ in a common graph \mathcal{G} , written $\mathcal{G}, v \models \varphi$.

Inspired by ShEx shape maps, we abstract a schema S as a set of pairs (sel, φ) , where φ is a shape and sel is a selector. A selector is also a shape, but usually a very simple one, typically checking the presence of an incident edge with a given predicate, or a property with a given key. A graph G is valid w.r.t. S, in symbols $G \models S$, if

$$G, v \models sel$$
 implies $G, v \models \varphi$,

for all $v \in \mathcal{N} \cup \mathcal{V}$ and $(sel, \varphi) \in \mathcal{S}$. That is, for each focus node or value satisfying the selector, the graph around it looks as specified by the shape. We call schemas \mathcal{S} and \mathcal{S}' equivalent if $\mathcal{G} \models \mathcal{S}$ iff $\mathcal{G} \models \mathcal{S}'$, for all \mathcal{G} . In what follows, we may use $sel \Rightarrow \varphi$ to indicate a pair (sel, φ) from a schema \mathcal{S} .

Example 2. We next describe some constraints one may want to express in the domain of Example 1.

- (C1) We may want the values associated to certain keys to belong to concrete datatypes, like strings or Boolean values. In our example, we want to state that the value of the key *card* is always an integer.
- (C2) We may expect the existence of a value associated to a key, an outgoing edge, or even a complex path for a given source node. For our example, we require that all owners of an account have an email address defined.
- (C3) We may want to express database-like uniqueness constraints. For instance, we may wish to ensure that the email address of an account owner uniquely identifies them.
- (C4) We may want to ensure that all paths of a certain kind end in nodes with some desired properties. For example, if an account is privileged, then all users that have access to it should also be privileged.
- (C5) We may want to put an upper bound on the number of nodes reached from a given node by certain paths. For instance, every user may have access to at most 5 accounts.

3 SHACL on common graphs

We first treat SHACL, because it is conceptually the simplest of the three languages. It is essentially a logic—some call it a *description logic in disguise* [6]. Our abstraction is inspired by [24]. We focus on the standard, non-recursive SHACL, leaving recursive extensions [1, 5, 13, 38, 40] for the future. Some features of SHACL are incompatible with common graphs, and are therefore omitted (see Appendix B).

Table 1: Evaluation of a path expressions.

π	$\llbracket \pi \rrbracket^{\mathcal{G}} \subseteq (\mathcal{N} \cup \mathcal{V}) \times (\mathcal{N} \times \mathcal{V})$
id	$\{(v,v)\mid v\in\mathcal{N}\cup\mathcal{V}\}$
q	$\{(v,u)\mid (v,q,u)\in\mathcal{G}\}$
π^-	$\{(v,u)\mid (u,v)\in \llbracket\pi\rrbracket^{\mathcal{G}}\}$
$\pi \cdot \pi'$	$\{(v,u)\mid \exists v': (v,v')\in \llbracket\pi\rrbracket^{\mathcal{G}}\wedge (v',u)\in \llbracket\pi'\rrbracket^{\mathcal{G}}\}$
$\pi \cup \pi'$	$\llbracket\pi rbracket^{\mathcal{G}} \cup \llbracket\pi' rbracket^{\mathcal{G}}$
π^*	$\llbracket id \rrbracket^{\mathcal{G}} \cup \llbracket \pi \rrbracket^{\mathcal{G}} \cup \llbracket \pi \cdot \pi \rrbracket^{\mathcal{G}} \cup \dots$

Definition 3 (Path Expression). A path expression π is given by the following grammar:

$$\pi := \operatorname{id} \left[q \mid \pi^- \mid \pi \cdot \pi \mid \pi \cup \pi \mid \pi^* \right].$$

with $q \in \mathcal{P} \cup \mathcal{K}$ and id the identity relation (or empty word).

Definition 4 (SHACL Shape). A SHACL shape φ is given by the following grammar:

$$\varphi := \top \left| \operatorname{test}(c) \right| \operatorname{test}(\mathbb{V}) \left| \operatorname{closed}(Q) \right| \operatorname{eq}(\pi, p) \left| \operatorname{disj}(\pi, p) \right| \neg \varphi \left| \varphi \land \varphi \right| \varphi \lor \varphi \left| \exists^{\geq n} \pi. \varphi \right| \exists^{\leq n} \pi. \varphi$$

with $c \in \mathcal{V}$, $v \in \mathcal{T}$, $Q \subseteq_{fin} \mathcal{P} \cup \mathcal{K}$, $p \in \mathcal{P}$, and n a natural number. We may use $\exists \pi. \varphi$ as syntactic sugar for $\exists^{\geq 1} \pi. \varphi$.

DEFINITION 5 (SHACL SELECTOR). A SHACL selector sel is a SHACL shape of a restricted form, given by the following grammar:

$$sel := \exists q. \top | \exists q^-. \top | test(c)$$
.

with $q \in \mathcal{P} \cup \mathcal{K}$, and $c \in \mathcal{V}$.

Putting it together, a *SHACL Schema S* is a finite set of pairs (sel, φ) , where sel is a SHACL selector and φ is a SHACL shape.

To define the semantics of SHACL schemas, we first define in Table 1 the semantics of a SHACL path expression π on a graph $\mathcal G$ as a binary relation $\llbracket\pi\rrbracket^{\mathcal G}$ over $\mathcal N\cup\mathcal V$. The semantics of SHACL shapes is defined in Table 2, which specifies when a node or value v satisfies a SHACL shape φ w.r.t. a $\mathcal G$, written $\mathcal G, v \vDash \varphi$. Note that both $\llbracket\pi\rrbracket^{\mathcal G}$ and $\{v \in \mathcal N\cup\mathcal V \mid \mathcal G, v \vDash \varphi\}$ may be infinite: for example, $\llbracket \mathrm{id} \rrbracket^{\mathcal G}$ is the identity relation over the infinite set $\mathcal N\cup\mathcal V$.

The semantics of SHACL schemas then follows Section 2.4. Importantly, SHACL selectors always select a finite subset of $\mathcal{N} \cup \mathcal{V}$: the selected nodes or values come either from the selector itself, in the case of $\mathsf{test}(c)$, or from \mathcal{G} , in the remaining four cases. For example, $\exists p. \, \top$ selects those nodes of \mathcal{G} that have an outgoing p-edge in \mathcal{G} —it is grounded to \mathcal{G} in the second line of Table 1. In consequence, each pair (sel, φ) in a SHACL schema tests the inclusion of a finite set of nodes or values in a possibly infinite set.

Example 3. For better readability we write $\exists \pi$ instead of $\exists^{\geq 1}\pi$. \top (that is, we omit \top) and $\forall \pi$. φ instead of $\exists^{\leq 0}\pi$. $\neg \varphi$. Let us see how the constraints from Example 2 can be handled in SHACL. For (C1), we assume the value type $i\pi t$ with the obvious meaning. The

Table 2: Semantics of a SHACL shape φ .

φ	$\mathcal{G}, v \vDash \varphi \text{ if:}$
Т	trivially satisfied
test(c)	v = c
$test(\mathbb{v})$	$v \in \llbracket \mathbb{v} rbracket$
closed(Q)	$\forall p \in (\mathcal{P} \cup \mathcal{K}) \setminus Q : \text{not } \mathcal{G}, v \vDash \exists^{\geq 1} p. \top$
$eq(\pi, p)$	$\{u\mid (v,u)\in \llbracket\pi\rrbracket^{\mathcal{G}}\}=\{u\mid (v,u)\in \llbracket p\rrbracket^{\mathcal{G}}\}$
$\operatorname{disj}(\pi,p)$	$\{u \mid (v,u) \in \llbracket \pi \rrbracket^{\mathcal{G}}\} \cap \{u \mid (v,u) \in \llbracket p \rrbracket^{\mathcal{G}}\} = \emptyset$
$\neg \varphi$	$\mathrm{not}\ \mathcal{G},v\vDash\varphi$
$\varphi \wedge \varphi'$	$\mathcal{G},v \vDash arphi$ and $\mathcal{G},v \vDash arphi'$
$\varphi \lor \varphi'$	$\mathcal{G}, v \vDash \varphi \text{ or } \mathcal{G}, v \vDash \varphi'$
$\exists^{\geq n}\pi.\varphi$	$\#\{u\mid (v,u)\in \llbracket\pi\rrbracket^{\mathcal{G}}\wedge\mathcal{G},u\vDash\varphi\}\geq n$
$\exists^{\leq n}\pi.\varphi$	$\#\{u\mid (v,u)\in \llbracket\pi\rrbracket^{\mathcal{G}}\wedge\mathcal{G},u\vDash\varphi\}\leq n$

following SHACL constraints express the constraints (C1-C5):

$$\exists card^- \Rightarrow test(int)$$
 (C1)

$$\exists ownsAccount \Rightarrow \exists email$$
 (C2)

$$\exists email^- \Rightarrow \exists^{\leq 1} email^-$$
 (C3)

$$\exists card \Rightarrow (\exists privileged. \neg test(true)) \lor$$

$$\forall hasAcccess^-$$
. ($\exists privileged.test(true)$) (C4)

$$\exists email \Rightarrow \exists^{\leq 5} \text{hasAcccess.}$$
 (C5)

Concerning constraint (C3), notice that by using inverse *email* edges, the constraint indeed states that the email addresses uniquely identify users.

The constructs eq (π,p) and disj (π,p) are unique to SHACL. Let us see them in use.

Example 4. Using $eq(\pi, p)$, we can say, for instance, that an owner of an account also has access to it:

 \exists ownsAccount \Rightarrow eq(hasAcccess \cup ownsAccount, hasAcccess).

Note how we use eq and \cup to express that the existence of one path (ownsAccount) implies the existence of another path (hasAcccess) with the same endpoints.

A key feature in SHACL that is not available in ShEx is the ability to use regular expressions to talk about complex paths. This provides a limited, still non-trivial, form of recursive navigation in the graph, even though the standard SHACL does not support recursive constraints (in contrast to standard ShEx).

Example 5. Suppose that in Figure 1, we impose that for every node with a *privileged* key, either its value is *false* or, along inverse invited edges there is a unique, privileged "ancestor", which has no further inverse invited edges. This is expressible as follows:

$$\exists privileged \Rightarrow \exists privileged. test(false) \lor$$

 $\exists^{\leq 1} invited^{-*}. (\exists privileged. test(true) \land \exists^{\leq 0} invited^{-}).$

4 ShEx on common graphs

While SHACL is conceptually the simplest of the three languages, ShEx lies at the opposite end of the spectrum. It is an intricate,

nested combination of a simple logic for shapes and a powerful formalism (triple expressions) for generating the allowed neighbourhoods. In this work we focus on non-recursive ShEx, where shapes and triple expressions can be nested multiple times, but cannot be recursive. This allows us to simplify the abstraction without compromising our primary goal of understanding the common features, as neither PG-Schema nor standard SHACL support such a general recursion mechanism. The abstraction of ShEx over common graphs is based on the treatment of ShEx on RDF triples [8]. Deviations from standard ShEx are discussed in Appendix C.

Definition 6 (shapes and triple expressions). ShEx shapes φ and closed triple expressions e are defined by the grammar

$$\varphi := \operatorname{test}(c) \mid \operatorname{test}(\mathbb{V}) \mid \left\{ e \, ; op_{-} \right\} \mid \left\{ e \, ; op_{\pm} \right\} \mid \varphi \wedge \varphi \mid \varphi \vee \varphi \mid \neg \varphi .$$

$$e := \varepsilon \mid q.\varphi \mid q^{-}.\varphi \mid e \, ; e \mid e \mid e \mid e^{*} .$$

$$op_{-} := (\neg R^{-})^{*} .$$

$$op_{+} := (\neg R^{-})^{*} : (\neg Q)^{*} .$$

where $c \in \mathcal{V}$, $v \in \mathcal{T}$, $q \in \mathcal{P} \cup \mathcal{K}$, and $R, Q \subseteq_{fin} \mathcal{P} \cup \mathcal{K}$. We refer to expressions derived from e; op_{\perp} and e; op_{\pm} as half-open and open triple expressions, respectively.

The notion of satisfaction for ShEx shapes and the semantics of triple expressions are defined by mutual recursion in Table 3 and Table 4. Triple expressions are used to specify neighbourhoods of nodes and values. They require to consider incoming and outgoing edges separately. For this purpose we decorate incoming edges with $\bar{}$. Formally, we introduce a fresh predicate p^- for each $p \in \mathcal{P}$ and a fresh key k^- for each $k \in \mathcal{K}$. We let $\mathcal{P}^- = \{p^- \mid p \in \mathcal{P}\}$, $\mathcal{K}^- = \{k^- \mid k \in \mathcal{K}\}$, $\mathcal{E}^- = \mathcal{N} \times \mathcal{P}^- \times \mathcal{N} \cup \mathcal{V} \times \mathcal{K}^- \times \mathcal{N}$, and define Neigh $_{\mathcal{G}}^+(v) \subseteq \mathcal{E} \cup \mathcal{E}^-$ as

$$\{(v, p, v') \mid (v, p, v') \in \mathcal{G}\} \cup \{(v, p^-, v') \mid (v', p, v) \in \mathcal{G}\}.$$

Compared to Neigh $_{\mathcal{G}}(v)$, apart from flipping the incoming edges and marking them with $\overline{}$, we also represent each loop (v,p,v) twice: once as an outgoing edge (v,p,v) and once as an incoming edge (v,p^-,v) . In Table 4, we treat $\neg Q$ and $\neg R^-$ as triple expressions. So, the rule for e^* gives semantics to $(\neg Q)^*$ and $(\neg R^-)^*$, and the rule for e_1 ; e_2 gives semantics to open and half-open triple expressions. In Table 3, f is an open or half-open triple expression.

Closed triple expressions e define neighbourhoods that use only a finite number of predicates and keys (also called closed in ShEx terminology) and cannot be directly used in shape expressions. Half-open triple expressions e; $(\neg R^-)^*$ allow any incoming triples whose predicate or key is not in R. Open triple expressions e; $(\neg R^-)^*$; $(\neg Q)^*$ additionally allow any outgoing triples whose predicate or key is not in Q. Let $\top = \varepsilon$; $(\neg Q^-)^*$; $(\neg Q)^*$. Then \top describes all possible neighbourhoods, and $\{\top\}$ is satisfied in every node and in every value of every graph.

Example 6. The ShEx shape $\{p.\varphi_1; p.\varphi_2; \top\}$ specifies nodes with at least two different *p*-successors, one satisfying φ_1 and one satisfying φ_2 . Note that this is different from SHACL shape $\exists p.\varphi_1 \land \exists p.\varphi_2$ which says that the node has a *p*-successor satisfying φ_1 and a *p*-successor satisfying φ_2 , but they might not be different.

Table 3: Satisfaction of ShEx shapes.

φ	$G, v \vDash \varphi \text{ for } v \in \mathcal{N} \cup \mathcal{V}$
test(c)	v = c
$test(\mathbb{v})$	$v \in \llbracket \mathbb{v} rbracket$
$\{f\}$	$Neigh^\pm_{\mathcal{G}}(v) \in \llbracket f rbrace^{\mathcal{G}}_v$
$\varphi_1 \wedge \varphi_2$	$\mathcal{G}, v \vDash \varphi_1 \text{ and } \mathcal{G}, v \vDash \varphi_2$
$\varphi_1 \vee \varphi_2$	$\mathcal{G}, v \vDash \varphi_1 \text{ or } \mathcal{G}, v \vDash \varphi_2$
$\neg \varphi$	$\mathrm{not}\ \mathcal{G},v\vDash\varphi$

Table 4: Semantics of triple expressions.

```
\begin{array}{ll} e & \llbracket e \rrbracket_v^{\mathcal{G}} \subseteq 2^{\mathcal{E} \cup \mathcal{E}^-} \\ \\ \varepsilon & \{\emptyset\} \\ q.\varphi & \{\{(v,q,v')\} \subseteq \mathcal{E} \mid \mathcal{G},v' \vDash \varphi\} \\ q^-.\varphi & \{\{(v,q^-,v')\} \subseteq \mathcal{E}^- \mid \mathcal{G},v' \vDash \varphi\} \\ e_1;e_2 & \left\{T_1 \cup T_2 \mid T_1 \in \llbracket e_1 \rrbracket_v^{\mathcal{G}}, \ T_2 \in \llbracket e_2 \rrbracket_v^{\mathcal{G}}, \ T_1 \cap T_2 = \emptyset \right\} \\ e_1|e_2 & \llbracket e_1 \rrbracket_v^{\mathcal{G}} \cup \llbracket e_2 \rrbracket_v^{\mathcal{G}} \\ \\ e^* & \{\emptyset\} \cup \bigcup_{n=1}^{\infty} \left\{T_1 \cup \cdots \cup T_n \mid T_1, \ldots, T_n \in \llbracket e \rrbracket_v^{\mathcal{G}} \text{ and } T_i \cap T_j = \emptyset \text{ for all } i \neq j \right\} \\ \neg \mathcal{Q} & \{\{(v,q,v')\} \subseteq \mathcal{E} \mid q \notin \mathcal{Q}\} \\ \neg \mathcal{R}^- & \{\{(v,q^-,v')\} \subseteq \mathcal{E}^- \mid q \notin \mathcal{R}\} \end{array}
```

Example 7. Assume that integers and strings are represented by imt, $str \in \mathcal{T}$. The ShEx shape

$$\left\{ \mathit{email}.\mathsf{test}(\mathtt{str}) \ ; (\mathit{card}.\mathsf{test}(\mathtt{int}) \ | \ \varepsilon) \ ; (\neg \emptyset^-)^* \right\}$$

specifies nodes with an *email* property with a string value, an optional *card* property with an integer value, arbitrary incoming edges, and no other properties or outgoing edges. To allow additional properties and outgoing edges, we replace $(\neg \emptyset^-)^*$ with \top . The modified shape can be rewritten using \land as

$$\{email.test(str) ; \top\} \land \{(card.test(int) \mid \varepsilon) ; \top\}$$

but the original shape cannot be rewritten in a similar way.

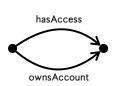
Definition 7 (Shex Selectors). A Shex selector is a Shex shape of a restricted form, defined by the grammar

$$sel := \mathsf{test}(c) \mid \{q.\mathsf{test}(c); \top\} \mid \{q. \{\top\}; \top\} \mid \{q^{-}, \{\top\}; \top\}$$

$$where \ q \in \mathcal{P} \cup \mathcal{K} \ and \ c \in \mathcal{V}.$$

Following Section 2.4, a *ShEx schema S* is a set of pairs of the form (sel, φ) where φ is a ShEx shape and sel is a ShEx selector.

In what follows, for a positive integer n, we write e^n for e;...; e where e is repeated n times, $e^{\leq n}$ for e | e^1 | ... | e^n , and $e^{\geq n}$ for e^n ; e^* . For a closed triple expression e, we let $\{e\}^\circ = \{e : (\neg R^-)^* : (\neg Q)^*\}$ where Q is the set of predicates and keys that appear directly in e (as opposed to appearing in φ for a sub-expression $q.\varphi$ of e) and R is the set of predicates and keys whose inversions appear directly in e. For instance, if e = p. $\{q. \{\top\}; p^-, \{\top\}\}$, then $Q = \{p\}$ and $R = \emptyset$.



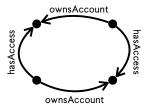


Figure 2: Two graphs indistinguishable by ShEx

Example 8. Let us now see how the concrete constraints from Example 2 can be handled in ShEx.

$$\{card^{-}, \{\top\}; \top\} \Rightarrow test(int)$$
 (C1)

$$\{\text{ownsAccount.} \{\top\}; \top\} \Rightarrow \{\text{email.} \{\top\}; \top\}$$
 (C2)

$$\{email^{-}, \{\top\}; \top\} \Rightarrow \{(email^{-}, \{\top\})^{\leq 1}\}^{\circ}$$
 (C3)

 $\{card. \{\top\}; \top\} \Rightarrow \{privileged. \neg test(true)\}^{\circ} \lor$

$$\{(hasAcccess^{-}, \{privileged.test(true)\}^{\circ})^{*}\}^{\circ}$$
 (C4)

$$\{email. \{\top\}; \top\} \Rightarrow \{(hasAcccess. \{\top\})^{\leq 5}\}^{\circ}$$
 (C5)

We next show a more complex example, which illustrates the power of ShEx that is not readily available in SHACL or PG-Schema.

Example 9. Suppose that we want to express the following constraint on each user who owns an account: the number of accounts to which the user has access is greater or equal to the number of accounts that the user owns. We can do this in ShEx as follows:

{ownsAccount.
$$\{\top\}; \top\} \Rightarrow$$

{(hasAcccess. $\{\top\}$)*;(ownsAccount. $\{\top\}$; hasAcccess. $\{\top\}$)*}°

Similarly to the above (yet more abstractly) consider the following requirement: for the node c, the number of outgoing p-edges is equal to the number of outgoing q-edges. This can be expressed in ShEx using $test(c) \Rightarrow \{(p, \{\top\}; q, \{\top\})^*\}^\circ$ but cannot be expressed in SHACL (see Appendix C.5.1)

Finally, let us see why ShEx and SHACL count differently.

Example 10. The following SHACL schema ensures that from every node with an outgoing hasAcccess-edge, exactly two nodes are accessible via a hasAcccess-edge or an ownsAccount-edge:

$$\exists hasAcccess \Rightarrow \exists^{=2}(hasAcccess \cup ownsAccount). \top$$

Here $\exists^{=n}\pi.\phi$ is a shorthand for $\exists^{\leq n}\pi.\phi \land \exists^{\geq n}\pi.\phi$. For instance, in Figure 2, the graph on the right is valid, whereas the one on the left is not. The same constraint cannot be expressed in ShEx because ShEx cannot distinguish these two graphs (see Appendix C.5.2). The reason is that ShEx triple expressions count triples adjacent to a node, whereas SHACL and PG-Schema count nodes on the opposite end of such triples. This makes counting edges simpler in ShEx: the ShEx shape $\{(p, \{\top\} \mid q, \{\top\})^2; (\neg \emptyset^-)^*\}$ allows exactly two outgoing edges labelled p or q. In SHACL this is written as $(\exists^{=2}p.\top \land \exists^{=0}q.\top) \lor (\exists^{=2}q.\top \land \exists^{=0}p.\top) \lor (\exists^{=1}p.\top \land \exists^{=1}q.\top)$.

Table 5: Semantics of content types.

C	$[\![\mathbb{C}]\!]\subseteq\mathcal{R}$
[T]	$\mathcal R$
[[{}]]	$\{\mathbf{r}_{\emptyset}\}$
$[\![\{k:\mathbb{v}\}]\!]$	$\{\{(k,w)\} \mid w \in \llbracket \mathbb{V} \rrbracket \}$
$[\![\hspace{.1cm} \mathbb{c}_1 \And \mathbb{c}_2 \hspace{.1cm}]\!]$	$\{(r_1 \cup r_2) \in \mathcal{R} \mid r_1 \in \llbracket \mathbb{c}_1 \rrbracket \land r_2 \in \llbracket \mathbb{c}_2 \rrbracket \}$
$[\![\mathbb{c}_1\mid\mathbb{c}_2]\!]$	$\llbracket \mathbb{C}_1 \rrbracket \cup \llbracket \mathbb{C}_2 \rrbracket$

5 Shape-based PG-Schema

Shape-based PG-Schema is a non-recursive combination of a logic and two generative formalisms. It uses path expressions to specify paths (as in SHACL), and content types to specify node contents. Both path expressions and content types are then used in formulas defining shapes. Content types in PG-Schema play a role similar to triple expressions in ShEx, but they are only used for properties. Because all properties of a node must have different keys, they are much simpler than triple expressions (in fact, they can be translated into a fragment of SHACL). Unlike for SHACL and ShEx, the abstraction of shape-based PG-Schema departs significantly from the original design. Original PG-Schema uses queries written in an external query language, which is left unspecified aside from some basic assumptions about the expressive power. Here we use a specific query language (PG-path expressions). Importantly, up to the choice of the query language, the abstraction we present here faithfully captures the expressive power of the original PG-Schema. A detailed comparison can be found in Appendix D.

Definition 8 (Content type). A content type is an expression ${\mathbb C}$ of the form defined by the grammar

$$\mathbb{C} := \top \mid \{\} \mid \{k : \mathbb{V}\} \mid \mathbb{C} \& \mathbb{C} \mid \mathbb{C} \mid \mathbb{C}$$

where $k \in \mathcal{K}$ and $v \in \mathcal{T}$.

Recall that \mathcal{R} is the set of all records (finite-domain partial functions $r: \mathcal{K} \rightharpoonup \mathcal{V}$). We write \mathbf{r}_{\emptyset} for the empty record. The semantics of content types is defined in Table 5. Note that $\llbracket \mathbb{C} \rrbracket$ is independent from \mathcal{G} and can be infinite.

Example 11. We assume integers and strings are represented via $imt, str \in \mathcal{T}$. Suppose we want to create a content type for nodes that have a string value for the *email* key and *optionally* have an integer value for the *card* key. No other key-value pairs are allowed. We should then use $\{email : str\} \& (\{card : imt\} \mid \{\})$.

Definition 9 (PG-path expressions). A PG-path expression is an expression π of the form defined by the grammar

$$\pi := \bar{\pi} \mid \bar{\pi} \cdot k \mid k^- \cdot \bar{\pi} \mid k^- \cdot \bar{\pi} \cdot k' .$$

$$\bar{\pi} := [k = c] \mid \neg [k = c] \mid \oplus [\neg \oplus [p] \mid \neg P \mid \bar{\pi}^- \mid \bar{\pi} \cdot \bar{\pi} \mid \bar{\pi} \cup \bar{\pi} \mid \bar{\pi}^* .$$

where $k, k' \in \mathcal{K}$, $c \in \mathcal{V}$, \mathbb{C} is a content type, $p \in \mathcal{P}$, and $P \subseteq_{fin} \mathcal{P}$. We use k, k^- , and $k^- \cdot k'$ as short-hands for PG-path expressions $\top \cdot k$, $k^- \cdot \top$, and $k^- \cdot \top \cdot k'$, respectively.

Unlike in SHACL, PG-path expressions cannot navigate freely through values. In the property graph world, this would correspond

Table 6: Semantics of PG-path expressions.

π	$\llbracket \pi \rrbracket^{\mathcal{G}} \subseteq (\mathcal{N} \cup \mathcal{V}) \times (\mathcal{N} \cup \mathcal{V}) \text{ for } \mathcal{G} = (E, \rho)$
[k = c]	$\{(u,u) \mid u \in Nodes(\mathcal{G}) \land (k,c) \in \rho(u)\}$
$\neg[k=c]$	$\{(u,u) \mid u \in Nodes(\mathcal{G}) \land (k,c) \notin \rho(u)\}$
\mathbb{C}	$\{(u,u) \mid u \in Nodes(\mathcal{G}) \land \rho(u) \in \llbracket \mathbb{c} \rrbracket \}$
$\neg \mathbb{C}$	$\{(u,u) \mid u \in Nodes(\mathcal{G}) \land \rho(u) \notin \llbracket \mathbb{C} \rrbracket \}$
k	$\{(u,w) \mid \rho(u,k) = w\}$
p	$\{(u,v) \mid (u,p,v) \in E\}$
$\neg P$	$\{(u,v)\mid \exists p: (u,p,v)\in E\land p\notin P\}$
π^-	$\{(u,v)\mid (v,u)\in \llbracket\pi rbracket^{\mathcal{G}}\}$
$\pi \cdot \pi'$	$\{(u,v) \mid \exists w : (u,w) \in \llbracket \pi \rrbracket^{\mathcal{G}} \land (w,v) \in \llbracket \pi' \rrbracket^{\mathcal{G}} \}$
$\pi \cup \pi'$	$\llbracket\pi rbracket^{\mathcal{G}} \cup \llbracket\pi' rbracket^{\mathcal{G}}$
π^*	$\{(u,u)\mid u\inNodes(\mathcal{G})\}\cup \llbracket\pi\rrbracket^{\mathcal{G}}\cup \llbracket\pi\cdot\pi\rrbracket^{\mathcal{G}}\cup\ldots$

Table 7: Satisfaction of PG-shapes

φ	$\mathcal{G}, v \vDash \varphi \text{ for } v \in \mathcal{N} \cup \mathcal{V}$
$\exists^{\leq n} \pi$	$\#\left\{v'\mid(v,v')\in\llbracket\pi bracket^{\mathcal{G}}\right\}\leq n$
$\exists^{\geq n} \ \pi$	$\#\left\{v'\mid (v,v')\in \llbracket\pi\rrbracket^{\mathcal{G}}\right\}\geq n$
$\varphi_1 \wedge \varphi_2$	$\mathcal{G}, v \vDash \varphi_1 \text{ and } \mathcal{G}, v \vDash \varphi_2$

to a join, which is a costly operation. Indeed, existing query languages for property graphs do not allow joins under *. However, PG-path expressions can start in a value and finish in a value. This leads to *node-to-node*, *node-to-value*, *value-to-node*, and *value-to-value* PG-path expressions, reflected in the four cases in the first rule of the grammar.

The semantics of PG-path expression π for graph \mathcal{G} is a binary relation over Nodes(\mathcal{G}) \cup Values(\mathcal{G}), defined in Table 6. In the table, k is treated as any other subexpressions, eventhough it can only be used at the end of a PG-path expression, or in the beginning as k^- . Notice that $\neg \mathbb{C}$ matches nodes whose content is not of type \mathbb{C} , $\neg P$ matches edges with a label that is not in P (in particular, $\neg \emptyset$ matches all edges). Also, $\llbracket \pi \rrbracket^{\mathcal{G}}$ is always a subset of $\mathcal{N} \times \mathcal{N}$, $\mathcal{N} \times \mathcal{V}$, $\mathcal{V} \times \mathcal{N}$, or $\mathcal{V} \times \mathcal{V}$, corresponding to the four kinds of PG-path expressions discussed above.

Definition 10 (PG-Shapes). A PG-Shape is an expression φ defined by the following grammar:

$$\varphi ::= \exists^{\leq n} \, \pi \, \big| \, \exists^{\geq n} \, \pi \, \big| \, \varphi \wedge \varphi \, .$$

where π is a PG-path expression. We use \exists and \nexists as short-hands for $\exists^{\geq 1}$ and $\exists^{\leq 0}$.

The semantics of PG-shapes is defined in Table 7. We say $v \in \mathcal{N} \cup \mathcal{V}$ satisfies a PG-shape φ in a graph \mathcal{G} if $\mathcal{G}, v \models \varphi$. Every PG-shape is satisfied by nodes only or by values only.

Definition 11 (PG-Selectors). A PG-selector is a PG-shape of the form $\exists \pi$.

A PG-Schema S is a finite set of pairs (sel, φ) where sel is a PG-selector and φ is a PG-shape. The semantics of PG-Schemas is defined just like in Section 2.4.

Example 12. The constraints (C1-C5) from Example 2 can be handled in PG-Schema as follows:

$$\exists card \Rightarrow \exists (\{card : int\} \& \top) \tag{C1}$$

$$\exists ownsAccount \Rightarrow \exists email$$
 (C2)

$$\exists email^- \Rightarrow \exists^{\leq 1} email^-$$
 (C3)

$$\exists (\{card : any\} \& \top) \cdot \{privileged : true\} \Rightarrow$$

$$\nexists hasAcccess^- \cdot \neg \{privileged : true\}$$
 (C4)

$$\exists email \Rightarrow \exists^{\leq 5} \text{ hasAcccess}$$
 (C5)

Notice that in rule (C1), we indeed need $\exists card$, rather than $\exists card^-$, because there is no PG-Shape to state that the selected value is of type int, and so we formulate C1 as a statement about nodes.

A characteristic feature of PG-Schema, revealing its database provenience, is that it can close the whole graph by imposing restrictions on all nodes.

Example 13. Given a common graph such as the one in Figure 1, we might want to express that each node has a key privileged with a boolean value and either a key card with an integer value or a key email with a string value, and no other keys are allowed. In PG-Schema this can be expressed as follows:

$$\exists \top \Rightarrow \exists \{privileged : bool\} \& (\{card : int\} \mid \{email : str\}).$$

We can also forbid any predicates except those mentioned in the running example:

 $\exists \top \Rightarrow \nexists \neg \{\text{ownsAccount}, \text{hasAcccess}, \text{invited}\}$.

6 Common Graph Schema Language

We now present the Common Graph Schema Language (CoGSL), which combines the core functionalities shared by SHACL, ShEx, and PG-Schema (over common graphs).

Let us begin by examining the restrictions that need to be imposed. We shall refer to shapes and selectors used in CoGSL as *common shapes* and *common selectors*. Common shapes cannot be closed under disjunction and negation, because PG-Schema shapes are purely conjunctive. For the same reason common shapes cannot be nested. Kleene star * cannot be allowed in path expressions because we consider ShEx without recursion. Supporting path expressions traversing more than one edge under counting quantifiers is impossible as this is not expressible in ShEx. Supporting disjunctions of labels of the form $p_1 \cup p_2$ is also impossible, due to a mismatch in the approach to counting: while SHACL and PG-Schema count nodes and values, ShEx counts triples, as illustrated in Example 10.

Closed content types and $\neg P$ cannot be used freely, because neither SHACL nor ShEx are capable of closing only properties or only predicate edges: both must be closed at the same time.

Finally, selectors are restricted because SHACL and ShEx do not support T as a selector; that is, one cannot say that each node (or value) in the graph satisfies a given shape. This means that SHACL and ShEx schemas always allow a disconnected part of the graph that uses only predicates and keys not mentioned in the schema, whereas PG-Schema can disallow it (see Example 13).

Putting these restrictions together we obtain the Common Graph Schema Language. We define it below as a fragment of PG-Schema. Definition 12 (common shape). A common shape φ is an expression given by the grammar

$$\begin{split} \varphi &\coloneqq \exists \, \pi \; \middle| \; \exists^{\leq n} \, \pi_1 \; \middle| \; \exists^{\geq n} \, \pi_1 \; \middle| \; \exists \, \mathbb{C} \, \wedge \not\exists \, \neg P \; \middle| \; \varphi \, \wedge \varphi \; . \\ & \mathbb{C} &\coloneqq \{\} \; \middle| \; \{k : \mathbb{V}\} \; \middle| \; \mathbb{C} \, \& \, \mathbb{C} \; \middle| \; \mathbb{C} \; \middle| \; \mathbb{C} \; . \\ & \pi_0 &\coloneqq [k = c] \; \middle| \, \neg [k = c] \; \middle| \; \mathbb{C} \, \& \, \top \; \middle| \, \neg (\mathbb{C} \, \& \, \top) \; \middle| \; \pi_0 \cdot \pi_0 \; . \\ & \pi_1 &\coloneqq \pi_0 \cdot p \cdot \pi_0 \; \middle| \; \pi_0 \cdot p^- \cdot \pi_0 \; \middle| \; \pi_0 \cdot k \; \middle| \; k^- \cdot \pi_0 \; . \\ & \bar{\pi} &\coloneqq \pi_0 \; \middle| \; p \; \middle| \; \bar{\pi}^- \; \middle| \; \bar{\pi} \cdot \bar{\pi} \; \middle| \; \bar{\pi} \cup \bar{\pi} \; . \\ & \pi &\coloneqq \bar{\pi} \; \middle| \; \bar{\pi} \cdot k \; \middle| \; k^- \cdot \bar{\pi} \; \middle| \; k^- \cdot \bar{\pi} \cdot k' \; . \end{split}$$

where $n \in \mathbb{N}$, $P \subseteq_{fin} \mathcal{P}$, $k, k' \in \mathcal{K}$, $c \in \mathcal{V}$, and $p \in \mathcal{P}$.

That is, \mathbb{C} is a content type that does not use \top (a *closed* content type), π_0 is a PG-path expression that always stays in the same node (a *filter*), π_1 is a PG-path expression that traverses a single edge or property (forward or backwards), and π is a PG-path expression that uses neither * nor $\neg P$. Moreover, π_0 , π_1 , and π can only use *open* content types; that is, content types of the form $\mathbb{C} \& \top$. The use of $\neg P$ is limited to closing the neighbourhood of a node (this is the only way PG-Schema can do it).

Definition 13 (common selector). A common selector is a common shape of one of the following forms

$$\exists k, \exists p \cdot \pi, \exists p^- \cdot \pi, \exists [k = c] \cdot \pi, \exists (\{k : w\} \& \top) \cdot \pi, \exists k^- \cdot \pi,$$
 where $k \in \mathcal{K}, p \in \mathcal{P}, c \in \mathcal{V}, w \in \mathcal{T}$ and $\pi = \bar{n}$ or $\pi = \bar{n} \cdot k'$ for some PG-path expression $\bar{\pi}$ generated by the grammar in Definition 12 and some $k' \in \mathcal{K}$.

That is, a common selector is a common shape of the form $\exists \pi$ such that the PG-path expression π requires the focus node or value to occur in a triple with a specified predicate or key.

A *common schema* is a finite set of pairs (sel, φ) where sel is a common selector and φ is a common shape. The semantics is inherited from PG-Schema.

We note that we showed that the constraints (C1)-(C5) from our running example can be expressed in all three formalisms. Specifically, the PG-Schema representation from Example 12 is also a common schema.

Proposition 1. For every common schema there exist equivalent SHACL and ShEx schemas.

The translation is relatively straightforward (see Appendix E). The two main observations are that star-free PG-path expressions can be simulated by nested SHACL and ShEx shapes, and that closure of SHACL and ShEx shapes under Boolean connectives allows encoding complex selectors in the shape (as the antecedent of an implication). We illustrate the latter in Example 14.

Example 14 (Complex paths in selectors). We want to express that all users who have invited a user who has invited someone (so there is a path following two invited edges) must have a key *email* of type str. In PG-schema we express this as:

$$\exists invited \cdot invited \Rightarrow \{email : str\} \& \top$$

At first glance, it seems unclear how to express this in the other formalisms, since they do not permit paths in the selector. However, we can see that paths in selectors can be encoded into the shape: In SHACL, using the same example, we do this by

 $\exists invited \Rightarrow \neg(\exists invited \cdot invited) \lor \exists email.test(str)$

And in ShEx for this example would be:

$$\{\text{invited.} \{\top\}; \top\} \Rightarrow \neg \varphi_2 \lor \{\text{email.test}(\mathtt{str})\}^{\circ}$$

where $\varphi_2 = \{ (\text{invited}.\varphi_1)^{\geq 1} \}^{\circ} \text{ and } \varphi_1 = \{ \text{invited}. \{\top\}^{\geq 1} \}^{\circ}. \text{ That is, } \varphi_1 \text{ is satisfied by nodes that have an outgoing path invited, and } \varphi_2 \text{ by nodes that have an outgoing path invited} \cdot \text{invited}. For paths of unbounded length, it is not apparent how such a translation would proceed for ShEx schemas in the absence of recursion.}$

7 Related Work

SHACL literature. The authoritative source for SHACL is the W3C recommendation [27]. Further literature on SHACL following its standardisation can be roughly divided into two groups. The first group studies the formal properties and expressiveness of the non-recursive fragment [7]. Notable examples in this category are: the work by Delva et al. on data provenance [16], the work of Pareti et al. on satisfiability and (shape) containment [41], and the work of Leinberger et al. connecting the containment problem to description logics [34]. The second group of papers is concerned with proposing a suitable semantics for recursive SHACL [1, 5, 12, 13] or studying the complexity of certain problems for recursive SHACL under a chosen semantics [40]. First reports on practical applications and use-cases for SHACL include the study of expressivity of property constraints, as well as mining and extracting constraints in the context of large knowledge graphs such as Wikidata and DBpedia [18, 45]. Finally, the underlying ideas of SHACL where transposed to the setting of Property Graphs in a formalism called ProGS [48].

ShEx literature. ShEx was initially proposed in 2014 as a concise and human-readable language to describe, validate, and transform RDF data [44]. Its formal semantics was formally defined in [50]. The semantics of ShEx schemas combining recursion and negation was later presented in [8]. The current semantic specification of the ShEx language has been published as a W3C Community group report [43] and a new language version is currently being defined as part of the IEEE Working group on Shape Expressions¹. As for practical applications, ShEx has been applied as a descriptive schema language through the Wikidata Schemas project². Additional work went into extending ShEx to handle graph models that go beyond RDF, like WShEx to validate Wikibase graphs [28], ShEx-Star to handle RDF-Star and PShEx to handle property graphs [29]. While these works extend ShEx to (different types of) property graphs, they do not provide a common graph data model that allows comparing schema languages, as we do.

PG-Schema literature. PG-Schema, as introduced in [2], builds upon an earlier proposal of PG-Keys [3] to enhance schema support for property graphs, in the light of limited schema support in existing systems and the current version of the GQL standard [23]. It is currently being used in the GQL standardization process as a basis for a standard for property graph schemas.

¹https://shex.io/shex-next/

²https://www.wikidata.org/wiki/Wikidata:WikiProject_Schemas

Comparing RDF schema formalisms. In Chapter 7 of [32], the authors compare common features and differences between ShEx and SHACL and [30] presents a simplified language called S, which captures the essence of ShEx and SHACL. Tomaszuk [51] analyzes advances in RDF validation, highlighting key requirements for validation languages and comparing the strengths and weaknesses of various approaches.

Interoperability between schema graph formalisms. Interoperability between schema graph formalisms like RDF and Property Graphs remains challenging due to differences in structure and semantics. RDF focuses on triple-based modeling with formal semantics, while Property Graphs allow flexible annotation of relationships with properties. RDF-star [20] and RDF 1.2 [25] extend RDF 1.1 by enabling statements about triples, aligning more closely with LPG: for instance, RDF-star allows triples to function as subjects or objects, similar to how LPG edges carry properties.

By adopting named graphs [11], already RDF 1.1 provided a mechanism for making statements about (sub-)graphs. Likewise, different reification mechanisms have been proposed in the literature for RDF in order to "embed" meta-statements about triples (and graphs) in "vanilla" RDF graphs, ranging from the relatively verbose original W3C reification vocabulary as part of the original RDF specification, to more subtle approaches such as singleton property reification [36], which is close to the unique identifiers used for edges in most LPG models. Custom reification models are used, for instance, in Wikidata, to map Wikibase's property graph schema to RDF, cf. e.g. [18, 21]. There is also work on schema-independent and schema-dependent methods for transforming RDF into Property Graphs, providing formal foundations for preserving information and semantics [4]. All these approaches, in principle, facilitate general or specific mappings between RDF and LPGs, which is what the present paper tries to avoid by focusing on a common submodel.

There have been several prior proposals for uniying graph data models, rather then providing mappings between them. The One-Graph initiative [33] aims to bridge the different graph data models by promoting a unified graph data model for seamless interaction. Similarly, MilleniumDB's Domain Graph model [52] aims at covering RDF, RDF-star, and property graphs. These works seek a common *supermodel*, aiming to support a both RDF and LPGs via more general solutions. In contrast, we aim at understanding the existing schema languages by studying them over a common submodel of RDF and LPGs.

Schemas for tree-structured data. The principle of defining (parts of) schemas as a set of pairs (sel, φ) is also used in schema languages for XML. A DTD [10] is essentially such a set of pairs in which sel selects nodes with a certain label, and φ describes the structure of their children. In XML Schema, the principle was used for defining key constraints (using selectors and fields) [19, Section 3.11.1]. The equally expressive language BonXai [35] is based on writing the entire schema using such rules. Schematron [22] is another XML schema language that differs from grammar-based languages by defining patterns of assertions using XPath expressions [17]. It excels in specifying constraints across different branches of a document tree, where traditional schema paradigms often fall short. Schematron's rule-based structure, composed of phases, patterns, rules, and assertions, allows for the validation of documents.

RDF validation. Last, but not least, it should be noted that the requirement for (constraining) schema languages-besides ontology languages such as OWL and RDF Schema-in the Semantic Web community is much older than the more recent additions of SHACL and ShEx. Earlier proposals in a similar direction include efforts to add constraint readings of Description Logic axioms to OWL, such as OWL Flight [15] or OWL IC [49]. Another approach is Resource Shapes (ReSh) [46], a vocabulary for specifying RDF shapes. The authors of ReSh recognize that RDF terms originate from various vocabularies, and the ReSh shape defines the integrity constraints that RDF graphs are required to satisfy. Similarly, Description Set Profiles (DSP) [37] and SPAROL Inferencing Notation (SPIN) [26] are notable alternatives. While SHACL, ShEx, and ReSh share declarative, high-level descriptions of RDF graph content, DSP and SPIN offer additional mechanisms for validating and constraining RDF data, each with its own strengths and applications.

Implementations. Dozens of tools support graph data validation, including ShEx and SHACL. A comprehensive collaborative list of resources is available at: https://github.com/w3c-cg/awesomesemantic-shapes.

8 Conclusions

We provided a formal and comprehensive comparison of the three most prominent schema languages in the Semantic Web and Graph Database communities: SHACL, ShEx, and PG-Schema. Through painstaking discussions within our working group, we managed to (1) agree on a common data model that captures features of both RDF and Property Graphs and (2) extract, for each of the languages, a core that we mutually agree on, which we define formally. Moreover, the definitions of (the cores of) each of the schema languages on a common formal framework allows readers to maximally leverage their understanding of one schema language in order to understand the others. Furthermore, this common framework allowed us to extract the Common Graph Schema Language, which is a cleanly defined set of functionalities shared by SHACL, ShEx, and PG-Schema. This commonality can serve as a basis for future efforts in integrating or translating between the languages, promoting interoperability in applications that rely on heterogeneous data models. For example, we want to investigate recursive ShEx and more expressive query languages for PG-Schema more deeply.

Acknowledgments

This work was initiated during Dagstuhl Seminar 24102 Shapes in Graph Data. It was funded by the Austrian Science Fund (FWF) [10.55776/COE12] (Polleres); ANR project EQUUS ANR-19-CE48-0019, project no. 431183758 by the German Research Foundation (Martens); ANGLIRU: Applying kNowledge Graphs to research data interoperabiLity and ReUsability, code: PID2020-117912RB from the Spanish Research Agency (Labra Gayo); European Union's Horizon Europe research and innovation program under Grant Agreement No 101136244 (TARGET) (Hose and Tomaszuk); Austrian Science Fund (FWF) and netidee SCIENCE [T1349-N], and the Vienna Science and Technology Fund (WWTF) [10.47379/ICT2201] (Ahmetaj); Poland's NCN grant 2018/30/E/ST6/00042 (Murlak); and FWF stand-alone project P30873 (Šimkus). F. Mogavero is member

of the Gruppo Nazionale Calcolo Scientifico-Istituto Nazionale di Alta Matematica.

References

- Medina Andresel, Julien Corman, Magdalena Ortiz, Juan L. Reutter, Ognjen Savkovic, and Mantas Simkus. 2020. Stable Model Semantics for Recursive SHACL. In The Web Conference (WWW). ACM / IW3C2, 1570–1580. doi:10.1145/ 3366423.3380229
- [2] Renzo Angles, Angela Bonifati, Stefania Dumbrava, George Fletcher, Alastair Green, Jan Hidders, Bei Li, Leonid Libkin, Victor Marsault, Wim Martens, Filip Murlak, Stefan Plantikow, Ognjen Savkovic, Michael Schmidt, Juan Sequeda, Slawek Staworko, Dominik Tomaszuk, Hannes Voigt, Domagoj Vrgoc, Mingxi Wu, and Dusan Zivkovic. 2023. PG-Schema: Schemas for Property Graphs. Proc. ACM Manag. Data 1, 2 (2023). doi:10.1145/3589778
- [3] Renzo Angles, Angela Bonifati, Stefania Dumbrava, George Fletcher, Keith W. Hare, Jan Hidders, Victor E. Lee, Bei Li, Leonid Libkin, Wim Martens, Filip Murlak, Josh Perryman, Ognjen Savković, Michael Schmidt, Juan Sequeda, Slawek Staworko, and Dominik Tomaszuk. 2021. PG-Keys: Keys for Property Graphs. In International Conference on Management of Data (SIGMOD). ACM, New York, NY, USA, 2423–2436. doi:10.1145/3448016.3457561
- [4] Renzo Angles, Harsh Thakkar, and Dominik Tomaszuk. 2020. Mapping RDF databases to property graph databases. IEEE Access 8 (2020), 86091–86110.
- [5] Bart Bogaerts and Maxime Jakubowski. 2021. Fixpoint Semantics for Recursive SHACL. In International Conference on Logic Programming (ICLP), Vol. 345. 41–47. doi:10.4204/EPTCS.345.14
- [6] Bart Bogaerts, Maxime Jakubowski, and Jan Van den Bussche. 2022. SHACL: A Description Logic in Disguise. In Logic Programming and Nonmonotonic Reasoning (LPNMR). Springer, 75–88. doi:10.1007/978-3-031-15707-3
- [7] Bart Bogaerts, Maxime Jakubowski, and Jan Van den Bussche. 2024. Expressiveness of SHACL Features and Extensions for Full Equality and Disjointness Tests. Logical Methods in Computer Science Volume 20, Issue 1 (Feb. 2024). doi:10.46298/lmcs-20(1:16)2024
- [8] Iovka Boneva, Jose E. Labra Gayo, and Eric G. Prud'hommeaux. 2017. Semantics and Validation of Shapes Schemas for RDF. In *International Semantic Web Conference (ISWC)*. Springer, 104–120.
- [9] Angela Bonifati, George H. L. Fletcher, Hannes Voigt, and Nikolay Yakovets.
 2018. Querying Graphs. Morgan & Claypool Publishers. doi:10.2200/ S00873ED1V01Y201808DTM051
- [10] Tim Bray, Jean Paoli, C. M. Sperberg-McQueen, Eve Maler, and François Yergeau. 2008. Extensible Markup Language (XML) 1.0 (Fifth Edition). Technical Report. World Wide Web Consortium.
- [11] Jeremy J. Carroll, Christian Bizer, Pat Hayes, and Patrick Stickler. 2005. Named graphs. Journal of Web Semantics 3, 4 (2005), 247–267. doi:10.1016/j.websem. 2005.09.001
- [12] Julien Corman, Fernando Florenzano, Juan L. Reutter, and Ognjen Savkovic. 2019. Validating Shacl Constraints over a SPARQL Endpoint. In *International Semantic Web Conference (ISWC)*, Vol. 11778. Springer, 145–163. doi:10.1007/978-3-030-30793-6_9
- [13] Julien Corman, Juan L. Reutter, and Ognjen Savković. 2018. Semantics and Validation of Recursive SHACL. In *International Semantic Web Conference (ISWC)*. Springer, 318–336.
- [14] R. Cyganiak, D. Wood, and M. Lanthaler. 2014. RDF 1.1 Concepts and Abstract Syntax. W3C Recommendation. W3C. http://www.w3.org/TR/2014/REC-rdf11concepts-20140225/.
- [15] Jos De Bruijn, Rubén Lara, Axel Polleres, and Dieter Fensel. 2005. OWL DL vs. OWL Flight: Conceptual modeling and reasoning for the Semantic Web. In International conference on World Wide Web (WWW). 623–632.
- [16] Thomas Delva, Anastasia Dimou, Maxime Jakubowski, and Jan Van den Bussche. 2023. Data Provenance for SHACL. In *International Conference on Extending Database Technology (EDBT)*. OpenProceedings.org, 285–297. doi:10.48786/edbt. 2023.23
- [17] Michael Dyck, Jonathan Robie, and Josh Spiegel. 2017. XML Path Language (XPath) 3.1. W3C Recommendation. W3C. https://www.w3.org/TR/2017/RECxpath-31-2017/0321/
- [18] Nicolas Ferranti, Jairo Francisco de Souza, Shqiponja Ahmetaj, and Axel Polleres. 2024. Formalizing and Validating Wikidata's Property Constraints using SHACL and SPARQL. Semantic Web (2024). doi:10.3233/SW-243611
- [19] Shudi (Sandy) Gao, C. M. Sperberg-McQueen, Henry S. Thompson, Noah Mendelsohn, David Beech, and Murray Maloney. 2012. W3C XML Schema Definition Language (XSD) 1.1 Part 1: Structures. Technical Report. World Wide Web Consortium.
- [20] Olaf Hartig. 2014. Reconciliation of RDF* and Property Graphs. CoRR abs/1409.3288 (2014). http://arxiv.org/abs/1409.3288
- [21] Daniel Hernández, Aidan Hogan, and Markus Krötzsch. 2015. Reifying RDF: What Works Well With Wikidata?. In International Workshop on Scalable Semantic Web Knowledge Base Systems, Vol. 1457. 32–47. https://ceur-ws.org/Vol-1457/

- SSWS2015_paper3.pdf
- [22] International Organization for Standardization. 2020. ISO/IEC 19757-3:2020 Information technology Document Schema Definition Languages (DSDL) Part 3: Rule-based validation using Schematron. Standard. International Organization for Standardization, Geneva.
- [23] International Organization for Standardization. 2024. ISO/IEC 39075:2024 Information technology Database languages GQL. Standard. International Organization for Standardization, Geneva, CH.
- [24] Maxime Jakubowski. 2024. Shapes Constraint Language: Formalization, Expressiveness, and Provenance. Ph. D. Dissertation. Universiteit Hasselt and Vrije Universiteit Brussel.
- [25] Gregg Kellogg, Pierre-Antoine Champin, Olaf Hartig, and Andy Seaborne. 2024. RDF 1.2 Concepts and Abstract Syntax. W3C Working Draft. W3C. https://www.w3.org/TR/2024/WD-rdf12-concepts-20240822/.
- [26] Holger Knublauch, James A. Hendler, and Kingsley Idehen. 2011. SPIN Overview and Motivation. Technical Report. World Wide Web Consortium.
- [27] H. Knublauch and D. Kontokostas. 2017. Shapes constraint language (SHACL). W3C Recommendation. W3C. https://www.w3.org/TR/shacl/.
- [28] Jose Emilio Labra Gayo. 2022. WShEx: A language to describe and validate Wikibase entities. In Wikidata Workshop. https://ceur-ws.org/Vol-3262/paper3. pdf
- [29] Jose Emilio Labra Gayo. 2024. Extending Shape Expressions for different types of knowledge graphs. In Workshop on Data Quality meets Machine Learning and Knowledge Graphs.
- [30] Jose Emilio Labra Gayo, Herminio García-González, Daniel Fernández-Alvarez, and Eric Prud'hommeaux. 2019. Challenges in RDF Validation. In Current Trends in Semantic Web Technologies: Theory and Practice. Springer, 121–151. doi:10.1007/978-3-030-06149-4
- [31] Jose Emilio Labra Gayo, H. Knublauch, and D. Kontokostas. 2024. SHACL Test Suite and Implementation Report. W3C Document. https://w3c.github.io/data-shapes/data-shapes-test-suite/.
- [32] Jose Emilio Labra Gayo, Eric Prud'hommeaux, Iovka Boneva, and Dimitris Kontokostas. 2017. Validating RDF Data. Morgan & Claypool Publishers. doi:10.2200/S00786ED1V01Y201707WBE016
- [33] Ora Lassila, Michael Schmidt, Olaf Hartig, Brad Bebee, Dave Bechberger, Willem Broekema, Ankesh Khandelwal, Kelvin Lawrence, Carlos Manuel Lopez Enriquez, Ronak Sharda, et al. 2023. The OneGraph vision: Challenges of breaking the graph model lock-in 1. Semantic Web 14, 1 (2023), 125–134.
- [34] M. Leinberger, P. Seifer, T. Rienstra, R. Lämmel, and S. Staab. 2020. Deciding SHACL Shape Containment through Description Logics Reasoning. In *International Semantic Web Conference (ISWC)*. Springer, 366–383.
- [35] Wim Martens, Frank Neven, Matthias Niewerth, and Thomas Schwentick. 2017. BonXai: Combining the Simplicity of DTD with the Expressiveness of XML Schema. ACM Trans. Database Syst. 42, 3 (2017), 15:1–15:42. doi:10.1145/3105960
- [36] Vinh Nguyen, Olivier Bodenreider, and Amit P. Sheth. 2014. Don't like RDF reification? Making statements about statements using singleton property. In International World Wide Web Conference (WWW). ACM, 759–770. doi:10.1145/ 2566486.2567973
- [37] Mikael Nilsson. 2008. Description Set Profiles: A constraint language for Dublin Core Application Profiles. Technical Report. Dublin Core.
- [38] Cem Okulmus and Mantas Šimkus. 2024. SHACL Validation under the Wellfounded Semantics. In Proc. of KR 2024. doi:10.24963/KR.2024/52
- [39] Paolo Pareti and George Konstantinidis. 2021. A Review of SHACL: From Data Validation to Schema Reasoning for RDF Graphs. In Reasoning Web (RW). Springer, 115–144. doi:10.1007/978-3-030-95481-9_6
- [40] Paolo Pareti, George Konstantinidis, and Fabio Mogavero. 2022. Satisfiability and Containment of Recursive SHACL. JWS 74 (2022), 100721:1–24.
- [41] Paolo Pareti, George Konstantinidis, Fabio Mogavero, and Timothy J. Norman. 2020. SHACL Satisfiability and Containment. In *International Semantic Web Conference (ISWC)*. Springer, 474–493.
- [42] Eric Prud'hommeaux and Thomas Baker. 2017. ShapeMap Structure and Language. W3C Draft Community Group Report. W3C. http://shex.io/shape-map/.
- [43] Eric Prud'hommeaux, Iovka Boneva, Jose Emilio Labra Gayo, and Gregg Kellog. 2019. Shape Expressions Language 2.1. W3C Community Group Report. W3C. http://shex.io/shex-semantics/.
- [44] Eric Prud'hommeaux, Jose Emilio Labra Gayo, and Harold Solbrig. 2014. Shape expressions: an RDF validation and transformation language. In *International Conference on Semantic Systems (SEM)*. ACM, 32–40. doi:10.1145/2660517.2660523
- [45] Kashif Rabbani, Matteo Lissandrini, and Katja Hose. 2023. Extraction of Validating Shapes from very large Knowledge Graphs. Proc. VLDB Endow. 16, 5 (2023), 1023– 1032. doi:10.14778/3579075.3579078
- [46] Arthur Ryman. 2014. Resource Shape 2.0. Technical Report. World Wide Web Consortium.
- [47] Sherif Sakr, Angela Bonifati, Hannes Voigt, Alexandru Iosup, Khaled Ammar, Renzo Angles, Walid G. Aref, Marcelo Arenas, Maciej Besta, Peter A. Boncz, Khuzaima Daudjee, Emanuele Della Valle, Stefania Dumbrava, Olaf Hartig, Bernhard Haslhofer, Tim Hegeman, Jan Hidders, Katja Hose, Adriana Iamnitchi,

Vasiliki Kalavri, Hugo Kapp, Wim Martens, M. Tamer Özsu, Eric Peukert, Stefan Plantikow, Mohamed Ragab, Matei Ripeanu, Semih Salihoglu, Christian Schulz, Petra Selmer, Juan F. Sequeda, Joshua Shinavier, Gábor Szárnyas, Riccardo Tommasini, Antonino Tumeo, Alexandru Uta, Ana Lucia Varbanescu, Hsiang-Yun Wu, Nikolay Yakovets, Da Yan, and Eiko Yoneki. 2021. The future is big graphs: a community view on graph processing systems. *Commun. ACM* 64, 9 (2021), 62–71. doi:10.1145/3434642

- [48] Philipp Seifer, Ralf Lämmel, and Steffen Staab. 2021. ProGS: Property Graph Shapes Language. In *The Semantic Web – ISWC 2021*. Springer International Publishing, Cham, 392–409.
- [49] Evren Sirin. 2010. Data validation with OWL integrity constraints. In International Conference on Web Reasoning and Rule Systems (RR). Springer, 18–22.
- [50] Slawek Staworko, Iovka Boneva, Jose Emilio Labra Gayo, Samuel Hym, Eric G. Prud'hommeaux, and Harold R. Solbrig. 2015. Complexity and Expressiveness of ShEx for RDF. In *International Conference on Database Theory (ICDT)*. 195–211. doi:10.4230/LIPIcs.ICDT.2015.195
- [51] Dominik Tomaszuk. 2017. RDF validation: A brief survey. In International Conference Beyond Databases, Architectures and Structures. Towards Efficient Solutions for Data Analysis and Knowledge Representation (BDAS). Springer, 344–355.
- [52] Domagoj Vrgoč, Carlos Rojas, Renzo Angles, Marcelo Arenas, Diego Arroyuelo, Carlos Buil-Aranda, Aidan Hogan, Gonzalo Navarro, Cristian Riveros, and Juan Romero. 2023. MillenniumDB: An Open-Source Graph Database System. *Data Intelligence* (06 2023), 1–39. doi:10.1162/dint_a_00209

A Distilling the common data model

In this section we discuss the relationship between common graphs and the standard data models of the three schema formalisms formalisms—RDF and property graphs.

A.1 Comparison with RDF

As explained in Section 2, common graphs can be naturally seen as finite sets of triples from $\mathcal{E} = (\mathcal{N} \times \mathcal{P} \times \mathcal{N}) \cup (\mathcal{N} \times \mathcal{K} \times \mathcal{V})$, with (E, ρ) corresponding to $E \cup \{(u, k, v) \mid \rho(u, k) = v\}$.

Unlike in RDF, a common graph may contain at most one tuple of the form (u, k, v) for each $u \in \mathcal{N}$ and $k \in \mathcal{K}$. This reflects the assumption that properties are single-valued, which is present in the property graph data model.

In the RDF context, one would assume the following:

- $\mathcal{N} \subseteq IRIs \cup Blanks$,
- $\mathcal{P} \subseteq IRIs$,
- $\mathcal{K} \subseteq IRIs$,
- \mathcal{V} = Literals.

However, the common graph data model does not refer to IRIs, Blanks, and Literals at all, because these are not part of the property graph data model.

In contrast to the RDF model, but in accordance with the perspective commonly taken in databases, both values and nodes are atomic. For nodes we completely abstract away from the actual representation of their identities. We do not even distinguish between IRIs and Blanks. An immediate consequence of this is that schemas do not have access to any information about the node other than the triples in which it participates. In particular, they cannot compare nodes with constants. This is a significant restriction with respect to the RDF data model, but it follows immediately from the same assumption made in the property graph data model. On the positive side, this aspect is entirely orthogonal to the main discussion in this paper, so eliminating it from the common data model does not oversimplify the picture.

For values we take a more subtle approach: we assume a set \mathcal{T} of value types, with each $\mathbb{v} \in \mathcal{T}$ representing a set $[\![\mathbb{v}]\!] \subseteq \mathcal{V}$. This captures uniformly data types, such as integer or string, and user-defined checks, such as interval bounds for numeric values

or regular expressions for strings. On the other hand, the common graph data model does not include any binary relations over values, such as an order.

A.2 Comparison with property graphs

Let us recall the standard definition of property graphs [2].

Definition 14 (Property Graph). A property graph is a tuple $(N, E, \pi, \lambda, \rho)$ such that

- *N* is a finite set of nodes;
- E is a finite set of edges, disjoint from N;
- $\pi: E \to (N \times N)$ maps edges to their source and target;
- λ: (N ∪ E) → 2^P maps nodes and edges to finite sets of labels;
- $\rho: (N \cup E) \times \mathcal{K} \rightharpoonup \mathcal{V}$ is a finite-domain partial function mapping element-key pairs to values.

A common graph $G = (E', \rho')$ can be easily represented as a property graph by letting

- N = Nodes(G),
- E = E',
- $\pi = \{(e, (v_1, v_2)) \mid e = (v_1, p, v_2) \in E\},\$
- $\lambda = \{(e, \{p\}) \mid e = (v_1, p, v_2) \in E\} \cup \{(v, \emptyset) \mid v \in N\}, \text{ and }$
- $\rho = \rho'$.

It is possible to characterise exactly the property graphs that are such representations of common graphs. These are the property graphs $(N, E, \pi, \lambda, \rho)$ for which it holds that:

- (1) $\lambda(v) = \emptyset$ for all $v \in N$, and $\lambda(e)$ is a singleton for all $e \in E$,
- (2) there cannot be two distinct edges $e_1, e_2 \in E$ such that $\pi(e_1) = \pi(e_2)$ and $\lambda(e_1) = \lambda(e_2)$, and
- (3) $\rho(e, k)$ is undefined for all $e \in E, k \in \mathcal{K}$.

So, common graphs can be interpreted as restricted property graphs: no labels on nodes, single labels on edges, no parallel edges with the same label, and no properties on edges. All these restrictions are direct consequences of the nature of the RDF data model.

While these restrictions seem severe at a first glance, the resulting data model can actually easily simulate unrestricted property graphs: labels on nodes can be simulated with the presence of corresponding keys, edges can be materialised as nodes if we need properties over edges or parallel edges with the same label. This means not only that common graphs can be used without loss of generality in expressiveness and complexity studies, but also that the corresponding restricted property graphs are flexible enough to be usable in practice, while additionally guaranteeing interoperability with the RDF data model.

A.3 Class information

The common graph data model does not have direct support for class information. The reason for this is that RDF and property graphs handle class information rather differently. In RDF, both class and instance information is part of the graph data itself: classes are elements of the graph, subclass-superclass relationships are represented as edges between classes, and membership relationships are represented as edges between elements and classes. In property graphs, the membership of a node in a class is indicated by a label put on the node. A node can belong to many classes, but the only

way to say that class A is a subclass of class B is to ensure in the schema that each node with label A also has label B. That is,

- in property graphs class membership information is available locally in a node, but consistency must be ensured by the schema,
- in RDF, obtaining class membership information requires navigating in the graph, but consistency is for free.

Clearly, both approaches have their merits, but when passing from one to the other data needs to be translated. This means that we cannot pick one of these approaches for the common data model while keeping it a natural submodel of both RDF and property graphs. Therefore, to reduce the complexity of this study, we do not include any dedicated features for supporting class information in our common data model. Note, however, that common graphs can support both these approaches indirectly: designated predicates can be used to represent membership and subclass relationships, and keys with a dummy value can simulate node labels.

B Standard SHACL

Standard SHACL defines shapes as a conjunction of *constraint components*. The different constructs from our formalization correspond to fundamental building blocks of these constraint components. Next to that, the formalization of SHACL presented in this paper is less expressive than standard SHACL. First, because we define it here for the common data model (which corresponds to a strict subset of RDF, see Appendix A.1), and second, because we want to simplify our narrative: we leave out the comparison of RDF terms using sh:lessThan for this reason. Furthermore, because the common data model omits language tags, the corresponding constraint components from standard SHACL are omitted as well.

Our formalization is closely tied to the ones found in the literature. There, correspondence between the formalization of the literature and standard SHACL has been shown in detail [24]. This section highlights and discusses some relevant details.

Class targets and constraint component. As a consequence of the common data model not directly supporting the modelling of classes, some class-based features are not adapted in our formalization. Specifically, there are no selectors ("target declarations" in standard SHACL) that involve classes. Furthermore, the value type constraint component sh:class is not covered by our formalization.

Closedness. In standard SHACL syntax, closedness is a property that takes a true or false value. The semantics of closedness is based on a list of predicates that are allowed for a given focus node. This list can be inferred based on the predicates used in property shapes, or this list can be explicitly given using the sh:ignoredProperties keyword. Our formalization effectively adopts the latter approach: closed(Q) means that the properties mentioned in the set Q are the ignored properties.

Path expressions. The path expressions used in our formalization deviate from the standard in three obvious ways. First, we make a distinction between 'keys' and 'predicates'. This is simply a consequence of using our common data model. Second, we leave out some of the immediately available path constructs from standard SHACL: one-or-more paths and zero-or-one path. However, these

are expressible using the building blocks of our formalization: oneor-more paths are expressed as $\pi \cdot \pi^*$, and zero-or-one paths are expressed as $\pi \cup \operatorname{id}$. Lastly, our path expression allow for writing the identity relation explicitly. This cannot be done in literal standard SHACL syntax, but its addition to the formalization serves to highlight its hidden presence in the language. Writing the identity relation directly in a counting construct, e.g., $\exists^{\geq n} id. \top$, never adds expressive power. In the case of n = 1, the shape is always satisfied (and thus equivalent to \top), and it is easy to see that for any n > 1, it is never satisfied. The situation with complex path expressions in counting constructs is less clear from the outset. However, it has been shown [7] (Lemma 3.3), that the only case where id adds expressiveness is with complex path expressions of the form $\pi \cup id$. This is exactly the definition of zero-or-one paths and is therefore covered by standard SHACL. Another place where id can occur in our formalization is in the equality and disjointness constraints, e.g., eq(id, p). According to the standard SHACL recommendation, you cannot write this shape. However, in the SHACL Test Suite [31] test core/node/equals-001, the following shape is tested for:

```
ex:TestShape
  rdf:type sh:NodeShape ;
  sh:equals ex:property ;
  sh:targetNode ex:ValidResource1 .
on the following data:
ex:ValidResource1
  ex:property ex:ValidResource1 .
```

The intended meaning of this test is, in natural language: "The targetnode ex: ValidResource1 has a ex: property self-loop and no other ex: property properties". Effectively, this is the semantics for our eq(id, p) construct. The situation with disj(id, p) is similar.

We therefore have an ambiguous situation: the standard description of SHACL does not allow for shapes of the form eq(id, p), but the test suite, and therefore all implementations that pass it completely, do^3 . It then seems fair to include this powerful construct in the formalization.

Comparisons with constants. A direct consequence of the assumption that node identities in the common data model are hidden from the user, our abstraction of SHACL on common graphs does not support comparisons with constants from $\mathcal N$. Comparisons with constants from $\mathcal V$ are allowed.

Node tests. Our formalization uses the $\mathsf{test}(\mathbb{v})$ construct to denote many of the node tests available in SHACL. We list the tests from standard SHACL that are covered by this construct.

• DatatypeConstraintComponent

Tests whether a node has a certain datatype.

 MinExclusiveConstraintComponent or MinInclusiveConstraintComponent or MaxExclusiveConstraintComponent or MaxInclusiveConstraintComponent

These four constraints cover can check whether a node is larger (Max) or smaller (Min) than some value, and whether this forms a partial order (Inclusive) or a strict, or total, order (Exclusive).

 $^{^3 \}mbox{Incidentally, all implementations}$ currently mentioned in the implementation report handle these cases correctly.

Based on the SPARQL < or \le operator mapping.

• MaxLengthConstraintComponent or MinLengthConstraintComponent

These two constraints test whether the length of the lexical form of the node is "larger" or equal (resp. "smaller" or equal) than some provided integer value. Strictly speaking, the recommendation defines these constraint components also on IRIs. However, we limit their use to Literals.

• PatternConstraintComponent

Tests whether the length of the lexical form of the node satisfies some regular expression. Strictly speaking, the recommendation defines these constraint components also on IRIs. However, we limit their use to Literals.

Then there are two tests not covered by our formalization:

• NodeKindConstraintComponent

Tests whether a node is an IRI, Blank Node, or Literal. Our tests apply only to RDF Literals.

• LanguageInConstraintComponent

Test whether the language tag of the node is one of the specified language tags. This feature is not supported by our data model, since it lacks language tags.

Standard ShEx C

The Shape Expressions Language (ShEx) [43] and the ShapeMaps language [42] have been defined by the Shape Expressions Community group⁴ at W3C. Hereafter, we use *standard ShEx* or *s-ShEx* to refer to the language defined in [43] and formalised in [8, 50], while *ShEx* designates the language presented in the current work. In this appendix, we support the following

Claim 1. On common graphs, the expressive power of ShEx schemas is equivalent to the expressive power of non-recursive s-ShEx schemas.

Section C.3 explains s-ShEx on common graphs, while Section C.2 explains non-recursive s-ShEx.

C.1 s-ShEx schema and the validation problem

A standard ShEx schema is a set of named shape expressions, and it is usually formalised as a pair (L, def), where L is a finite set of shape names (in practice, these are IRIs) and def is a function that associates a shape expression with every shape name. In s-ShEx, the validation problem $G \models S$ from Section 2.4 is defined in a different way. In fact, the ShEx specification [43] does not specify what it means for a graph to be valid w.r.t. a s-ShEx schema; it only defines what it means for a node in a graph to satisfy a shape expression.

However, the problem considered in practice is whether some selected nodes in the graph satisfy some prescribed shape expressions from the schema. This is specified by a shape map [42]. A shape map can be formalised as a set of pairs of the form (sel, l), where $l \in L$ and sel is a unary query. While the shape map specification [42] allows the selectors from Definition 7, most implementations allow general SPARQL queries as selectors.

In the current paper, we integrate the shape map into the schema itself, which allows us to specify the validation problem in a uniform way for the three graph schema formalisms considered. Additionally, in shape maps we do not use shape names, but shape

expressions directly; the next section argues why this is not a problem from the point of view of expressive power for standard ShEx without recursion.

C.2 Shape names and recursion

Recursion is an important mechanism in standard ShEx. The fact that shape expressions are named permits to refer to them using their name. In particular, these references allow for circular recursive definitions. As an example, consider the standard ShEx schema in Figure 3. It contains the single shape name ex: User, whose definition is given by the shape expression inside the curly braces. The latter shape expression refers to itself: @ex:User indicates a reference to the shape expression named ex: User. Concretely, the shape expression requires from an RDF node to have an ex: email predicate whose value is a string, as well as any number of ex:invited predicates whose values are nodes that satisfy the shape expression named ex:User.

```
PREFIX ex: <a href="http://ex.example/#">
PREFIX xsd: <a href="http://www.w3.org/2001/XMLSchema#">http://www.w3.org/2001/XMLSchema#>
   ex:email xsd:string;
  ex:invited @ex:User *
}
```

Figure 3: A standard ShEx schema.

A s-ShEx schema (L, def) is called recursive, when there is a shape name $l \in L$ whose definition def(l) uses a reference @l to itself, either directly or transitively through references to other shape names. Every standard non-recursive ShEx schema can be rewritten to an equivalent schema without references, simply by replacing every reference with its definition. In other words, references in standard ShEx do not add expressive power for nonrecursive schemas. Therefore, here after we will present standard ShEx without references.

C.3 Syntax of standard ShEx on common graphs

We present here a version of s-ShEx restricted on common graphs. The principle difference between s-ShEx described here and the ShEx recommendation [43] resides in so called *node constraints*⁵. These are constraints to be verified on the actual node of an RDF graph (which is an IRI, a literal or a blank node) without considering its neighbourhood. As pointed out in Section A.1, such constraints are irrelevant for nodes (i.e., elements of N) in common graphs. Therefore, we restrict s-ShEx node constraints on values (elements of \mathcal{V}) only. s-ShEx node constraints on values correspond to the atomic shape expressions test(v) and test(c) in ShEx. Their expressive power can be entirely captured by selecting for $\mathcal T$ a language equivalent to node constraints on values in s-ShEx. Note finally that test(any) in ShEx allows to distinguish nodes from values.

Figure 4 gives an abstract syntax for s-ShEx shape expressions se and triple expressions te restricted on common graphs w.r.t. node constraints, as discussed above. The non-terminal sh corresponds to Shapes, while the non-terminal tc is for TripleExpressions⁶. This abstract syntax is intended to be understandable by those familiar

⁴https://www.w3.org/community/shex/

⁵http://shex.io/shex-semantics/#node-constraints

⁶http://shex.io/shex-semantics/#shapes-and-TEs

with standard ShEx after taking into account the following purely syntactic differences:

- we use the mathematical notation ∧, ∨ and ¬ for the s-ShEx operators and, or and not;
- according to the ShEx specification, the extra Q modifier is optional for shapes; however, an absent extra set is equivalent to extra \emptyset , therefore we will consider that it is always present.

```
se := \operatorname{test}(c) \mid \operatorname{test}(\mathbb{V}) \mid sh \mid se \wedge se \mid se \vee se \mid \neg se .
sh := \operatorname{extra} Q \mid te \mid \operatorname{closed} \operatorname{extra} Q \mid te \mid .
te := tc \mid te \mid te \mid te \mid te \mid te \mid \min; max \mid .
tc := q \mid se \mid q \mid .
\operatorname{with} c \in \mathcal{N} \cup \mathcal{V}, \mathbb{V} \in \mathcal{T}, q \in \mathcal{P} \cup \mathcal{K} \cup \mathcal{P}^- \cup \mathcal{K}^-,
Q \subseteq_{fin} \mathcal{P} \cup \mathcal{K} \cup \mathcal{P}^- \cup \mathcal{K}^-, \min \in \mathbb{N} \text{ and } \max \in \mathbb{N} \cup \{*\}.
```

Figure 4: Abstract syntax for s-ShEx.

C.4 Translations between ShEx and s-ShEx

In this section, we introduce a back and forth translation between non-recursive s-ShEx and ShEx. We claim that these translations preserve the semantics *w.r.t.* the validity of a graph. The claim is presented without a correctness proof, as it would require to introduce here a formal semantics for s-ShEx. However, it is not difficult to write a proof making use of the formal semantics from [8].

C.4.1 Differences between s-ShEx and ShEx. We now list the syntactic differences between the two languages, and describe how they are handled by the translation:

- Triple constraints in s-ShEx (non-terminal tc) allow to use a .
 (dot) instead of the shape expression, which is in fact equivalent to the ShEx shape expression {⊤}.
- Triple expressions in ShEx contain the atomic expression ε , while s-ShEx does not allow it directly. On the other hand s-ShEx allows us to use intervals of the form [min; max] to define bounded or unbounded repetition, while ShEx allows only the unbounded repetition *. We show in Section C.4.2 that the two variants have equivalent expressive power.
- In s-ShEx, the atomic shape expression that defines the neighbourhood of a node (non-terminal *sh*) is parametrised by a set *Q* of *extra* (possibly inverse) predicates and keys. In Section C.4.4, we show that extra is just syntactic sugar in s-ShEx.
- In s-ShEx, the atomic shape expression derived from the non-terminal sh can have an optional closed modifier. On the other hand, ShEx introduces the triple expressions $\neg P$ and $\neg P^-$ (for $P \subseteq \mathcal{P} \cup \mathcal{K}$). As we will see, the latter are used when translating s-ShEx to ShEx in order to distinguish between closed and non-closed s-ShEx shape expressions.

C.4.2 Normalised triple expressions. We now show how both s-ShEx and ShEx triple expressions can be normalised so as to use a limited number of operators; this shall be useful for the translation between s-ShEx and ShEx.

Normalisation of s-ShEx triple expressions. A s-ShEx triple expression is called *normalised* if it uses only the intervals [0; 1] and [0; *]; these can be normalised using rewriting rules based on the following equivalences:

$$te[min;*] = te[0;*]; \underbrace{te; \dots; te}_{min \text{ times}}$$

$$te[min; max] = \underbrace{te; \dots; te}_{min \text{ times}}; \underbrace{te[0;1]; \dots; te[0;1]}_{max-min \text{ times}} \quad \text{when } max \neq *$$

Normalisation of ShEx triple expressions. Here after, e designates a closed ShEx triple expression derivable from the rule f of the grammar in Definition 6. For every e, we define $e^? = e \mid \varepsilon$. A triple expression e is *normalised* if either $e = \varepsilon$, or e does not use ε as sub-expression, but can use the ? operator defined above. Every triple expression can be normalised by eliminating occurrences of ε using the ? operator and the following two properties:

- ε is a neutral element for the ; operator, *i.e.*, e ; $\varepsilon = \varepsilon$; e = e for every ShEx triple expression e,
- \bullet $\varepsilon^* = \varepsilon$

$\it W.l.o.g.$, from now on we only consider normalised triple expressions.

C.4.3 Direct predicates of triple expressions. This section is devoted to the introduction of two technical definitions. For every triple expression we define the set of (possibly inverted) predicates and keys that appear directly in the expression. Formally, if e is a ShEx triple expression derived by the third rule of the grammar in Definition 6, then we define the set $preds(e) \subseteq \mathcal{P} \cup \mathcal{K} \cup \mathcal{P}^- \cup \mathcal{K}^-$ inductively on the structure of e by:

$$preds(\varepsilon) = \emptyset$$

$$preds(p.\varphi) = \{p\}$$

$$preds(p^-.\varphi) = \{p^-\}$$

$$preds(\varphi; \varphi') = preds(\varphi) \cup preds(\varphi')$$

$$preds(\varphi^*) = preds(\varphi)$$

$$preds(\varphi^*) = preds(\varphi)$$

For a s-ShEx triple expression te, the set preds(te) is defined similarly (recall that $q \in \mathcal{P} \cup \mathcal{K} \cup \mathcal{P}^- \cup \mathcal{K}^-$):

$$preds(q \ se) = \{q\}$$

$$preds(q \ .) = \{q\}$$

$$preds(se; se') = preds(se) \cup preds(se')$$

$$preds(se \mid se') = preds(se) \cup preds(se')$$

$$preds(te[min; max]) = preds(se)$$

C.4.4 Eliminating extra *from s-ShEx*. We show by means of an example how the extra construct can be eliminated in s-ShEx.

Example 15. Consider the s-ShEx shape expression

$$se = \text{extra} \{p_1, p_2\} \quad \{te\}$$
with
$$te = p_1 \{p .\} \; ; \; p_1 \{p' .\} \; ; \; p_3 .$$
and
$$p_1, p_2, p_3, p, p' \in \mathcal{P} \cup \mathcal{K}$$

that has a set of extra predicates and keys $\{p_1, p_2\}$. It is satisfied by nodes whose neighbourhood can have any incoming triples and has the following outgoing triples:

- (1) one p_1 -triple leading to a node that satisfies $\{p_i\}$,
- (2) another p_1 -triple leading to a node that satisfies $\{p', p'\}$
- (3) a p_3 -triple leading to an unconstrained node,
- (4) because p₁ appears in the extra set, other p₁-triples are also allowed as long as they satisfy **none** of the constraints present for p₁ in te, that is, they satisfy neither {p.} nor {p'.},
- (5) because p_2 appears in the extra set too, p_2 -triples are allowed and their target is not constrained because p_2 does not appear in the triple expression te,
- (6) finally, since the shape is not closed, all outgoing triples whose predicate is not in {p₁, p₃} are allowed, noting that {p₁, p₃} = preds(te) ∩ P ∩ K.

The shape expression se from Example 15 is equivalent to the following shape expression without extra:

$$\left\{te \; ; \; te_{p_1}^* \; ; \; te_{p_2}^* \right\}$$

where

$$te_{p_1} = p_1 \ (\neg \{p .\} \land \neg \{p' .\})$$
 and $te_{p_2} = p_2$

The sub-expression $te_{p_1}^*$ allows to satisfy the requirement (4) from Example 15, while the sub-expression $te_{p_2}^*$ allows to satisfy the requirement (5).

The construction for eliminating extra just discussed can be generalised to arbitrary shape expressions. The idea is to combine (with the ; operator) the initial triple expression with a sub-expression of the form q se_q^* for every (possibly inverse) extra predicate q, where se_q is the conjunction of the negated shape expressions se' such that q se' appears directly in te (without traversing any shape expressions se).

W.l.o.g., from now on, we consider only s-ShEx shape expressions without extra.

C.4.5 Translation from s-ShEx to ShEx. With every s-ShEx shape expression se we associate the ShEx shape expression $\tau(se)$ as defined in Table 9. It is defined by mutual recursion with the corresponding translation function $\tau_e(te)$ for standard ShEx triple expressions te presented in Table 8.

Table 8: Translation from s-ShEx to ShEx for normalised triple expressions te, with $q \in \mathcal{P} \cup \mathcal{K} \cup \mathcal{P}^- \cup \mathcal{K}^-$.

te	$ au_{ m e}(extit{te})$
q se	$p. \tau(se)$
q .	$p.\{\top\}$
te; te'	$\tau_{\mathrm{e}}(\mathit{te}); \tau_{\mathrm{e}}(\mathit{te'})$
te te'	$\tau_{\mathrm{e}}(\mathit{te}) \mid \tau_{\mathrm{e}}(\mathit{te}')$
te[0;*]	$ au_{ m e}(\it te)^*$
te[0;1]	$\tau_{\mathrm{e}}(\mathit{te}) \mid \varepsilon$

Table 9: Translation from s-ShEx to ShEx for shape expressions.

se	$\tau(se)$
test(c)	test(c)
$\tau(test(\mathbb{v}))$	$test(\mathbb{v})$
$se \wedge se'$	$\tau(se) \wedge \tau(se')$
$se \lor se'$	$\tau(se) \vee \tau(se')$
$\neg se$	$\neg \tau(se)$
closed {te}	$\{ \tau_{\rm e}(te) ; (\neg R^-)^* \}$
	with $R = preds(te) \cap (\mathcal{P}^- \cup \mathcal{K}^-)$
{ <i>te</i> }	$\{ \tau_{e}(te) ; (\neg R^{-})^{*} ; (\neg Q)^{*} \}$
	with $R = preds(te) \cap (\mathcal{P}^- \cup \mathcal{K}^-)$
	and $Q = preds(te) \cap (\mathcal{P} \cup \mathcal{K})$

C.4.6 Translation from ShEx to s-ShEx. Unless otherwise specified, in the sequel, e designates a closed ShEx triple expression produced by the non-terminal e of the grammar in Definition 6. In Table 10 we present a function that with every normalised ShEx triple expression e associates the standard ShEx triple expression $\sigma_e(e)$. It is defined by mutual recursion with the translation function that with every ShEx shape expression φ associates a standard ShEx shape expression $\sigma(\varphi)$, and that will be presented shortly. Note that the case $e=\varepsilon$ is omitted in Table 10: recall that in normalised ShEx triple expressions, ε can only appear standalone (not in subexpressions), therefore the case $e=\varepsilon$ will be treated with shape expressions.

Table 10: Translation from ShEx to s-ShEx for normalised triple expressions.

e	$\sigma_{ m e}(e)$
$p.\varphi$	$p \sigma(\varphi)$
p^φ	$p^- \sigma(\varphi)$
e; e'	$\sigma_{\mathrm{e}}(e)$; $\sigma_{\mathrm{e}}(e')$
$e \mid e'$	$\sigma_{\mathrm{e}}(e) \mid \sigma_{\mathrm{e}}(e')$
e^*	$\sigma_{\mathrm{e}}(e)[0;*]$
$e^{?}$	$\sigma_{\rm e}(e)[0;1]$

The definition of $\sigma(\varphi)$ is straightforward for the following cases:

$$\sigma(\mathsf{test}(c)) = \mathsf{test}(c)$$

$$\sigma(\mathsf{test}(v)) = \mathsf{test}(v)$$

$$\sigma(\varphi \land \varphi') = \sigma(\varphi) \land \sigma(\varphi')$$

$$\sigma(\varphi \lor \varphi') = \sigma(\varphi) \lor \sigma(\varphi')$$

$$\sigma(\neg \varphi) = \neg \sigma(\varphi)$$

The remaining case is for a shape expression of the form $\{e\} = \{e; \cdots\}$ where e is normalised. Consider the most general case

$$e = e : (\neg P^{-})^{*} : (\neg Q)^{*}$$

Let also

$$\{p_1, \ldots, p_m\} = (preds(e) \cap \mathcal{P}^- \cap \mathcal{K}^-) \setminus P$$

 $\{q_1, \ldots, q_n\} = (preds(e) \cap \mathcal{P} \cap \mathcal{K}) \setminus Q.$

Intuitively, $\{p_1, \ldots, p_m\}$ is the set of predicates that are not allowed to appear on incoming edges in the neighbourhoods defined by e, and similarly $\{q_1, \ldots, q_n\}$ are the forbidden predicates for outgoing edges. Then

$$\sigma(\{e\}) = \left\{ \begin{array}{l} \sigma_{e}(e) ; \\ p_{1}^{-}.[0;0]; \cdots; p_{m}^{-}.[0;0] ; \\ q_{1}.[0;0]; \cdots q_{n}.[0;0] \end{array} \right\}$$

If $e = \varepsilon$, then the term $\sigma_e(e)$ on the first line of the definition of $\sigma(\{e\})$ must be omitted.

The remaining case for the definition of $\sigma(\{e\})$ is for

$$e = e : (\neg P^-)^*$$

Let $\{p_1, \ldots, p_m\}$ be as before. Then

$$\sigma(\{e\}) = \operatorname{closed} \left\{ \begin{array}{l} \sigma_{\operatorname{e}}(e) \ ; \\ p_{1}^{-} . [0; 0] \ ; \cdots ; p_{m}^{-} . [0; 0] \end{array} \right\}$$

As before, if $e=\varepsilon$, then the term $\sigma_{\rm e}(e)$ must be omitted. This concludes the demonstration of Claim 1.

C.5 Comparative expressiveness of ShEx and SHACL

In Section C.5.1 we show a property expressible in ShEx but not in SHACL, while in Section C.5.2 we show a property expressible in SHACL but not in ShEx.

C.5.1 Indistinguishability by SHACL.

Proposition 2. The ShEx schema S^{eq} from Example 9 cannot be expressed in SHACL, i.e. there is no SHACL schema S' such that G is valid w.r.t. S' iff G is valid w.r.t. S^{eq} , for any graph G.

PROOF. To prove this proposition, we first need some preparations. For a node c and an integer n>0, a (c,n)-neighbourhood is a graph $\mathcal{G}=\{(c,p_1,v_1),\ldots,(c,p_k,v_k)\}$ such that

- (1) c, v_1, \ldots, v_k are distinct nodes,
- (2) for every property p, either p does not occur in G or p occurs in at least n triples of G.

We say two (c, n)-neighbourhoods $\mathcal{G}_1, \mathcal{G}_2$ are *similar*, if exactly the same properties appear in \mathcal{G}_1 and \mathcal{G}_2 . Intuitively, if $\mathcal{G}_1, \mathcal{G}_2$ are similar, then for all properties p we have that either (1) p does not occur in \mathcal{G}_1 nor in \mathcal{G}_2 , or (2) in both \mathcal{G}_1 and \mathcal{G}_2 the node c has at least p outgoing p-edges.

Assume a SHACL schema S. We assume that S does not use expressions of the form $\exists^{\leq n}\pi.\varphi$. This can be assumed w.l.o.g. since $\exists^{\leq n}\pi.\varphi$ can be written as $\neg\exists^{\geq n+1}\pi.\varphi$. Let k be the maximal integer that appears among the numeric restrictions of the form $\exists^{\geq n}\pi.\varphi$ and $\exists^{\leq n}\pi.\varphi$ in S. Assume we have two (c, k+1)-neighbourhoods G_1, G_2 such that (a) G_1, G_2 are similar, and (b) for all nodes G_1 that appear in G_2 , we have that (i) G_2 or (ii) G_2 does not occur in G_2 or in G_3 . Then we have (†) G_3 validates w.r.t. G_3 iff G_3 validates w.r.t. G_3

To see the above claim, take the binary relation as follows:

$$R = \{(c,c)\} \cup \{(u,v) \mid \exists p : (c,p,u) \in \mathcal{G}_1, (c,p,v) \in \mathcal{G}_2\}.$$

We can show that the following holds for all shape expressions φ and property paths π that appear in S:

(1)
$$G_1, d_1 \vDash \varphi$$
 iff $G_2, d_2 \vDash \varphi$, for all $(d_1, d_2) \in R$, and

(2) $(d_1, d_1') \in [\![\pi]\!]^{\mathcal{G}_1}$ iff $(d_2, d_2') \in [\![\pi]\!]^{\mathcal{G}_2}$, for all $(d_1, d_2), (d_1', d_2') \in R$.

Note that the claim (†) follows from (1) above as a special case: since $(c,c) \in R$, we get that $\mathcal{G}_1, c \models \varphi$ iff $\mathcal{G}_2, c \models \varphi$. The claims (1-2) are shown by induction on the structure of φ and π .

We start with the claim (1). Assume arbitrary $(d_1, d_2), (d'_1, d'_2) \in R$, and consider the possible cases for π :

- (i) $\pi = p$ for some property p. Assume $(d_1, d_1') \in \llbracket p \rrbracket^{\mathcal{G}_1}$. Then $d_1 = c$ and $(c, p, d_1') \in \mathcal{G}_1$. Since $(d_1', d_2') \in R$, we have that $(c, p, d_2') \in \mathcal{G}_2$. By the definition of R, $d_2 = c$ and thus $(d_2, d_2') \in \llbracket p \rrbracket^{\mathcal{G}_2}$. The other direction is symmetric.
- (ii) $\pi = k$ for some key k. Then trivially $[\![k]\!]^{\mathcal{G}_1} = [\![k]\!]^{\mathcal{G}_2} = \emptyset$ by the definition of (c, n)-neighborhoods and the claim follows.
- (iii) The remaining cases for $\pi = \pi_1^-$, $\pi = \pi_1 \cdot \pi_2$, $\pi = \pi_1 \cup \pi_2$, and $\pi = \pi_1^*$ are shown by a straightforward application of the induction hypothesis and the semantics of the operators four operators.

We can now proceed to prove claim (2). Assume arbitrary $(d_1, d_2) \in R$. We only show that $\mathcal{G}_1, d_1 \models \varphi$ implies $\mathcal{G}_2, d_2 \models \varphi$. The other direction is symmetric. The proof is by structural induction on φ . Assume $\mathcal{G}_1, d_1 \models \varphi$, and consider the possible cases for φ :

(a) $\varphi = \exists^{\geq n} \pi. \varphi_1$. Assume $\mathcal{G}_1, d_1 \models \varphi$. Take the set $F = \{b \mid (d_1, b) \in \llbracket \pi \rrbracket^{\mathcal{G}} \land \mathcal{G}_1, b \models \varphi_1 \}$. There can be two cases: $F = \{c\}$ and $F \neq \{c\}$.

Suppose $F = \{c\}$. Thus n = 1 and $\mathcal{G}_1, c \vDash \varphi_1$. Since $(c, c) \in R$ and by the induction hypothesis, we get $\mathcal{G}_2, c \vDash \varphi_1$. Moreover, given $(d_1, d_2) \in R$, from $(d_1, c) \in \llbracket \pi \rrbracket^{\mathcal{G}_1}$ we infer $(d_2, c) \in \llbracket \pi \rrbracket^{\mathcal{G}_2}$. Thus we get $\mathcal{G}_2, d_2 \vDash \exists^{\geq n} \pi. \varphi_1$.

Suppose $F \neq \{c\}$. Since |F| > 0, there is some $e \in F$ and a unique property p such that $(d_1, p, e) \in \mathcal{G}_1$. Since \mathcal{G}_2 is a (c, k+1)-neigborhood similar to \mathcal{G}_1 , we have that \mathcal{G}_2 has k+1 distinct edges $(c, p, e_1), \ldots, (c, p, e_{k+1})$ with $(e, e_1), \ldots, (e, e_{k+1}) \in R$. Note that n < k+1. Since $\mathcal{G}_1, e \models \varphi_1$, using the induction hypothesis we get that $\mathcal{G}_2, e_j \models \varphi_1$ for all $1 \leq j \leq k+1$. Moreover, from $(d_1, e) \in [\![\pi]\!]^{\mathcal{G}_1}$ we get that $(d_2, e_j) \in [\![\pi]\!]^{\mathcal{G}_2}$ for all $1 \leq j \leq k+1$. Thus we get $\mathcal{G}_2, d_2 \models \exists^{\geq n} \pi. \varphi_1$.

(b) The remaining cases are straightforward.

We can now come back to the main claim of the proposition. Towards a contradiction, suppose that there exists a SHACL schema \mathcal{S}' such that \mathcal{G} is valid w.r.t. \mathcal{S}' iff \mathcal{G} is valid w.r.t. \mathcal{S}^{eq} , for any graph \mathcal{G} .

Let k be the maximal integer that appears among the numeric restrictions of the form $\exists^{\geq n} \pi. \varphi$ and $\exists^{\leq n} \pi. \varphi$ in S'.

Take the graph

$$\mathcal{G} = \{(c, p, v_j), (c, q, w_j) \mid 1 \le j \le k+1\},\$$

where none of v_j and w_j appear in S'. Note that here G is such that c has exactly the same number (i.e., k + 1) p-edges and q-edges. Clearly, G validates w.r.t. S, and hence also G validates w.r.t. S'

Consider a new graph $\mathcal{G}' = \mathcal{G} \cup \{(c, p, u)\}$, where u does not appear in \mathcal{G} . We have that the node c in \mathcal{G}' has more outgoing p-edges that the number of outgoing q-edges, and thus \mathcal{G}' does not validate w.r.t. \mathcal{S} . Observe that \mathcal{G} and \mathcal{G}' are (c, k+1)-neighbourhoods that are similar in the sense defined above, and thus due to (\dagger) , we have that \mathcal{G}' does validate w.r.t. \mathcal{S}' . Contradiction.

C.5.2 Indistinguishably by ShEx. The two graphs in Figure 2 cannot be distinguished by a ShEx schema. In fact, we show a stronger property. Let $\mathcal{G} = (E, \rho)$ be a graph and $e = (u, p, v) \in E$. A double of \mathcal{G} is a graph of the form $\mathcal{G} \cup \mathcal{G}'$ together with a bijection $d: \operatorname{Nodes}(\mathcal{G}) \to \operatorname{Nodes}(\mathcal{G}')$, where $\mathcal{G}' = (E', \rho')$ is a disjoint copy of \mathcal{G} . Now, let $\mathcal{G} \cup \mathcal{G}'$ as above be a double of \mathcal{G} , with bijection d. Then $\operatorname{copyswap}(\mathcal{G}, e)$ is the graph $(E'', \rho \cup \rho')$ such that

$$E'' = E \cup E' \setminus \{e, d(e)\} \cup \{(u, p, d(v)), (d(u), p, v)\}.$$

Back to the graphs in Fig. 2, we have $\mathcal{G}_{\text{right}} = copyswap(\mathcal{G}_{\text{left}}, e)$, where e is the unique edge in $\mathcal{G}_{\text{left}}$ labelled hasAcccess, and $\mathcal{G}_{\text{left}}$, resp. $\mathcal{G}_{\text{right}}$, are the graphs on the left, resp. on the right, in Fig. 2.

Lemma 1. For every ShEx schema S, every graph G and every edge e in G, if $G \models S$, then $copyswap(G, e) \models S$.

PROOF. Let e=(u,p,v) and $\mathcal{G}'=copyswap(\mathcal{G},e)$. The proof easily follows by structural induction on shape expression φ , where the induction base $\mathcal{G}, u \models \varphi$ *iff* $\mathcal{G}', u \models \varphi$ *iff* $\mathcal{G}', d(u) \models \varphi$ is immediate due to the definition of the *copyswap* function.

D Standard PG-Schema

The version of PG-Schema presented in the body of the paper is a variant of PG-Schema that is constructed to preserve the essence of the original PG-Schema as presented in [2] but also to fit a paradigm of a shape-based schema language like SHCAL and ShEx, and in particular to follow the paradigm where a schema consists of a set of selector-shape pairs. However, the original PG-Schema follows a different paradigm, namely one where a schema consists of a set of node types, a set of edge types, and a set of constraints. To show that nevertheless the version of PG-Schema in the body of the paper preserves its core functionality, we will present here an intermediate version that we will refer to as *PG-Schema on Common Graphs* while we refer to the version of PG-Schema in the body of the paper as *shape-based PG-Schema*, and to the PG-Schema defined in [2] as *original PG-Schema*.

D.1 PG-Schema on Common Graphs

The central idea of the original PG-Schema in [2] is that a schema (called *graph type* in this context) consists of three parts: (1) a set of node types, (2) a set of edge types, and (3) a set of graph constraints that represents logical statements about the property graph that must hold for it to be valid. A particular property graph is then said to be valid wrt. such a graph type if (1) every node in the property graph is in the semantics of at least one node type, (2) every edge in the property graph is in the semantics of at least one edge type, and (3) the property graph satisfies all specified graph constraints.

The organisation of this section is as follows. We first discuss the notions of *node types* and *edge types*. After that we discuss how path expressions are defined, after which we discuss what graph constraints look like in this setting. In the final two subsections we discuss how this version of PG-Schema relates the original defined in [2], and how it relates to the one define in this paper.

D.1.1 Node types. The purpose of node types in the original PG-Schema is to describe nodes, their properties and their labels. Since in the common graph model nodes there are no labels, node types become simply record types where the record fields describe the

allowed keys. Therefore node types are here defined to be the same as the content types defined in Definition 8. In the original PG-Schema it was possible to indicate if these record types are *closed* or *open*, where the former indicates that only the indicated keys are allowed, and the latter that additional keys are allowed. This is easily expressed with such node types, and for example a node type that requires the presence of a key with name *card* and a value of type imt, and allows in addition other keys, is represented by $\{card: imt\} \& \top$.

D.1.2 Edge types. In the original PG-Schema there is a notion of edge type, which consists of three parts: (1) a type describing the source node, (2) a type describing describing the contents of the edge itself, and (3) a type describing the the target node. Since in common graphs the content of an edge is just a label, a type describing this content can be simply an expression of the form \star (a wild-card indicating that any label is possible) or a finite set P of labels (indicating that only these labels are allowed). So we get the following definition for edge types.

Definition 15 (Edge type). An edge type is an expression \oplus of the form defined by the grammar

$$\mathbb{C} := \mathbb{C} \xrightarrow{\star} \mathbb{C} \mid \mathbb{C} \xrightarrow{P} \mathbb{C} \mid \mathbb{C} \& \mathbb{C} \mid \mathbb{C} \mid \mathbb{C} .$$

where P is a finite subset of \mathcal{P} .

As for node types, we define for edge types a value semantics, which in this case defines which combinations of (1) source node content, (2) edge content, and (3) target node content are allowed.

Definition 16 (Value semantics of edge types). With an edge type @ we associate a value semantics $[\![@]\!] \subseteq \mathcal{R} \times \mathcal{P} \times \mathcal{R}$ which is defined with induction on the structure of @ as follows:

$$\begin{array}{ll} (1) & \llbracket \mathbb{c}_{1} \stackrel{\bigstar}{\to} \mathbb{c}_{2} \rrbracket = \llbracket \mathbb{c}_{1} \rrbracket \times \mathcal{P} \times \llbracket \mathbb{c}_{2} \rrbracket \\ (2) & \llbracket \mathbb{c}_{1} \stackrel{P}{\to} \mathbb{c}_{2} \rrbracket = \llbracket \mathbb{c}_{1} \rrbracket \times \mathcal{P} \times \llbracket \mathbb{c}_{2} \rrbracket \\ (3) & \llbracket \mathbb{e}_{1} \& \mathbb{e}_{2} \rrbracket = \{ ((r_{1} \cup s_{1}), p, (r_{2} \cup s_{2})) \in \mathcal{R} \times \mathcal{P} \times \mathcal{R} \mid \\ & (r_{1}, p, r_{2}) \in \llbracket \mathbb{e}_{1} \rrbracket \wedge (s_{1}, p, s_{2}) \in \llbracket \mathbb{e}_{2} \rrbracket \} \\ (4) & \llbracket \mathbb{e}_{1} \mid \mathbb{e}_{2} \rrbracket = \llbracket \mathbb{e}_{1} \rrbracket \cup \llbracket \mathbb{e}_{2} \rrbracket \end{aligned}$$

D.1.3 Path expressions. We define here a notion of path expression that we call extended PG-path expression and that is similar to the notion of PG-path expression of Definition 9, except that in the positions where a content type $\mathfrak C$ is allowed, we also allow an edge type $\mathfrak C$.

Definition 17 (Extended PG-path expressions). An extended PG-path expression is an expression π of the form defined by the grammar

$$\begin{split} \pi & := \bar{\pi} \mid \bar{\pi} \cdot k \mid k^- \cdot \bar{\pi} \mid k^- \cdot \bar{\pi} \cdot k' \; . \\ \bar{\pi} & := [k = c] \mid \neg [k = c] \mid \mathbb{C} \mid \neg \mathbb{C} \mid \mathbb{C} \mid \neg \mathbb{C} \mid \\ p \mid \neg P \mid \bar{\pi}^- \mid \bar{\pi} \cdot \bar{\pi} \mid \bar{\pi} \cup \bar{\pi} \mid \bar{\pi}^* \; . \end{split}$$

where $k, k' \in \mathcal{K}$, $c \in \mathcal{V}$, \mathbb{C} is a content type, $p \in \mathcal{P}$, and $P \subseteq_{fin} \mathcal{P}$.

The semantics of extended PG-path expressions is identical to that of PG-path expressions for the expressions they have in common, and for the additional parts, the edge types @ and $\neg @$, the semantics is given in Table 11.

Table 11: Semantics extended PG-path expressions.

π	$\llbracket \pi \rrbracket^{\mathcal{G}} \subseteq (\mathcal{N} \cup \mathcal{V}) \times (\mathcal{N} \cup \mathcal{V}) \text{ for } \mathcal{G} = (E, \rho)$
e	$\{(u,v) \mid \exists p : (u,p,v) \in E \land (\rho(u),p,\rho(v)) \in \llbracket \mathbb{e} \rrbracket \}$
$\neg \mathbb{e}$	$ \begin{cases} (u,v) \mid \exists p : (u,p,v) \in E \land (\rho(u),p,\rho(v)) \in \llbracket \mathbb{e} \rrbracket \rbrace \\ \{(u,v) \mid \exists p : (u,p,v) \in E \land (\rho(u),p,\rho(v)) \notin \llbracket \mathbb{e} \rrbracket \rbrace \end{cases} $

D.1.4 Graph constraints. The graph constraints in the original PG-Schema are based on the constraints discussed in PG-Keys [3]. Although the latter paper focuses on key constraints, it also discusses other closely related cardinality constraints. We capture these constraints here in the context of the common graph data model with the following formal definition.

Definition 18 (PG-constraint). A PG-constraint is a formula of one of the following three forms:

```
Key: \forall x : \varphi(x) \Leftarrow \text{Key } \bar{y} : \psi(x, \bar{y})

Upb: \forall x : \varphi(x) \rightarrow \exists^{\leq n} \bar{y} : \psi(x, \bar{y})

Lwb: \forall x : \varphi(x) \rightarrow \exists^{\geq n} \bar{y} : \psi(x, \bar{y})
```

where x is a variable that ranges over nodes and values, $\varphi(x)$ and $\psi(x,\bar{y})$ are formulas of the form $\exists \bar{z}: \xi$ with \bar{z} a vector of node and value variables and ξ a conjunction of atoms of the form $\pi(z_i,z_j)$ with z_i and z_j either equal to x, or in \bar{y} , or in \bar{z} , and π an extended PG-path expression, such that the free variables in $\varphi(x)$ are just x and those in $\psi(x,\bar{y})$ are x and the variables in \bar{y} .

The semantics of the constraints of the form **Key** is the logical formula $\forall \bar{y}: \exists^{\leq 1} x: \varphi(x) \land \psi(x, \bar{y})$. This corresponds to the intuition that it defines a key constraint for all values or nodes x that are selected by $\varphi(x)$ and for those it specifies that that the vector \bar{y} for which $\psi(x, \bar{y})$ holds identifies at most one such x. So the symbol \Leftarrow should be read here as stating that the left-hand side is functionally determined by the right-hand side.

For the constraints of the forms **Upb** and **Lwb** the interpretation is simply the usual one in first-order logic.

D.2 Comparison with the original PG-Schema

The PG-Schema on Common Graphs defined here introduces two important simplification w.r.t. original PG-Schema: (1) It is defined over common graphs which simplifies the property graph data model in several ways and (2) it assumes what is called the STRICT semantics of a graph type in [2] and ignores the LOOSE semantics. We briefly discuss here why these simplification preserve the essential characteristics of the original schema language.

D.2.1 Concerning the simplification of the data model. As discussed in Section A.2 common graphs simplify property graphs in three ways: (1) nodes only have properties and no labels, (2) edges only have one label and no properties, and (3) edges have no independent identity. However, these features can be readily simulated in the common graph data model. For example, edges with identity can be simulated by nodes that have an outgoing edge with label *source* and an outgoing edge with label *target* to respectively the source node and the target node of the simulated edge. Moreover, labels can be simulated by introducing a special dummy value Λ that is used for keys that represent labels. For example, a node n where $\rho(n)$ contains the pairs (*Person*, Λ),

 $(Employee, \Lambda)$, (hiringDate, 12-Dec-2023), and (fulltime, true), simulates a node with labels Person and Employee, and properties hiringDate and fulltime.

It is not hard to see how under such a simulation PG-Schema on Common Graph could simulate a more powerful schema language where we could use tests in path expressions for the presence (or absence) of (combinations of) labels in path expressions and tests for presence (or absence) of (combinations of) properties of edges. Moreover, we could navigate via simulated edges and test for certain properties with a path expression of the form $source^- \cdot \pi \cdot target$ where π simulates any test over the content of the edge. Finally, we could straightforwardly simulate key and cardinality constraints for edges.

D.2.2 Concerning the STRICT and LOOSE semantics. In the original PG-Schema there is a separate LOOSE semantics defined for graph types. In that case the set of node types and the set of edge types in the graph type are ignored and a property graph is said to be already valid wrt. a graph type if it satisfies all graph constraints in the graph type. The LOOSE interpretation can be easily simulated in PG-Schema on Common Graphs by letting the set of node types contain only \top , the trivial node type, and the set of edge types contain only \top $\stackrel{\star}{\rightarrow}$ \top , the trivial edge type.

D.3 Comparison with Shape-based PG-Schema

The constraints of the forms Upb and Lwb are very similar to the selector-shape pairs presented for PG-Schema in Section 5. Indeed, the selector is in this case the formula $\varphi(x)$ and the shape is the formulas of the forms $\exists^{\leq n} \bar{y} : \psi(x, \bar{y})$ and $\exists^{\geq n} \bar{y} : \psi(x, \bar{y})$. However, there are also several notable differences: (1) The schema in Shape-based PG-Schema only consists of constraints and does not separately define sets of allowed node and edge types. (2) There are no edge types in path expressions. (3) All constraints are restricted so that \bar{y} is just a single variable. (4) There are no constraints of the form Key. (5) The constraints are syntactically restricted such that (a) $\varphi(x)$ is restricted to just one atom, so the form $\exists z : \pi(x, z)$, and (b) $\psi(x, \bar{y})$ is restricted to just one atom, so the form $\pi(x, y)$. It is this last restriction that allows a notation in description-logics style without variables. Apart from these restrictions, there is also a generalisation, namely in Section 5 the shapes are closed under intersection. That this does not change the expressive power is easy to see, since a selector-shape pair of the form $(sel, (\varphi_1 \land \varphi_2))$ can always be replaced with the combination of the pairs (sel, φ_1) and (*sel*, φ_2) without changing the semantics of the schema.

In the following subsections we discuss the previously mentioned restrictions.

D.3.1 No separate sets of allowed node types and edge types. It is not hard to show that this can be simulated. Assume for example we have a graph type with a set of node types $\{\mathfrak{C}_1,\mathfrak{C}_2,\mathfrak{C}_3\}$. The check that each node must be in the semantics of at least one of these node types can be simulated in PG-Schema on Common Graphs by the **Lwb** constraint

$$\forall x: \top(x,x) \to \exists y: (\mathbb{c}_1 \mid \mathbb{c}_2 \mid \mathbb{c}_3)(x,y)$$

Note that node types are closed under the \mid operator, and so $(c_1 \mid c_2 \mid c_3)$ is indeed a node type, and therefore an extended PG-Path

expression in PG-Schema on Common Graphs. Recall that a node type acts in a path expression as the identity relation restricted to nodes that are in the semantics of that type.

Similarly, if the set of edge types of a graph type is $\{e_1, e_2, e_3\}$, we can ensure that each edge is in the semantics of at least one of these edge types using the following **Upb** constraint in PG-Schema on Common Graphs:

$$\forall x : \top(x, x) \to \exists^{\leq 0} y : \neg(\mathbf{e}_1 \mid \mathbf{e}_2 \mid \mathbf{e}_3)(x, y).$$

Note that edge types are closed under union, and so $e_1 \mid e_2 \mid e_3$ is also an edge type, and in addition edge type can appear negated and extended PG-Path expressions, and so $\neg(e_1 \mid e_2 \mid e_3)$ is indeed a valid path expression in PG-Schema on Common Graphs.

D.3.2 No edge types in path expressions. It is not hard to show that path expressions that contain tests involving edge types can be rewritten to equivalent path expressions that do not use edge types.

We first consider the non-negated edge types in path expressions. We start with the observation that we can normalise edge types to a union of edge types that do not contain the | operator. This is based on the following equivalences for path semantics that allow us to push down the | operator:

$$\begin{array}{l} \bullet \quad (\mathbb{c}_1 \mid \mathbb{c}_2) \overset{\alpha}{\to} \mathbb{c}_3 \equiv (\mathbb{c}_1 \overset{\alpha}{\to} \mathbb{c}_3 \mid \mathbb{c}_2 \overset{\alpha}{\to} \mathbb{c}_3) \\ \bullet \quad \mathbb{c}_1 \overset{\alpha}{\to} (\mathbb{c}_2 \mid \mathbb{c}_3) \equiv (\mathbb{c}_1 \overset{\alpha}{\to} \mathbb{c}_2 \mid \mathbb{c}_1 \overset{\alpha}{\to} \mathbb{c}_3) \\ \end{array}$$

•
$$\mathbb{C}_1 \xrightarrow{\mathcal{U}} (\mathbb{C}_2 \mid \mathbb{C}_3) \equiv (\mathbb{C}_1 \xrightarrow{\mathcal{U}} \mathbb{C}_2 \mid \mathbb{C}_1 \xrightarrow{\mathcal{U}} \mathbb{C}_3)$$

In a next normalisation step we can remove bottom-up the & operator using the following rules, where we use the symbol e0 to denote the empty edge type:

•
$$(\mathbb{C}_1 \xrightarrow{\alpha} \mathbb{C}_2) \& (\mathbb{C}_3 \xrightarrow{\beta} \mathbb{C}_4) \equiv (\mathbb{C}_1 \& \mathbb{C}_3) \xrightarrow{\alpha \sqcap \beta} (\mathbb{C}_3 \& \mathbb{C}_4)$$

where \sqcap is defined such that (1) $\star \sqcap P = P \sqcap \star = P$ for $P \subseteq \mathcal{P}$, and (2) $P \sqcap Q = P \cap Q$ for $P, Q \subseteq \mathcal{P}$.

As a final normalisation step we get rid of edge types $\mathbb{c}_1 \stackrel{P}{\to} \mathbb{c}_2$ where *P* contains two or more predicates, by applying the rule:

$$\bullet \ \ \mathbb{c}_1 \stackrel{\{p_1, \dots, p_k\}}{\rightarrow} \ \mathbb{c}_2 \equiv \left(\mathbb{c}_1 \stackrel{\{p_1\}}{\rightarrow} \ \mathbb{c}_2 \ | \ \dots \ | \ \mathbb{c}_1 \stackrel{\{p_k\}}{\rightarrow} \ \mathbb{c}_2 \right)$$

After these normalisation steps we will have rewritten the edge type to the form $(e_1 \mid \ldots \mid e_k)$ with each e_i a primitive edge type in the sense that it cannot be normalised further and therefore one of the following forms: (1) $\mathbb{C}_1 \xrightarrow{\star} \mathbb{C}_2$, (2) $\mathbb{C}_1 \xrightarrow{\{p\}} \mathbb{C}_2$, and (3) $\mathbb{C}_1 \xrightarrow{\emptyset} \mathbb{C}_2$. We can express such an edge type $(e_1 | \dots | e_k)$ as a path expression $(\pi_1 \cup \ldots \cup \pi_k)$, where each π_i is constructed as follows:

•
$$\mathbb{C}_1 \xrightarrow{\star} \mathbb{C}_2 \equiv \mathbb{C}_1 \cdot \neg \emptyset \cdot \mathbb{C}_2$$

•
$$\mathbb{C}_1 \xrightarrow{\emptyset} \mathbb{C}_2 \equiv \mathbb{C}_1 \cdot p \cdot \mathbb{C}_2$$

• $\mathbb{C}_1 \xrightarrow{\emptyset} \mathbb{C}_2 \equiv \neg \top$

•
$$\mathbb{C}_1 \xrightarrow{\emptyset} \mathbb{C}_2 \equiv \neg \mathsf{T}$$

Recall that ¬⊤ is the negation of the trivial node type and so in a path expression represents the empty binary relation.

We now turn our attention to negated edge types. The part under the negation can be normalised as before, and so we end up with an edge type of the form $\neg(e_1 \mid \ldots \mid e_k)$ with each e_i a primitive edge type. This can be represented as a path expression $(\pi_1 \cup \ldots \cup \pi_m)$ where each π_i is a path expression the expresses a particular reason that an edge might not conform to any of the types in e_1, \ldots, e_k . To illustrate this consider as an example the following negated edge

type:

$$\neg (\mathbb{C}_1 \stackrel{\{p\}}{\to} \mathbb{C}_2 \mid \mathbb{C}_1' \stackrel{\{p'\}}{\to} \mathbb{C}_2')$$

This can be simulated in a path expression by replacing it with the following path expression:

Note that this indeed enumerates all the ways that an edge could not be in the semantics of $(\mathbb{C}_1 \stackrel{\{p\}}{\to} \mathbb{C}_2 \mid \mathbb{C}_1' \stackrel{\{p'\}}{\to} \mathbb{C}_2')$. Basically we pick for each of the primitive edge types whether the edge is not in the semantics because of (1) the source node, (2) the label, or (3) the target node.

D.3.3 Only single variable counting. The restriction to allow only one variable in \bar{y} is introduced because in SHACL and ShEx all the counting is also restricted to single values and nodes, rather than tuples of values and nodes. Although this is often useful in real-world data modelling, e.g., to represent composite keys, this restriction is introduced to make PG-Schema more comparable to SHACL and ShEx.

D.3.4 No **Key** constraints. If **Key** constraint are restricted to singlevariable counting, Key constraints are of the form

$$\forall x : \varphi(x) \Leftarrow \mathbf{Key} \, y : \psi(x, y) \, .$$

Recall that its semantics is defined by the formula $\forall y : \exists^{\leq 1} x :$ $\varphi(x) \wedge \psi(x, y)$. If y matches nodes (which can be detected based on path expressions used in the atoms involving y), we can equivalently express this constraint in PG-Schema for Common Graphs as

$$\forall y : \top(y,y) \to \exists^{\leq 1} x : \varphi(x) \land \psi(x,y)$$

If *y* matches values, then it is used in the first position of an atom whose path expressions begins from k^- or in the second position of an atom whose path expression ends with k. In either case, we can equivalently express this constraint in PG-Schema for Common Graphs as

$$\forall y: (k^- \cdot k)(y', y) \rightarrow \exists^{\leq 1} x: \varphi(x) \land \psi(x, y)$$

D.3.5 Only one atom in formulas. This restriction of the query language underlying PG-Schema for Common Graphs limits the expressive power of PG-Schema, but similar restrictions are present in SHACL and ShEx. Some additional expressive power could be gained by allowing tree-shaped conjunctions of atoms with at most 2 free variables, but this would further complicate the formal development.

E More on the core

In this section we prove Proposition 1. Recall that common shapes are defined by the grammar

$$\begin{split} \varphi & \coloneqq \exists \, \pi \, \left| \, \, \exists^{\leq n} \, \pi_1 \, \right| \, \exists^{\geq n} \, \pi_1 \, \left| \, \, \exists \, \varepsilon \wedge \not \exists \, \neg P \, \right| \, \varphi \wedge \varphi \, . \\ \varepsilon & \coloneqq \{\} \, \left| \, \, \{k : \, v\} \, \right| \, \varepsilon \, \& \, \varepsilon \, \left| \, \, \varepsilon \, \right| \, \varepsilon \, . \\ \pi_0 & \coloneqq \left[k = c \right] \, \left| \, \neg [k = c] \, \right| \, \varepsilon \, \& \, \tau \, \left| \, \, \neg (\varepsilon \, \& \, \tau) \, \right| \, \pi_0 \cdot \pi_0 \\ \pi_1 & \coloneqq \pi_0 \cdot p \cdot \pi_0 \, \left| \, \pi_0 \cdot p^- \cdot \pi_0 \, \right| \, \pi_0 \cdot k \, \left| \, k^- \cdot \pi_0 \, . \right. \\ \bar{\pi} & \coloneqq \pi_0 \, \left| \, p \, \right| \, \bar{\pi}^- \, \left| \, \bar{\pi} \cdot \bar{\pi} \, \right| \, \bar{\pi} \cup \bar{\pi} \, . \end{split}$$

$$\pi := \bar{\pi} \mid \bar{\pi} \cdot k \mid k^- \cdot \bar{\pi} \mid k^- \cdot \bar{\pi} \cdot k'.$$

where $n \in \mathbb{N}$, $P \subseteq_{fin} \mathcal{P}$, $k, k' \in \mathcal{K}$, $c \in \mathcal{V}$, and $p \in \mathcal{P}$. We will refer to PG-path expressions defined by the nonterminal π_0 in the grammar as *filters*.

The following two subsections describe the translations of common schemas to SHACL and ShEx. The translations are very similar but we include them both for the convenience of the reader.

E.1 Translation to SHACL

Lemma 2. For each open content type \mathbb{C} there is a SHACL shape $\varphi_{\mathbb{C}}$ such that $\mathcal{G}, v \models \varphi_{\mathbb{C}}$ iff $\rho(v) \in \llbracket \mathbb{C} \rrbracket$ for all $\mathcal{G} = (E, \rho)$ and $v \in \mathsf{Nodes}(\mathcal{G})$.

PROOF. For the content type \top the corresponding SHACL shape is \top . For a content type of the form

$$\{k_1 : \mathbb{V}_1\} \& \{k_2 : \mathbb{V}_2\} \& \cdots \& \{k_m : \mathbb{V}_m\} \& \top,$$

the corresponding SHACL shape is

$$\exists k_1.\mathsf{test}(\mathbb{V}_1) \land \exists k_2.\mathsf{test}(\mathbb{V}_2) \land \cdots \land \exists k_m.\mathsf{test}(\mathbb{V}_m)$$
.

Finally, every open content type different from \top can be expressed as

$$(\mathbb{c}_1 \mid \cdots \mid \mathbb{c}_\ell) \& \top$$
,

where each \mathbb{C}_i is a content type of the form $\{k_1 : \mathbb{V}_1\}$ & $\{k_2 : \mathbb{V}_2\}$ & \cdots & $\{k_m : \mathbb{V}_m\}$ for some m. The corresponding SHACL shape is

$$\varphi_1 \vee \cdots \vee \varphi_\ell$$
,

where φ_i is the SHACL shape corresponding to the content type e_i & \top .

Lemma 3. For each filter π_0 there is a SHACL shape φ_{π_0} such that $\mathcal{G}, v \models \varphi_{\pi_0}$ iff $(v, v) \in \llbracket \pi_0 \rrbracket^{\mathcal{G}}$ for all \mathcal{G} and $v \in \text{Nodes}(\mathcal{G})$.

PROOF. By Lemma 2, the claim holds for $\pi_0 = \mathbb{C} \& \top$. For $\{k : c\}$ the corresponding SHACL shape is $\exists k.\text{test}(c)$. As SHACL shapes are closed under negation, the claim holds for $\neg \{k : c\}$ and $\neg (\mathbb{C} \& \top)$. Finally, concatenations of filters correspond to conjunctions of shapes, so the claim follows because SHACL shapes are closed under conjunction.

Lemma 4. For each common shape of the form $\exists \pi$ there is a SHACL shape $\varphi_{\exists \pi}$ such that $\mathcal{G}, v \models \varphi_{\exists \pi}$ iff $\mathcal{G}, v \models \exists \pi$ for all \mathcal{G} and $v \in \mathsf{Nodes}(\mathcal{G}) \cup \mathsf{Values}(\mathcal{G})$.

PROOF. Let us first look at common shapes of the form $\exists \pi$ where π is a concatenation of filters and atomic path expressions of the form p, p^-, k , or k^- . Without loss of generality we can assume that the concatenation ends with a filter or with k. We proceed by induction on the length of the concatenation. The base cases are $\exists \pi_0$ and $\exists k$, which correspond to φ_{π_0} (Lemma 3) and $\exists k$. T. For $\exists \pi_0 \cdot \pi$ we can take $\forall \pi_0 \land \varphi_{\exists \pi}$. For $\exists \pi_0 \cdot \pi$ we can take $\exists \pi_0 \cdot \pi$ and $\exists \pi_0 \cdot \pi$.

The general case follows because SHACL shapes are closed under union. Indeed, because our PG-path expressions are star-free, we can assume without loss of generality that in each common shape of the form $\exists \pi$, the PG-path expression $\bar{\pi}$ underlying π is a union

of concatenations of filters and atomic path expressions of the form p or p^- . Then, for

$$\exists k^- \cdot (\pi^1 \cup \cdots \cup \pi^m) \cdot k'$$

we can take

$$\varphi_{\exists k^- \cdot \pi^1 \cdot k'} \lor \cdots \lor \varphi_{\exists k^- \cdot \pi^m \cdot k}$$
.

Similarly for $\exists k^- \cdot (\pi^1 \cup \cdots \cup \pi^m)$, $\exists (\pi^1 \cup \cdots \cup \pi^m) \cdot k'$, and $\exists (\pi^1 \cup \cdots \cup \pi^m)$.

Lemma 5. For each common shape φ there is a SHACL shape $\hat{\varphi}$ such that $\mathcal{G}, v \models \varphi$ iff $\mathcal{G}, v \models \hat{\varphi}$ for all \mathcal{G} and $v \in \mathsf{Nodes}(\mathcal{G}) \cup \mathsf{Values}(\mathcal{G})$.

PROOF. Because SHACL shapes are closed under conjunction, it suffices to prove the claim for the atomic common shapes of the forms $\exists \pi$, $\exists^{\leq n} \pi_1$, $\exists^{\geq n} \pi_1$, and $\exists \mathbb{C} \land \nexists \neg P$. The first case follows from Lemma 4.

Let us look at common shapes of the form $\exists^{\geq n} \pi_1$. If n = 0 we can simply take \top . Suppose n > 0. Then, for

$$\exists^{\geq n}\pi_0\cdot p\cdot\pi_0'$$

we can take

$$\varphi_{\pi_0} \wedge \exists^{\geq n} p. \varphi_{\pi'_0}$$

and similarly for $\exists^{\geq n}\pi_0 \cdot p^- \cdot \pi_0'$, $\exists^{\geq n}\pi_0 \cdot k^- \cdot \pi_0'$, and $\exists^{\geq n}\pi_0 \cdot k$ (using \top instead of $\varphi_{\pi_0'}$).

Next, we consider common shapes of the form $\exists^{\leq n} \pi_1$. For

$$\exists^{\leq n} \pi_0 \cdot p \cdot \pi'_0$$

we can take

$$\neg \varphi_{\pi_0} \vee \exists^{\leq n} p. \varphi_{\pi'_0},$$

and similarly for $\exists^{\leq n}\pi_0 \cdot p^- \cdot \pi_0'$, $\exists^{\leq n}\pi_0 \cdot k^- \cdot \pi_0'$, and $\exists^{\leq n}\pi_0 \cdot k$ (again, using \top instead of $\varphi_{\pi_0'}$).

Finally, let us consider a common shape of the form $\exists \, \mathbb{C} \land \nexists \neg P$. Suppose first that

$$\mathbb{c} = \{\}\,.$$

Then, the corresponding SHACL shape is simply

$$\mathsf{closed}(P)$$
.

Next, suppose that

$$\mathbb{C} = \{k_1 : \mathbb{V}_1\} \& \dots \& \{k_m : \mathbb{V}_m\}.$$

Then, the corresponding SHACL shape is

$$\exists k_1.\mathsf{test}(\mathbb{V}_1) \land \cdots \land \exists k_m.\mathsf{test}(\mathbb{V}_m) \land \mathsf{closed}(\{k_1, \ldots, k_m\} \cup P)$$
.

In general, as in Lemma 2, we can assume that

$$\mathbb{c}=\mathbb{c}_1\mid \dots\mid \mathbb{c}_m$$

where each \mathbb{C}_i is of one of the two forms considered above. The corresponding SHACL shape is then

$$\varphi_1 \vee \cdots \vee \varphi_m$$

where φ_i is the SHACL shape corresponding to $\exists x_i \land \nexists \neg P$, obtained as described above.

Lemma 6. For every common schema there is an equivalent SHACL schema.

PROOF. Let S be a common schema. We obtain an equivalent SHACL schema S' by translating each $(sel, \varphi) \in S$ to (sel', φ') such that for all G and $v \in N \cup V$,

$$G, v \vDash sel \text{ implies } G, v \vDash \varphi$$
iff
 $G, v \vDash sel' \text{ implies } G, v \vDash \varphi'.$

Recall that sel is a common shape of one of the following forms:

$$\exists k, \exists p \cdot \pi, \exists p^- \cdot \pi, \exists \{k : c\} \cdot \pi, \exists \{\{k : v\} \& \top\} \cdot \pi, \exists k^- \cdot \pi.$$
 For *sel'* we take, respectively,

$$\exists k. \top$$
, $\exists p. \top$, $\exists p^-. \top$, $\exists k. \top$, $\exists k. \top$, $\exists k^-. \top$.

For φ' we take $\neg \varphi_{sel} \lor \hat{\varphi}$ where φ_{sel} is obtained using Lemma 4 and $\hat{\varphi}$ is obtained using Lemma 5.

E.2 Translation to ShEx

Lemma 7. For each open content type \mathbb{C} there is a ShEx shape $\varphi_{\mathbb{C}}$ such that $\mathcal{G}, v \models \varphi_{\mathbb{C}}$ iff $\rho(v) \in \llbracket \mathbb{C} \rrbracket$ for all $\mathcal{G} = (E, \rho)$ and $v \in \mathsf{Nodes}(\mathcal{G})$.

Proof. For the content type \top the corresponding ShEx shape is $\{\top\}$.

For a content type of the form

$$\{k_1 : \mathbb{V}_1\} \& \cdots \& \{k_m : \mathbb{V}_m\} \& \top,$$

the corresponding ShEx shape is

$$\{k_1.\mathsf{test}(\mathbb{v}_1);\top\} \wedge \cdots \wedge \{k_m.\mathsf{test}(\mathbb{v}_m);\top\}$$
.

Finally, every other open content type can be expressed as

$$(\mathbb{c}_1 \mid \cdots \mid \mathbb{c}_\ell) \& \top$$
,

where each \mathbb{C}_i has the form $\{k_1 : \mathbb{V}_1\} \& \cdots \& \{k_m : \mathbb{V}_m\}$ for some m. The corresponding ShEx shape is

$$\varphi_1 \vee \cdots \vee \varphi_\ell$$

where φ_i is the ShEx shape corresponding to the content type $e_i \& \top$.

Lemma 8. For each filter π_0 there is a ShEx shape φ_{π_0} such that $\mathcal{G}, v \models \varphi_{\pi_0}$ iff $(v, v) \in \llbracket \pi_0 \rrbracket^{\mathcal{G}}$ for all \mathcal{G} and $v \in \text{Nodes}(\mathcal{G})$.

PROOF. By Lemma 7, the claim holds for $\pi_0 = \mathbb{C} \& \top$. For $\{k : c\}$ the corresponding ShEx shape is $\{k.\operatorname{test}(c); \top\}$. Because ShEx shapes are closed under negation, the claim also holds for $\neg \{k : c\}$ and $\neg (\mathbb{C} \& \top)$. Finally, concatenations of filters correspond to conjunctions of shapes, so the claim follows because ShEx shapes are closed under conjunction.

Lemma 9. For each common shape of the form $\exists \pi$ there is a ShEx shape $\varphi_{\exists \pi}$ such that $\mathcal{G}, v \models \varphi_{\exists \pi}$ iff $\mathcal{G}, v \models \exists \pi$ for all \mathcal{G} and $v \in \mathsf{Nodes}(\mathcal{G}) \cup \mathsf{Values}(\mathcal{G})$.

PROOF. Let us first look at common shapes of the form $\exists \pi$ where π is a concatenation of filters and atomic path expressions of the form p, p^-, k , or k^- . Without loss of generality we can assume that the concatenation ends with a filter or with k. We proceed by induction on the length of the concatenation. The base cases are $\exists \pi_0$ and $\exists k$, which correspond to φ_{π_0} (Lemma 8) and $\{k, \{\top\}; \top\}$, respectively. For $\exists \pi_0 \cdot \pi$ we can take $\varphi_{\pi_0} \wedge \varphi_{\exists \pi}$. For $\exists p \cdot \pi$ we can take $\{p.\varphi_{\exists \pi}; \top\}$, and similarly for $\exists p^- \cdot \pi$ and $\exists k^- \cdot \pi$.

The general case follows because ShEx shapes are closed under union. Indeed, because our PG-path expressions are star-free, we can assume without loss of generality that in each common shape of the form $\exists \pi$, the PG-path expression $\bar{\pi}$ underlying π is a union

of concatenations of filters and atomic path expressions of the form p or p^- . Then, for

$$\exists k^- \cdot (\pi^1 \cup \cdots \cup \pi^m) \cdot k'$$

we can take

$$\varphi_{\exists k^- \cdot \pi^1 \cdot k'} \lor \cdots \lor \varphi_{\exists k^- \cdot \pi^m \cdot k}$$
.

Similarly for
$$\exists k^- \cdot (\pi^1 \cup \cdots \cup \pi^m)$$
, $\exists (\pi^1 \cup \cdots \cup \pi^m) \cdot k'$, and $\exists (\pi^1 \cup \cdots \cup \pi^m)$.

Lemma 10. For each common shape φ there is a ShEx shape $\hat{\varphi}$ such that $\mathcal{G}, v \models \varphi$ iff $\mathcal{G}, v \models \hat{\varphi}$ for all \mathcal{G} and $v \in \text{Nodes}(\mathcal{G}) \cup \text{Values}(\mathcal{G})$.

PROOF. Because ShEx shapes are closed under conjunction, it suffices to prove the claim for the atomic common shapes of the forms $\exists \pi, \exists^{\leq n} \pi_1, \exists^{\geq n} \pi_1$, and $\exists c \land \nexists \neg P$. The first case follows from Lemma 9.

Let us look at common shapes of the form $\exists^{\geq n} \pi_1$. If n = 0 we can simply take $\{\top\}$. Suppose n > 0. Then, for

$$\exists^{\geq n} \pi_0 \cdot p \cdot \pi'_0$$

we can take

$$\varphi_{\pi_0} \wedge \{(p.\varphi_{\pi'_0})^n; \top\},$$

and similarly for $\exists^{\geq n}\pi_0 \cdot p^- \cdot \pi_0'$, $\exists^{\geq n}\pi_0 \cdot k^- \cdot \pi_0'$, and $\exists^{\geq n}\pi_0 \cdot k$ (using $\{\top\}$ instead of $\varphi_{\pi_0'}$).

Next, we consider common shapes of the form $\exists^{\leq n} \pi_1$. For

$$\exists^{\leq n} \pi_0 \cdot p \cdot \pi'_0$$

we can take

$$\neg \varphi_{\pi_0} \lor \neg \{ (p.\varphi_{\pi'_0})^{n+1} ; \top \}$$

and similarly for $\exists^{\leq n}\pi_0 \cdot p^- \cdot \pi_0'$, $\exists^{\leq n}\pi_0 \cdot k^- \cdot \pi_0'$, and $\exists^{\leq n}\pi_0 \cdot k$ (again, using $\{\top\}$ instead of $\varphi_{\pi_0'}$).

Before we move on, let us introduce a bit of syntactic sugar. For a set $Q = \{q_1, q_2, ..., q_n\} \subseteq \mathcal{P} \cup \mathcal{K}$ we write Q^* for the triple expression $(q_1, \{\top\} | q_2, \{\top\} | ... | q_n, \{\top\})^*$.

We are now ready to consider a common shape of the form $\exists \, \mathbb{C} \land \nexists \neg P$. Suppose first that

$$\mathbb{C} = \{\}.$$

Then, the corresponding ShEx shape is simply

$$\{P^*; (\neg \emptyset^-)^*\}$$
.

Next, suppose that

$$\mathbb{C} = \{k_1 : \mathbb{V}_1\} \& \dots \& \{k_m : \mathbb{V}_m\}.$$

Then, the corresponding ShEx shape is

$$\varphi_{\mathbb{C}\&\top} \wedge \{\{k_1,\ldots,k_m\}^*; P^*; (\neg\emptyset^-)^*\}$$

where $\varphi_{\mathbb{C}\&T}$ is obtained from Lemma 7. In general, as in Lemma 7, we can assume that

$$\mathbb{C} = \mathbb{C}_1 \mid \ldots \mid \mathbb{C}_m$$

where each \mathbb{C}_i is of one of the two forms considered above. The corresponding ShEx shape is then

$$\varphi_1 \vee \cdots \vee \varphi_m$$

where φ_i is the ShEx shape corresponding to $\exists e_i \land \nexists \neg P$, obtained as described above.

Lemma 11. For every common schema there is an equivalent ShEx schema.

Proof. Let $\mathcal S$ be a common schema. We obtain an equivalent ShEx schema $\mathcal S'$ by translating each $(\mathit{sel}, \varphi) \in \mathcal S$ to $(\mathit{sel'}, \varphi')$ such that for all $\mathcal G$ and $v \in \mathcal N \cup \mathcal V$,

$$G, v \vDash sel \text{ implies } G, v \vDash \varphi$$
iff
 $G, v \vDash sel' \text{ implies } G, v \vDash \varphi'.$

Recall that sel is a common shape of one of the following forms: $\exists \, k \,, \, \exists \, p \cdot \pi \,, \, \exists \, p^- \cdot \pi \,, \, \exists \, \{k:c\} \cdot \pi \,, \, \exists \, (\{k:\mathbb{v}\} \ \& \ \top) \cdot \pi \,, \, \exists \, k^- \cdot \pi \,.$ If sel is of the form

$$\exists k$$
, $\exists \{k:c\} \cdot \pi$, or $\exists (\{k:v\} \& \top) \cdot \pi$,

for sel' we take $\{k.\{\top\}; \top\}$. In the remaining cases, we take, respectively,

$$\{p.\{\top\}\,;\top\}\,,\quad \{p^-.\{\top\}\,;\top\}\,,\quad \{k^-.\{\top\}\,;\top\}\,.$$

For φ' we take $\neg \varphi_{sel} \lor \hat{\varphi}$ where φ_{sel} is obtained using Lemma 9 and $\hat{\varphi}$ is obtained using Lemma 10.